Aircraft noise-dose, visitor-response relations for national parks

161st Meeting of the Acoustical Society of America Seattle, Washington May 26, 2011


Aaron Hastings, U.S. Department of Transportation, Volpe National Transportation Systems Center
Grant Anderson, Consultant
Amanda Rapoza, U.S. Department of Transportation, Volpe National Transportation Systems Center

John A. Volpe National Transportation Systems Center



U.S. Department of Transportation

Overview



Dose – Response Data: Aircraft noise exposure metrics, subject response, and meta-data

Model Development: Multi-level logistic regression

Model application and interpretation

John A. Volpe National Transportation Systems Center



1992-2011: Studies by National Park Service and Federal Aviation Administration



Aircraft-noise exposure vs park-visitor response:

- Project Goal: Predict impacts to visitor experience based on noise exposure
- Mandated by National Park Overflight Act of 1987⁽¹⁾
- Began by NPS in 1990
- Continued by FAA in 1998
- Studies coordinated by multi-disciplinary team:
 - Experts on park management, recreational sociology, psychology, and acoustics
 - NPS, FAA

(1) http://www.nps.gov/grca/naturescience/upload/PL100-91.pdf

John A. Volpe National Transportation Systems Center



U.S. Department of Transportation

Information Collected

- 10 front country sites within 4 scenic national parks
- Data:
 - 2,600 visitor questionnaires



- Visitor-by-visitor aircraft noise exposure, separately by aircraft type:
 - Aircraft LAeq, SEL, LAmax
 - Noise-free intervals: longest, number of
 - Number of aircraft, aircraft-type percentages
 - Percent time audible, percent time above various ambient thresholds
- Same protocols, questionnaire format
- Core response questions:
 - Were you bothered or annoyed by aircraft noise?
 - Did aircraft noise interfere with natural quiet and the sounds of nature?





U.S. Department of Transportation

- Multi-level logistic regression accounts for:
 - Visitor-to-visitor variability, using the proper underlying statitistical distribution
 - Site-to-site variability, using Site as the sampling "level" above Visitor
- Therefore sampling uncertainty contains the site-to-site standard deviation:

$$z = C_0 + N(0, \sigma_{Site}^2) + \sum_{i=1}^{n} C_i x_i$$
$$R = \frac{1}{1 + e^{-z}}$$
$$= \text{Prob}["yes" \text{ for the dichtomized response}].$$

John A. Volpe National Transportation Systems Center



Final regression equation:

$$Z = C_0 + C_1 (M_{SiteType}) + C_2 (L_{eqAll}) + C_3 (P_{EnHelos}) + C_4 (P_{EnProps}) + C_5 (P_{EnHelos}) (P_{EnProps}) + C_6 (M_{ImpNQ_VorMore}) + C_7 (M_{AdultsOnly}) + C_8 (M_{SiteVisitBefore}) R = \frac{1}{1 + e^{-z}}$$

where

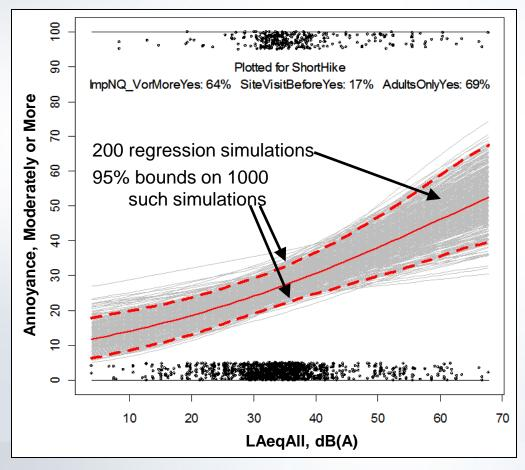
$$\begin{split} M_{SiteType} &= 1 \text{ for ShortHike, 0 for Overlook} \\ L_{eqAll} &= 10 \log \left(10^{LeqHelos/10} + 10^{LeqProps/10} + 10^{LeqJets/10} \right) \\ P_{EnHelos} &= 100 \left(\frac{10^{LeqHelos/10}}{10^{LeqAll/10}} \right) \\ P_{EnProps} &= 100 \left(\frac{10^{LeqProps/10}}{10^{LeqAll/10}} \right) \\ & \qquad * \text{ For brevity LAeq is abbreviated as } \\ Leq in equations \end{split}$$

John A. Volpe National Transportation Systems Center

U.S. Department of Transportation

2

Sample dose-response graph:



John A. Volpe National Transportation Systems Center



7

Residuals:

Response	Dichotomization	Residual size (percentage points above, or below, the predicted response)		
		minimum	average	maximum
Annoyance	Slightly or more	-1.6	-0.006	3.9
	Moderately or more	-1.1	-0.008	6.4
	Very or more	-0.8	-0.005	10.4
Interference with Natural Quiet	Slightly or more	-2.4	-0.002	3.6
	Moderately or more	-1.6	-0.004	4.5
	Very or more	-1.1	-0.003	6.7

John A. Volpe National Transportation Systems Center



U.S. Department of Transportation

Field data

Individual noise exposure

Visitor questionnaires

- How much annoyed by aircraft noise?
- How much interfered with your appreciation of Natural Quiet?
- -Context questions / observations

Exposure / Response

Six relations

- Annoyed
- Interference with Natural Quiet
- Both of these:
 - Slightly or more
 - Moderately or more
 - Very or more

Context increases response

- Short hike vs. overlook
- Natural Quiet very important
- Only adults in group
- Visit site before

John A. Volpe National Transportation Systems Center



U.S. Department of Transportation

Application

Input

Noise exposure

- Compute with FAA's INM
- How many, by aircraft type?
- Distances?
- Intervening hills?

Percent of visitors

Annoyed

- Slightly or more
- Moderately or more
- Very or more

<u>Context</u>

- Short hike or overlook?
- Relevant visitors believe Natural Quiet very important?
- Percent groups: Adults only
- Percent visitors: First time at site

Interference with Natural Quiet

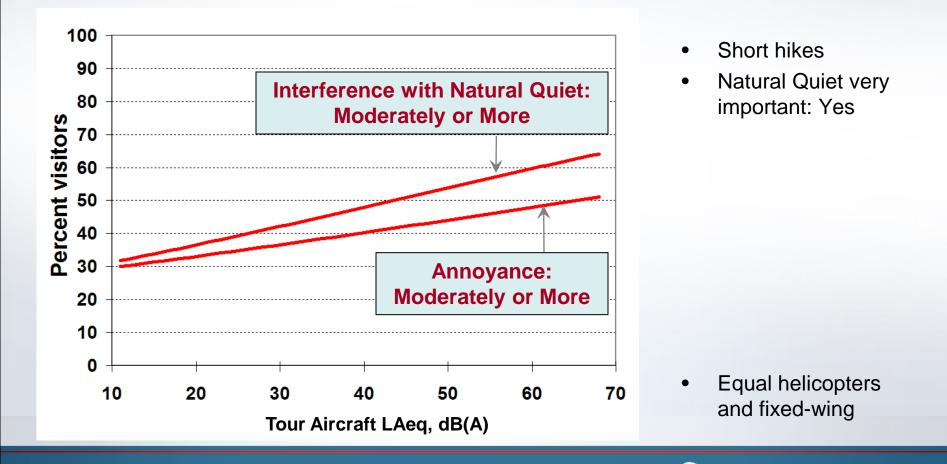
- Slightly or more
- Moderately or more
- Very or more

John A. Volpe National Transportation Systems Center



U.S. Department of Transportation

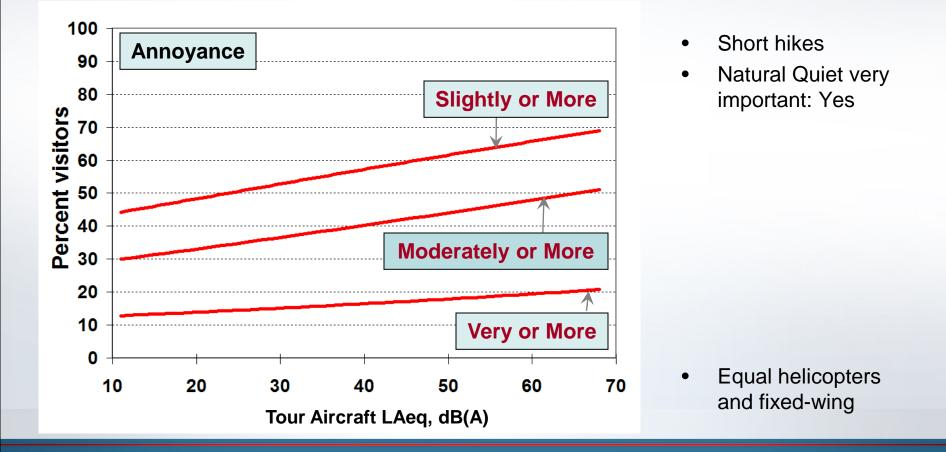
Results: Interference with Natural Quiet vs Annoyance



John A. Volpe National Transportation Systems Center

U.S. Department of Transportation

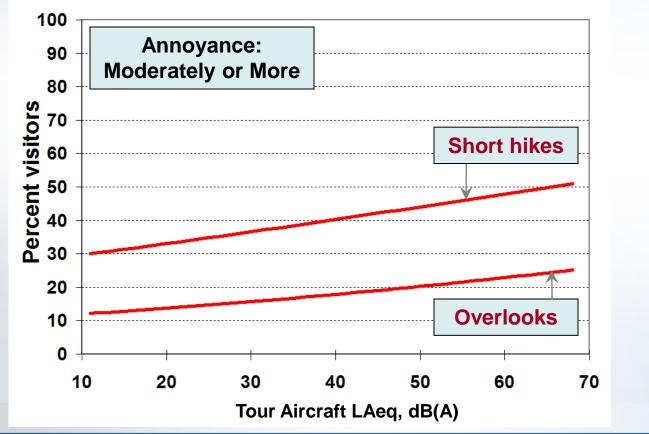
Results: Slightly vs Moderately vs Very



John A. Volpe National Transportation Systems Center

U.S. Department of Transportation Research and Innovative Technology Administration

Results: Short Hikes vs Overlooks



 Natural Quiet very important: Yes

• Equal helicopters and fixed-wing

John A. Volpe National Transportation Systems Center

Research and Innovative Technology Administration

U.S. Department of Transportation

2

Results: Natural Quiet very important



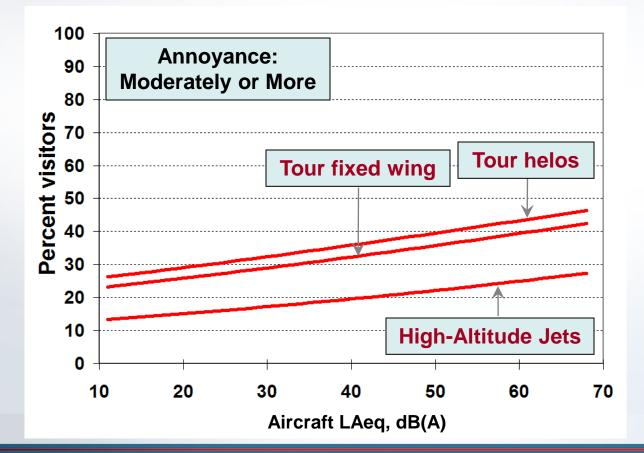
• Short hikes

• Equal helicopters and fixed-wing

John A. Volpe National Transportation Systems Center

U.S. Department of Transportation Research and Innovative Technology Administration

Results: Tours vs High-Altitude Jets



• Short hikes

2

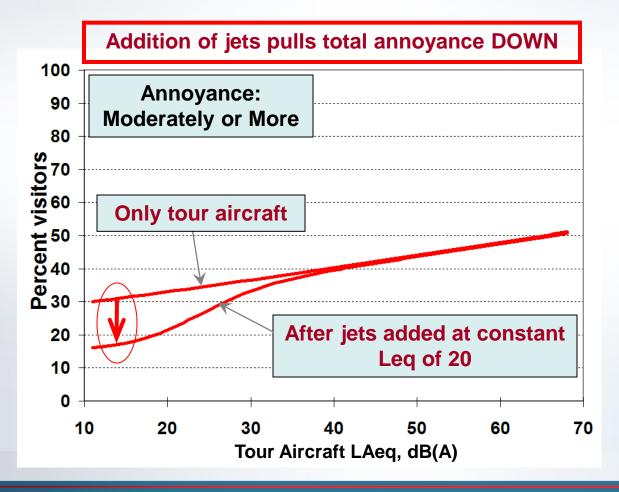
Administration

U.S. Department of Transportation Research and Innovative Technology

 Natural Quiet very important: Yes

John A. Volpe National Transportation Systems Center

Results: Both Tours and Jets



- Short hikes
- Natural Quiet very important: Yes

 Equal helicopters and fixed-wing

John A. Volpe National Transportation Systems Center

Research and Innovative Technology Administration

U.S. Department of Transportation

Conclusions

Visit-context variables are important:

- Site type: Visitors on short hikes are 30 to 70 dB more sensitive than at overlooks
- Familiarity with site: First-time visitors are 20 to 40 dB more sensitive
- Children: Visitors without children are 10 to 20 dB more sensitive
- Visitors who consider natural quiet very important are 10 to 50 dB more sensitive

• Noise source is important:

- % helicopter sound energy
- % propeller sound energy
- % jet sound energy

John A. Volpe National Transportation Systems Center



Conclusions

- Other:
 - Equivalent A-weighted sound level (LAeq) provides the most explanatory power
 - Incorporates both sound level and duration of exposure
 - Other summary acoustic metrics tested, but none performed better
 - Composite doses (such as LAeq + %Time Audible) offered no improvement
- Presence of high-altitude jets reduces total annoyance:
 - Depends upon jet LAeq relative to air-tour LAeq



New Measurements

Fill-in data gaps:

- Aim for 5,600 additional visitors
- Back country (2625 visitors):
 - Multi-day hikes and campgrounds
- Front country:
 - Day hikes and historical sites (1750 visitors)
 - Short hikes and overlooks (1225 visitors)

Measurements for 2011:

- 7 National Parks (Bryce, Rainbow Bridge, Glacier, Grand Canyon, Montezuma, Walnut Canyon, Zion)
- 3 New Survey Instruments: one modernization of the late 1990s survey used in the present analysis and two new surveys used by more recent social sciences studies by the National Park Service⁽²⁾

⁽²⁾ OMB control number: 2120-0744. Documentation available at <u>http://www.reginfo.gov/public/do/PRASearch</u>



U.S. Department of Transportation



Acknowledgments

- **NPS**: Wes Henry, Rick Ernenwein, Mike Ebersole, Kurt Fristrup, Frank Turina
- **FAA**: Barry Brayer, Peter Ciesla, Keith Lusk, Raquel Girvin, Bill He, Rebecca Cointin, Jake Plante, Julie Marks
- Volpe Acoustics: Gregg Fleming, Chris Roof, Cynthia Lee, Dave Read. Kristin Lewis
- Harris Miller Miller & Hanson: Nick Miller, Chris Menge, Dick Horonjeff, Gonzalo Sanchez
- Hagler Bailly Research Services: Bob Baumgartner, Cary McDonald
- Chilton Research Services: Joel Webster, Peggy Liebman
- Others: Jim Fields, Steve Lawson, Brit Mace, Bob Manning, Peter Newman

John A. Volpe National Transportation Systems Center



U.S. Department of Transportation

Questions / Discussion

Grant Anderson

Consultant to the Volpe Center gndrsn@comcast.net

Aaron Hastings

Amanda Rapoza

U.S. Department of Transportation John A. Volpe National Transportation Systems Center Aaron.Hastings@dot.gov Amanda.Rapoza@dot.gov http://www.volpe.dot.gov/acoustics/ http://www.volpe.dot.gov/air/

John A. Volpe National Transportation Systems Center

