

# Special Issue

## Weekly Motor Fuel Report

Office of Highway  
Policy Information

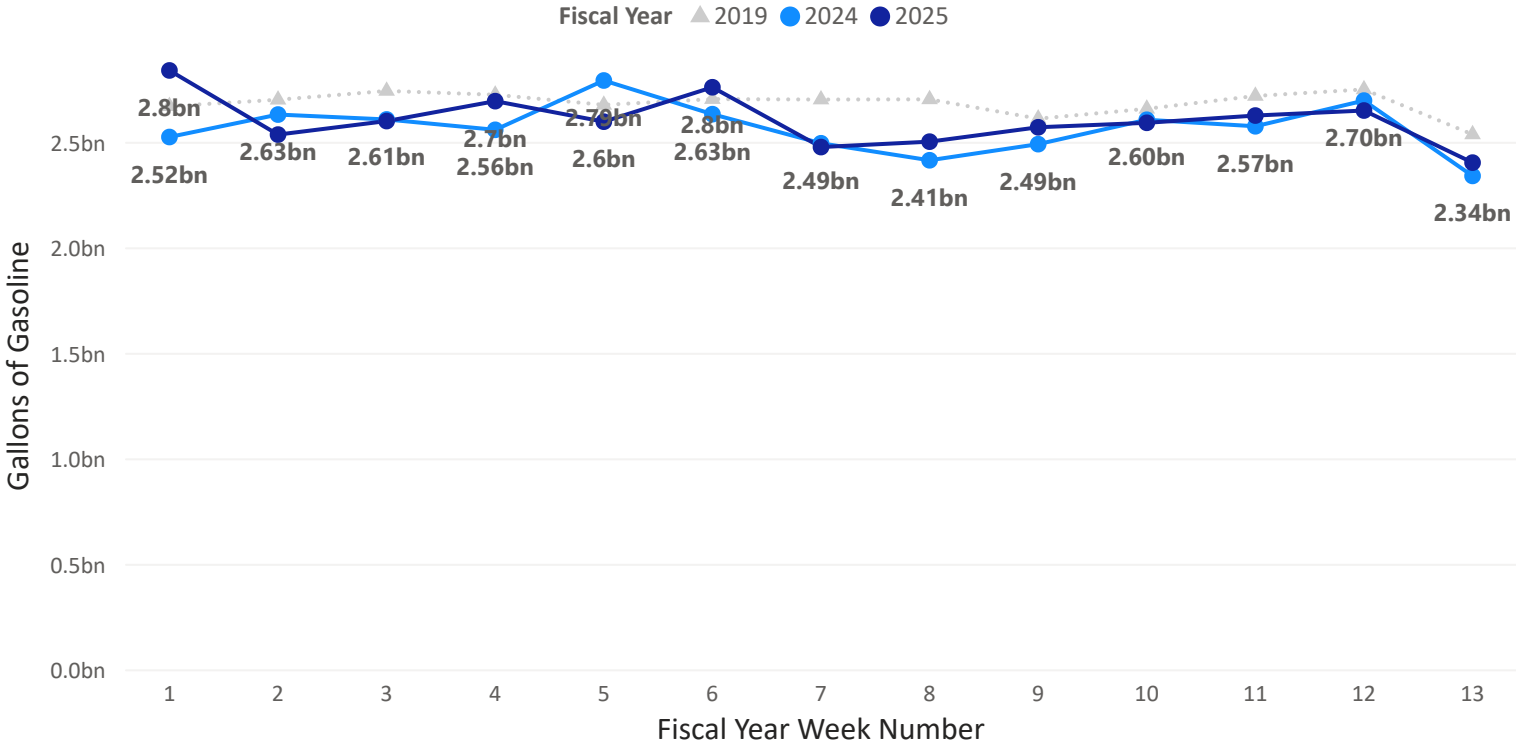
Gasoline Product Supplied for Fiscal Year Week No. 13

Data complete through 12/27/2024

Excludes Diesel and Alternative Fuels

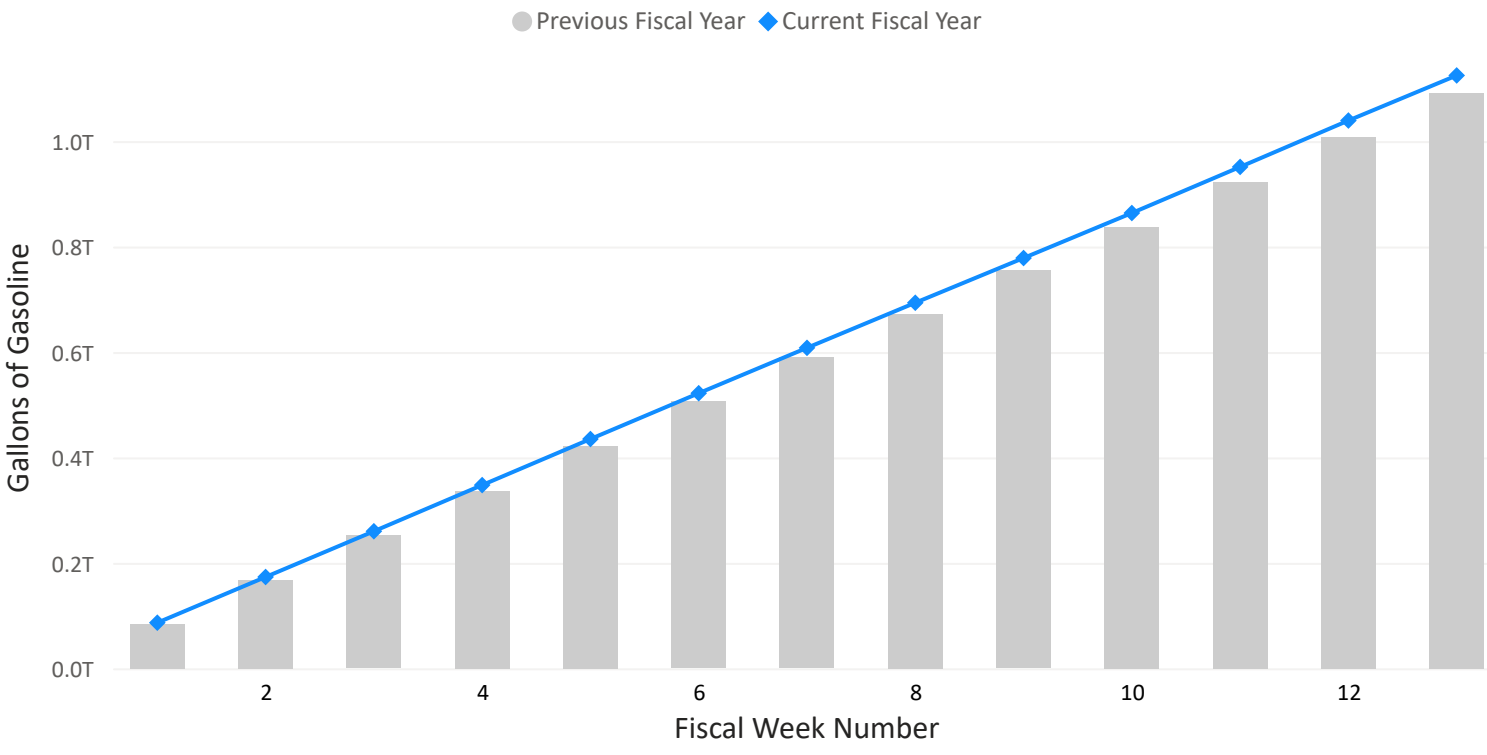
Gasoline product supplied totaled 2.4 billion gallons in week 13. This is a decrease of 9.33% from the previous week.

Weekly Gasoline Product Supplied



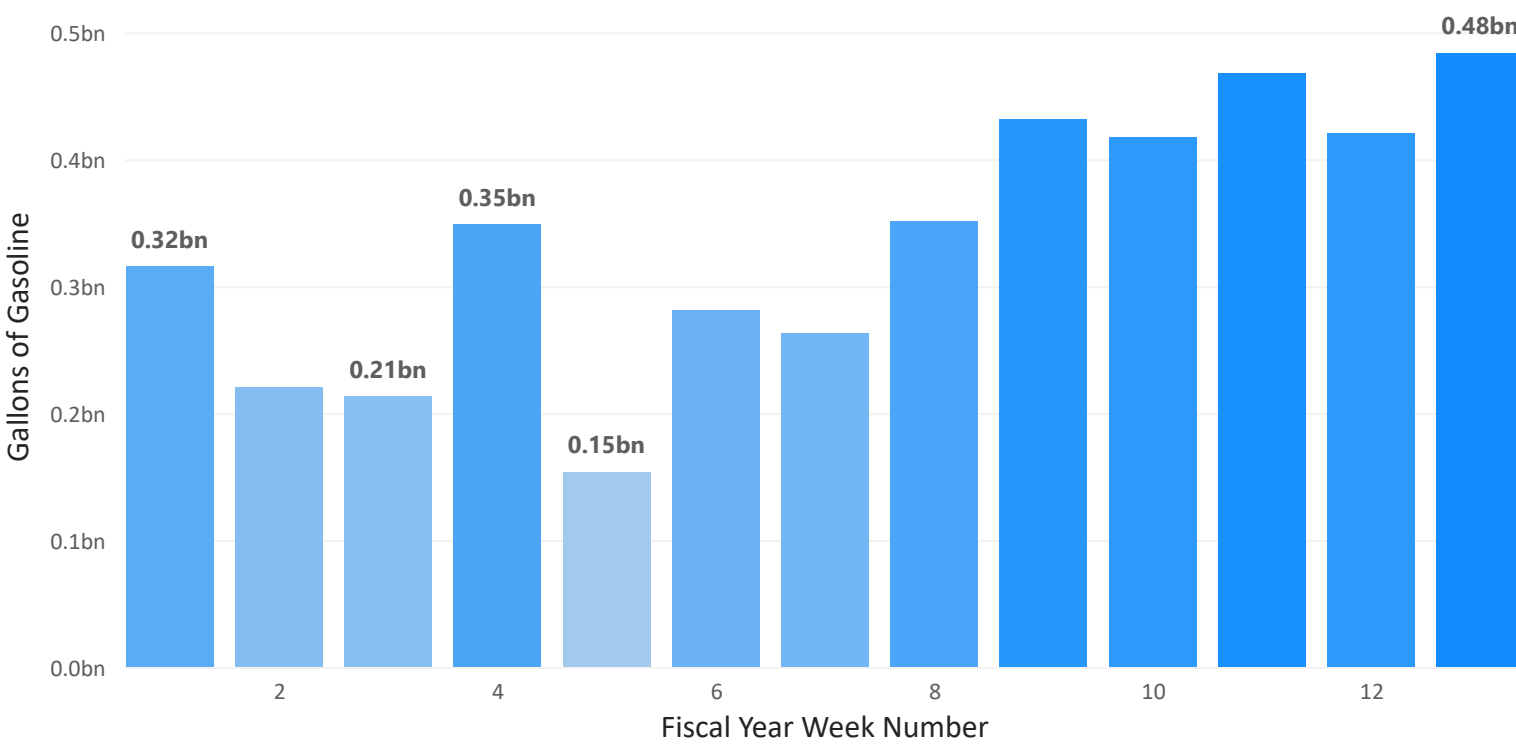
Gasoline product supplied compared to the same week in FY 2024 increased by 2.69% and decreased by 5.28% for the same week in FY 2019.

Weekly Cumulative Gallons of Gasoline Product Supplied



By this week in FY 2025, the gasoline supply increased by 0.48 billion gallons compared to the same week in FY 2024.

Cumulative Difference in Gallons of Gasoline Product Supplied in the US by Week (FY 2025 - FY 2024)



Weekly Gasoline Product Supplied Table

| Fiscal Week Number | Current Year Production | Previous Year Production | Difference From Same Week Last Year | Current Year Cumulative Production | Cumulative Difference |
|--------------------|-------------------------|--------------------------|-------------------------------------|------------------------------------|-----------------------|
| 1                  | 2,838,276,000           | 2,522,814,000            | 315,462,000                         | 2,838,276,000                      | 315,462,000           |
| 2                  | 2,534,280,000           | 2,629,242,000            | -94,962,000                         | 5,372,556,000                      | 220,500,000           |
| 3                  | 2,598,372,000           | 2,606,016,000            | -7,644,000                          | 7,970,928,000                      | 212,856,000           |
| 4                  | 2,692,746,000           | 2,556,918,000            | 135,828,000                         | 10,663,674,000                     | 348,684,000           |
| 5                  | 2,595,432,000           | 2,790,648,000            | -195,216,000                        | 13,259,106,000                     | 153,468,000           |
| 6                  | 2,758,602,000           | 2,631,006,000            | 127,596,000                         | 16,017,708,000                     | 281,064,000           |
| 7                  | 2,475,186,000           | 2,493,120,000            | -17,934,000                         | 18,492,894,000                     | 263,130,000           |
| 8                  | 2,500,764,000           | 2,412,564,000            | 88,200,000                          | 20,993,658,000                     | 351,330,000           |
| 9                  | 2,568,972,000           | 2,489,004,000            | 79,968,000                          | 23,562,630,000                     | 431,298,000           |
| 10                 | 2,590,140,000           | 2,604,546,000            | -14,406,000                         | 26,152,770,000                     | 416,892,000           |
| 11                 | 2,624,538,000           | 2,573,676,000            | 50,862,000                          | 28,777,308,000                     | 467,754,000           |
| 12                 | 2,648,352,000           | 2,695,392,000            | -47,040,000                         | 31,425,660,000                     | 420,714,000           |
| 13                 | 2,401,392,000           | 2,338,476,000            | 62,916,000                          | 33,827,052,000                     | 483,630,000           |
| Total              | 33,827,052,000          | 33,343,422,000           | 483,630,000                         | 33,827,052,000                     | 483,630,000           |