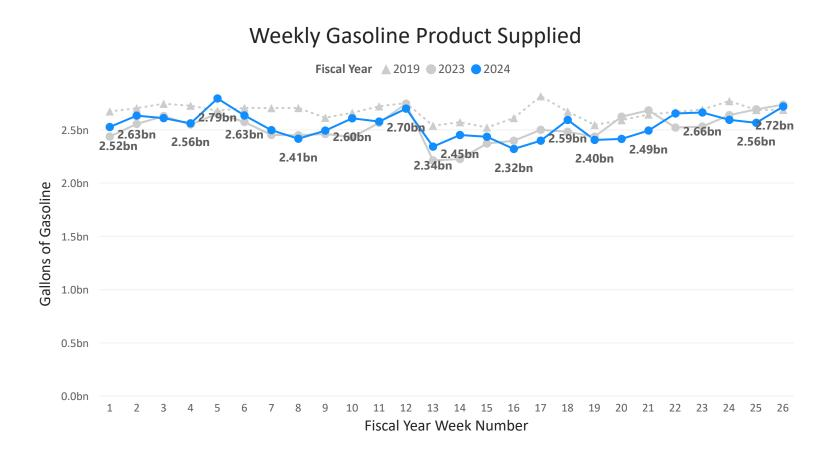


Special Issue

Weekly Motor Fuel Report

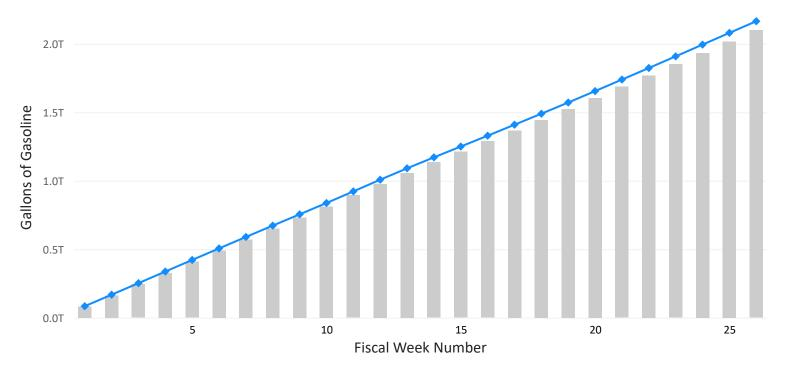
Office of Highway Policy Information Gasoline Product Supplied for Fiscal Year Week No. 26 Data complete through 3/29/2024 Excludes Diesel and Alternative Fuels

Gasoline product supplied totaled 2.72 billion gallons in week 26. This is an increase of 5.98% from the previous week.



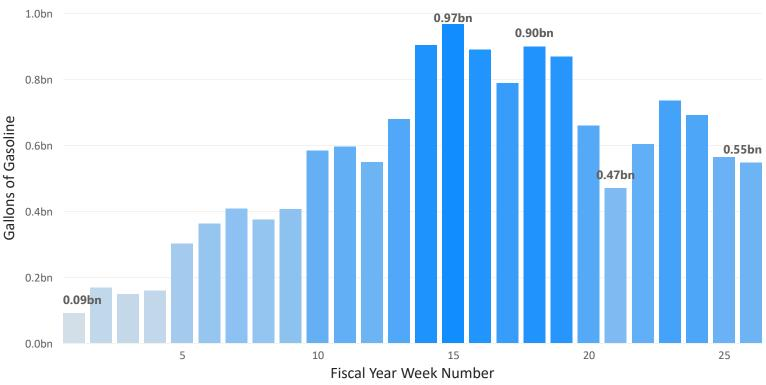
Gasoline product supplied compared to the same week in FY 2023 decreased by -0.63% and increased by 28.22% for the same week in FY 2019

Weekly Cumulative Gallons of Gasoline Product Supplied



By this week in FY 2024, the gasoline supply increased by 0.55 billion gallons compared to the same week in FY 2023.

Cumulative Difference in Gallons of Gasoline Product Supplied in the US by Week (FY 2024 - FY 2023)



Weekly Gasoline Product Supplied Table

Fiscal Week	Current Year	Previous Year	Difference From Same	Current Year	Cumulative
Number	Production	Production	Week Last Year	Cumulative Production	Difference
1	2,522,814,000	2,433,144,000	89,670,000	2,522,814,000	89,670,000

Total	66,000,060,000	65,454,396,000	545,664,000	66,000,060,000	545,664,000
26	2,715,384,000	2,732,730,000	-17,346,000	66,000,060,000	545,664,000
25	2,562,210,000	2,688,630,000	-126,420,000	63,284,676,000	563,010,000
24	2,589,846,000	2,634,240,000	-44,394,000	60,722,466,000	689,430,000
23	2,658,936,000	2,526,636,000	132,300,000	58,132,620,000	733,824,000
22	2,649,822,000	2,517,228,000	132,594,000	55,473,684,000	601,524,000
21	2,489,298,000	2,678,928,000	-189,630,000	52,823,862,000	468,930,000
20	2,410,800,000	2,619,540,000	-208,740,000	50,334,564,000	658,560,000
19	2,401,392,000	2,432,556,000	-31,164,000	47,923,764,000	867,300,000
18	2,589,258,000	2,477,832,000	111,426,000	45,522,372,000	898,464,000
17	2,394,336,000	2,496,354,000	-102,018,000	42,933,114,000	787,038,000
16	2,316,720,000	2,393,748,000	-77,028,000	40,538,778,000	889,056,000
15	2,431,086,000	2,367,876,000	63,210,000	38,222,058,000	966,084,000
14	2,447,550,000	2,222,052,000	225,498,000	35,790,972,000	902,874,000
13	2,338,476,000	2,209,116,000	129,360,000	33,343,422,000	677,376,000
12	2,695,392,000	2,742,138,000	-46,746,000	31,004,946,000	548,016,000
11	2,573,676,000	2,561,916,000	11,760,000	28,309,554,000	594,762,000
10	2,604,546,000	2,426,970,000	177,576,000	25,735,878,000	583,002,000
9	2,489,004,000	2,457,252,000	31,752,000	23,131,332,000	405,426,000
8	2,412,564,000	2,445,198,000	-32,634,000	20,642,328,000	373,674,000
7	2,493,120,000	2,448,138,000	44,982,000	18,229,764,000	406,308,000
6	2,631,006,000	2,570,148,000	60,858,000	15,736,644,000	361,326,000
5	2,790,648,000	2,649,234,000	141,414,000	13,105,638,000	300,468,000
4	2,556,918,000	2,546,040,000	10,878,000	10,314,990,000	159,054,000
3	2,606,016,000	2,625,420,000	-19,404,000	7,758,072,000	148,176,000
2	2,629,242,000	2,551,332,000	77,910,000	5,152,056,000	167,580,000

Source: Derived from U.S. Product Supplied of Finished Motor Gasoline, Weekly, U.S. Energy Information Administration, published April 3, 2024

Please direct questions to: <u>PolicyInfoFeedback@dot.gov</u>