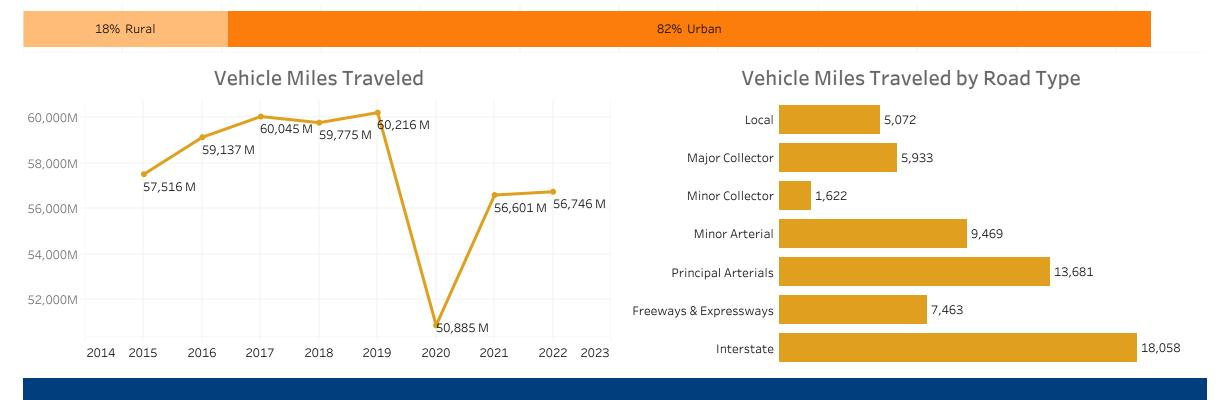
	State Maryland		Year 2022	
	Population		Vehicle Miles Traveled	Land Area
	6,164,660	Ġ	56,745,830,000 <	(sq. miles)
Max	2. Value 6,164,660 1.8% of national		2.5% of national	No Data
	Public Road Length		Public Road Lane Miles	Motor Fuel Use
	(miles) 32,572		71,548	(thousand gallons) 2,820,056
	2.0% of national		2.0% of national	1.7% of national
	Driver Licenses		Vehicle Registrations	
	4,398,839		4,919,054	
	1.9% of national		2.0% of national	
			Population (millions)	
				6.17M 6.16M
		6.05M	6.06M 6.05M 6.06M	

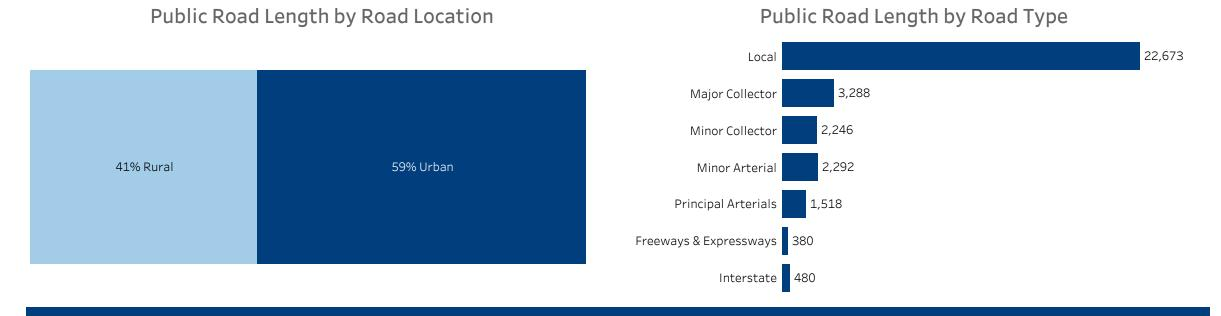
Vehicle Miles Traveled (millions)

Vehicle Miles Traveled by Location



Public Road Length



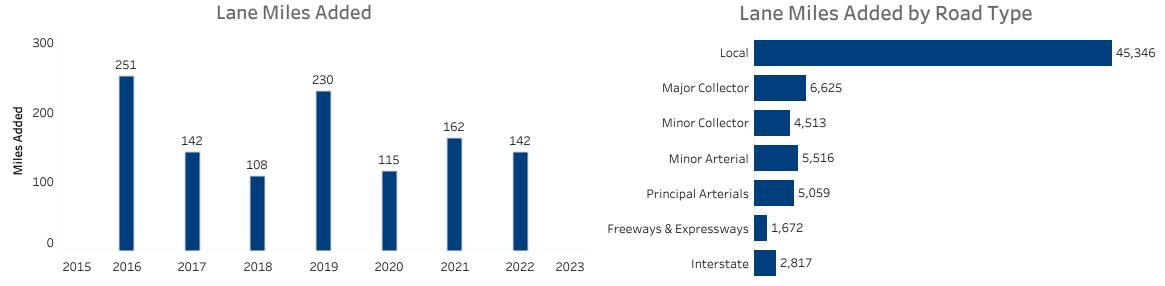


Vehicle Miles Traveled & Public Road Length

	(percent)	
	Vehicle Miles Traveled	Public Road Length
Local	8.9%	69.6%
Major Collector	9.8%	9.7%
Minor Collector	• 2.4%	• 6.9%
Minor Arterial	15.7%	• 7.0%
Principal Arterials	21.1%	• 4.1%
Freeways & Expressways	12.5%	• 1.2%
Interstate	29.5%	• 1.5%

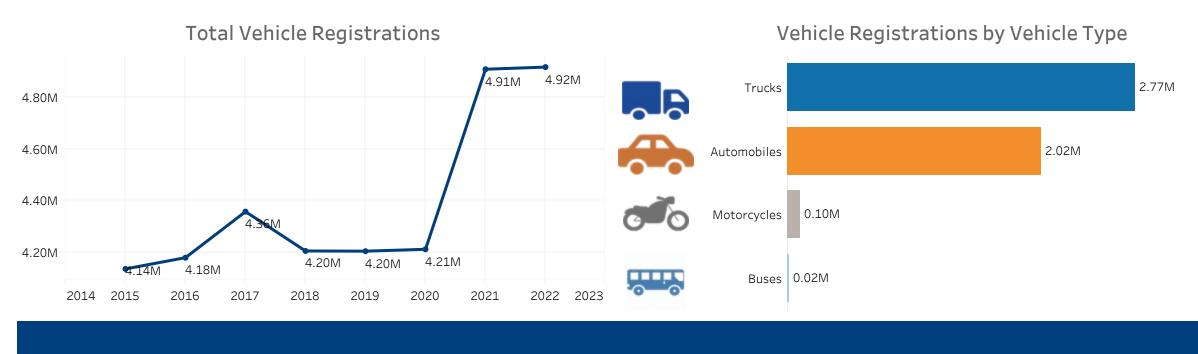
Public Road Lane Miles

(miles)

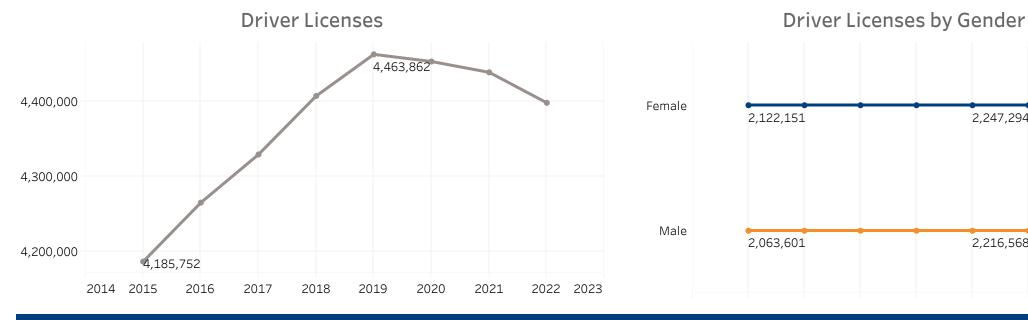


Vehicle Registrations

(millions)



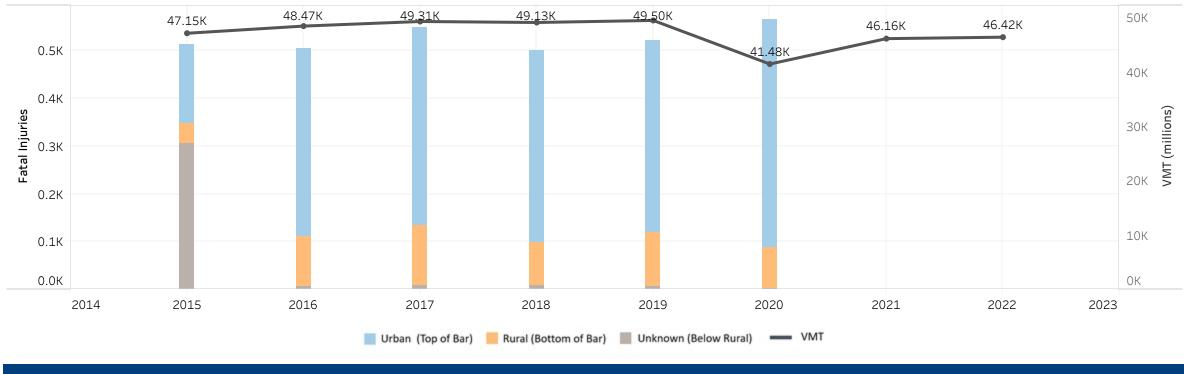
Driver Licenses (millions)



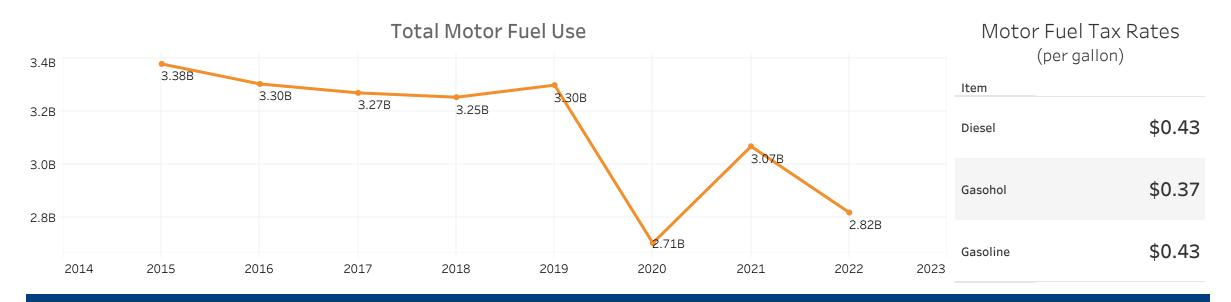
2,247,294 2,216,568

Vechicle Crash Fatalities

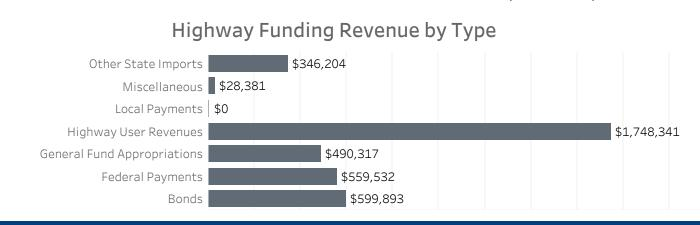
*(No bar indicates that there is no data available for that year) (thousands)



Motor Fuel Use (billions)



Highway Funding Revenue (thousands)



Total Highway Funding Revenue

\$3,772,668

Highway Funding Expenditures

(thousands)

