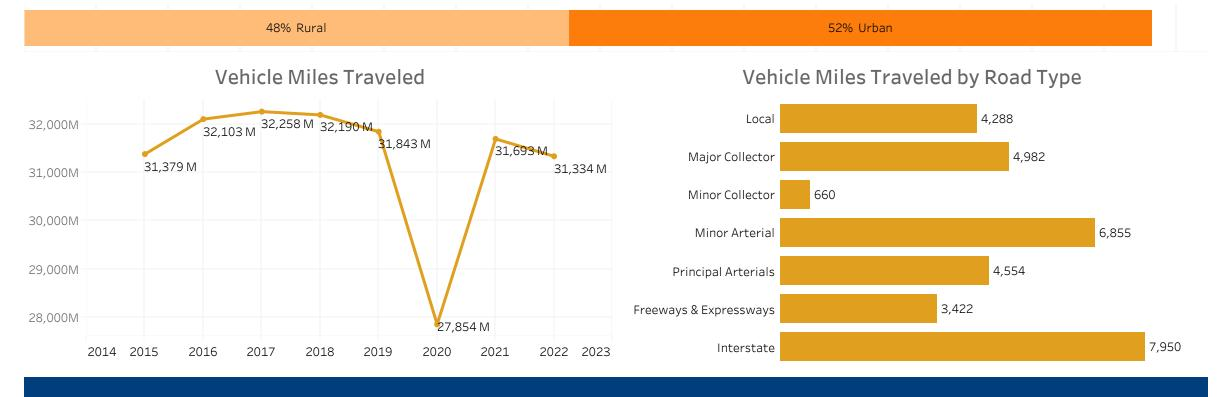
KANSAS	<b>State</b> Kansas		<b>Year</b> 2022	
	Population		Vehicle Miles Traveled	Land Area (sq. miles)
	2,937,150	9	31,333,643,600	No Data
Max	. Value 2,937,150 0.9% of national		1.5% of national	No Data
	Public Road Length	دوسود	Public Road Lane Miles	Motor Fuel Use (thousand gallons)
	139,011		283,914	1,861,766
	4.5% of national		4.4% of national	1.4% of national
	Driver Licenses		Vehicle Registrations	
≞	2,052,073		2,588,185	
	0.9% of national		1.0% of national	
			Population (millions)	
				2.94M 2.93M
	2.91M	2.91M	2.91M 2.91	M
2014	2.91M 2015 2016	2017	2018 2019 2020	2021 2022

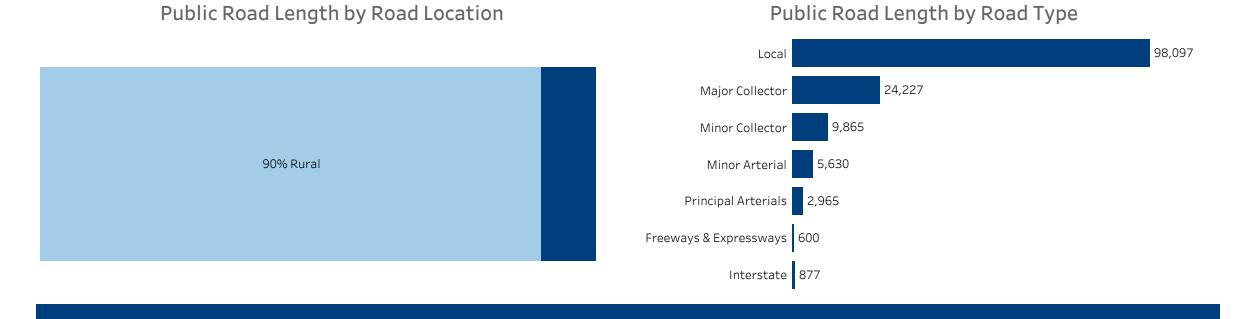
## (millions)

Vehicle Miles Traveled by Location



#### Public Road Length



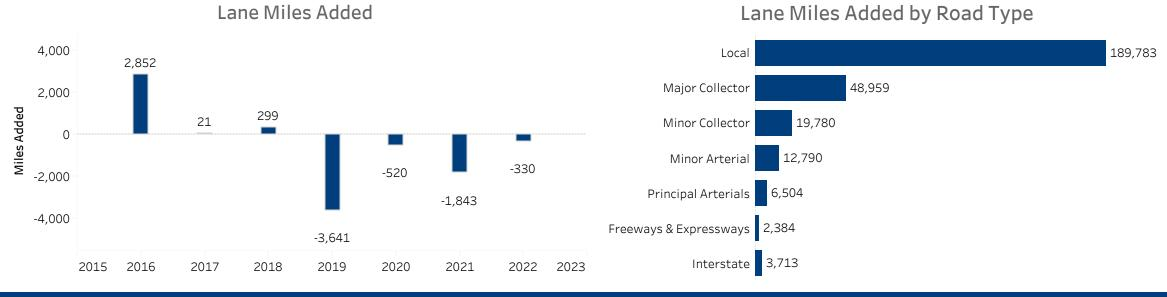


#### Vehicle Miles Traveled & Public Road Length

(percer	nt)		
Vehicle Miles Traveled		Public Road Length	
•	11.7%		68.3%
	15.3%		17.4%
•	2.1%	٠	7.1%
	21.7%	٠	4.0%
•	14.0%	•	2.1%
•	10.7%	•	0.4%
	24.5%	•	0.6%
		<ul> <li>11.7%</li> <li>15.3%</li> <li>2.1%</li> <li>21.7%</li> <li>14.0%</li> <li>10.7%</li> </ul>	Vehicle Miles Traveled         Public Road Leng           11.7%         1           15.3%         •           2.1%         •           21.7%         •           14.0%         •           10.7%         •

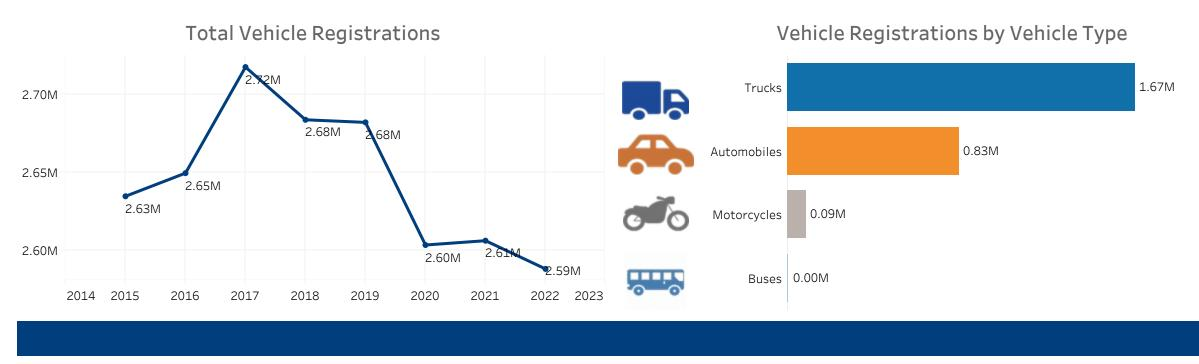
#### **Public Road Lane Miles**

(miles)

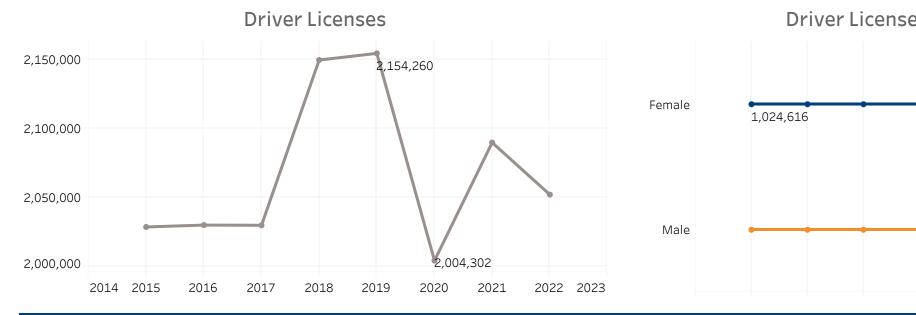


### Vehicle Registrations

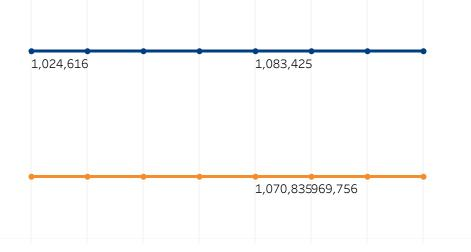
(millions)



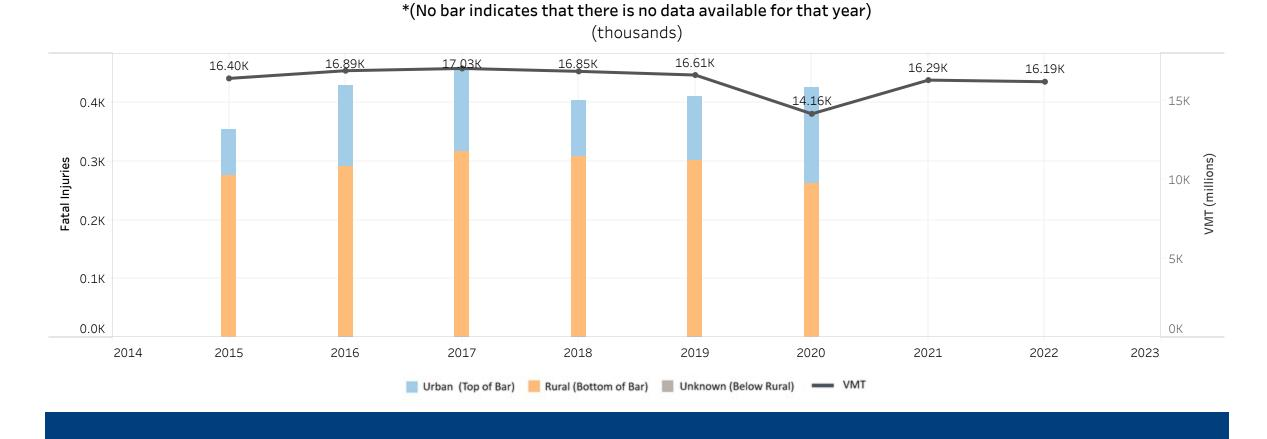
**Driver Licenses** (millions)



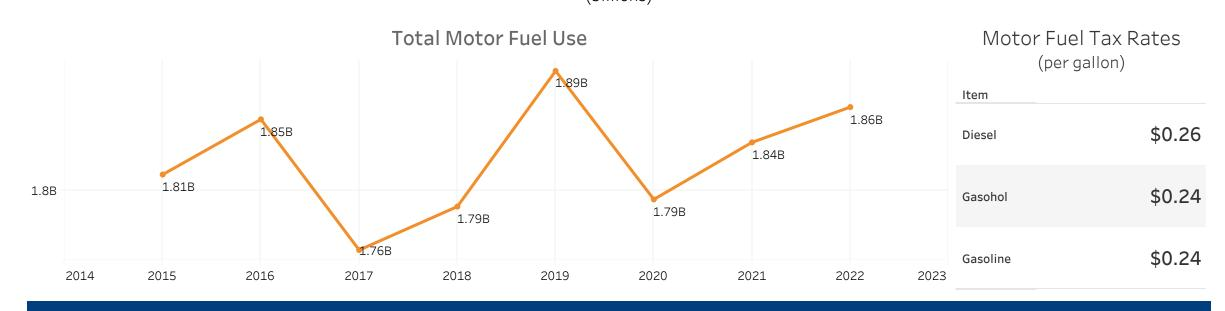
#### Driver Licenses by Gender



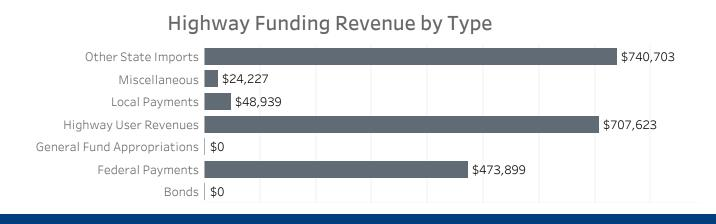
**Vechicle Crash Fatalities** 



**Motor Fuel Use** (billions)



#### **Highway Funding Revenue** (thousands)

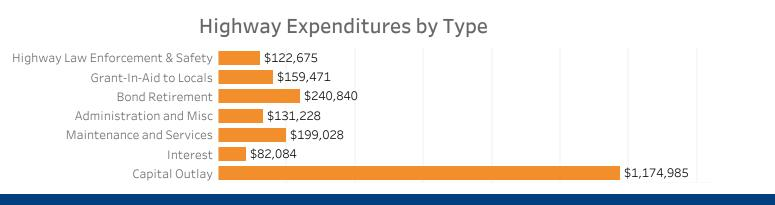


Total Highway Funding Revenue

# \$1,995,391

## Highway Funding Expenditures

(thousands)



**Total Highway Expenditures** 

