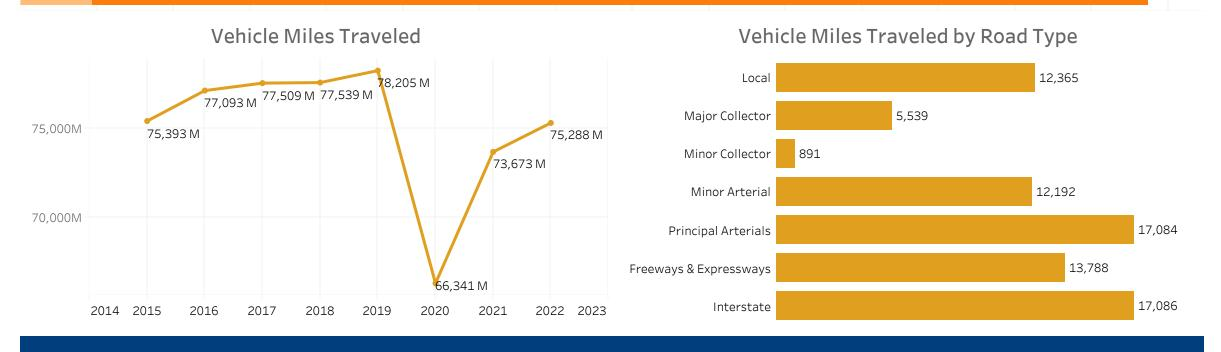
Ü	State New Jersey		Year 2021		
	Population		Vehicle Miles Traveled	Land Area (sq. miles)	
į	9,267,130		73,672,757,410 <	No Data	
Μ	Iax. Value9,267,1302.8% of national		4.5% of national	No Data	
	Public Road Length		Public Road Lane Miles	Motor Fuel Use (thousand gallons)	
T	(miles) 38,781		84,780	4,340,115	
	2.7% of national		3.2% of national	2.6% of national	
	Driver Licenses		Vehicle Registrations		
=	6,461,950		6,249,905		
	2.8% of national		2.8% of national		
			Population (millions)		
				9.27M 9.26M	
Λ					
N					
Л		9 (11)			
	8.96M 8.94M	5.011			

Vehicle Miles Traveled (millions)

Vehicle Miles Traveled by Location




94% Urban



Public Road Length

(miles)

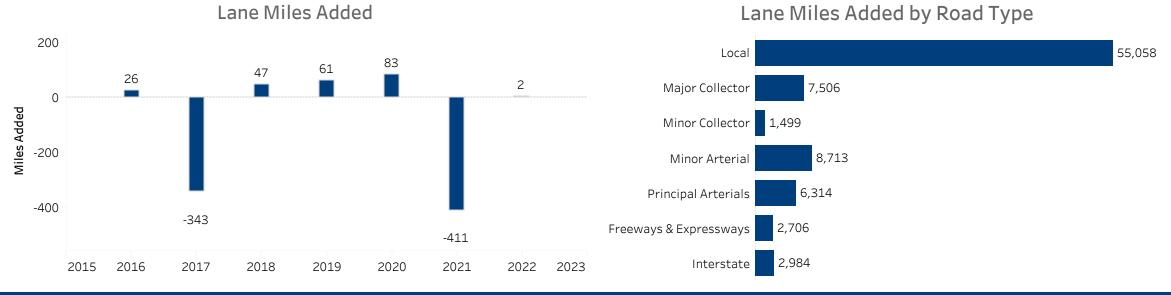


Vehicle Miles Traveled & Public Road Length

	(perce	nt)		
	Vehicle Miles Traveled		Public Road Length	
Local	•	15.8%		71.0%
Major Collector	•	7.0%	٠	9.5%
Minor Collector	•	1.0%	•	1.9%
Minor Arterial	•	15.6%	•	10.2%
Principal Arterials		22.0%	٠	5.1%
Freeways & Expressways		17.2%	•	1.3%
Interstate		21.3%	•	1.1%

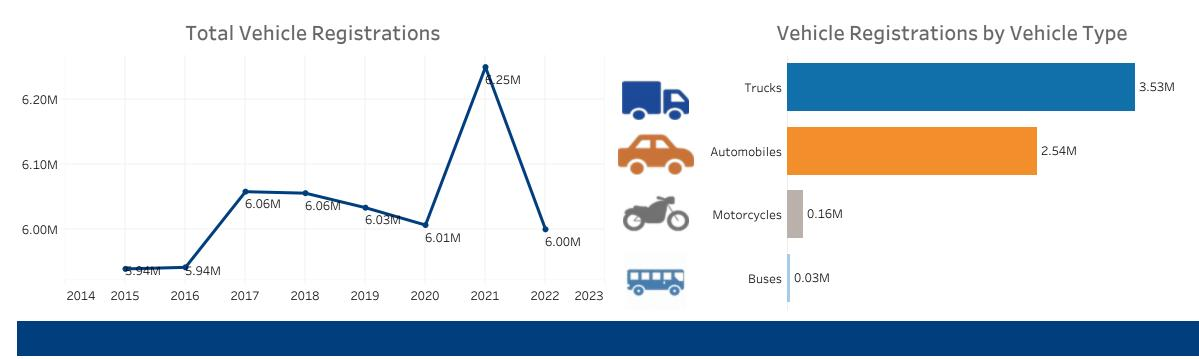
Public Road Lane Miles

(miles)

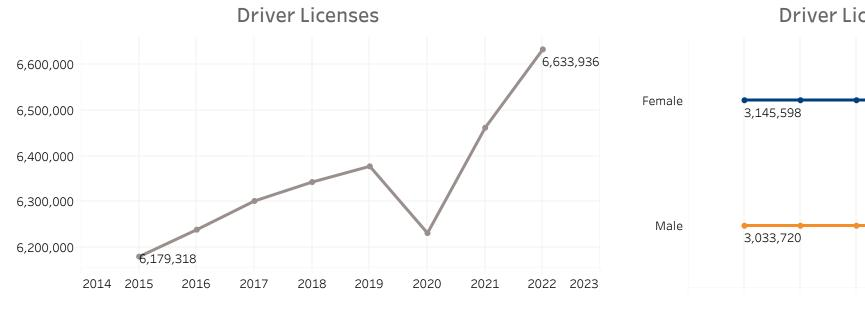


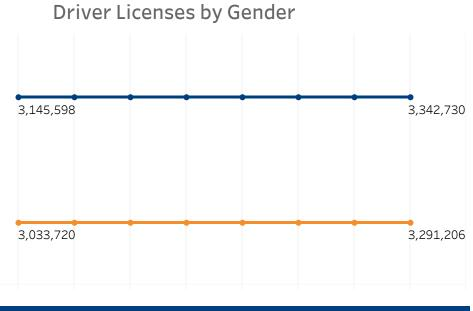
Vehicle Registrations

(millions)

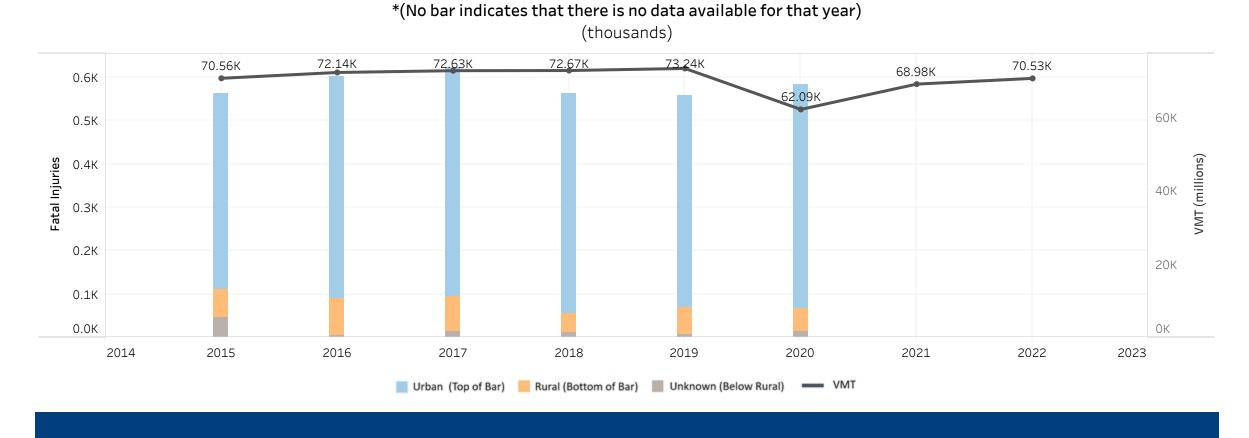


Driver Licenses (millions)



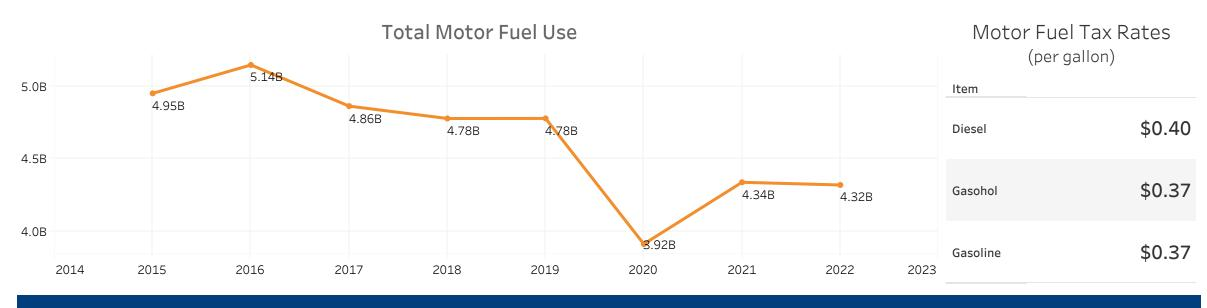


Vechicle Crash Fatalities

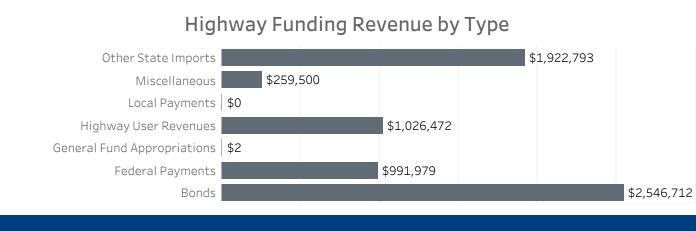


Motor Fuel Use





Highway Funding Revenue (thousands)

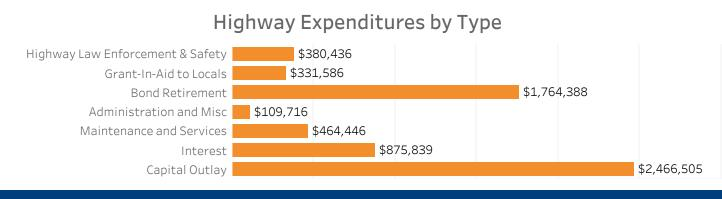


Total Highway Funding Revenue

\$6,747,458

Highway Funding Expenditures

(thousands)



Total Highway Expenditures

