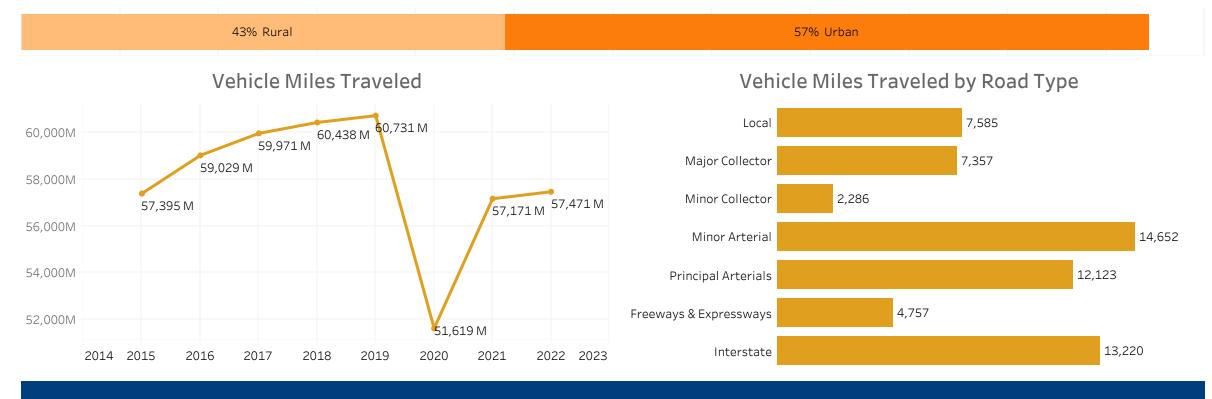
U.S. Department of Transportation Federal Highway Administration	Highway Statis		eries: St table format, tab			Abstra	icts	
State Minnesota			Year 2021					
	Population			/liles Travel			and Area (sq. miles)	
	5,707,390		57,171,109,370			No Data		
Ma	x. Value 5,707,390 1.7% of national		3.4% of national			No Data		
	Public Road Length (miles)		Public Road Lane Miles			Motor Fuel Use (thousand gallons)		
	142,862		293,788				258,448	
	4.9% of national		4.9%	ofnational		2.7	% of national	
	Driver Licenses		Vehicle Registrations					
S=	4,143,272		5,511,960					
	1.8% of national		2.3%	ofnational				
			Populati (millions)					
)M						5.71M	5.72M	
5M				5.64M	5.66M			
DM		5.58M	5.61M	5.04101				
5M DM	5.52M	5.50111						
2014	5.49M 2015 2016	2017	2018	2019	2020	2021	2022	

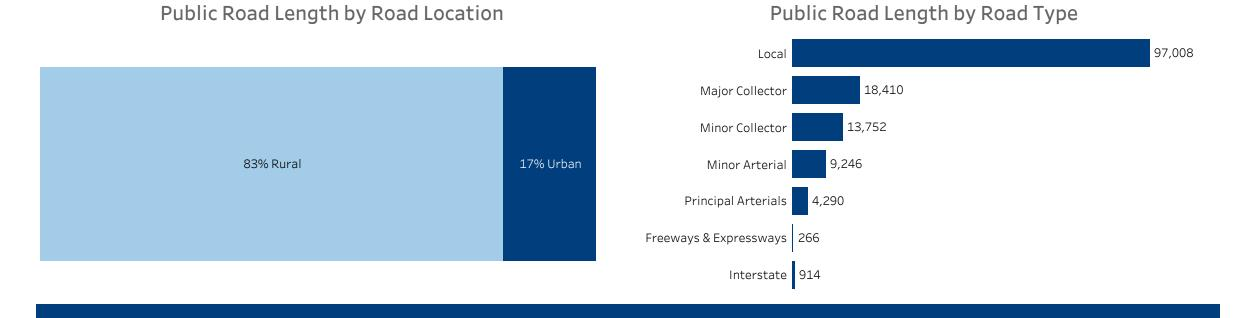
Vehicle Miles Traveled (millions)

Vehicle Miles Traveled by Location



Public Road Length



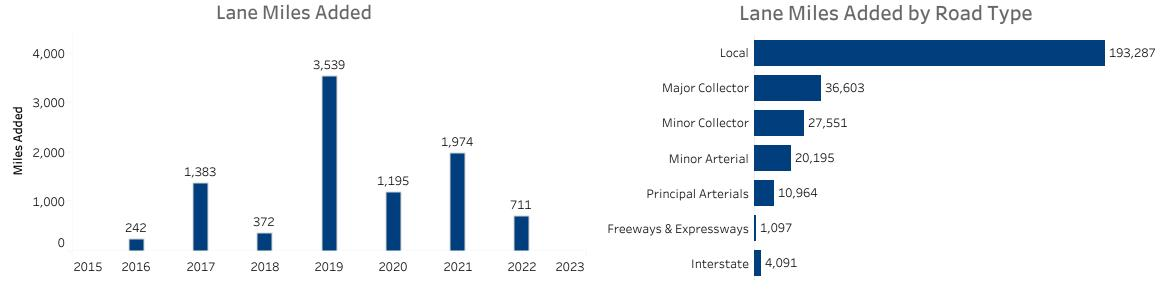


Vehicle Miles Traveled & Public Road Length

	(percent)			
	Vehicle Miles Traveled	Public Road Length		
Local	11.5%	67.6%		
Major Collector	12.8%	12.7%		
Minor Collector	• 3.8%	9.6%		
Minor Arterial	23.0%	6 .4%		
Principal Arterials	20.3%	• 2.9%		
Freeways & Expressways	• 7.5%	· 0.2%		
Interstate	21.1%	• 0.6%		

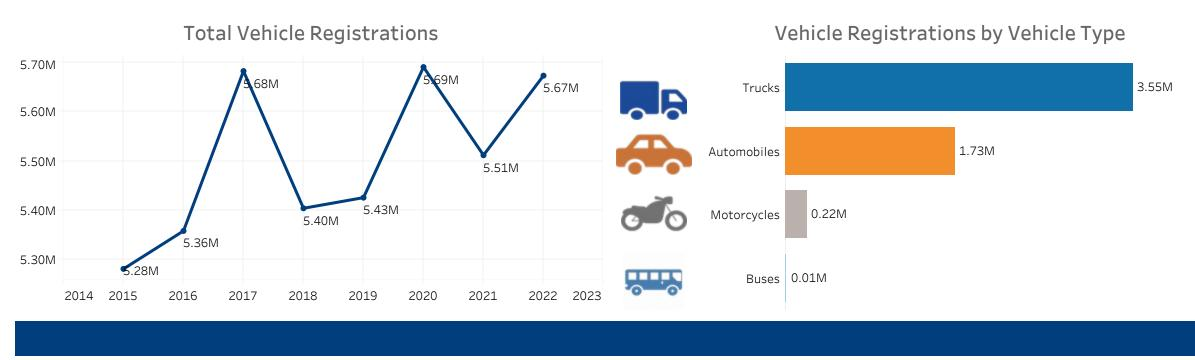
Public Road Lane Miles

(miles)

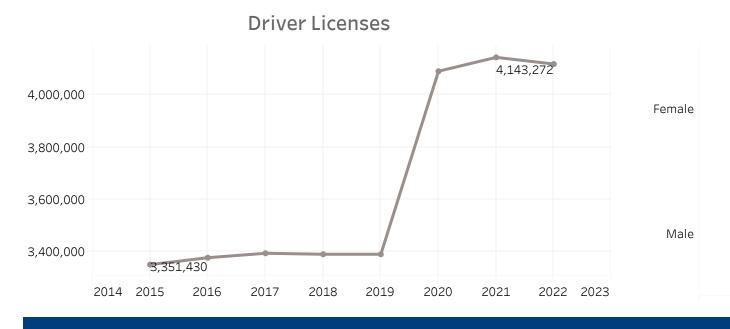


Vehicle Registrations

(millions)



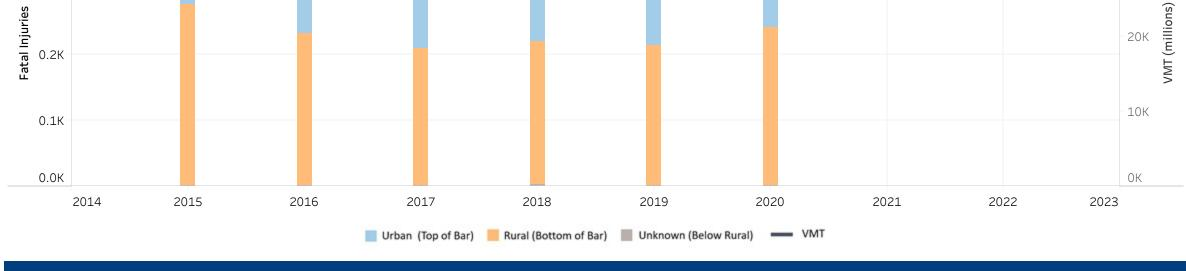
Driver Licenses (millions)



Driver Licenses by Gender 1,668,055 2,059,868 1,683,375 2,083,404

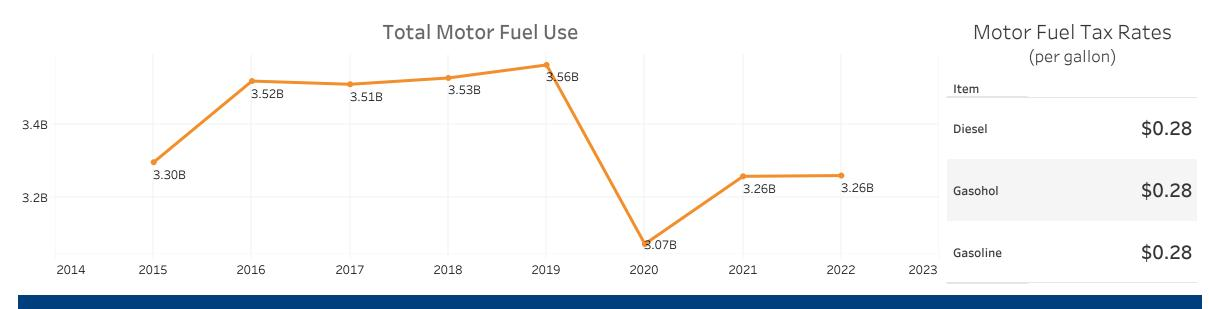
Vechicle Crash Fatalities *(No bar indicates that there is no data available for that year)

(thousands) 34.95K 35.<u>5</u>9K 35.77K 35.90K 33.94K 0.4K 33.43K 32.62K 29.45K 30K 0.3K

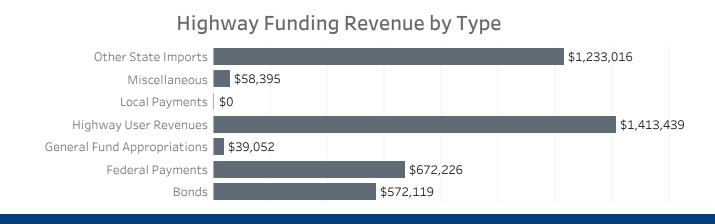


Motor Fuel Use





Highway Funding Revenue (thousands)

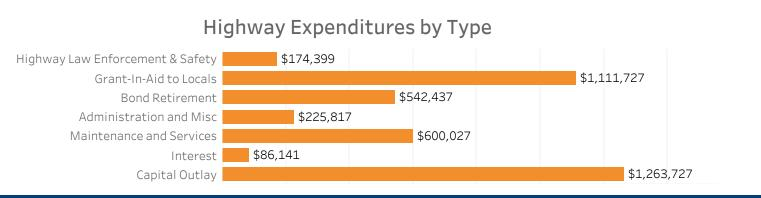


Total Highway Funding Revenue

\$3,988,247

Highway Funding Expenditures

(thousands)



Total Highway Expenditures

