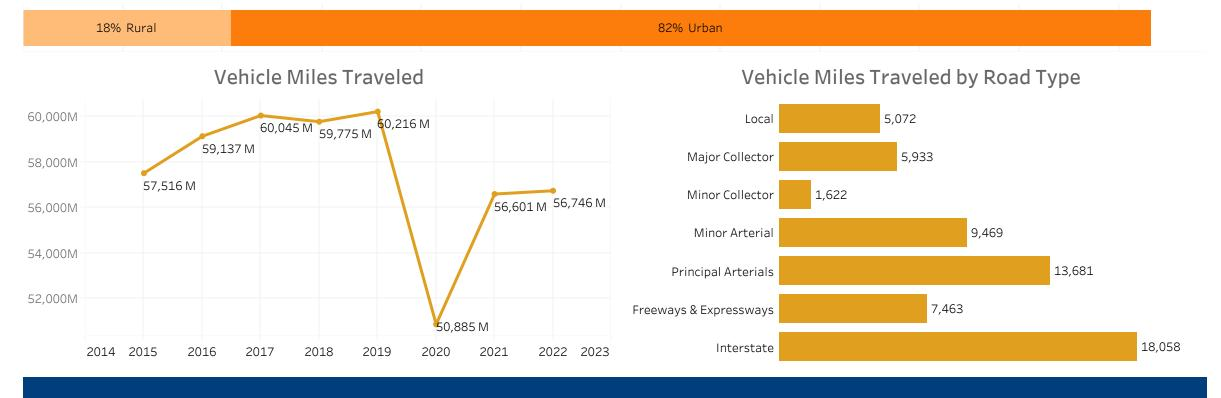
State Maryland			<b>Year</b> 2021		
	Population		Vehicle Miles Traveled	Land Area (sq. miles)	
Ì	6,165,129	$( \mathbf{a} )$	56,601,201,810 <	No Data	
Ma	ax. Value 6,165,129 1.9% of national		2.5% of national	No Data	
	Public Road Length	دوسود	Public Road Lane Miles	Motor Fuel Use (thousand gallons)	
	32,507		71,406	3,068,881	
	2.0% of national		2.0% of national	1.8% of national	
	Driver Licenses		Vehicle Registrations		
=	4,439,757		4,910,674		
	1.9% of national		2.0% of national		
			Population (millions)		
				6.17M 6.16M	
		6.05M	6.06M 6.05M 6.06M		

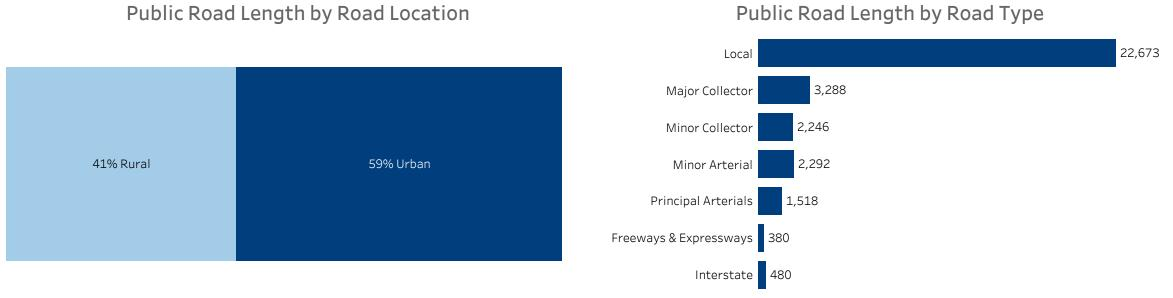
Vehicle Miles Traveled (millions)

Vehicle Miles Traveled by Location



## Public Road Length





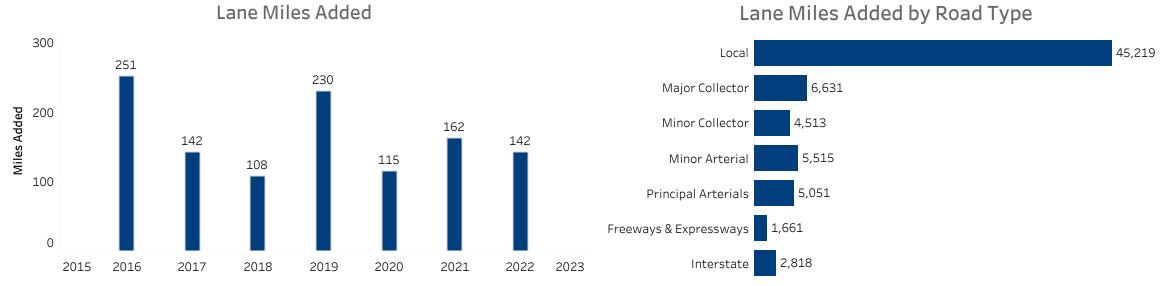
## Public Road Length by Road Location

Vehicle Miles Traveled & Public Road Length

(percent	:)		
Vehicle Miles Travel	led	Public Road Leng	th
•	8.9%		69.6%
•	9.9%	٠	9.7%
•	2.5%	٠	6.9%
•	15.7%	٠	7.1%
	21.3%	٠	4.1%
•	12.4%	•	1.2%
	29.2%	•	1.5%
		<ul> <li>9.9%</li> <li>2.5%</li> <li>15.7%</li> <li>21.3%</li> <li>12.4%</li> </ul>	Vehicle Miles Traveled         Public Road Leng           8.9%         9.9%           9.9%         6           2.5%         6           15.7%         6           21.3%         6           12.4%         6

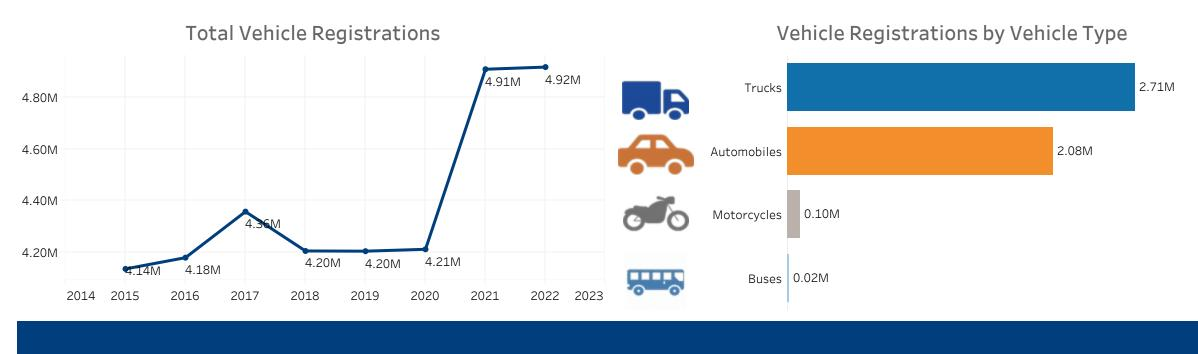
## **Public Road Lane Miles**

(miles)

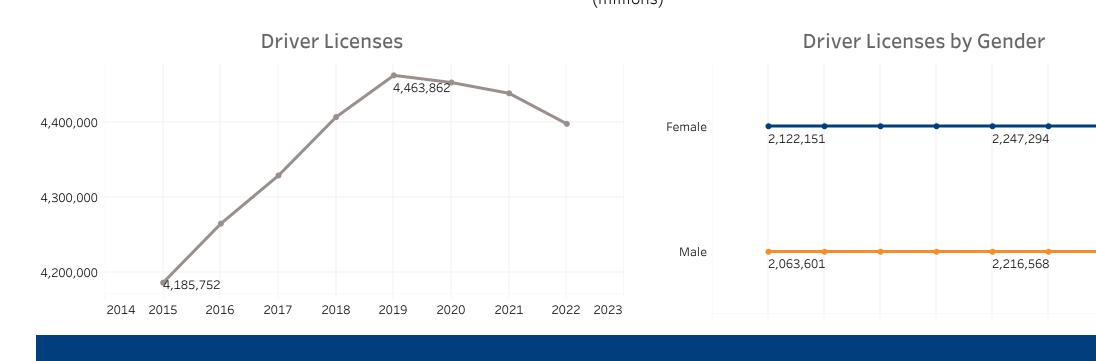


Vehicle Registrations

(millions)

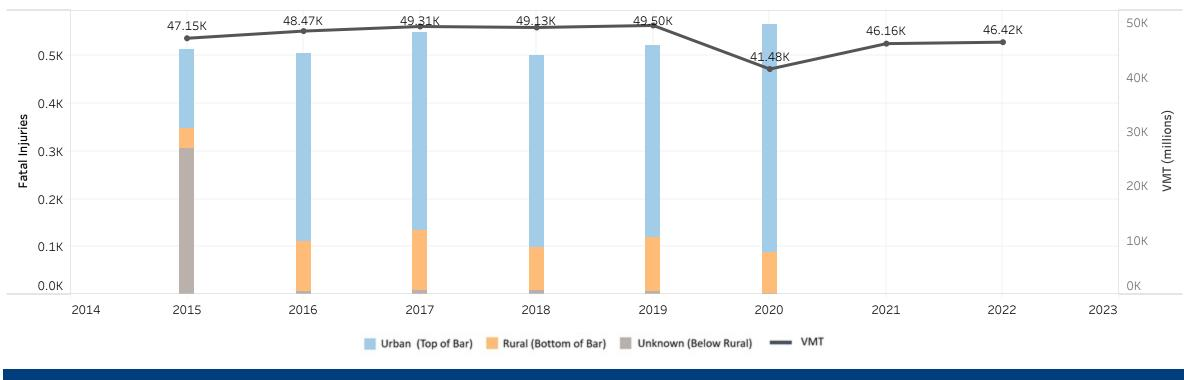


**Driver Licenses** (millions)

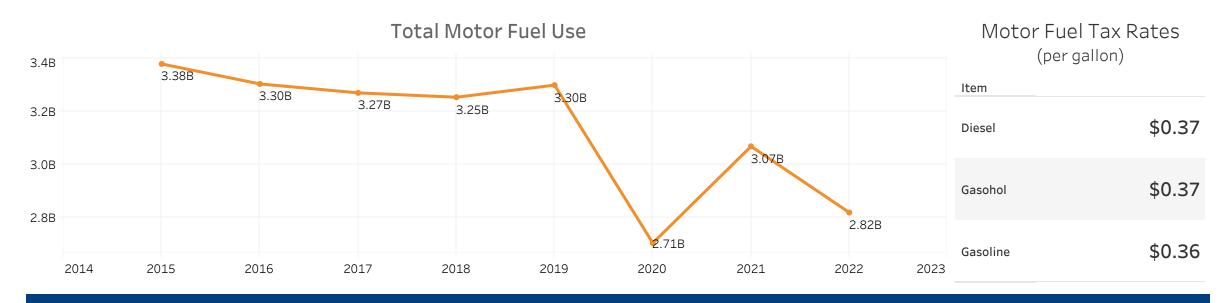


**Vechicle Crash Fatalities** 

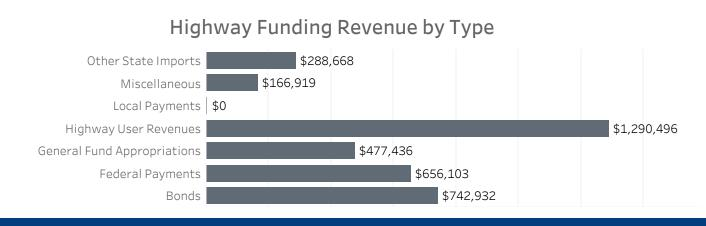
\*(No bar indicates that there is no data available for that year) (thousands)



Motor Fuel Use (billions)



## **Highway Funding Revenue** (thousands)

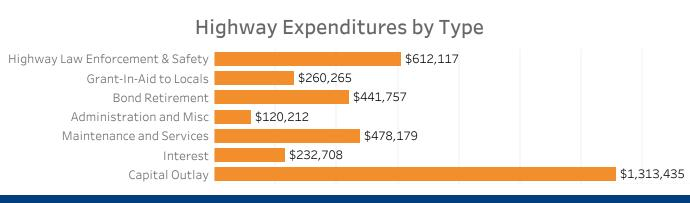


Total Highway Funding Revenue



Highway Funding Expenditures

(thousands)



**Total Highway Expenditures** 

