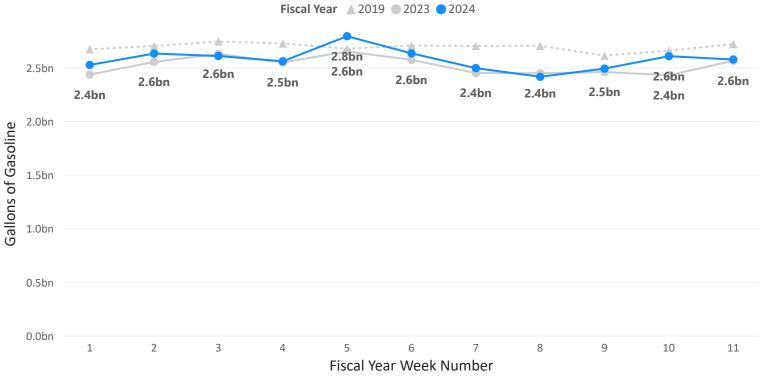


Special Issue

Weekly Motor Fuel Report

Office of Highway **Policy Information** Gasoline Product Supplied for Fiscal Year Week No. 11 Data complete through 12/15/2023 **Excludes Diesel and Alternative Fuels**

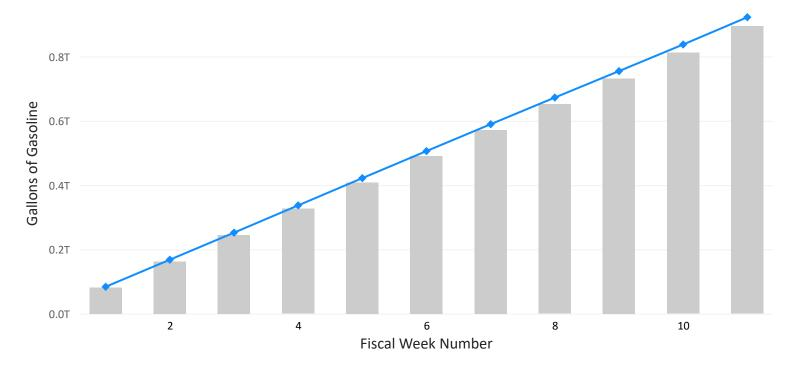
Gasoline product supplied totaled 2.57 billion gallons in week 11. This is a decrease of -1.19% from the previous week.



Weekly Gasoline Product Supplied

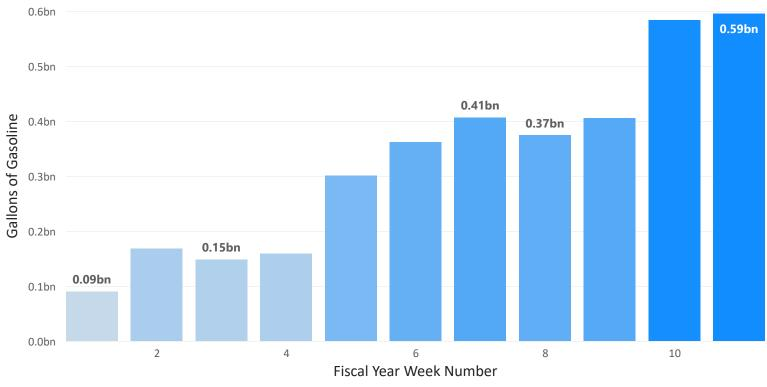
Gasoline product supplied compared to the same week in FY 2023 increased by 0.46% and decreased by -7.11% for the same week in FY 2019

Weekly Cumulative Gallons of Gasoline Product Supplied



By this week in FY 2024, the gasoline supply increased by 0.59 billion gallons compared to the same week in FY 2023.

Cumulative Difference in Gallons of Gasoline Product Supplied in the US by Week (FY 2024 - FY 2023)



Weekly Gasoline Product Supplied Table

Fiscal Week	Current Year	Previous Year	Difference From Same	Current Year	Cumulative
Number	Production	Production	Week Last Year	Cumulative Production	Difference
1	2,522,814,000	2,433,144,000	89,670,000	2,522,814,000	89,670,000

11	. 2,5	73,676,000	2,561,916,000	11,760,000	28,309,554,000	594,762,000
10) 2,6	04,546,000	2,426,970,000	177,576,000	25,735,878,000	583,002,000
g) 2,4	89,004,000	2,457,252,000	31,752,000	23,131,332,000	405,426,000
8	3 2,4	12,564,000	2,445,198,000	-32,634,000	20,642,328,000	373,674,000
7	, 2,4	93,120,000	2,448,138,000	44,982,000	18,229,764,000	406,308,000
6	5 2,6	31,006,000	2,570,148,000	60,858,000	15,736,644,000	361,326,000
5	5 2,7	90,648,000	2,649,234,000	141,414,000	13,105,638,000	300,468,000
4	2,5	56,918,000	2,546,040,000	10,878,000	10,314,990,000	159,054,000
3	3 2,6	06,016,000	2,625,420,000	-19,404,000	7,758,072,000	148,176,000
2	2 2,6	29,242,000	2,551,332,000	77,910,000	5,152,056,000	167,580,000

Source: Derived from U.S. Product Supplied of Finished Motor Gasoline, Weekly, U.S. Energy Information Administration, published 12/20/2023

Please direct questions to: PolicyInfoFeedback@dot.gov