

Special Issue

Weekly Motor Fuel Report

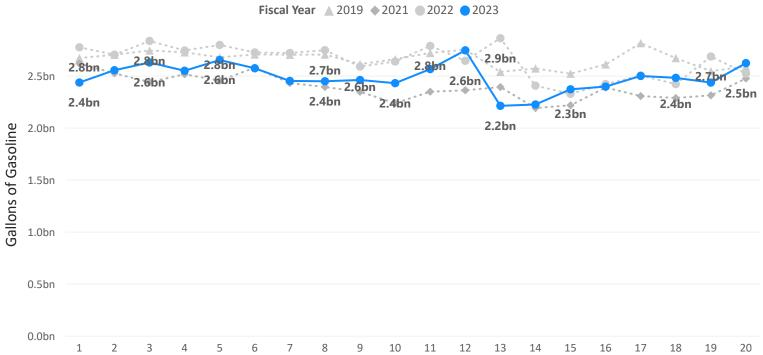
Office of Highway Policy Information

Gasoline Product Supplied for Fiscal Year Week No. 20
Data complete through 2/17/2023

Excludes Diesel and Alternative Fuels

Gasoline product supplied totaled 2.62 billion gallons in week 20. This is an increase of 7.69% from the previous week.

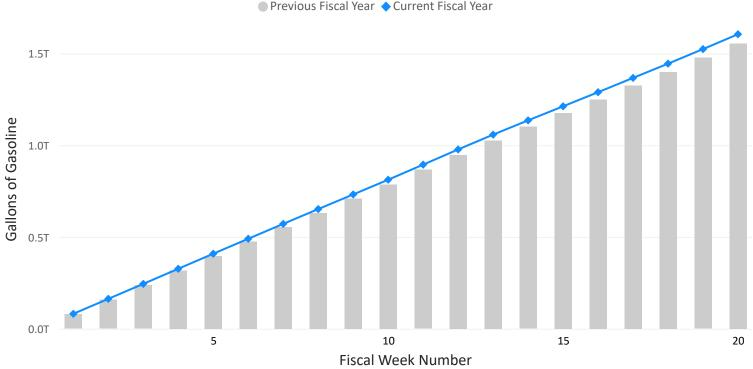
Weekly Gasoline Product Supplied



Fiscal Year Week Number

Gasoline product supplied compared to the same week in FY 2022 increased by 3.97%, increased by 5.98% for the same week in FY 2021, and increased by 1.25% for the same week in FY 2019

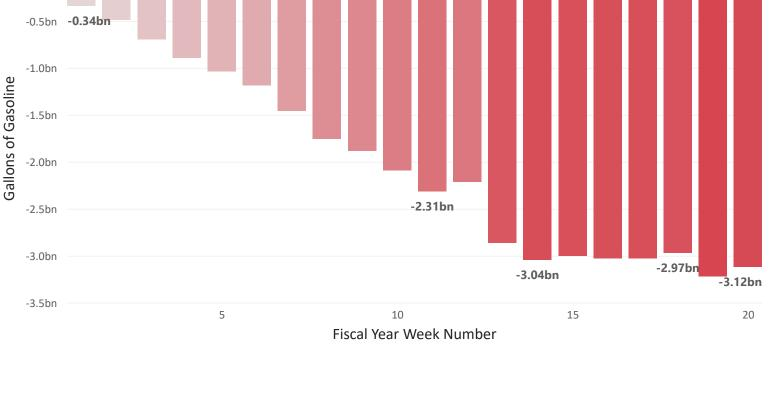
Weekly Cumulative Gallons of Gasoline Product Supplied



By this week in FY 2023 3.12 billion less gallons of gasoline have been supplied than by the same week in FY 2022.

US by Week (FY 2023 - FY 2022)

Cumulative Difference in Gallons of Gasoline Product Supplied in the



Current Year Previous Year Difference From Same Current Year Production Production Week Last Year Cumulative Production

Cumulative

Difference

Fiscal Week

Number

Weekly Gasoline Product Supplied Table

1	2,433,144,000	2,771,538,000	-338,394,000	2,433,144,000	-338,394,000
2	2,551,332,000	2,700,684,000	-149,352,000	4,984,476,000	-487,746,000
3	2,625,420,000	2,832,396,000	-206,976,000	7,609,896,000	-694,722,000
4	2,546,040,000	2,740,962,000	-194,922,000	10,155,936,000	-889,644,000
5	2,649,234,000	2,794,176,000	-144,942,000	12,805,170,000	-1,034,586,000
6	2,570,148,000	2,722,146,000	-151,998,000	15,375,318,000	-1,186,584,000
7	2,448,138,000	2,716,854,000	-268,716,000	17,823,456,000	-1,455,300,000
8	2,445,198,000	2,744,196,000	-298,998,000	20,268,654,000	-1,754,298,000
9	2,457,252,000	2,586,024,000	-128,772,000	22,725,906,000	-1,883,070,000
10	2,426,970,000	2,635,122,000	-208,152,000	25,152,876,000	-2,091,222,000
11	2,561,916,000	2,784,768,000	-222,852,000	27,714,792,000	-2,314,074,000
12	2,742,138,000	2,641,884,000	100,254,000	30,456,930,000	-2,213,820,000
13	2,209,116,000	2,858,856,000	-649,740,000	32,666,046,000	-2,863,560,000
14	2,222,052,000	2,402,568,000	-180,516,000	34,888,098,000	-3,044,076,000
15	2,367,876,000	2,324,364,000	43,512,000	37,255,974,000	-3,000,564,000
16	2,393,748,000	2,417,856,000	-24,108,000	39,649,722,000	-3,024,672,000
17	2,496,354,000	2,500,470,000	-4,116,000	42,146,076,000	-3,028,788,000
18	2,477,832,000	2,418,444,000	59,388,000	44,623,908,000	-2,969,400,000
19	2,432,556,000	2,683,044,000	-250,488,000	47,056,464,000	-3,219,888,000

 18
 2,477,832,000
 2,418,444,000
 59,388,000
 44,623,908,000
 -2,969,400,000

 19
 2,432,556,000
 2,683,044,000
 -250,488,000
 47,056,464,000
 -3,219,888,000

 20
 2,619,540,000
 2,519,580,000
 99,960,000
 49,676,004,000
 -3,119,928,000

 Total
 49,676,004,000
 52,795,932,000
 -3,119,928,000
 49,676,004,000
 -3,119,928,000

Source: Derived from U.S. Product Supplied of Finished Motor Gasoline, Weekly, U.S. Energy Information Administration, published 2/23/2023