

Special Issue

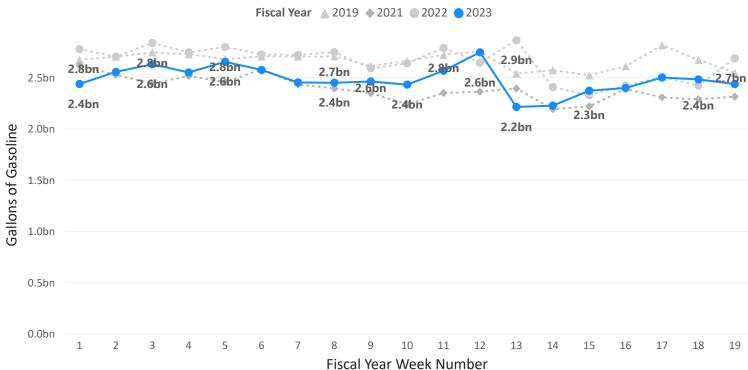
Weekly Motor Fuel Report

Office of Highway **Policy Information** Gasoline Product Supplied for Fiscal Year Week No. 19

Data complete through 2/10/2023 **Excludes Diesel and Alternative Fuels**

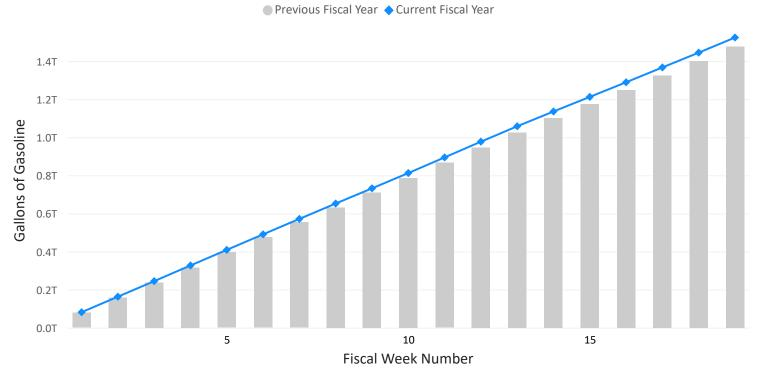
Gasoline product supplied totaled 2.43 billion gallons in week 19. This is a decrease of -1.83% from the previous week.

Weekly Gasoline Product Supplied



Gasoline product supplied compared to the same week in FY 2022 decreased by -9.34%, increased by 5.31% for the same week in FY 2021, and decreased by -4.32% for the same week in FY 2019

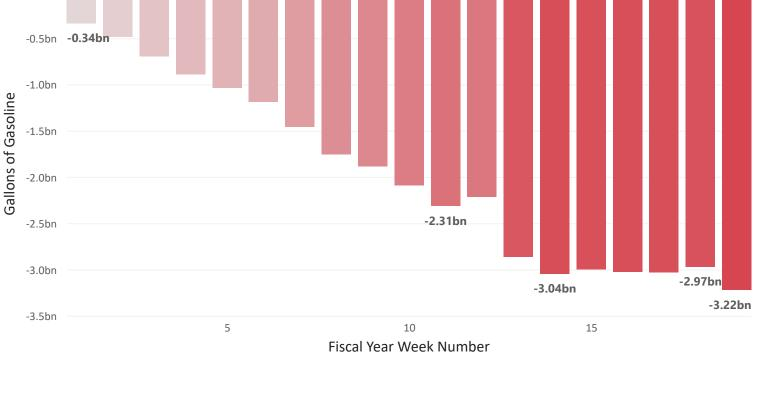
Weekly Cumulative Gallons of Gasoline Product Supplied



By this week in FY 2023 3.22 billion less gallons of gasoline have been supplied than by the same week in FY 2022.

US by Week (FY 2023 - FY 2022) 0.0bn

Cumulative Difference in Gallons of Gasoline Product Supplied in the



Previous Year Current Year Difference From Same **Current Year**

Cumulative

Weekly Gasoline Product Supplied Table

Fiscal Week

Number	Production	Production	Week Last Year	Cumulative Production	Difference
1	2,433,144,000	2,771,538,000	-338,394,000	2,433,144,000	-338,394,000
2	2,551,332,000	2,700,684,000	-149,352,000	4,984,476,000	-487,746,000
3	2,625,420,000	2,832,396,000	-206,976,000	7,609,896,000	-694,722,000
4	2,546,040,000	2,740,962,000	-194,922,000	10,155,936,000	-889,644,000
5	2,649,234,000	2,794,176,000	-144,942,000	12,805,170,000	-1,034,586,000
6	2,570,148,000	2,722,146,000	-151,998,000	15,375,318,000	-1,186,584,000
7	2,448,138,000	2,716,854,000	-268,716,000	17,823,456,000	-1,455,300,000
8	2,445,198,000	2,744,196,000	-298,998,000	20,268,654,000	-1,754,298,000
9	2,457,252,000	2,586,024,000	-128,772,000	22,725,906,000	-1,883,070,000
10	2,426,970,000	2,635,122,000	-208,152,000	25,152,876,000	-2,091,222,000
11	2,561,916,000	2,784,768,000	-222,852,000	27,714,792,000	-2,314,074,000
12	2,742,138,000	2,641,884,000	100,254,000	30,456,930,000	-2,213,820,000
13	2,209,116,000	2,858,856,000	-649,740,000	32,666,046,000	-2,863,560,000
14	2,222,052,000	2,402,568,000	-180,516,000	34,888,098,000	-3,044,076,000
15	2,367,876,000	2,324,364,000	43,512,000	37,255,974,000	-3,000,564,000
16	2,393,748,000	2,417,856,000	-24,108,000	39,649,722,000	-3,024,672,000
17	2,496,354,000	2,500,470,000	-4,116,000	42,146,076,000	-3,028,788,000
18	2,477,832,000	2,418,444,000	59,388,000	44,623,908,000	-2,969,400,000
19	2,432,556,000	2,683,044,000	-250,488,000	47,056,464,000	-3,219,888,000

-3,219,888,000 Total 47,056,464,000 50,276,352,000 47,056,464,000 -3,219,888,000

Source: Derived from U.S. Product Supplied of Finished Motor Gasoline, Weekly, U.S. Energy Information

Please direct questions to: PolicyInfoFeedback@dot.gov