

# Special Issue

Weekly Motor Fuel Report

Office of Highway **Policy Information** 

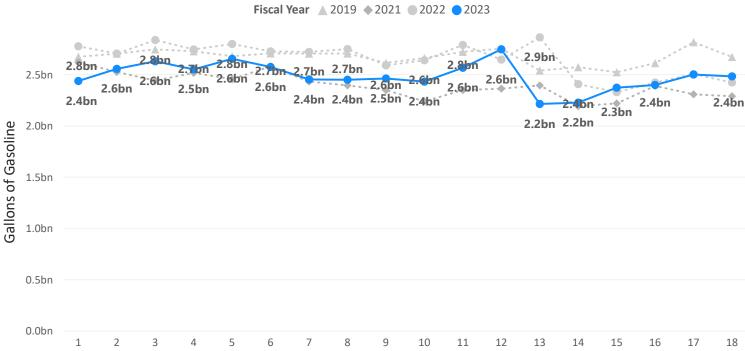
Data complete through 2/3/2023

Gasoline Product Supplied for Fiscal Year Week No. 18

**Excludes Diesel and Alternative Fuels** 

Gasoline product supplied totaled 2.48 billion gallons in week 18. This is a decrease of -0.74% from the previous week.

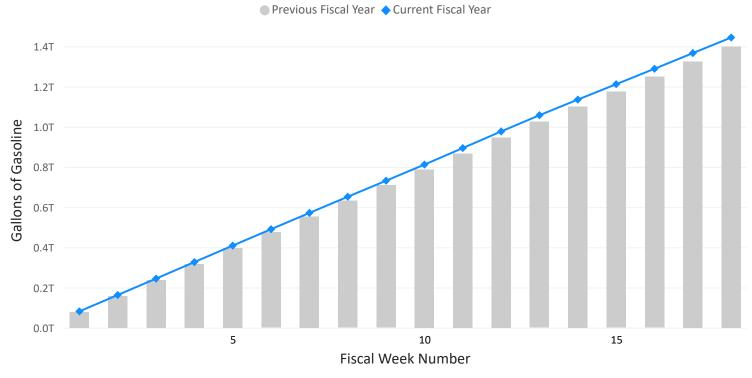
## Weekly Gasoline Product Supplied



Gasoline product supplied compared to the same week in FY 2022 increased by 2.46%, increased by 8.47% for the same week in FY 2021, and decreased by -7.11% for the same week in FY 2019.

Fiscal Year Week Number

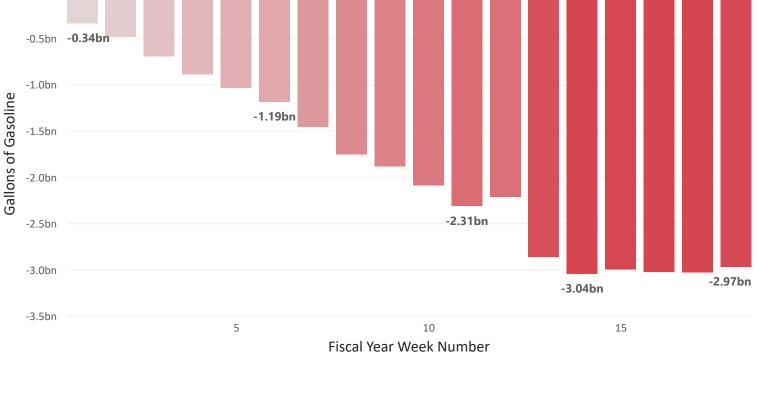
### Weekly Cumulative Gallons of Gasoline Product Supplied



By this week in FY 2023 2.97 billion less gallons of gasoline have been supplied than by the same week in FY 2022.

#### US by Week (FY 2023 - FY 2022) 0.0bn

Cumulative Difference in Gallons of Gasoline Product Supplied in the



#### **Previous Year Current Year** Difference From Same **Current Year**

Cumulative

-2,969,400,000

Weekly Gasoline Product Supplied Table

Fiscal Week

**Total** 

44,623,908,000

Number	Production	Production	Week Last Year	Cumulative Production	Difference
1	2,433,144,000	2,771,538,000	-338,394,000	2,433,144,000	-338,394,000
2	2,551,332,000	2,700,684,000	-149,352,000	4,984,476,000	-487,746,000
3	2,625,420,000	2,832,396,000	-206,976,000	7,609,896,000	-694,722,000
4	2,546,040,000	2,740,962,000	-194,922,000	10,155,936,000	-889,644,000
5	2,649,234,000	2,794,176,000	-144,942,000	12,805,170,000	-1,034,586,000
6	2,570,148,000	2,722,146,000	-151,998,000	15,375,318,000	-1,186,584,000
7	2,448,138,000	2,716,854,000	-268,716,000	17,823,456,000	-1,455,300,000
8	2,445,198,000	2,744,196,000	-298,998,000	20,268,654,000	-1,754,298,000
9	2,457,252,000	2,586,024,000	-128,772,000	22,725,906,000	-1,883,070,000
10	2,426,970,000	2,635,122,000	-208,152,000	25,152,876,000	-2,091,222,000
11	2,561,916,000	2,784,768,000	-222,852,000	27,714,792,000	-2,314,074,000
12	2,742,138,000	2,641,884,000	100,254,000	30,456,930,000	-2,213,820,000
13	2,209,116,000	2,858,856,000	-649,740,000	32,666,046,000	-2,863,560,000
14	2,222,052,000	2,402,568,000	-180,516,000	34,888,098,000	-3,044,076,000
15	2,367,876,000	2,324,364,000	43,512,000	37,255,974,000	-3,000,564,000
16	2,393,748,000	2,417,856,000	-24,108,000	39,649,722,000	-3,024,672,000
17	2,496,354,000	2,500,470,000	-4,116,000	42,146,076,000	-3,028,788,000
18	2,477,832,000	2,418,444,000	59,388,000	44,623,908,000	-2,969,400,000

-2,969,400,000

44,623,908,000

Administration, published 2/8/2023

Source: Derived from U.S. Product Supplied of Finished Motor Gasoline, Weekly, U.S. Energy Information

Please direct questions to: PolicyInfoFeedback@dot.gov

47,593,308,000