

Federal Highway Administration

# Highway Traffic Noise: Analysis and Abatement Guidance



**FHWA-HEP-10-025** 

December 2011 Original June 2010 and revised December 2010

# **TABLE OF CONTENTS**

TABLE OF CONTENTS	2
THREE-PART APPROACH TO HIGHWAY TRAFFIC NOISE ABATEMENT	6
Noise Compatible Planning	
Source Control	
Table 1: Maximum Noise Emission Levels as Required by EPA for Newly Manufactured Trucks with GVWR Over 10,000 Po	
Table 2: Maximum Noise Emission Levels as Required by EPA for In Use Medium and Heavy Trucks with GVWR Over 10,0 Pounds Engaged in Interstate Commerce	00
Highway Traffic Noise Abatement	8
NOISE FUNDAMENTALS	
Figure 1: Conceptualizing Equivalent Sound Level, LEQ	0
Decibel Addition Table 3: Rules for Combining Sound Levels by "Decibel Addition"	9
Decibel Changes, Loudness, and Energy Loss	9
Table 4: Decibel Changes, Loudness, and Energy Loss	
Sound Propagation	. 10
Vehicle Categories	. 10
Variables Affecting Highway Traffic Noise	. 10
FHWA HIGHWAY TRAFFIC NOISE REGULATION	. 11
772.1 Purpose	. 11
772.3 Noise Standards	. 11
772.5 Definitions	. 11
Noise Reduction Design Goal	. 14
Type I Projects	
Highway on New Location	
Physical Alteration of an Existing Highway14	
No Change between Existing and Future Highway Traffic Noise Levels	
Weigh Stations, Rest Stops and Toll Plazas       15         NEPA versus 23 CFR 772 Analysis Requirements       16	
Tiered Environmental Impact Statements (EIS's)	
Type II Projects	. 16
Background	
Type II Project Requirements	
Developing a Type II Program	
Priority Rating Systems	10
Type III Projects         Template for Type III Project Documentation         20	. 19
772.7 APPLICABILITY.	20
Written State Highway Traffic Noise Policies	
772.9 TRAFFIC NOISE PREDICTION.	
FHWA Traffic Noise Model (FHWA TNM)	. 21
Average Pavement	
Traffic Characteristics	22
Posted vs. Operating Speeds	
772.11 ANALYSIS OF TRAFFIC NOISE IMPACTS	. 22

#### FHWA-HEP-10-025

December 2011

Original June 2010 and revised December 2010

Determining Existing Noise Levels		24
Traffic Noise Impacts		
Impact Determination		
Substantial Increase		
Noise Abatement Criteria (NAC)		
Activity Category A		25
Activity Category B		
Activity Category C		
Examples on Determining Cost-Reasonableness of Non-residential Land Uses.		
Activity Category D		
Activity Category E Activity Category F		
Activity Category G		
Receiver Locations for Highway Traffic Noise Analyses		30
Exterior Areas of Frequent Human Use		
Predicting Interior Noise Levels		
Table 6: Building Noise Reduction Factors		
NOISE REDUCTION DUE TO EXTERIOR OF THE STRUCTURE		20
NOISE REDUCTION DUE TO EXTERIOR OF THE STRUCTURE		30
HIGHWAY NOISE: FINAL REPORT PROVIDES PROCEDURES TO MEASURE NOISE REDUCTIONS.		
Study Area		
Existing Highway Traffic Noise Measurements		
Model Validation		
Model Calibration		20
Prediction of Future Highway Traffic Noise Levels for Study Alternatives		
772.13 ANALYSIS OF NOISE ABATEMENT	•••••	33
Table 7: Relationship Between Decibel, Energy, and Loudness		
Noise Abatement Documentation		
Determining Feasible and Reasonable Highway Traffic Noise Abatement		37
Reasonableness is based on three required criteria, but may be influenced by consid	leration of	
optional criteria. The criteria used for determining reasonableness indicates a broa	d considerat	tion
of conditions that apply in a given locationDetermining Benefited Receptors		
Feasibility		
Acoustic Feasibility		50
Reasonableness		38
Viewpoint of Affected Residents and Property Owners		
Allowable Cost of Highway Traffic Noise Abatement		
Example of Regional Cost Differences		
Noise Reduction Design Goal		
Determining Receptors.		
Optional Reasonabless Factors Date of Development		
Length of Time Receivers Have Been Exposed to Highway Traffic Noise Impacts		
Exposure to Higher Absolute Highway Traffic Noise Levels		
Changes Between Existing and Future Build Conditions	40	
Mixed Zoning Development		
Noise Compatible Planning		4.7
Abatement Measure Reporting		
Third Party Participation	••••••	41

FHWA-HEP-10-025

Original June 2010 and revised December 2010

December 2011

772.15 Federal Participation		41
Funding		43
772.17 INFORMATION FOR LOCAL OFFICIALS		43
Noise Compatible Planning		43
Date of Public Knowledge		
Statewide Outreach Program		
772.19 Construction Noise		
Construction Noise Analysis		
Roadway Construction Noise Model		
Construction Noise Impacts		
Construction Noise Abatement Measures Severe Construction Noise Impacts		
APPENDIX A: HIGHWAY TRAFFIC NOISE ANALYSIS PROCESS		47
HIGHWAY TRAFFIC NOISE ANALYSIS		
Identifying Activity Categories and Applicable NAC of Adjacent Land Uses		
Determination of Existing Highway Traffic Noise Levels		
Prediction of Future Highway Traffic Noise Levels		48
Pavement Types Pavement Type When Predicting Existing Highway Traffic Noise Levels:		
Identification and Consideration of Highway Traffic Noise Abatement		49
Feasibility and Reasonableness Determination and Worksheet		17
Construction Noise Analyses		49
Coordination with Local Governments		
Federal-aid Highway Projects Involving Other Modes of Transportation		50
Aircraft Noise	50	
Rail Noise		
Transit Noise		
APPENDIX B: HIGHWAY TRAFFIC NOISE REPORTING		51
Noise Analysis Documentation	••••••••••	51
Noise Analysis Contents		
Existing Noise Environment Documentation Example		
Future Noise Environment Documentation Example		
Traffic Noise Impact Documentation Example		
Consideration of Abatement Documentation Example		53
Table 9: Example of Abatement Information for an environmental document		
Reporting Decibel Levels		
Construction Noise Documentation		
Coordination with Local Officials		
APPENDIX C: HIGHWAY TRAFFIC NOISE ABATEMENT MEASURES	••••••••••	56
ABATEMENT MEASURES IN 23 CFR 772		
NOISE BARRIERS		
Technical Considerations and Barrier Effectiveness		56
Table 8: Barrier Attenuation         Noise Barrier Material Types		
Shadow Zone		
Figure 2: Noise Barrier Shadow Zone		

Original June 2010 and revised December 2010

Shadow Effect of Noise Barrier		
Public Perception		
Receiver Locations for Noise Barrier Design		
Design Considerations	58	
Visual Impact	59	
Graffiti Reflection of Noise from a Noise Barrier		
Noise Barrier Structural and Safety Design Criteria		
		61
TRAFFIC MANAGEMENT		
ALTERATION OF HORIZONTAL AND VERTICAL ALIGNMENTS		
ACQUISITION OF PROPERTY RIGHTS FOR NOISE BARRIER OR BUFFER ZONES	(	61
NOISE INSULATION	(	62
VISUAL SCREENING	(	62
Vegetation	(	62
Figure 3: Vegetation		
Privacy Fencing	(	63
Flexibility in Decision Making		
APPENDIX D: FEASIBILITY AND REASONABLENESS WORKSHEET EXAMPL	.E	64
REASONS FOR DECISION:		64
APPENDIX E: TYPE II PROGRAM EXAMPLES		
Massachusetts		
OHIO		
()HIO		66
Tennessee		
	(	66
Tennessee		66 66

# INTRODUCTION

Some of the most pervasive sources of noise in the environment come from transportation systems. Highway traffic noise is a dominant noise source in urban and rural environments. In response to the problems associated with highway traffic noise, the United States Code of Federal Regulations Part 772 (23 CFR 772), "Procedures for Abatement of Highway Traffic Noise and Construction Noise," establishes standards for abatement of highway traffic noise. The purpose of this document is to provide Federal Highway Administration (FHWA) guidance for the applying 23 CFR 772 in the analysis and abatement of highway traffic noise. Following this guidance is strictly voluntary. It is based on lessons learned and best practices and does not constitute the establishment of an FHWA standard. Not all studies are the same; therefore this guidance is intended to be non-prescriptive, and its application flexible and scalable to the type and complexity of the analysis to be undertaken.

# THREE-PART APPROACH TO HIGHWAY TRAFFIC NOISE ABATEMENT

Effective control of highway traffic noise requires (1) control of land use planning adjacent to highways, (2) quieter vehicles, and (3) when feasible and reasonable, abatement of highway traffic noise for individual projects.

The first component is traditionally an area of local responsibility. The other components are the joint responsibility of private industry and of Federal, State, and local governments.

# Noise Compatible Planning

The Federal government has no authority to regulate land use planning or the land development process on non-Federal lands. The FHWA and other Federal agencies encourage State and local governments to practice land use planning and control near highways. The FHWA advocates that local governments use their regulatory authority to prohibit incompatible development adjacent to highways, or require planning, design and construction of developments that minimize highway traffic noise impacts.

Some State and local governments have enacted statutes for land use planning and control. For example, California requires local governments to consider the adverse environmental effects of highway traffic noise in their land development process. Additionally, the law gives local governments broad powers to pass ordinances relating to the use of land, including the location, size, and use of buildings and open space. Wisconsin has a State law, which requires formal adoption of a local resolution supporting the construction of a proposed noise barrier that documents the existence of local land use controls to prevent the future need for noise barriers adjacent to freeways and expressways. State or local governments may not use this type of legislation to override construction of a noise barrier deemed feasible and reasonable. It is FHWA's position that per 772.13 (d)(2)(i) only the residents and property owners at benefiting receptors can make a determination on desirability of feasible and reasonable noise abatement on public right-of-way.

Other States and local governments have similar laws, but the entire issue of land use is extremely complicated. Many competing considerations enter into land use control decisions, making it unlikely that land use planning and control will eliminate incompatible land development near highways.

## Source Control

The Noise Control Act of 1972 authorizes the U.S. Environmental Protection Agency (EPA) to establish noise regulations to control major sources of noise, including transportation vehicles and construction equipment. Additionally, this legislation requires EPA to issue noise emission standards for motor vehicles used in interstate commerce (vehicles used to transport commodities across State boundaries) and requires the Federal Motor Carrier Safety Administration (FMCSA) to enforce these noise emission standards. The EPA established regulations, which set emission level standards for newly manufactured medium and heavy trucks with a gross vehicle weight rating (GVWR) greater than 10,000 pounds and capable of operating on a highway or street. Table 1 shows the maximum noise emission levels allowed by the EPA noise regulations for these vehicles.

# Table 1: Maximum Noise Emission Levels as Required by EPA for Newly Manufactured Trucks with GVWR Over 10,000 Pounds

/			
Effective Date	Maximum Noise Level 50 Feet from Centerline of Travel*		
January 1, 1988	80 dB(A)		
* Using the Society of Automotive Engineers, Inc. (SAE), test procedure for acceleration under 35 mph			

The Federal government also has authority to regulate noise emission levels for existing (in use) medium and heavy trucks with a GVWR of more than 10,000 pounds that are engaged in interstate commerce. Table 2 shows the EPA emission level standards for in use medium and heavy trucks engaged in interstate commerce. The FMCSA enforces these standards. State or local governments have regulatory authority over all other vehicles.

Table 2: Maximum Noise Emission Levels as Required by EPA for In Use Medium and Heavy Truckswith GVWR Over 10,000 Pounds Engaged in Interstate Commerce

Effective Date	Speed	Maximum Noise Level 50 Feet from Centerline of Travel
	< 35 mph	83 dB(A)
January 8, 1986	> 35 mph	87 dB(A)
	Stationary	85 dB(A)

## Highway Traffic Noise Abatement

The National Environmental Policy Act (NEPA) of 1969 provides broad authority and responsibility to Federal agencies for evaluating and mitigating adverse environmental effects, including highway traffic and construction noise. NEPA directs the Federal government to use all practical means and measures to promote the general welfare and foster a healthy environment.

The Federal-Aid Highway Act of 1970 (23 USC §109(i)) specifically addresses the abatement of highway traffic noise. This law mandates FHWA to develop highway traffic noise standards.

The law requires promulgation of highway traffic noise level criteria for various land use activities. The law further provides that FHWA not approve the plans and specifications for a Federal-aid highway project unless the project includes adequate highway traffic noise abatement measures to implement the appropriate noise level standards. The FHWA has developed and implemented regulations for the analysis and mitigation of highway traffic noise in Federal-aid highway projects.

The FHWA highway traffic noise regulation is 23 CFR 772. The regulation requires the following during the planning and design of a highway project: (1) identification of highway traffic noise impacts; (2) examination of potential abatement measures; (3) the incorporation of reasonable and feasible highway traffic noise abatement measures into the highway project; (4) coordination with local officials to provide helpful information on compatible land use planning and control; and (5) identification and incorporation of necessary measures to abate construction noise.

The regulation contains highway traffic Noise Abatement Criteria (NAC) for different types of land uses and human activities. Highway traffic noise impacts occur when the predicted highway traffic noise levels approach or exceed the noise abatement criteria, or when the predicted highway traffic noise levels substantially exceed the existing highway traffic noise levels. The regulation does not require meeting the abatement criteria in every instance, and do not define the criteria as design standards for highway traffic noise abatement. Rather, the regulation requires that FHWA make every feasible and reasonable effort to provide substantial noise reduction when highway traffic noise impacts occur. Compliance with 23 CFR 772 is a prerequisite for granting Federal-aid highway funds for construction or reconstruction of a highway. Local zoning and design requirements, such as height limits on fencing and walls are not acceptable limitations on the configuration or design of noise abatement.

# NOISE FUNDAMENTALS

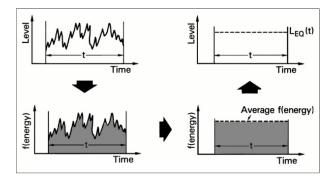
Sound is when an object moves; the rustling of leaves as the wind blows, the air passing through our vocal chords, the almost invisible movement of speakers. The movements cause vibrations of the molecules in air to move in waves like ripples on water. When the vibrations reach our ears, we hear what we call sound.

Noise is unwanted sound. The vibration of sound pressure waves in the air produces sound. Sound pressure levels used to measure the intensity of sound are described in terms of decibels. The decibel (dB) is a logarithmic unit, which expresses the ratio of the measured sound pressure level to a standard reference level. Sound is composed of various frequencies, but the human ear does not respond to all frequencies. Frequencies to which the human ear does not respond are filtered out when measuring highway traffic noise levels. Sound level meters are usually equipped with weighting circuits, which filter out selected frequencies. The A-scale on a sound level meter best approximates the frequency response of the human ear. Sound pressure levels measured on the A-scale of a sound meter are

abbreviated dB(A).

In addition to noise varying in frequency, noise intensity fluctuates with time. The most common descriptor of environmental noise in the United States of America is the equivalent (energy average) sound level. The equivalent sound level is the steady state, A-weighted sound level which contains the same amount of acoustic energy as the actual time varying, A-weighted sound level over a specified period of time (see Figure 1). If the time period is one hour, the descriptor is the hourly equivalent sound level,  $L_{eq}(h)$ , which is widely used by highway agencies as a descriptor of highway traffic noise. An additional descriptor, which is sometimes used, is the  $L_{10}$ . This is simply the A-weighted sound level that is exceeded 10 percent of the time.

Figure 1: Conceptualizing Equivalent Sound Level, LEQ



## **Decibel** Addition

As mentioned above, decibels are logarithmic units and are not added arithmetically. Table 3 provides general procedures for decibel addition. This table shows that the sound pressure level from two equal sources is 3 dB greater than the sound pressure level of just one source. So, two trucks producing 90 dB each combine to produce 93 dB, not 180 dB. In other words, a doubling of the noise source produces only a 3 dB increase in the sound pressure level. Studies have shown that this increase is barely perceptible by the human ear.

#### Table 3: Rules for Combining Sound Levels by "Decibel Addition"

When two decibel values differ by	Add the following amount to the higher value		
0 or 1 dB	3 dB		
2 or 3 dB	2 dB		
4 to 9 dB	1 dB		
10 dB or more	0 dB		
*For noise levels known or desired to an accuracy or $\pm 1$ decibel (acceptable for traffic noise analyses)			

# Decibel Changes, Loudness, and Energy Loss

Most observers perceive an increase or decrease of 10 dB in the sound pressure level as doubling or halving of the sound. For example, 70 dB will sound twice as loud as 60 dB. Table 4 shows the relationship between decibel changes and the corresponding relative loudness, as well as the actual loss in energy that occurs with each change.

December 2011 Original June 2010 and revised December 2010

Sound Level Change	Relative Loudness	Acoustic Energy Loss
0 dB(A)	Reference	0
-3 dB(A)	Barely Perceptible Change	50%
-5 dB(A)	Readily Perceptible Change	67%
-10 dB(A)	Half as Loud	90%
-20 dB(A)	1/4 as Loud	99%
-30 dB(A)	1/8 as Loud	99.9%

Table 4: Decibel Changes, Loudness, and Energy Loss

#### Sound Propagation

Sound intensity decreases in proportion with the square of the distance from the source. Generally, sound levels for a point source will decrease by  $6 \, dB(A)$  for each doubling of distance. Sound levels for a highway line source vary differently with distance, because sound pressure waves propagate along the line and overlap at the point of measurement. A long, closely spaced, continuous line of vehicles along a roadway becomes a line source and produces a  $3 \, dB(A)$  decrease in sound level for each doubling of distance. However, experimental evidence has shown that where sound from a highway propagates close to "soft" ground (e.g., plowed farmland, grass, crops, etc.), a more suitable drop-off rate to use is not  $3 \, dB(A)$  but rather 4.5 dB(A) per distance doubling.

## Vehicle Categories

For the purpose of highway traffic noise analyses, motor vehicles fall into one of five categories:

- 1. Automobiles vehicles with two axles and four tires;
- 2. Medium trucks all cargo vehicles with two axles and six tires;
- 3. Heavy trucks all cargo vehicles with three or more axles;
- 4. Buses all vehicles designed to carry more than nine passengers; and
- 5. Motorcycles all vehicles with two or three tires and an open-air driver/passenger compartment

The emission levels of all five-vehicle types increase as a function of the logarithm of their speed. In other words, the highway traffic noise levels increases with increasing speed for all five vehicle types.

# Variables Affecting Highway Traffic Noise

The level of highway traffic noise primarily depends on three things:

- 1. The volume of the traffic,
- 2. The speed of the traffic, and
- 3. The number of trucks in the flow of the traffic.

Generally, heavier traffic volumes, higher speeds, and greater numbers of trucks increase the loudness of highway traffic noise. Vehicle noise is primarily a combination of the noises produced by the engine, exhaust, and tires. Defective mufflers or other faulty equipment on vehicles can increase the loudness of

10

December 2011

highway traffic noise. Any condition (such as a steep incline) that causes heavy laboring of motor vehicle engines will also increase highway traffic noise levels. Additionally, other, more complicated factors affect the loudness of highway traffic noise. For example, as a person moves away from a highway, distance, terrain, vegetation, and natural and manmade obstacles reduce highway traffic noise levels. Highway traffic noise is not usually a serious problem for people who live more than 500 feet from heavily traveled freeways or more than 100 to 200 feet from lightly traveled roads. In quiet settings, however, such as rural areas, people notice highway traffic noise over greater distances. Pavement type can also affect noise generated at the tire/pavement interface.

# FHWA HIGHWAY TRAFFIC NOISE REGULATION

The following discussion will address those requirements and point out the most important issues related to the requirements. Each section of 23 CFR 772 follows with a discussion of that section. Some sections are self explanatory and need only a sentence or two of discussion. Other, more complicated sections will have greater discussion. The regulation specifies the requirements highway agencies must meet when using Federal-aid funds for highway projects.

# 772.1 Purpose

<u>PURPOSE</u>. To provide procedures for noise studies and noise abatement measures to help protect the public health, welfare and livability, to supply noise abatement criteria, and to establish requirements for information to be given to local officials for use in the planning and design of highways approved pursuant to Title 23, United States Code (U.S.C.).

Protection of the public health and welfare is an important responsibility that FHWA helps to accomplish during the planning and design of a highway project. The U.S. Congress has directed FHWA to develop noise standards with passage of the 1970 Federal-Aid Highway Act. Concerned citizens and States encouraged Congress to provide this protection.

# 772.3 Noise Standards

<u>NOISE STANDARDS</u>. The highway traffic noise prediction requirements, noise analyses, noise abatement criteria, and requirements for informing local officials in this directive constitute the noise standards mandated by 23 U.S.C. 109(i). All highway projects which are developed in conformance with this directive shall be deemed to be in conformance with the Federal Highway Administration (FHWA) noise standards.

This section makes 23 CFR 772 in its entirety the FHWA highway traffic noise standard. The standard is required by 23 U.S.C. 109(i). Some people mistake the highway traffic noise abatement criteria for the FHWA standard. Early on, FHWA did not want to be restricted to specific highway traffic noise levels that are unachievable in many highway projects. The standard developed by FHWA best serves the public in terms of protection <u>and</u> reasonable cost.

# 772.5 Definitions

*Benefited Receptor.* The recipient of an abatement measure that receives a noise reduction at or above the minimum threshold of  $5 \, dB(A)$ , but not to exceed the highway agency's reasonableness design goal.

*Common Noise Environment*. A group of receptors within the same Activity Category in Table 1 that are exposed to similar noise sources and levels; traffic volumes, traffic mix, and speed; and topographic features. Generally, common noise environments occur between two secondary noise sources, such as interchanges, intersections, cross-roads.

*Date of Public Knowledge*. The date of approval of the Categorical Exclusion (CE), the Finding of No Significant Impact (FONSI), or the Record of Decision (ROD), as defined in 23 CFR 771.

*Design Year*. The future year used to estimate the probable traffic volume for which a highway is designed.

*Existing Noise Levels*. The worst noise hour resulting from the combination of natural and mechanical sources and human activity usually present in a particular area.

*Feasibility.* The combination of acoustical and engineering factors considered in the evaluation of a noise abatement measure.

Impacted Receptor. The recipient that has a traffic noise impact.

*L10.* The sound level that is exceeded 10 percent of the time (the 90th percentile) for the period under consideration, with L10(h) being the hourly value of L10.

*Leq.* The equivalent steady-state sound level which in a stated period of time contains the same acoustic energy as the time-varying sound level during the same time period, with Leq(h) being the hourly value of Leq.

*Multifamily Dwelling*. A residential structure containing more than one residence. Each residence in a multifamily dwelling shall be counted as one receptor when determining impacted and benefited receptors.

*Noise Barrier*. A physical obstruction that is constructed between the highway noise source and the noise sensitive receptor(s) that lowers the noise level, including stand alone noise walls, noise berms (earth or other material), and combination berm/wall systems.

*Noise Reduction Design Goal.* The optimum desired dB(A) noise reduction determined from calculating the difference between future build noise levels with abatement, to future build noise levels without abatement. The noise reduction design goal shall be at least 7 dB(A), but not more than 10 dB(A).

*Permitted.* A definite commitment to develop land with an approved specific design of land use activities as evidenced by the issuance of a building permit.

*Property Owner*. An individual or group of individuals that holds a title, deed, or other legal documentation of ownership of a property or a residence.

*Reasonableness*. The combination of social, economic, and environmental factors considered in the evaluation of a noise abatement measure.

*Receptor.* A discrete or representative location of a noise sensitive area(s), for any of the land uses listed in Table 1.

*Residence*. A dwelling unit. Either a single family residence or each dwelling unit in a multifamily dwelling.

December 2011

Original June 2010 and revised December 2010

**FHWA-HEP-10-025** 

12

*Statement of Likelihood.* A statement provided in the environmental clearance document based on the feasibility and reasonableness analysis completed at the time the environmental document is being approved.

*Substantial Construction*. The granting of a building permit, prior to right-of-way acquisition or construction approval for the highway.

*Substantial noise increase*. One of two types of highway traffic noise impacts. For a Type I project, an increase in noise levels of 5 to 15 dB(A) in the design year over the existing noise level.

*Traffic Noise Impacts*. Design year build condition noise levels that approach or exceed the NAC listed in Table 1 for the future build condition; or design year build condition noise levels that create a substantial noise increase over existing noise levels.

Type I Project.

(1) The construction of a highway on new location; or,

(2) The physical alteration of an existing highway where there is either:

(i) Substantial Horizontal Alteration. A project that halves the distance between the traffic noise source and the closest receptor between the existing condition to the future build condition; or,

(ii) Substantial Vertical Alteration. A project that removes shielding therefore exposing the line-of-sight between the receptor and the traffic noise source. This is done by either altering the vertical alignment of the highway or by altering the topography between the highway traffic noise source and the receptor; or,

(3) The addition of a through-traffic lane(s). This includes the addition of a through-traffic lane that functions as a HOV lane, High-Occupancy Toll (HOT) lane, bus lane, or truck climbing lane; or,

(4) The addition of an auxiliary lane, except for when the auxiliary lane is a turn lane; or,

(5) The addition or relocation of interchange lanes or ramps added to a quadrant to complete an existing partial interchange; or,

(6) Restriping existing pavement for the purpose of adding a through-traffic lane or an auxiliary lane; or,

(7) The addition of a new or substantial alteration of a weigh station, rest stop, ride-share lot or toll plaza.

(8) If a project is determined to be a Type I project per § 772.5 then the entire project area as defined in the environmental document is a Type I project.

*Type II Project.* A Federal or Federal-aid highway project for noise abatement on an existing highway. For a Type II project to be eligible for Federal-aid funding, the highway agency must develop and implement a Type II program in accordance with section 772.7(e).

*Type III Project.* A Federal or Federal-aid highway project that does not meet the classifications of a Type I or Type II project. Type III projects do not require a noise analysis.

December 2011

Original June 2010 and revised December 2010

Most of these definitions are self explanatory. However, the definitions for Noise Reduction Design Goal, Type I Projects, Type II Projects and Type III Projects warrant further attention because they introduce new items or clarify longstanding terms. Clarification on some terms occurs where they appear in the regulation.

# Noise Reduction Design Goal

The Noise Reduction Design Goal is a reasonableness factor indicating a specific reduction in noise levels that highway agencies use to identify that a noise abatement measure effectively reduces noise. It is a comparison of the design year noise level with the abatement measure to the design year noise level without the abatement measure. Some States already used a noise reduction design goal to specify a substantial decrease as discussed in prior FHWA guidance. The Noise Reduction Design Goal establishes a criterion, selected by the highway agency that noise abatement must achieve. The design goal is not the same as acoustic feasibility, which is the minimum level of effectiveness of a noise abatement measure can at a minimum achieve a discernible reduction in noise levels. For the Noise Reduction Design Goal, the highway agency will choose a single value within the range of 7-10 d(BA) for use on all projects and will determine a number of benefited receptors that must achieve the design goal for the abatement measure to achieve this reasonableness criterion. If an abatement measure does not meet the Noise Reduction Design Goal , the measure is not reasonable for inclusion in the project's plans, specifications and estimates and is not eligible for federal funding.

### Type I Projects Highway on New Location

Construction of a highway on new location is self-explanatory. There is no highway before the construction, and there will be one afterwards. The addition of interchanges and ramps (e.g., adding a ramp in a quadrant to complete an existing partial interchange, adding a new lane to an existing ramp that is carried all the way to the mainline, etc.) to existing highways would also be a highway on new location and must be classified as a Type I project.

#### Physical Alteration of an Existing Highway

Changes in vertical alignment cover a variety of scenarios that are not limited to physical changes to the roadway. Changes to side slopes or other terrain features may also result in a Type I project. A project that exposes a receptor to a new noise source due to a vertical change or includes vertical changes that expose the receptor(s) to previously a shielded traffic noise source(s) is a Type I project. For example, a project that involves cutting back a slope that exposes a receptor to an existing highway is a Type I project. Similarly, a project that changes an at grade intersection to an overpass is a Type I project, because it substantially alters the vertical alignment of the roadway, exposes receptors to a new noise source and the operational improvements likely result in increased speeds and more noise.

Changes in the horizontal alignment that reduce the distance between the source and receiver by half or more result in a Type I project.

Identification of the physical alteration of an existing highway which increases the number of through traffic lanes requires considering the through traveled way--that portion of the highway constructed for the movement of vehicles, exclusive of the shoulders and turn lanes. The addition of a full lane to the mainline of a highway is a Type I project.

The addition of an auxiliary lane is also a Type I project, unless the auxiliary lane is a turn lane. Highway agencies should take a broad approach to defining turn lanes when considering projects with auxiliary lanes. Generally, consideration for auxiliary lanes on local roads should be limited to those that could be used as a through lane (including bus or truck lanes) rather than lanes used for parking, speed change, turning or storage for turning weaving. For interstates, limit consideration to auxiliary lanes between two closely spaced interchanges to accommodate weaving traffic and auxiliary lanes carried through one or more interchanges.

The addition of bus or truck climbing lanes to existing highways can create significant changes in alignment and/or add through-traffic lanes, and is therefore classified as a Type I project.

The addition of a new through lane requires analysis on both sides of the highway whether the new lane(s) are all in one direction of travel or in both directions. New through lanes result in added capacity, more traffic and usually, more traffic noise.

Similarly, the addition of high-occupancy vehicle (HOV) lanes or high occupancy toll (HOT) lanes to highways are also Type I projects, whether added in the median or on the outside of the existing highway, since they add through-traffic lanes. Highway traffic noise analysis is required for both sides of the highway even HOV or HOT lanes added to one side of the highway. Frequently, HOV or HOT projects cause little or no change in the existing or future noise environment. However, highway traffic noise impacts may occur, since existing noise levels may already approach or exceed noise abatement criteria. In these instances, the highway agency must consider and implement abatement if feasible and reasonable.

New lanes also occur due to restriping projects. In this case, the pavement width may remain the same, but the project designates an additional traffic lane(s) by restriping the existing pavement.

#### No Change between Existing and Future Highway Traffic Noise Levels

A commonly held viewpoint is that a highway traffic noise analyses is not necessary for projects that do not change the noise environment - that is, no change in the noise levels from those that exist today or no change in the noise levels from those that will exist in the future if no project is implemented (e.g., 70 dB(A) existing and 70 dB(A) in the future, with or without the project). However, the FHWA highway traffic noise regulations were developed to specifically address the improvement of situations where existing highway traffic noise levels are already high (i.e., a highway traffic noise impact already exists). Thus, highway traffic noise analyses are required for all Type I projects, even when there is no change in the surrounding noise environment. A parallel occurs with highway projects that upgrade or improve substandard safety features even though the overall goal of the project is not specifically safety-related. A project with any Type I work is a Type I project, and a highway traffic noise analysis is required for the entire project, as defined in the project's environmental document.

#### Weigh Stations, Rest Stops and Toll Plazas

Expansion or new construction of weigh stations, rest stops and toll plazas require analysis as Type I projects. They require special attention and consideration for determining existing and future noise levels. These land uses include a mix of stationary and mobile sources. Noise analysts should develop a methodology in coordination with the highway agency noise coordinator to determine existing and future noise levels at these locations.

#### NEPA versus 23 CFR 772 Analysis Requirements

There is a major difference between NEPA and 23 CFR 772 requirements for determining highway traffic noise impacts. Under NEPA, a proposed alternative is compared with a baseline (the future, nobuild scenario, also called the no-build alternative) to determine whether highway traffic noise impacts will occur. That is, the proposed project causes an impact when it changes the noise level compared to the no-build condition. Changes that are less than 3 dB(A) may be considered negligible or unimportant under NEPA because they are barely perceptible. The absolute noise level, however, may be important to consider if it reaches or exceeds the level of speech interference, i.e., the NAC for that land activity category. Some highway agencies require analysis of the no build and comparison to existing and or future noise levels to satisfy NEPA. 23 CFR 772 does not require analysis of the no build scenario.

23 CFR 772, however, defines highway traffic noise impacts differently: a highway traffic noise impact occurs when a build alternative's predicted noise level approaches or exceeds the NAC, or represents a substantial increase over existing noise levels. Even if predicted noise levels decrease in the future as a result of the project, e.g. from 72 dB(A) to 69 dB(A) at a Category B site, there is still a highway traffic noise impact under 23 CFR 772, and abatement must be considered.

A highway traffic noise analysis based on NEPA requirements may also be necessary in the extremely rare instance where the project itself is expected to create a highway traffic noise impact (e.g., side slopes are flattened as part of a project to improve an intersection and the resultant highway traffic noise levels approach or exceed the NAC and are at least 3 dB(A) greater than existing noise levels). Consider this type of project on a case-by-case basis in accordance with NEPA.

#### Tiered Environmental Impact Statements (EIS's)

The highway agency should coordinate with the FHWA Division Office for projects developed under a Tiered EIS with regard to application of a Type I designation. In most cases, it is appropriate to make the Type I project designation under the Tier 2 environmental document.

## Type II Projects

The following discussion outlines measures that can be taken in the Federal-aid highway program to abate highway traffic noise problems along existing highways. The discussion highlights the prioritization process for highway projects that provide this abatement and presents information on the methods used by selected States to accomplish the prioritization.

#### Background

The Federal Aid Highway Act of 1970 required the FHWA to develop highway traffic noise standards for use in the planning and design of new highway projects. These standards were promulgated, in the form of a regulation, by FHWA on February 8, 1973. Later, because of pressure received from a number of States, this provision was amended by the Federal Aid Highway Act of 1973 to permit the control of highway traffic noise on previously constructed highways. As a result, FHWA's highway traffic noise regulation, currently contained in 23 CFR 772, was revised to provide for Federal participation in noise abatement projects along existing highways. The regulation defines these types of projects as Type II projects (these projects are also often referred to as retrofit projects). The development and implementation of Type II projects results from a strictly optional decision by a State to provide highway traffic noise abatement along existing highways.

#### Type II Project Requirements

The FHWA highway traffic noise regulations limits funding participation of Type II highway traffic noise abatement measures for projects approved before November 28, 1995, or projects proposed along lands where land development or substantial construction predated the highway. In addition, FHWA will not approve highway traffic noise abatement measures at locations where such measures were previously determined not to be feasible and reasonable for a Type I project.

When considering abatement measures for Type II projects, the "date of the existence of development" along the highway is often mixed. Some development will predate the existence of any highway and some development will have occurred after the original highway was constructed. If a highway agency elects to implement Type II projects, the highway agency and the FHWA Division Office should jointly establish appropriate procedures to determine ways to address locations with different dates of development.

Type II projects that utilize Federal funding in whole or part must satisfy 23 CFR 772 and NEPA requirements. Normally, a Type II project will qualify as a Categorical Exclusion, unless other environmental impacts are identified that require additional investigation. Despite the level of documentation, a Type II project requires the same level of analyses and documentation as is required for a Type I project.

#### Developing a Type II Program

The highway traffic noise regulation provides highway agencies with considerable flexibility for designing their own Type II highway traffic noise abatement program, including the very important task of individual project prioritization. The regulation requires that the overall highway traffic noise abatement benefits outweigh the overall adverse social, economic, and environmental (SEE) effects and the costs of the highway traffic noise abatement measures. This determination relies on good judgment by highway agencies, rather than prescriptive Federal procedures since the individual States are in the best position to make these determinations on a local basis.

These procedures consider factors related to the land development. Factors to consider include:

- 1. The amount of development that predates the existence of any highway;
- 2. The amount of development that occurred after the construction of a highway but prior to the existence of Federal requirements related to highway traffic noise; and
- 3. The amount of development that predates a major change in the character of a highway, e.g., the highway has changed from a low-speed, local street to a high-speed freeway. The highway agency should utilize the "date of the existence of development" procedures when approving abatement measures for Type II projects. Federal could prorate participation in proportion to the amount of pre-existing development.

A highway agency voluntarily requesting Federal-aid participation for eligible Type II projects is required to perform a highway traffic noise analysis of sufficient scope to:

- 1. Identify that a highway traffic noise impact exists,
- 2. Demonstrate that the proposed highway traffic noise abatement measures will reduce the highway traffic noise impact, and

3. Determine that the overall highway traffic noise abatement benefits outweigh the overall adverse social, economic, and environmental effects and the costs of the highway traffic noise abatement measures.

While the first two criteria are relatively easy to quantify, the third criterion, along with cost considerations, becomes more difficult to quantify. The FHWA has not developed or specified any one method of analysis for Type II projects. Instead, States are encouraged to use good judgment in the consideration of all relevant factors, both beneficial and adverse. The FHWA does not expect all factors to be quantified, but does expect a decision based on the SEE benefits and detriments of the highway traffic noise abatement measures. If a highway agency chooses to engage in a Type II Program, FHWA requires the highway agency to develop a priority ranking system to allow for consistent and uniform application throughout the State.

Projects for Type II highway traffic noise abatement may include the following abatement measures:

- 1. Traffic management measures (e.g., traffic control devices and signing for prohibition of certain vehicle types, time use restrictions for certain vehicle types, modified speed limits, and exclusive lane designations),
- 2. Alteration of horizontal and vertical alignments,
- 3. Construction of noise barriers, and
- 4. Noise insulation of public use or nonprofit institutional structures

#### **Priority Rating Systems**

The highway agencies have great flexibility in developing and structuring a Type II program. One program management tool that highway agencies have found to be essential is a priority rating system. Such a system enables them to uniformly and equitably handle highway traffic noise impacts and complaints along existing highways while providing a rational basis for an important part of a very tough decision making process. A priority ranking system is required by 772.7(e). Use of a priority rating system indicates the relative priority of individual projects with other potential Type II projects in a State. Factors to consider include:

- 1. Applicable State law,
- 2. Type of development to be protected,
- 3. Magnitude of the highway traffic noise impact,
- 4. Cost: total amount cost per receiver,
- 5. Population density of the affected area,
- 6. Day/night use of the property,
- 7. Feasibility and practicability of highway traffic noise abatement at the site,
- 8. Availability of funds,
- 9. Existing noise levels,
- 10. Achievable noise reduction,
- 11. Intrusiveness of highway traffic noise,
- 12. Public's attitude,
- 13. Local government's efforts to control land use adjacent to the highway,
- 14. Date of construction of adjoining development,
- 15. Increase in highway traffic noise since the development was constructed,

#### December 2011

- 16. Local noise ordinances,
- 17. Feasibility of abating the highway traffic noise with traffic control measures.

These factors are not in any order, but indicate that highway agencies should base implementation of a Type II program upon a wide range of varying considerations.

Please see Appendix E for Type II program examples.

## Type III Projects

Type III projects describe any project that does not fulfill the criteria of a Type I or Type II project. Generally, the list of projects described in 23 CFR 771.117(c) and (d) comprise the list of Type III projects, with some exceptions; as discussed below, where the project clearly meets the definition of a Type I or Type II project.

771.117(c)(6) The installation of noise barriers or alterations to existing publicly owned buildings to provide for noise reduction.

771.117(c)(12) Improvements to existing rest areas and truck weigh stations.

Improvements to existing rest areas and truck weigh stations that involve increased capacity for overnight parking, relocation of parking facilities closer to noise sensitive land uses or other changes in the configuration of the facility that would meet the description of a Type I project.

771.117(c)(13) Ridesharing activities

Construction or expansion of an existing ride-share lot and access roads to a ride-share lot are a Type I project.

771.117 (d)(1) Modernization of a highway by resurfacing, restoration, rehabilitation, reconstruction, adding shoulders, or adding auxiliary lanes (e.g., parking, weaving, turning, climbing).

Construction of auxiliary lanes other than turn lanes are a Type I project per the definition of a Type I project provided in 772.5.

771.117 (d)(3) Bridge rehabilitation, reconstruction or replacement or the construction of grade separation to replace existing at-grade railroad crossings.

Construction of a grade separation to replace existing at-grade railroad crossings is a Type I project because it results in either a new highway on new alignment or a significant change in the vertical alignment of an existing highway. In some cases, the grade separation project results in an overall benefit to the noise environment due to reduced requirements to sound train horns at grade separated crossings. Highway agencies may consider this benefit in the noise analysis. Bridge replacements may result in a Type I project if the bridge is realigned or is substantially different from the existing bridge.

771.117 (d)(5) Construction of new truck weigh stations or rest areas.

Construction of new truck weigh stations or rest areas is a Type I project per the definition of a Type I project provided in 772.5.

Sometimes, unusual projects fall outside the standard definition of a Type I project. Generally, if a project results in a new noise source, the highway agency should consider a noise analysis for the project. The regulation does not preclude highway agencies from performing a noise analysis for a project that does not strictly meet the Type I or Type II criteria, but may result in a new noise source.

#### FHWA-HEP-10-025

#### December 2011

#### Template for Type III Project Documentation

Project Name:

The referenced project meets the criteria for a Type III project established in 23 CFR 772. Therefore, the project requires no analysis for highway traffic noise impacts. Type III projects do not involve added capacity, construction of new through lanes or auxiliary lanes, changes in the horizontal or vertical alignment of the roadway or exposure of noise sensitive land uses to a new or existing highway noise source. \_\_\_\_\_ DOT acknowledges that a noise analysis is required if changes to the proposed project result in reclassification to a Type I project.

# 772.7 Applicability.

(a) This regulation applies to all Federal or Federal-aid Highway Projects authorized under title 23, United States Code. Therefore, this regulation applies to any highway project or multimodal project that:

(1) Requires FHWA approval regardless of funding sources, or

(2) Is funded with Federal-aid highway funds.

(b) In order to obtain FHWA approval, the highway agency shall develop noise policies in conformance with this regulation and shall apply these policies uniformly and consistently statewide.

(c) This regulation applies to all Type I projects unless the regulation specifically indicates that a section only applies to Type II or Type III projects.

(d) The development and implementation of Type II projects are not mandatory requirements of section 109(i) of title 23, United States Code.

(e) If a highway agency chooses to participate in a Type II program, the highway agency shall develop a priority system, based on a variety of factors, to rank the projects in the program. This priority system shall be submitted to and approved by FHWA before the highway agency is allowed to use Federal-aid funds for a project in the program. The highway agency shall reanalyze the priority system on a regular interval, not to exceed 5 years.

# (f) For a Type III project, a highway agency is not required to complete a noise analysis or consider abatement measures.

The regulation applies to all Type I and Type II projects that require FHWA approval and/or receive Federal-aid funding. The implementation of a Type II program is optional and not mandatory. Type III projects do not require a noise analysis.

# Written State Highway Traffic Noise Policies

All highway agencies must adopt written statewide highway traffic noise policies approved by FHWA. Division Administrators are delegated the authority to approve the State policies after a coordinated review that includes the FHWA headquarters noise staff and Resource Center personnel with highway noise expertise. The policies must demonstrate compliance with 23 Code of Federal Regulations Part 772 and the highway traffic noise policy contained herein. Send copies of approved policies to HEPN-20. The approved policy is the primary document the highway agency uses to implement the requirements of the regulation. In some cases, the highway agency may use separate noise policy and

December 2011

guidance documents. In this case, both documents require FHWA approval following the above process.

# 772.9 Traffic Noise Prediction.

(a) Any analysis required by this subpart must use the FHWA Traffic Noise Model (TNM), which is described in "FHWA Traffic Noise Model" Report No. FHWA–PD–96–010, including Revision No. 1, dated April 14, 2004, or any other model determined by the FHWA to be consistent with the methodology of the FHWA TNM. These publications are incorporated by reference in accordance with section 552(a) of title 5, U.S.C. and part 51 of title 1, CFR, and are on file at the National Archives and Record Administration (NARA). For information on the availability of this material at NARA, call (202) 741–6030 or go to

http://www.archives.gov/federal\_register/code\_of\_federal\_regulations/ibr\_locations.html. These documents are available for copying and inspection at the Federal Highway Administration, 1200 New Jersey Avenue, SE, Washington, DC 20590, as provided in part 7 of title 49, CFR. These documents are also available on the FHWA's Traffic Noise Model Web site at the following URL: http://www.fhwa.dot.gov/environment/noise/index.htm.

(b) Average pavement type shall be used in the FHWA TNM for future noise level prediction unless a highway agency substantiates the use of a different pavement type for approval by the FHWA.

(c) Noise contour lines may be used for project alternative screening or for land use planning to comply with § 772.17, but shall not be used for determining highway traffic noise impacts.

(d) In predicting noise levels and assessing noise impacts, traffic characteristics that would yield the worst traffic noise impact for the design year shall be used.

# FHWA Traffic Noise Model (FHWA TNM)

The FHWA TNM, version 2.5 (or the latest version), is required for use in all highway traffic noise analyses for Federal-aid highway projects that begin on or after May 2, 2005. The FHWA will update 23 CFR 772 as necessary to accommodate new or updated releases of the FHWA TNM. For additional information regarding the FHWA TNM, please go to http://www.fhwa.dot.gov/environment/noise/tnm/index.htm.

#### Average Pavement

Highway agencies must use TNM average pavement when analyzing future conditions unless there is an agreement with FHWA to use a different pavement type. States may propose use of a different pavement type for approval by coordinating with FHWA. The highway agency must demonstrate that a current TNM pavement is an acoustic match for a pavement used by the State, or provide sufficient data to FHWA to incorporate a specific pavement within the TNM.

#### Noise Contours

Noise contour lines are useful for screening and to provide information to local officials (772.17); however, some caution is necessary when using noise contour lines. Noise analysts usually develop the noise contours using the Noise Contour function of the FHWA TNM, or by modeling discrete receiver points and extrapolating between them. Either method can result in an inaccurate portrayal of the noise environment. When using the Noise Contour function, users must ensure the grid spacing provides a sufficient resolution to provide good results and when using discrete receivers, the user must ensure the

December 2011

receivers are close enough to enable relatively accurate extrapolation between receiver points.

## Traffic Characteristics

Highway traffic noise levels sensitive to traffic characteristics used to predict future traffic noise levels. The "worst hourly traffic noise impact" occurs at a time when truck volumes and vehicle speeds are the greatest, typically when traffic is free flowing and at or near level of service (LOS) C conditions. The numbers of medium and heavy trucks are very important. In large urban areas, this worst hourly traffic noise impact will usually <u>not</u> coincide with peak traffic periods, when LOS may drop to D or less.

Estimation of the worst hourly traffic noise provides flexibility to highway agencies to consider the effects of seasonal traffic or limit consideration to the typical worst noise hour experienced within the project area.

#### Posted vs. Operating Speeds

Highway agencies should use either the posted speed limit or the operating speed (highest overall speed at which a driver can travel on a given highway under favorable weather conditions and under prevailing traffic conditions, with any time exceeding the safest speed as determined by the design speed on a section-by-section basis) to predict highway traffic noise levels. Highway agencies should use the operating speed if it is determined to be consistently higher than the posted speed limit. In determining the operating speed along an existing highway, the first step is to identify the period during which the worst highway traffic noise impacts occur. Then determine the speed driving a vehicle in the traffic stream and recording the average speed. Speed may also be determined by using radar meters or other devices to measure speeds at a point along the highway (with no adjustments to the actual instrument measurements). Use caution when using radar meters to determine speed since the presence of a radar meter may result in speeds below the typical speed for the facility. Average measured speeds arithmetically to calculate a time mean speed (as defined in Highway Capacity Manual 2000). Use the "traffic stream" speed or the time-mean speed to represent the operating speed.

# 772.11 Analysis of Traffic Noise Impacts

(a) The highway agency shall determine and analyze expected traffic noise impacts.

(1) For projects on new alignments, determine traffic noise impacts by field measurements.

(2) For projects on existing alignments, predict existing and design year traffic noise impacts.

(b) In determining traffic noise impacts, a highway agency shall give primary consideration to exterior areas where frequent human use occurs.

(c) A traffic noise analysis shall be completed for:

(1) Each alternative under detailed study;

(2) Each Activity Category of the NAC listed in Table 1 that is present in the study area;

(i) Activity Category A. This activity category includes the exterior impact criteria for lands on which serenity and quiet are of extraordinary significance and serve an important public need, and where the preservation of those qualities is essential for the area to continue to serve its intended purpose. Highway agencies shall submit justifications to the FHWA on a case-by-case basis for approval of an Activity

December 2011

Original June 2010 and revised December 2010

**Category A designation.** 

(ii) Activity Category B. This activity category includes the exterior impact criteria for single-family and multifamily residences.

(iii) Activity Category C. This activity category includes the exterior impact criteria for a variety of land use facilities. Each highway agency shall adopt a standard practice for analyzing these land use facilities that is consistent and uniformly applied statewide.

(iv) Activity Category D. This activity category includes the interior impact criteria for certain land use facilities listed in Activity Category C that may have interior uses. A highway agency shall conduct an indoor analysis after a determination is made that exterior abatement measures will not be feasible and reasonable. An indoor analysis shall only be done after exhausting all outdoor analysis options. In situations where no exterior activities are to be affected by the traffic noise, or where the exterior activities are far from or physically shielded from the roadway in a manner that prevents an impact on exterior activities, the highway agency shall use Activity Category D as the basis of determining noise impacts. Each highway agency shall adopt a standard practice for analyzing these land use facilities that is consistent and uniformly applied statewide.

(v) Activity Category E. This activity category includes the exterior impact criteria for developed lands that are less sensitive to highway noise. Each highway agency shall adopt a standard practice for analyzing these land use facilities that is consistent and uniformly applied statewide.

(vi) Activity Category F. This activity category includes developed lands that are not sensitive to highway traffic noise. There is no impact criteria for the land use facilities in this activity category and no analysis of noise impacts is required.

(vii) Activity Category G. This activity includes undeveloped lands.

(A) A highway agency shall determine if undeveloped land is permitted for development. The milestone and its associated date for acknowledging when undeveloped land is considered permitted shall be the date of issuance of a building permit by the local jurisdiction or by the appropriate governing entity.

(B) If undeveloped land is determined to be perrmitted, then the highway agency shall assign the land to the appropriate Activity Category and analyze it in the same manner as developed lands in that Activity Category.

(C) If undeveloped land is not permitted for development by the date of public knowledge, the highway agency shall determine noise levels in accordance with 772.17(a) and document the results in the project's environmental clearance documents and noise analysis documents. Federal participation in noise abatement measures will not be considered for lands that are not permitted by the date of public knowledge.

(d) The analysis of traffic noise impacts shall include:

(1) Identification of existing activities, developed lands, and undeveloped lands, which may be affected by noise from the highway;

(2) For projects on new or existing alignments, validate predicted noise level through comparison between measured and predicted levels;

(3) Measurement of noise levels. Use an ANSI Type I or Type II integrating sound level meter;

(4) Identification of project limits to determine all traffic noise impacts for the design year for the build alternative. For Type II projects, traffic noise impacts shall be determined from current year conditions;

(e) Highway agencies shall establish an approach level to be used when determining a traffic noise impact. The approach level shall be at least 1 dB(A) less than the Noise Abatement Criteria for Activity Categories A to E listed in Table 1;

(f) Highway agencies shall define substantial noise increase between 5 dB(A) to 15 dB(A) over existing noise levels. The substantial noise increase criterion is independent of the absolute noise level.

(g) A highway agency proposing to use Federal-aid highway funds for a Type II project shall perform a noise analysis in accordance with §772.11 of this part in order to provide information needed to make the determination required by §772.13(a) of this part.

## **Determining Existing Noise Levels**

Noise measurements taken in the project study area determine existing noise levels for projects on new alignment. There are times when a combination of measurement and modeling are appropriate, such as in areas that are already heavily developed. Existing noise levels for projects on existing alignment are usually determined through modeling per 772.11(a)(2). Analysts may combine modeling with noise measurements to help determine existing noise levels and establish the loudest noise hour. Please note that use of the term predict within the regulation references modeling.

## Traffic Noise Impacts

A highway traffic noise impact occurs when the predicted existing or future highway traffic noise levels <u>approach or exceed</u> the noise abatement criteria (NAC) or when predicted existing or future highway traffic noise levels <u>substantially exceed</u> the existing highway traffic noise level, even though the predicted levels may not exceed the NAC. This definition reflects the FHWA position that highway traffic noise impacts can occur under either of two separate conditions:

- 1. Future noise levels are approach or exceed the NAC; or
- 2. Future noise levels result in a substantial increase over the existing noise environment (substantial increase).

To assess the highway traffic noise impact of a proposed project, highway agencies must evaluate both criteria. The FHWA highway traffic noise regulations requires all highway agencies to establish a definition of "approach" that is at least 1 dB(A) less than the NAC for use in identifying impacts in a highway traffic noise analyses.

### Impact Determination

These sound levels are to determine impacts. These are the absolute levels requiring consideration for abatement for all Activity Categories except Category F. Design highway traffic noise abatement to meet or exceed the highway agency's reasonable design goal - not to attain the noise abatement criteria.

Highway traffic noise impacts can occur below the NAC. The NAC are not the Federal standards or desirable noise levels; they are not design goals for noise barrier construction. 23 CFR 772 as a whole constitutes the standards mandated by the Federal-Aid Highway Act of 1970. Highway agencies should design traffic noise abatement to achieve the reasonableness design goal as defined in their noise policy. The NAC are absolute values which, when approached or exceeded, require the consideration of highway traffic noise abatement measures. State highway agencies may not establish minimum thresholds for consideration of noise abatement. The highway agency must consider noise abatement for projects predicted to result in highway traffic noise impacts.

A highway traffic noise impact can occur even if predicted future highway traffic noise levels are lower than existing levels, as long as the predicted future levels approach or exceed the NAC.

#### Substantial Increase

The 23 CFR 772 purposefully provides the highway agencies with flexibility to establish their own definition of "substantial increase." A 5dB(A) increase is a discernible increase in noise levels and a 10 dB(A) increase in noise levels is a doubling of the perceived loudness while a 15 dB(A) increase in noise levels represents more than a doubling of the loudness. Factors such as available resources, the public's attitudes toward highway traffic noise, and the absolute noise levels may influence a State's definition. Highway agencies may define a "substantial increase" to be a 5 dB(A) to 15 dB(A) increase in noise levels. A "substantial increase" does not occur. The FHWA will accept a uniformly and consistently applied well reasoned definition. The highway agency must define substantial increase in the State highway traffic noise policy.

Substantial increase impacts occur due to the increase in noise level and are independent of an absolute noise level. For example, a State's substantial increase criterion is 15 dBA. If the existing noise level at a receptor is 30 dBA and the design year build noise level is 45 dBA, then the receptor is impacted. There is no minimum threshold for substantial increase impacts.

In documenting any substantial increase in highway traffic noise levels in the environmental documentation for a project, take care to avoid the use of the phrase "significant increase." FHWA Technical Advisory 6640.8A discourages the use of the word "significant" in FHWA documents because it is seldom meaningful in and of itself.

(<u>http://environment.fhwa.dot.gov/projdev/impTA6640.asp</u>) If it is used, it should be used in a manner consistent with the Council on Environmental Quality definition at 40 CFR 1508.27. Always use the phrase "substantial increase" to address this type of potential highway traffic noise impact.

## Noise Abatement Criteria (NAC)

The use of subjective descriptors to describe highway traffic noise impacts is not required. Highway traffic noise impacts occur based upon the definition contained in 23 CFR 772. This definition does not contain subjective descriptors. If there are impacts, the highway agency must consider highway traffic noise abatement measures and implement them if found to be feasible and reasonable. Traffic noise

December 2011 Original June 2010 and revised December 2010 impacts do not occur without a project. Discussion of impacts in a noise analysis is relevant only when discussing the build alternatives under study. Existing and no build noise levels may exceed the NAC, but they are not impacts because no project occurs in either case. Describing existing and no build noise levels as impacts may result in public concern about noise abatement, since State highway agencies are required to consider noise abatement where noise impacts occur.

In developing the NAC contained in the highway traffic noise regulations, the FHWA attempted to strike a balance between that which is most desirable and that which is feasible. Factors such as technical feasibility, the unique characteristics of highway generated noise, cost, overall public interest, and other agency objectives were important elements in the process of setting a standard. The FHWA established values for the NAC by attempting to balance the control of future increases in highway traffic noise levels and the economic, physical, and aesthetic considerations related to highway traffic noise abatement measures. The FHWA considered several in establishing the criteria, including

1. Hearing impairment:

This approach considers very loud noises seldom encountered for a highway project beyond the roadway proper.

2. Annoyance, sleep, and task interference or disturbance:

This approach was desirable in principle but was not practicable to reduce highway noise levels to these thresholds.

3. Interference with speech communication:

There is a lot of available research usefully applied to the problem of highway traffic noise. The NAC are noise levels associated with interference of speech communication and are a compromise between noise levels that are desirable and those that are achievable. FHWA believes that our regulations provide a balanced approach to the problem of highway trafficgenerated noise.

Table 5: 23 CFR, Part 772, Table 1 Noise Abatement Criteria (NAC)
[Hourly A-Weighted Sound Level decibels (dBA)\1\]

Activity	Activity	Criteria\2\	Evaluation	Activity Description
Category	Leq(h)	L10(h)	Location	
A	57	60	Exterior	Lands on which serenity and quiet are of extraordinary significance and serve an important public need and where the preservation of those qualities is essential if the area is to continue to serve its intended purpose.
B\3\	67	70	Exterior	Residential
C\3\	67	70	Exterior	Active sport areas, amphitheaters, auditoriums, campgrounds, cemeteries, day care centers, hospitals, libraries, medical facilities, parks, picnic

#### December 2011

				areas, places of worship, playgrounds, public meeting rooms, public or nonprofit institutional structures, radio studios, recording studios, recreation areas, Section 4(f) sites, schools, television studios, trails, and trail crossings
D	52	55	Interior	Auditoriums, day care centers, hospitals, libraries, medical facilities, places of worship, public meeting rooms, public or nonprofit institutional structures, radio studios, recording studios, schools, and television studios
E\3\	72	75	Exterior	Hotels, motels, offices, restaurants/bars, and other developed lands, properties or activities not included in A-D or F.
F				Agriculture, airports, bus yards, emergency services, industrial, logging, maintenance facilities, manufacturing, mining, rail yards, retail facilities, shipyards, utilities (water resources, water treatment, electrical), and warehousing
G				Undeveloped lands that are not permitted

1 Either Leq(h) or L10(h) (but not both) may be used on a project.

 $\2\$  The Leq(h) and L10(h) Activity Criteria values are for impact determination only, and are not design standards for noise abatement measures.

\3\ Includes undeveloped lands permitted for this activity category

#### Activity Category A

Activity Category A includes lands on which serenity and quiet are of extraordinary significance and serve an important public need and where the preservation of those qualities is essential if the area is to continue to serve its intended purpose. Some examples of lands that have been analyzed as Activity Category A receivers include the Tomb of the Unknown Soldier, a monastery, an outdoor prayer area of a facility for nuns, and an amphitheater. The FHWA must approve a land use as Activity Category A before a noise analysis on an Activity Category A is initiated.

Activity Category A land uses are analyzed at this stricter standard even if the land use is identified within an activity category with a higher NAC.

#### Activity Category B

Activity Category B includes exterior criteria for residential land use. This includes single family (including mobile home parks) and multi-family residences.

When analyzing areas with multi-family dwelling units, the analyst must identify all dwelling units predicted to experience highway traffic noise impacts. This may include units above the ground level. Consider abatement for all identified highway traffic noise impacts and implement abatement that is feasible and reasonable. Multi-family dwelling units often have associated common areas for recreational or other use. The highway agency should develop a method to evaluate the number of

December 2011

receptors used to represent these locations considering the use, potential use and capacity limits of the activity area. These common areas are typically available for use by residents of the entire multi-family facility rather than limited to those units near the highway. The number of receptors for common areas includes all users or potential users of the impacted common area(s).

#### Activity Category C

Category C includes the exterior areas of a variety of nonresidential land uses not specifically covered in Category A or B. This category may include public or private facilities. Determination of cost effectiveness is sometimes problematic for nonresidential land uses because it is difficult to determine the number of impacted receptors. Evaluation of other reasonableness factors is just like evaluating residential areas. Obtain the opinions of the owners and users through the public involvement process.

Campgrounds may cause some confusion when determining the appropriate land use category since some campgrounds, such as recreational vehicle parks, have long-term use and function as mobile home parks. The FHWA encourages highway agencies to carefully consider the context of the use of campground and similar facilities when identifying the appropriate land use category.

Section 4(f) properties must be analyzed as Activity Category C even if the land use without Section 4(f) designation would be exempt from analysis. Section 4(f) properties are analyzed at this stricter standard even if the Section 4(f) is identified within an activity category with a higher NAC.

#### Examples on Determining Cost-Reasonableness of Non-residential Land Uses.

#### **Equivalent Number of Residences**

This approach involves identifying the representative lot size of residential development and dividing the land area of portion of the park that is within the study area by the area of the representative lot size. For example, the typical lot size in a community is 60'x120' or 7,200 square feet (SF). Noise modeling predicts noise impacts from the project to a distance of 350'. A park in the community is adjacent to the project and has 1000' of frontage. The total impacted area of the park is 350,000 (SF). Divide this by the typical lot size of 7,200 SF for an equivalent number of receivers equal to 48.6. The park is representative of 49 receivers.

#### The Florida Method

The Florida DOT established a policy in **A Method to Determine Reasonableness and Feasibility of Noise Abatement at Special Use Locations FL-ER-65-97** to evaluate cost reasonableness of nonresidential development. This method evaluates the intensity of use of the facility and assigns a value to each user to determine cost reasonableness.

#### Activity Category D

Activity Category D includes the interior of a variety of nonresidential public and private facilities that may be sensitive to increase noise levels. Some land uses in Activity Category D overlap with some land uses in Activity Category C. Only consider the interior levels at these land uses after fully completing an analysis of any outdoor activity areas or determining that exterior abatement measures are

December 2011 Original June 2010 and revised December 2010

not feasible or reasonable.

#### Activity Category E

Activity Category E is the exterior criteria for, motels, hotels, offices and other developed lands not included in A-D or F. When determining the number or receivers for Activity Category E land uses, the highway agency should make this determination in the same manner that the number or receivers were determined for multi-family residences. Example: If the number of receptors for an apartment complex was determined by taking the total number of units in the building or if the determination involved the capacity limit for the pool or outdoor use area, then this philosophy should be applied to Activity Category E land uses as well.

Hotels and motels may cause some confusion when determining the appropriate land use category since all or part of some hotels and motels function as apartment buildings. The FHWA encourages highway agencies to carefully consider the context and use of hotels and motels when identifying the appropriate land use category.

#### Activity Category F

Activity Category F includes a number of land uses that are not sensitive to noise. No noise analysis is required for these locations.

#### Activity Category G

Activity Category G includes undeveloped lands. Although consideration of mitigation is not required under 23 CFR 772, the highway agency must determine and document highway traffic noise levels and provide this information to local officials. The minimum information to provide is the distance to the impact threshold of each land use category. By providing local government with the best estimate of future noise levels, the highway agency may place responsibility for noise abatement on local government and/or property owner.

A highway agency proposing to use Federal-aid highway funds for a Type II project shall perform a noise analysis in accordance with \$772.11 in order to provide information needed to make the determination required by \$772.13(a).

Section 772.11(d) lists the minimum requirements needed to evaluate impacts and abatement for each alternative under detailed study for the proposed highway project. The analysis should present the highway traffic noise impacts and evaluation of alternative abatement measures in a comparative format. This approach clearly identifies the potential highway traffic noise impacts and likely abatement measures associated with the various alternatives.

Section 772.11(d)(1) requires the identification of existing activities and developed lands. This identification includes not only the type (e.g., residential, commercial), but also the number or extent of activities. Some analysts overlook this quantification. Quantification of existing activities is vital to address the extent of the highway traffic noise impact on the people living near the highway project. This quantification is also important to determine the number of receptors that benefit from a proposed highway traffic noise abatement measure.

# **Receiver Locations for Highway Traffic Noise Analyses**

A receiver location is an area where analysts measure and/or model highway traffic noise levels. The choice of receiver locations in highway traffic noise analyses rests with the noise analyst; receiver locations are normally restricted to "exterior areas of frequent human use." Interior locations are only used where there are no outside activities (e.g., in places of worship, hospitals, libraries, theaters, etc.) or where the exterior areas have characteristics that prevent highway traffic noise impacts on exterior activities (e.g., located far from the highway or already shielded from highway traffic noise). Highway agencies typically use one of three locations for exterior receivers:

- 1. At or near the highway right-of-way line;
- 2. At or near a building in residential or commercial areas; or
- 3. At an area between the right-of-way line and a building where frequent human activity occurs, such as a patio, pool, or play area in the yard of a home.

Any of these locations are acceptable, as long as a highway agency chooses one location and applies it uniformly and consistently in all its analyses. The State's noise policy may require methods to determine receiver locations.

### Exterior Areas of Frequent Human Use

"Exterior areas of frequent human use" are normally located on the ground level, but may include balconies of multi-story residences. When analyzing areas with multi-family dwelling units (e.g., apartments, condominiums, etc.), the analyst should choose an exterior area, such as a patio, playground, or picnic area between the highway and the actual building, if one exists. If there are no ground level exterior areas, the analyst may choose a balcony/deck location for analysis.

A highway agency needs to evaluate the context and intensity of the land use when determining frequent human use.

For Category D, if there are no "exterior areas of frequent human use," the analyst should complete the analysis using interior noise abatement criteria.

#### **Predicting Interior Noise Levels**

For preliminary analysis, noise analysts may collect field measurements or use the TNM to estimate the noise reduction factors rather than obtaining the factors from detailed acoustical analysis. In the absence of calculations or field measurements, compute interior noise level predictions by subtracting noise reduction factors from the predicted exterior levels for the building in question, using the information in Table 6. Noise analysts should take interior noise measurements for the final noise analysis and abatement design for locations where highway agencies consider noise insulation as an abatement measure.

#### Table 6: Building Noise Reduction Factors

Building Type	Window Condition	Noise Reduction Due to Exterior of the Structure
All	Open	10 dB

Light Frame	Ordinary Sash (closed)	20 dB	
	Storm Windows	25 dB	
Masonry	Single Glazed	25 dB	
	Double Glazed	35 dB	
*The windows shall be considered open unless there is firm knowledge that the windows are in fact kept closed almost every day of the year.			

FHWA publication *FHWA-DP-45-1R*, Sound Procedures for Measuring Highway Noise: Final Report provides procedures to measure building noise reductions.

#### Study Area

Section 772.11(d)(4) requires the highway agency to identify all receptors impacted by a project. This approach to determining the study area provides flexibility and avoids establishing an arbitrary distance for study that may not be appropriate in all cases. Use of the model is the easiest way to determine the extent of impacts from a specific highway.

#### Existing Highway Traffic Noise Measurements

Existing highway traffic noise measurements are made to represent an hourly equivalent sound level,  $L_{eq}(h)$ . Statistical accuracy requires minimum measurements of approximately eight minutes. Most highway agencies have automated measurement equipment and typically measure 15-minute time periods to represent the  $L_{eq}(h)$ . This is acceptable if unusual events do not occur during the noisiest hour. Measurements along low-volume highways may require longer measurement periods (e.g., 30-60 minutes) to attain desirable statistical accuracy. If information is not available to identify the noisiest hour of the day or if there is public controversy at a specific location, 24-hour measurements may be necessary.

Use noise meters with sufficient accuracy to yield valid data for the particular project (ANSI S1.4-1983, TYPE II or better). Adopt and follow procedures to ensure measurements have consistent and supportable validity. Note traffic conditions, climatic conditions, and land uses at the time of measurement.

#### Model Validation

23 CFR 772.11(d)(2) requires validation to verify the accuracy of noise model runs used to predict existing noise levels for the project (This has nothing to do with validation of the FHWA TNM model, which accomplished in the TNM Validation Study). The model is validated if existing highway traffic noise levels and predicted highway traffic noise levels for the existing condition are within +/-3 dB(A).

Validation of the model requires a series of noise measurements along a project, preferably taking noise measurements within each noise sensitive area (NSA) or neighborhood along with simultaneous traffic counts and determination of vehicle speeds. In certain situations, consider multiple measurements at each location at different times and different days to account for variations in traffic. Measurements should be performed in accordance with the methodology presented in *Measurement of Highway Related Noise* FHWA-PD-96-046. Model the sites using traffic volumes and speeds collected during the measurement. If the measured and predicted highway traffic noise levels are within +/3 dB(A) for measurements taken at an NSA, then the model is considered valid and can be used to predict existing

December 2011

Original June 2010 and revised December 2010

highway traffic noise levels for that NSA. If the model is not within +/-3 dB(A) for all the measurements, then the model is not considered valid until additional measurements are made or until the analyst identifies the reason for the discrepancy and makes a correction within the model. In some circumstances, it is not possible to identify a specific reason for not validating a specific measurement location. In these circumstances, document the discrepancy in the noise analysis report. Do not make adjustments to the receiver to account for the difference in measured and modeled levels.

#### Model Calibration

Calibration of a noise model, where the user adjusts the noise level at a specific receiver to account for differences between measured and modeled noise levels, is not routinely advisable. Problems with validating most models usually are due to errors in input values or due to environmental conditions not accounted for in the model rather than problems with TNM. Users are encouraged to exhaust input options or attempt to determine if environmental conditions are a contributing factor prior to making receiver adjustments. Potential environmental factors include the condition of pavement, presences of reflecting structures and measurements taken in unsuitable meteorological conditions. Typically, calibration involves the situations where the model is consistently over-predicting or under-predicting by an amount greater than 3 dBA. Adjusting the model by the difference between the measured and predicted highway traffic noise levels and the actual level of the adjustment. Generally, differences in measured and predicted noise levels greater than +/- 3 dBA occur due to a site condition not accounted for in the model such as ground type, meteorological effects or contributions from non-transportation related noise sources.

## Prediction of Future Highway Traffic Noise Levels for Study Alternatives

The next step involved in the highway traffic noise study is analysis of the noise levels expected to occur with the proposed highway. Estimate noise levels for each of the potential project alternatives. Some States require analysis of the "do-nothing" or no-build case to satisfy NEPA requirements. Document the method used to predict highway traffic noise levels and traffic data for the various alternatives.

Identification of Highway Traffic Noise Impacts for Study Alternatives

A highway traffic noise impact occurs when:

- 1. The projected highway traffic noise levels approach or exceed the noise abatement criteria in 23 CFR 772, or
- 2. The projected highway traffic noise levels substantially exceed existing highway traffic noise levels in an area.

The next step in the highway traffic noise analysis involves a comparison of the predicted noise levels for each project alternative with the highway traffic noise abatement criteria and existing noise levels. This comparison identifies any highway traffic noise impacts associated with each alternative in terms of a substantial increase in noise levels or approach or exceeding of the NAC.

Table 5 lists the highway traffic NAC from 23 CFR 772. Each State defines a substantial noise increase in its highway traffic noise policy based on the parameters provided in 23 CFR 772.11(f). Highway agencies must consider abatement when the noise analysis identifies future highway traffic noise impacts. Highway traffic noise analyses should recognize and consider absolute noise levels as well as substantial increases in noise levels when identifying highway traffic noise impacts and when considering highway traffic noise abatement measures.

Please see Appendix B for additional information on noise analysis documentation.

# 772.13 Analysis of Noise Abatement

(a) When traffic noise impacts are identified, noise abatement shall be considered and evaluated for feasibility and reasonableness. The highway agency shall determine and analyze alternative noise abatement measures to abate identified impacts by giving weight to the benefits and costs of abatement and the overall social, economic, and environmental effects by using feasible and reasonable noise abatement measures for decision-making.

(b) In abating traffic noise impacts, a highway agency shall give primary consideration to exterior areas where frequent human use occurs.

(c) If a noise impact is identified, a highway agency shall consider abatement measures. The abatement measures listed in §772.15(c) of this chapter are eligible for Federal funding.

(1) At a minimum, the highway agency shall consider noise abatement in the form of a noise barrier.

(2) If a highway agency chooses to use absorptive treatments as a functional enhancement, the highway agency shall adopt a standard practice for using absorptive treatment that is consistent and uniformly applied statewide.

(d) Examination and evaluation of feasible and reasonable noise abatement measures for reducing the traffic noise impacts. Each highway agency, with FHWA approval, shall develop feasibility and reasonableness factors.

(1) Feasibility:

(i) Achievement of at least a 5 dB(A) highway traffic noise reduction at impacted receptors. The highway agency shall define, and receive FHWA approval for, the number of receptors that must achieve this reduction for the noise abatement measure to be acoustically feasible and explain the basis for this determination; and

(ii) Determination that it is possible to design and construct the noise abatement measure. Factors to consider are safety, barrier height, topography, drainage, utilities, and maintenance of the abatement measure, maintenance access to adjacent properties, and access to adjacent properties (i.e. arterial widening projects).

#### (2) Reasonableness:

(i) Consideration of the viewpoints of the property owners and residents of the benefited receptors. The highway agency shall solicit the viewpoints of all of the

benefited receptors and obtain enough responses to document a decision on either desiring or not desiring the noise abatement measure. The highway agency shall define, and receive FHWA approval for, the number of receptors that are needed to constitute a decision and explain the basis for this determination.

(ii) Cost effectiveness of the highway traffic noise abatement measures. Each highway agency shall determine, and receive FHWA approval for, the allowable cost of abatement by determining a baseline cost reasonableness value. This determination may include the actual construction cost of noise abatement, cost per square foot of abatement, the maximum square footage of abatement/benefited receptor and either the cost/benefited receptor or cost/benefited receptor/dB(A) reduction. The highway agency shall re-analyze the allowable cost for abatement on a regular interval, not to exceed 5 years. A highway agency has the option of justifying, for FHWA approval, different cost allowances for a particular geographic area(s) within the State, however, the highway agancy must use the same cost reasonableness/construction cost ratio statewide.

(iii) Noise reduction design goals for highway traffic noise abatement measures. When noise abatement measure(s) are being considered, a highway agency shall achieve a noise reduction design goal. The highway agency shall define, and receive FHWA approval for, the design goal of at least 7 dB(A) but not more than 10 dB(A), and shall define the number of benefited receptors that must achieve this design goal and explain the basis for this determination.

(iv) The reasonableness factors listed in §772.13(d)(5)(i), (ii) and (iii), must collectively be achieved in order for a noise abatement measure to be deemed reasonable. Failure to achieve §772.13(d)(5)(i), (ii) or (iii), will result in the noise abatement measure being deemed not reasonable.

(v) In addition to the required reasonableness factors listed in §§772.13(d)(5)(i), (ii) and (iii), a highway agency has the option to also include the following reasonableness factors: date of development, length of time receivers have been exposed to highway traffic noise impacts, exposure to higher absolute highway traffic noise levels, changes between existing and future build conditions, percentage of mixed zoning development, and use of noise compatible planning concepts by the local government. No single optional reasonableness factor can be used to determine reasonableness.

(e) Assessment of Benefited Receptors. Each highway agency shall define the threshold for the noise reduction which determines a benefited receptor as at or above the 5 dB(A), but not to exceed the highway agency's reasonableness design goal.

(f) Abatement Measure Reporting: Each highway agency shall maintain an inventory of all constructed noise abatement measures. The inventory shall include the following parameters: type of abatement; cost (overall cost, unit cost per/sq. ft.); average height; length; area; location (State, county, city, route); year of construction; average insertion loss/noise reduction as reported by the model in the noise analysis; NAC category(s) protected; material(s) used (precast concrete, berm, block, cast in place concrete, brick, metal, wood, fiberglass, combination, plastic

34

December 2011

**FHWA-HEP-10-025** 

Original June 2010 and revised December 2010

(transparent, opaque, other); features (absorptive, reflective, surface texture); foundation (ground mounted, on structure); project type (Type I, Type II, and optional project types such as State funded, county funded, tollway/turnpike funded, other, unknown). The FHWA will collect this information, in accordance with OMB's Information Collection requirements.

(g) Before adoption of a CE, FONSI, or ROD, the highway agency shall identify:

(1) Noise abatement measures which are feasible and reasonable, and which are likely to be incorporated in the project; and

(2) Noise impacts for which no noise abatement measures are feasible and reasonable.

(3) Documentation of highway traffic noise abatement: The environmental document shall identify locations where noise impacts are predicted to occur, where noise abatement is feasible and reasonable, and locations with impacts that have no feasible or reasonable noise abatement alternative. For environmental clearance, this analysis shall be completed to the extent that design information on the alterative(s) under study in the environmental document is available at the time the environmental clearance document is completed. A statement of likelihood shall be included in the environmental document since feasibility and reasonableness determinations may change due to changes in project design after approval of the environmental document. The statement of likelihood shall include the preliminary location and physical description of noise abatement measures determined feasible and reasonable in the preliminary analysis. The statement of likelihood shall also indicate that final recommendations on the construction of an abatement measure(s) is determined during the completion of the project's final design and the public involvement processes.

(h) The FHWA will not approve project plans and specifications unless feasible and reasonable noise abatement measures are incorporated into the plans and specifications to reduce the noise impact on existing activities, developed lands, or undeveloped lands for which development is permitted.

(i) For design-build projects, the preliminary technical noise study shall document all considered and proposed noise abatement measures for inclusion in the NEPA document. Final design of design-build noise abatement measures shall be based on the preliminary noise abatement design developed in the technical noise analysis. Noise abatement measures shall be considered, developed, and constructed in accordance with this standard and in conformance with the provisions of 40 CFR 1506.5(c) and 23 CFR 636.109.

(j) Third party funding is not allowed on a Federal or Federal-aid Type I or Type II project if the noise abatement measure would require the additional funding from the third party to be considered feasible and/or reasonable. Third party funding is acceptable on a Federal or Federal-aid highway Type I or Type II project to make functional enhancements, such as absorptive treatment and access doors or aesthetic enhancements, to a noise abatement measure already determined feasible and reasonable.

(k) On a Type I or Type II projects, a highway agency has the option to cost average noise abatement among benefited receptors within common noise environments if no single common noise environment exceeds two times the highway agency's cost reasonableness criteria and

> December 2011 Original June 2010 and revised December 2010

# collectively all common noise environments being averaged do not exceed the highway agency's cost reasonableness criteria.

Section 772.13(c)(1) requires, at a minimum, the consideration of noise barriers as an abatement measure when highway traffic noise impacts occur. As noted in Section 772.5, highway traffic noise impacts occur when noise levels approach or exceed the noise abatement criteria or when predicted levels substantially exceed existing levels. Consequently, this section requires consideration of highway traffic noise abatement for both of these types of noise impacts. However, measures such as traffic management, alteration of alignment, or purchase of land for use as a buffer zone usually do not provide a substantial noise reduction, or are determined to be not feasible and reasonable due to cost, right-of-way requirements, or project purpose. Noise barriers are the abatement measure most often associated with the concept of highway traffic noise abatement.

Abatement consideration should weigh the abatement benefits, costs, and overall SEE effects. The highway agency must incorporate abatement measures determined feasible and reasonable in project plans, specifications and estimates. If the highway agency identifies highway traffic noise impact for a project, they must consider abatement as part of the proposed project. The highway agency may not delay this consideration to a future date or make abatement part of a Type II program.

A feasible abatement measure provides at least a 5 dB(A) reduction in highway traffic noise levels. When highway traffic noise abatement is proposed, an attempt to achieve the greatest reduction possible is necessary by meeting the highway agency defined design goal.

A-Level Reduction	% of Energy Removed	Divide Loudness by
3 dB(A)	50	1.2
6 dB(A)	75	1.5
10 dB(A)	90	2
20 dB(A)	99	4

Table 7: Relationship Between Decibel, Energy, and Loudness

A reduction of 10 dB(A) (say 75 dB(A) to 65 dB(A)) is perceived by the public as a halving of the loudness. This is an easily recognizable change. 5 dB(A) and 7 dB(A) changes can also be recognized, but to a lesser degree. Keep two points in mind: (1) any reduction will improve the noise environment in such areas as annoyance, speech interference, task interference, etc., and (2) no matter the level of reduction, until noise reaches a very low level (about  $L_{eq} = 55 \text{ dB}(A)$ ), the clearly audible highway traffic noise will continue to dominate the noise environment.

#### Noise Abatement Documentation

Good program management supports the need for highway traffic noise abatement decision-making criteria and procedures. The decision on whether or not to implement a highway traffic noise abatement measure must not be arbitrary or capricious. The reasoning should be available and supportable, particularly if the answer is "no" and is contrary to the desires of the affected residents. Highway agencies must base the decision on consistent and uniform application of established criteria and procedures and document the criteria and procedures in the State's highway traffic noise policy.

Present the following information for each abatement measure:

#### December 2011 Original June 2010 and revised December 2010

- 1. Description of the measure
- 2. Anticipated costs, problems, and disadvantages
- 3. Predicted design year noise reduction compared to existing levels and other factors deemed necessary to report.

Section 13 ties the highway traffic noise regulation to the NEPA requirements. The choice of the word "likely" was deliberate. If a decision maker is to make an informed decision and make the public aware of the impacts, the State must make its intentions known. If the State later decides abatement is unwarranted, the decision should have strong support. Sates should qualify the meaning of "likely," to avoid confusion when noise abatement is determined unwarranted. When a project involves consideration of more than one barrier, the State should include a statement of "likelihood" for each barrier in the environmental document. Example Statement of Likelihood

Based on the studies thus far accomplished, the State intends to install highway traffic noise abatement measures in the form of a barrier at . These preliminary

indications of likely abatement measures are based upon preliminary design for a barrier cost of \$\_\_\_\_\_\_ that will reduce the noise level by \_\_\_\_ dB(A) for \_\_\_\_ residences. If it subsequently develops during final design that these conditions have substantially changed, the abatement measures might not be provided. A final decision regarding installation of the abatement measure(s) will be made upon completion of the project's final design and the public involvement processes.

The viewpoints of the impacted residents and property owners should be a major consideration in determining the reasonableness of highway traffic noise abatement measures for proposed highway construction projects. These viewpoints should be determined and addressed during the environmental phase of project development. The will and desires of the public should be an important factor in dealing with the overall problems of highway traffic noise. Highway agencies should incorporate highway traffic noise consideration in their on-going activities for public involvement in the highway program, i.e., and reexamine the residents' views on the desirability and acceptability of abatement periodically during project development.

The key words in the statement of likelihood are <u>feasible</u> and <u>reasonable</u>. Feasibility deals primarily with engineering considerations (e.g., can a barrier be built given the topography of the location; can a substantial noise reduction be achieved given certain access, drainage, safety, or maintenance requirements; are other predominating noise sources present in the area, etc.). Reasonableness is a more subjective criterion than feasibility. It implies that the highway agency applied common sense and good judgment in arriving at a decision. Reasonableness should be based on a number of factors -- not just one criterion. For a detailed explanation of feasibility and reasonableness of abatement, see the discussions in Section IV: Highway Traffic Noise Analysis and Documentation.

## Determining Feasible and Reasonable Highway Traffic Noise Abatement

Feasibility deals primarily with engineering considerations (e.g., can a barrier be built given the topography of the location; can a substantial noise reduction be achieved given certain access, drainage, safety, or maintenance requirements; are other noise sources present in the area, etc.). Address safety, maintenance, and drainage concerns for highway traffic noise abatement measures during preliminary and final project design. These issues should be part of the feasibility determination and can usually be resolved through use of good design practices.

# Reasonableness is based on three required criteria, but may be influenced by consideration of optional criteria. The criteria used for determining reasonableness indicates a broad consideration of conditions that apply in a given

# location..Determining Benefited Receptors

When determining receiver units for the reasonableness criteria, include all benefited residences, regardless of whether they are impacted. Highway agencies must define the threshold of noise reduction, which determines a "benefited" residence as a reduction of not less than 5 dB(A) per 23 CFR 772.13(e).

## **Feasibility**

Feasibility generally deals with considering whether it is possible to build an abatement measure given site constraints and whether the abatement measure provides a minimum reduction in noise levels. Feasibility is limited by:

- 1. Topography,
- 2. Access requirements for driveways, ramps, etc.,
- 3. The presence of local cross streets, or
- 4. Are other noise sources in the area (e.g. aircraft over flights)?
- 5. Addressing the project purpose
- 6. Drainage
- 7. Utilities
- 8. Maintenance
- 9. Noise reduction (acoustic feasibility)

## Acoustic Feasibility

A noise abatement measure is **NOT FEASIBLE** unless the measure achieves a noise reduction of at least 5 dB(A) for the number of impacted receptors the highway agency identified in their noise policy. Blocking the line of site between the source and receptor usually provides a 5 dB(A) noise reduction.

# Reasonableness

## Viewpoint of Affected Residents and Property Owners

FHWA highway traffic noise regulation requires consideration of the viewpoints of the impacted residents and property owners in determining the reasonableness of abatement. Highway agencies should not provide abatement if most of the residents and owners do not want it. There are, however, no easy methods to determine viewpoints or arrive at a conclusion regarding their desires. Decision makers should also consider commercial establishment's desire to maintain visibility, but the primary consideration is to provide abatement for impacted noise sensitive land uses. Available technologies, in the form of transparent noise barriers, provide highway agencies with the opportunity to satisfy the concerns of commercial activities and those who desire noise abatement.

Some highway agencies reach a decision after holding public meetings or conducting personal surveys. In the case of rental properties, consider the views of both the owner and the residents in the decision making process.

#### Allowable Cost of Highway Traffic Noise Abatement

Cost of an abatement measure is an important consideration but only one of three reasonableness factors

#### December 2011 Original June 2010 and revised December 2010

that must be considered. Each highway agency is required to incorporate a cost index in their highway traffic noise policy. Most highway agencies typically determine reasonable cost by using either a cost/receiver or cost/receiver/dB(A) reduction index. Recently, some States started using a maximum square footage per benefitted residence.

Some highway agencies may choose to implement a tiered approach to cost reasonableness based on regional cost differences within the State. This approach conforms to the regulation. However, the ratio of the unit cost of abatement and the reasonable cost per residence must remain the same statewide.

#### Example of Regional Cost Differences

In one part of a State, the unit cost for noise barrier construction is \$15 per square foot and the allowable cost per benefitting residence is \$20,000. In another part of the State with higher construction and materials cost, the unit cost for noise barrier construction is \$30 per square foot. The allowable cost per benefiting residence in the more expensive location is \$40,000 since the unit cost in the more expensive are is double the unit cost in other areas of the State.

Highway agencies must ensure that the reasonable cost of abatement is justified based on actual construction costs and clearly communicate all reasonableness criteria to the public.

Appendix F provides information on using construction costs to help determine the reasonable cost of abatement.

#### Noise Reduction Design Goal

The objective of noise abatement is not to reduce predicted noise levels to the noise abatement criteria. The goal of noise abatement is to provide a substantial reduction in noise level as defined by the design goal. A predicted noise level of 69 dB(A) for a Category B activity (see Table 5) should not be reduced to the noise abatement criterion of 67 dB(A). 23 CFR 772.13(d)(2)(iii) introduces the requirement for highway agencies to identify a design goal of at 7-10 dBA to encourage design and construction of effective noise abatement measures. The highway agency will establish the design goal within their noise policy. The noise abatement measure must meet or exceed the highway agency design goal to achieve this reasonableness criterion. Choosing a decibel reduction between 7 and 10 defines the design goal, however; actual noise reductions can exceed the design goal.

#### **Determining Receptors**

Receivers are discrete points within a noise model that represent noise sensitive land uses. An individual receiver may represent multiple receptors. The highway agency highway traffic noise policy should clearly delineate the method used to count receptors in the noise analysis. The number of receptors should include all dwelling units, e.g., owner-occupied, rental units, mobile homes, etc. Count each unit in a multifamily building as one receptor. The highway agency highway traffic noise policy must also delineate how receptor units are determined for special land uses, such as parks, recreation areas, cemeteries, etc.

#### **Optional Reasonabless Factors**

In addition to the required reasonableness factors listed in §§772.13(d)(2)(i), (ii) and (iii), a highway agency has the option to also include the following reasonableness factors: date of development, length of time receivers have been exposed to highway traffic noise impacts, exposure to higher absolute highway traffic noise levels, changes between existing and future build conditions, percentage of mixed zoning development, and use of noise compatible planning concepts by the local government. Since the

viewpoints of affected residents and property owners, allowable cost of highway traffic noise abatement and noise reduction design goal are the required factors and no single optional reasonableness factor can be used to determine reasonableness, by default, any optional reasonableness factor can only be used to go above and beyond a highway agecie's feasible and reasonable noise abatement. This typically would result in allowing a higher allowable cost based on the number of additional resonableness factors that are satisfied. However, the use of more than one optional reasonableness factor can be used to determine if a noise abatement measure is reasonable or not.

#### Date of Development

When considering date of development for Type I projects, some highway agencies categorize land uses into those that predate the existence of the highway and those developed after the highway and consider land uses that predate the highway more favorably than land uses postdating the highway.

Date of development can be important for highway agencies with an established record of providing noise compatible planning information to local officials and for highway agencies that have established an outreach program to provide noise compatible planning strategies in accordance with 772.17(b). After an outreach program is in place, highway agencies may include date of development as part of the reasonableness determination. Highway agencies may not use date of development as a single criterion to determine reasonableness per 772.13(d)(2)(v).

Highway agencies are encouraged to use caution when considering date of development as a reasonableness criterion. The requirement to inform local officials about noise compatible planning is a longstanding component of 23 CFR 772; however, implementation of that requirement by highway agencies was historically inconsistent. The noise policy needs to outline how the highway agency satisfies 772.17.

This discussion on the date of development applies to Type I projects only since date of development has specific meaning to Type II project per 772.15(b).

#### Length of Time Receivers Have Been Exposed to Highway Traffic Noise Impacts

It is acceptable to give weight to receivers that have been exposed to traffic noise impacts for longer periods of time than other receivers.

#### Exposure to Higher Absolute Highway Traffic Noise Levels

It is acceptable to give weight to areas with higher absolute highway traffic noise levels. Typically absolute noise levels found along highways range from 60-80 dB(A). When using this criterion remember impact levels for the various NAC activity categories.

#### Changes Between Existing and Future Build Conditions

It is acceptable to give weight in decision making to changes between the existing and future build condition. This approach gives greater consideration to projects for highways on new location and major reconstruction than it does to projects of smaller magnitude along existing highways. Additionally, a small increase at a higher absolute level (e.g., 70 dB(A) to 75 dB(A)) can be more important and justify greater consideration than a similar increase at a lower absolute level (e.g., 50 dB(A) to 55 dB(A)). Likewise, a large increase at a lower absolute level (e.g., 40 dB(A) to 55 dB(A)) can be less important and justify less consideration than a similar increase at a higher absolute level (e.g., 50 dB(A) to 70 dB(A)).

#### FHWA-HEP-10-025

#### December 2011

#### Mixed Zoning Development

It is acceptable to give less consideration for abatement to areas of mixed zoning or development and to areas where existing local plans call for zoning changes to a less noise sensitive use.

#### Noise Compatible Planning

It is acceptable to give added weight to areas that demonstrate implementation of efforts to prevent incompatible growth and development along highways.

## Abatement Measure Reporting

The requirements of 772.13(f) replace the triennial noise abatement inventory. Information collected is largely the same, but the language in the regulation allows for reporting of abatement measures other than noise barriers. The New York and Ohio Departments of Transportation developed noise barrier inventory management systems to accommodate the reporting requirements and to assist with identifying noise barrier maintenance needs. FHWA recommends that highway agencies develop protocols for the collection and reporting of this information to ensure they provide accurate and useable data.

## Third Party Participation

To comply with environmental justice requirements, when a noise barrier's cost is higher than the highway agency's cost allowance, it is not acceptable to allow a third party to contribute funds to make up the difference. A third party may contribute funds to make functional or aesthetic enhancements to a noise barrier already determined to be feasible and reasonable.

A highway agency may consider local participation for Type II projects if the noise abatement measure is feasible and reasonable without consideration for the local participation amount. For example, a state highway agency may require a local match of 20% of the cost of the Type II project. This amount may go toward paying for the project, but not to offset costs of abatement that exceed the cost reasonableness criterion in the state noise policy. The feasibility and reasonableness determination is performed independently of the local contribution.

# 772.15 Federal Participation

(a) Type I and Type II projects. Federal funds may be used for noise abatement measures when:

(1) Traffic noise impacts have been identified; and

(2) Abatement measures have been determined to be feasible and reasonable pursuant to §772.13(d) of this chapter.

(b) For Type II projects.

(1) No funds made available out of the Highway Trust Fund may be used to construct Type II noise barriers, as defined by this regulation, if such noise barriers were not part of a project approved by the FHWA before the November 28, 1995.

(2) Federal funds are available for Type II noise barriers along lands that were developed or were under substantial construction before approval of the acquisition of the rights-ofways for, or construction of, the existing highway.

(3) FHWA will not approve noise abatement measures for locations where such measures were previously determined not to be feasible and reasonable for a Type I project.

December 2011

#### **FHWA-HEP-10-025**

(c) Noise Abatement Measures. The following noise abatement measures may be considered for incorporation into a Type I or Type II project to reduce traffic noise impacts. The costs of such measures may be included in Federal-aid participating project costs with the Federal share being the same as that for the system on which the project is located.

(1) Construction of noise barriers, including acquisition of property rights, either within or outside the highway right-of-way. Landscaping is not a viable noise abatement measure.

(2) Traffic management measures including, but not limited to, traffic control devices and signing for prohibition of certain vehicle types, time-use restrictions for certain vehicle types, modified speed limits, and exclusive lane designations.

(3) Alteration of horizontal and vertical alignments.

(4) Acquisition of real property or interests therein (predominantly unimproved property) to serve as a buffer zone to preempt development which would be adversely impacted by traffic noise. This measure may be included in Type I projects only.

(5) Noise insulation of Activity Category D land use facilities listed in Table 1. Postinstallation maintenance and operational costs for noise insulation are not eligible for Federal-aid funding.

Section 772.15(a) identifies the rules that guide the funding of highway traffic noise abatement on highway projects. These rules apply to Type I and Type II projects.

Highway agencies may not use Federal-aid highway funds as payment or compensation for a highway traffic noise impact through the purchase of a noise easement from a property owner. The FHWA highway traffic noise regulations limit use of Federal funds to reducing traffic noise impacts and providing highway traffic noise abatement benefits. Monetary compensation accomplishes neither of these requirements.

Section 772.15(b) limits funding participation of highway traffic noise abatement measures for projects approved before November 28, 1995 (the date of passage 1995 National Highway System Designation Act), or proposed where development or substantial construction predated the existence of the highway. If the existing highway is a six-lane freeway, this means development must have been in place prior to the construction of the first paved two-lane roadway. In addition, FHWA will not approve highway traffic noise abatement measures at locations where such measures were previously determined not feasible and reasonable for a Type I project.

When considering funding eligibility for Type II projects, often, the "date of the existence of development" along the highway is mixed. Some development predates the existence of the highway and some development will have occurred after construction of the original highway. In States that elect to implement Type II projects, the highway agency and its respective FHWA Division Office should jointly establish appropriate procedures to address locations with different dates of development. States may consider the status of the highway in the decision-making process. For example, if most of the residential development occurred when the highway was a two-lane road, but now the highway is an interstate, it is appropriate to consider the neighborhood for Type II if the development occurred prior to requirements for highway agencies to consider highway noise for their projects.

# Funding

The participating share for the highway traffic noise mitigation measure is the same as that for the system on which the project is located. Although most highway traffic noise abatement occurs along Interstate highways, highway agencyies may use Federal funds for abatement measures along other types of highways, if highway traffic noise impacts exist and the project meets the criteria in 772.15(a).

Property owners cannot receive Federal funds as monetary compensation in lieu of noise abatement. It is the highway agency's responsibility to ensure that Federal funds are properly used.

Appendix C provides additional information about eligible abatement measures.

# 772.17 Information for local officials

(a) To minimize future traffic noise impacts on currently undeveloped lands of Type I projects, a highway agency shall inform local officials within whose jurisdiction the highway project is located of:

(1) Noise compatible planning concepts;

(2) The best estimation of the future design year noise levels at various distances from the edge of the nearest travel lane of the highway improvement where the future noise levels meet the highway agency's definition of "approach" for undeveloped lands or properties within the project limits. At a minimum, identify the distance to the exterior noise abatement criteria in Table 1;

(3) Non-eligibility for Federal-aid participation for a Type II project as described in §772.15(b).

(b) If a highway agency chooses to participate in a Type II noise program or to use the date of development as one of the factors in determining the reasonableness of a Type I noise abatement measure, the highway agency shall have a statewide outreach program to inform local officials and the public of the items in 772.17(a)(1)- (3).

# Noise Compatible Planning

Highway traffic noise is a program of shared responsibility. The FHWA encourages State and local governments to practice noise compatible land planning and control near highways. Local governments may use their power to regulate land development to prohibit noise-sensitive land uses adjacent to a highway, or require developers to plan, design, and construct projects that minimize highway traffic noise impacts on adjacent developments.

The prevention of <u>future</u> impacts is one of the most important parts of highway traffic noise control. New development and highways can be compatible. But, local government officials need to know what highway traffic noise levels to expect from a highway and what techniques they can use to prevent future impacts. Highway agencies can inform local officials by including a table of future noise levels at specific locations or a figure of distances to typical noise levels along the roadway. Encourage local officials to make this such information available for disclosure in real estate transactions. Make local officials aware of the eligibility requirements for Federal-aid participation in Type II projects.

# Date of Public Knowledge

Highway agencies must identify the date when they officially notify the public of the adoption of the location of a proposed highway project. This date establishes the "date of public knowledge" and determines the date when the FHWA and highway agencies are no longer responsible for providing highway traffic noise abatement for new development, which occurs adjacent to the proposed highway project. The "date of public knowledge" cannot precede the date of approval of the Categorical Exclusion (CE), the Finding of No Significant Impact (FONSI), or the Record of Decision (ROD).

The FHWA and highway agencies are not responsible for providing highway traffic noise abatement for development permitted after the "date of public knowledge". However, for Type I project, the FHWA and highway agencies are responsible for analyzing and documenting the existing and future levels on these lands. The highway agency should make local governments aware of these results.

## Statewide Outreach Program

Statewide outreach programs are at the discretion of the highway agency, but states must implement a program to use date of development as a reasonableness criterion or if the state chooses to implement a Type II program. The objective of the program is to provide information on noise compatible planning to local officials and avoid future noise impacts or to encourage local governments to enact requirements for developer provided noise abatement. States may apply the program by jurisdiction, but must develop a uniform and consistent approach for use statewide.

**Example 1 – Jurisdiction Based Program:** A State highway agency plans to widen the beltway around a major city. The beltway goes through several local jurisdictions providing the highway agency the opportunity to provide noise compatible planning information to the county commission, the metropolitan planning organization, various township trustees and officials from several cities and towns along the beltway. By implementing the statewide outreach program and providing noise compatible planning information to these officials, the highway agency may consider date of development for future projects in those jurisdictions. The key to a Jurisdiction Based Program is uniform and consistent application of the program on a project by project basis. A uniform and consistent approach makes this a statewide outreach program occurs gradually.

**Example 2 – Statewide Program:** A State may decide to implement the outreach program statewide in one effort. They may accomplish this by providing noise compatible planning information directly to local officials in all jurisdictions statewide, including notification of the intention to use date of development as part of the decision-making criteria when considering noise abatement.

# 772.19 Construction Noise

For all Type I and II projects, a highway agency shall:

(a) Identify land uses or activities that may be affected by noise from construction of the project. The identification is to be performed during the project development studies.

(b) Determine the measures that are needed in the plans and specifications to minimize or eliminate adverse construction noise impacts to the community. This determination shall include a weighing of the benefits achieved and the overall adverse social, economic, and environmental

#### effects and costs of the abatement measures.

# (c) Incorporate the needed abatement measures in the plans and specifications.

The impact of construction noise does not appear to be serious in most instances. Consider the following items to ensure adequate consideration of potential construction noise impacts during highway project development:

# **Construction Noise Analysis**

Calculation of construction noise levels is usually not necessary for highway traffic noise analyses. The decision to develop a detail construction noise analysis usually results from combination of factors including the scale and scope of the project along with public concern about construction noise. In some cases, the decision to complete a construction noise analysis may occur after construction begins resulting from public complaints. It is best to anticipate public concerns so the project plans, specification and estimates include consideration for construction noise abatement where necessary.

# Roadway Construction Noise Model

If the highway agency anticipates a construction noise impact at a particular sensitive receiver, they have the option to use the FHWA Roadway Construction Noise Model (FHWA RCNM). This model uses the database for the construction noise prediction spreadsheet developed for the Central Artery/Tunnel Project in Boston, Massachusetts (CA/T Project). The CA/T Project is the largest urban construction project ever conducted in the United States and has the most comprehensive noise control specification ever developed in the United States. RCNM incorporates the CA/T Project's noise limit criteria and extensive construction equipment noise database that allows the user to modify parameters to their needs. Users can activate and analyze multiple pieces of equipment simultaneously and define multiple receptor locations including land-use type and baseline noise levels. The FHWA RCNM calculates sound level results for multiple metrics.

The FHWA RCNM has two main uses:

- 1. To easily predict noise emission from construction equipment;
- 2. To determine a construction work plan's compliance with noise limits.

Users may quickly create a variety of construction work scenarios and determine the impact of changing construction equipment and adding/removing the effects of shielding due to noise mitigation devices such as barriers. The user provides receptor information (description, land use and baseline sound levels) and equipment information (by choosing from the default list or adding new equipment). Find additional information regarding the FHWA RCNM at <a href="http://www.trafficnoisemodel.org/main.html">http://www.trafficnoisemodel.org/main.html</a>.

# **Construction** Noise Impacts

For the majority of highway projects, highway agencies may address potential impacts of highway construction noise in a general manner in the noise analysis; noting the temporary nature of the impacts. The analysis should indicate the anticipated types of construction and noise levels associated with these activities from information available in existing literature and present this information in the noise analysis.

# Construction Noise Abatement Measures

Highway traffic noise analyses should identify measures to mitigate potential highway construction noise impacts using a common-sense approach. Highway agencies may incorporate low-cost, easy-to-

implement measures into project plans and specifications (e.g., work-hour limits, equipment muffler requirements, location of haul roads, eliminate of "tail gate banging", ambient sensitive back-up alarms, community rapport, and complaint mechanisms).

#### Severe Construction Noise Impacts

Major urban projects with unusually severe highway construction noise impacts require extensive analyses. The analyst should identify sensitive receivers, existing noise levels, predicted construction noise levels and evaluate impacts to indicate their severity. Abatement measures may be quite costly and should be thoroughly discussed and justified in the analyses. The use of portable noise barriers and special quieting devices on construction equipment are possible alternatives for construction noise mitigation.

# Appendix A: HIGHWAY TRAFFIC NOISE ANALYSIS PROCESS

There is no one size fits all approach to the level of analysis necessary for various levels of environmental documents. One project may result in significant impacts on the natural environment, have no noise impacts and require an EIS, while another project processed as a CE may not have any significant impacts, but has numerous noise impacts. Various approaches to NEPA among States with programmatic agreements with the FHWA may also result in similar projects processed as different environmental documents in different States. The information below is a general guide to the level of documentation needed, but State approaches may vary.

# Highway Traffic Noise Analysis

The level of detail and effort for the highway traffic noise analysis required for each alternative of a proposed project should be commensurate with the type of project and the impacts and/or issues with which it is associated. 23 CFR 772.11 and .13 provide the general content of a highway traffic noise analysis.

The major objectives of a highway traffic noise study for new highway construction or a highway improvement are:

- 1. To identify areas of potential highway traffic noise impact for each study alternative;
- 2. To determine existing noise levels;
- 3. To predict future noise levels and identify impacts;
- 4. To evaluate abatement measures for these impacts
- 5. To compare the various study alternatives based on predicted highway traffic noise impacts and the associated social, economic and environmental effects of abatement.

Highway traffic noise studies provide information primarily to government decision makers and the lay public. For the government decision maker, the study should provide a portion of the data needed for the informed selection of a satisfactory project alternative and appropriate abatement measures. For the lay public, the study should provide discussion of potential impacts in any areas of concern to the public.

# Identifying Activity Categories and Applicable NAC of Adjacent Land Uses

The first step in the highway traffic noise study is to determine the activity category and applicable NAC for all land uses adjacent to each project alternative. Select representative locations for all activity categories to determine existing and future noise levels.

Determine status of undeveloped lands. Consider permitted land as developed for the purposes of the noise analysis. Assign the appropriate activity category to the permitted land and assess highway traffic noise impacts accordingly.

# Determination of Existing Highway Traffic Noise Levels

Establish existing highway traffic noise levels by field measurements for all developed and permitted land uses and activities. Field measurements are preferred because existing noise levels are usually a composite of environmental noise sources and highway traffic noise prediction models are applicable only to noise originating from a specific source. If it is clear that existing noise levels at locations of interest are predominantly due to a highway, calculate existing noise levels using the FHWA Traffic

Noise Model (TNM).

When making existing noise measurements consider the following:

- 1. Time of day, e.g., peak hour vs. any other time of day;
- 2. Day of week, e.g., weekend day vs. work day;
- 3. Week of year, e.g., tourist season vs. off-season;
- 4. Representativeness of the noise, and
- 5. Extenuating circumstances that may alter noise levels, e.g. construction

Twenty-four hour noise measurement may help determine the loudest traffic hour. The measurement should yield the worst hourly highway traffic noise level generated from representative noise sources for that area. The period with the highest sound levels may not be at the peak traffic hour but instead, during some period when traffic volumes are lower but the truck mix or vehicle speeds are higher. Measurements should be made at representative locations - that is, residential neighborhoods, commercial and industrial areas, parks, places of worship, schools, hospitals, libraries, etc.

Representativeness relates to the noise typically found in a given location. Aircraft noise is usually representative near an airport but not in areas having no airport; the noise from barking dogs is usually representative near kennels but not in a residential neighborhood; and the noise from ambulance or police sirens is usually representative near hospitals or police stations but not in other locations.

# Prediction of Future Highway Traffic Noise Levels

23 CFR 772 requires use of the FHWA TNM to predict future highway traffic noise levels for Federal or Federal-aid projects.

## Pavement Types

The FHWA TNM contains four pavement types to select from when developing a model run. There are three generalized individual pavement types and an "Average" pavement type. The three individual pavement types are: dense graded asphalt (DGAC), open graded asphalt (OGAC), and Portland cement concrete (PCC). "Average" pavement type is a combination of DGAC and PCC. Each individual pavement type is associated with vehicle source noise emission levels (source levels) measured along highways with the corresponding pavement type.

"Average" pavement type is the default pavement type in the FHWA TNM to predict existing and future noise levels. Per 23 CFR 772.9(b), all highway agencies must use "Average" pavement type unless they obtain FHWA approval to use another pavement type for predicting future noise levels.

## Pavement Type When Predicting Existing Highway Traffic Noise Levels:

When using the FHWA TNM to predict existing highway traffic noise levels, users may select one of the FHWA TNM-defined pavement types to predict the existing highway traffic noise conditions. The selection of an individual pavement type in the prediction of existing highway traffic noise levels is optional to highway agency's to implement and should only be done in conjunction with taking measurements of existing levels. If the highway agency does not opt to use an individual pavement type, then it must use "Average" pavement type in their prediction of existing highway traffic noise levels. Highway agencies may opt to use one of the FHWA TNM defined (individual) pavement types when predicting existing highway traffic noise levels on a project-by-project basis, if clearly stated in the

#### December 2011

highway agency's noise policy, environmental documents and noise analysis documents.

# Identification and Consideration of Highway Traffic Noise Abatement

The next step in the highway traffic noise analysis is comparison of the various study alternatives based on predicted highway traffic noise impacts and the associated social, economic and environmental effects of abatement.

It is FHWA's policy to ensure that projects incorporate all feasible and reasonable abatement measures to minimize highway traffic noise impacts to the extent practicable. Highway agencies must fulfill this commitment to minimize highway traffic noise impacts through prudent application of FHWA's highway traffic noise regulation and the State noise policy.

23 CFR 772.13(g) requires that "...before adoption of a final environmental impact statement or finding of no significant impact, the highway agency shall identify highway traffic noise abatement measures which are feasible and reasonable and which are likely to be incorporated in the project...." This is frequently the most difficult part of the highway traffic noise analysis for a proposed highway project. Highway agency decision makers often ask, "What does feasible and reasonable mean? How should we determine feasibility and reasonableness?" The following discussion assists in answering these questions.

## Feasibility and Reasonableness Determination and Worksheet

Each highway agency should develop its own factors under both the feasibility and reasonableness criteria. Keeping in mind that the following are required factors:

- 1. Feasibility: At least a 5 dB(A) highway traffic noise reduction is achieved at the majority of the impacted receivers.
- 2. Reasonableness: Point of view of benefitting property owners and residents
- 3. Reasonableness: Allowable cost of highway traffic noise abatement
- 4. Reasonableness: Meets or exceeds the reasonable design goal

The report must provide thorough documentation of the feasibility and reasonableness analysis. Each highway agency should develop a worksheet to evaluate feasibility and reasonableness. Please see Appendix D for an example feasibility and reasonableness worksheet.

# **Construction Noise Analyses**

The highway agency must address consideration of construction noise in the environmental document. A construction noise documentation example is in Appendix B – Highway Traffic Noise Reporting.

# Coordination with Local Governments

The final part of the highway traffic noise analysis is coordination with local officials whose jurisdictions are affected. The primary purpose of this coordination is to promote compatibility between land development and highways.

The highway agency should also coordinate with the local governments when the local governments are opposed to the recommended noise abatement that was determined to be feasible and reasonable. This coordination should determine if the local government's reasons for the opposition are justified, such as for safety reasons. The local governments cannot arbitrarily veto and/or restrict the length or height of the mitigation measure that was determined to be feasible and reasonable based on an unjustified reason

December 2011

## FHWA-HEP-10-025

such as visual quality. The FHWA will determine if the justification is arbitrary (e.g. visual, aesthetics, inappropriate use of safety, etc.). If the justification is arbitrary, then the FHWA will not authorize the Federal-aid project unless the recommended noise abatement is included.

The highway agency should furnish the following information to appropriate local governments for all Federal-aid highway projects:

- Estimated future highway traffic noise levels at various distances from the highway improvement.
- The locations where local communities should protect future land development from becoming incompatible with anticipated highway traffic noise levels.
- Information on the eligibility requirements for Federal-aid participation in Type II projects as described in Section 772.15(b) of 23 CFR 772.

# Federal-aid Highway Projects Involving Other Modes of Transportation

Highway traffic noise analyses should include noise from all sources. The reasonableness of providing highway traffic noise abatement for identified impacts should include consideration of the ability to abate the noise from all sources, not just highway traffic noise. Highway traffic noise analysis may sometimes involve noise emanating from more than one mode of transportation - that is, the analysis may include aircraft noise and/or rail/transit noise. For this type of analysis, use an Ldn noise descriptor to combine the noise levels from all the sources.

If the analysis is for a Federal-aid highway project, Federal Highway Administration noise requirements apply. The existing noise levels should include all the representative noise sources. The FWHA TNM limits consideration of existing noise levels to highway sources; however, analysts should consider other major noise sources, including other transportation sources, when designing noise abatement. Failure to account for other environmental noise may result in ineffective noise abatement.

#### Aircraft Noise

Calculate aircraft noise using the Federal Aviation Administration's Integrated Noise Model.

## Rail Noise

If a highway project includes a rail line, calculate the rail noise levels using the procedure outlined in the FHWA document entitled: "Advanced Prediction and Abatement of Highway Traffic Noise, June 1982". Highway traffic noise levels should be converted from Leq(h) to Ldn using the procedure outlined in the above referenced document. Impacts should be identified using FHWA's two impact criteria, assuming Ldn=Leq(h), and the feasibility and reasonableness of any potential abatement measures should be determined considering all the sources of noise.

If a noise analysis is being done for a railroad project, the Federal Railroad Administration's (FRA) "Guidance on Assessing Noise and Vibration Impacts" should be should be referenced for appropriate requirements and analysis procedures. This guidance is at: <u>http://www.fra.dot.gov/us/content/253</u>.

#### Transit Noise

Calculate transit noise using the Federal Transit Administration (FTA) noise requirements. The analysis should follow the procedures contained in the FTA's Transit Noise and Vibration Impact Assessment Guidance, dated May 2006. This document is at:

http://www.fta.dot.gov/documents/FTA\_Noise\_and\_Vibration\_Manual-complete.pdf.

# **Appendix B: Highway Traffic Noise Reporting**

# Noise Analysis Documentation

The final product of a highway traffic noise study should be a clear, concise written discussion of the study. This report gives the reader a detailed description of all the elements of the analysis done for the study including information on noise fundamentals and regulatory requirements. Additionally, the environmental document for Type I projects, i.e., Categorical Exclusion (CE), Environmental Assessment/Finding of No Significant Impact (EA/FONSI), Environmental Impact Statement (EIS), should contain a brief summary of the important points found in the highway traffic noise study report. The project development records should fully document the highway traffic noise analysis level-of-effort, strategies considered, adjacent resident's views on the desirability and acceptability of abatement, and a final decision on the feasibility and reasonableness of abatement.

Section 772.11(a) is the major requirement to prepare a highway traffic noise analyses on all Type I projects. However, these requirements include evaluation of noise reduction benefits, abatement cost, and SEE effects. This evaluation requires a balancing by the highway agency of benefits and disbenefits. Section 772.13 covers noise reduction benefits and abatement cost. The public involvement process strongly influences balancing noise abatement and the SEE effects of the mitigation. The people who live next to the highway project can best evaluate if the abatement benefits will outweigh the SEE effects. The highway agencies should not do this evaluation without public involvement.

It is also important to remember that noise abatement consideration should be an inherent project consideration incorporated and considered in the total project development decision. A noise analysis is required for all Type I and Type II projects regardless of their classification (i.e. controlled access, uncontrolled-access roads).

A simplified example of noise analysis documentation follows. A complete noise analysis should clearly describe each alternative under study and detail the adjacent land uses. Accurately labeled aerial photography and aerial photography with project alternative overlays also help readers visualize the project and gain a better understanding of the context and intensity of the proposed project. The noise analysis should include the following information. Examples of some of the sections follow. The order or format is not required, but the following provides a representation of the information needed in a highway traffic noise study.

# Noise Analysis Contents

Section <sup>1</sup>	Include Discussion Of:
1. Executive Summary	Concise project description, noise impacts, abatement considerations, commitments
2. Project History and Background Information	Project planning, detailed project description, purpose and need, ancillary improvements, characteristics of noise

<sup>&</sup>lt;sup>1</sup> NHI Noise Course Lesson 11 Noise Study Documentation

3. Existing Conditions	Land uses, traffic conditions, roadway information
4. Existing Noise Environment	NSAs, sensitive receptors, measurement procedures and equipment, measured noise levels, modeled existing noise levels, FHWA NAC activity areas, basis for determining worst-case existing noise conditions
5. Analysis Methodology	FHWA and State noise policies, analysis procedure/model /version, validation/calibration process and results, model inputs, analysis years
6. Future Noise Environment	No-Build and Build noise levels and comparisons, increase over existing levels
7. Traffic Noise Impacts	Comparison with FHWA and State noise policies, identification of impacted and non-impacted receptors
8. Consideration of Abatement	NAC, abatement options considered and examples, feasible/reasonable determinations, findings and recommendations, acoustical profiles
9. Construction Noise	Phases, levels, impacts, abatement considerations
10. Public Involvement	Community meetings/input, survey/voting results, abatement commitments, effects of public input
11. Coordination with Local Officials	Related contacts, input, and information provided
12. Noise Report Appendices	This section includes field data sheets, traffic data, FHWA TNM data files, feasible/reasonable worksheets, calibration certificates, etc. Some highway agencies may require submission of some or all of this information digitally to reduce the size of the report.

## **Existing Noise Environment Documentation Example**

Figure \_\_\_\_\_ is a plan map of the study area and shows the location of the noise measurement sites. The microphone was located 5 feet above the ground. Measurement Site Nos. 1, 2, and 4 are along the existing Airport Drive and near the apartment buildings closest to the project roadway. The selected sites are representative of receptors in the project study area and document existing noise levels and traffic conditions at the residential area where the potential for noise impacts due to the project exists. Sites 3 and 5 are located in residential areas near the location of the proposed extension of Airport Drive. This area has the lowest existing noise levels in the project corridor. Sites 6 and 7 are near the other roadways in the study area that carry substantial traffic and connect to the proposed project.

The existing noise measurements occurred during midday hours on June 12 and 13, 1988. The temperature varied around 22 degrees C, and winds were light and variable, having little effect on

December 2011 Original June 2010 and revised December 2010 sound propagation over moderate distances.

Field staff collected noise measurements with an ABC Model 123 portable integrating sound level meter set to collect the A-weighted Leq at a slow response time. During the measurement, field staff noted ambient noise sources and counted local traffic. The duration of each measurement period was between 20 and 35 minutes.

# Future Noise Environment Documentation Example

The noise analysis includes prediction of 2025 noise levels at each receiver for each of the seven alternatives under consideration using the FHWA TNM. This model uses the number and type of vehicles on the planned roadway, their speeds, and the physical characteristics of the road, e.g., curves, hills, depressed, elevated, etc. Preliminary alignment and roadway elevation characteristics were available for use in this noise analysis. The models included existing natural or man-made barriers, but did not assume inclusion of any noise abatement measures. The model uses traffic volumes obtained from the Metropolitan Council Regional Traffic Assignment Model. The noise predictions made in this report are highway related noise predictions for the traffic conditions during the design year. For this analysis, the peak hour volumes and corresponding speeds for trucks and automobiles result in the noisiest conditions. During all other periods, the noise levels will be less than indicated in this report.

# Traffic Noise Impact Documentation Example

The traffic noise analysis for the proposed actions predicts greatest noise impacts to occur at residential sites near the proposed loop location. Table No. 7 shows the result of this analysis. The average increase at the selected sites is +12 dB(A). The largest increases (up to +25 dB(A)) occur at rural residences close to the proposed highway.

For the preferred Alternate 3, 52 single family residences, 12 multiple family residences and 2 places of worship approach or exceed the noise abatement criteria. Fifty-two single family residences, 28 multiple family residences, 2 businesses, and 2 places of worship will experience a substantial increase in existing noise levels.

# **Consideration of Abatement Documentation Example**

The most likely method available to reduce noise levels and alleviate noise impacts from Airport Drive is incorporation of noise abatement measures into the highway design. Since the alignment and grade of Airport Drive are established, noise barriers beside the roadway are the most acceptable means of noise abatement.

... The first proposed barrier location is along Airport Drive at the East Avenue-Fair Oaks apartment complex. The proposed barrier is located 12 feet from the edge of Airport Drive, is about 1,770 feet long, and runs from a point about 150 feet north of the edge of Niners Road at the Airport Drive intersection to about 70 feet north of the northernmost apartment building. A barrier 10 feet above grade level provides 9-11 dB reduction in the noise levels at the nearest building, first floor elevation (5 feet above ground). This reduces the predicted exterior Leq noise levels near these buildings from 73-74 dB to 62-65 dB and achieves the 7 d(BA) reasonableness design goal.

... The cost of noise barriers depends directly on the material used to build it. Depending upon material selection, barrier costs including installation may be as little as \$15 per lineal foot or as great as \$75 per lineal foot. A wooden barriers erected along Airport Drive at the apartments

would cost approximately \$85,000. The cost of the barrier for the three homes is approximately \$35,000.

		v	TURE EXTE	v				<b>A</b> ))	
Noise Receive r Numbe r	ive Use by Distance to Abateme Existing Activity Activity Roadway nt Noise		Measured Existing Noise Level	Future Noise Levels by Project Alternative (Withou and With Abatement) <sup>2</sup>					
						No- Build	2	3	4
1	В	3 MF	300	67	55	63	66/5 8	68/6 0	68/60
2	В	7 SF	170	67	58	58	70/6 0	72/6 1	73/65
3	С	2 B	260	72	54	55	67/6 0	69/6 0	70/63
4	В	11 SF, 7 MF	100	67	56	62	73/6 5	75/6 5	75/69
5	В	16 MF	150	67	52	52	62/5 9	66/6 1	67/64
6	В	14 SF	170	67	52	54	75/6 6	77/6 9	77/71
7	В	12 SF, 1 MF	200	67	53	56	66/6 2	69/6 7	69/66
8	В	2 PW	180	67	53	54	69/6 1	73/6 2	73/69
9	С	3 B	150	72	62	67	69/-	69/-	70/-
10	В	7 SF, 1 MF	230	67	57	61	69/6 6	69/6 4	70/64
	•	rsidence, B-Busi Residence, PW		<sup>2</sup> 66/58: 6 abatemen	66 without a t	abatemo	ent/58	with	1

 Table 9: Example of Abatement Information for an environmental document

# **Reporting Decibel Levels**

Highway agencies may consider reporting noise levels to the whole decibel by either rounding or

#### **FHWA-HEP-10-025**

December 2011

truncating measured or modeled noise levels. Reporting noise levels to the tenth of a decibel may imply a false sense of accuracy and precision. Use caution in presenting material as this approach may result in presenting contradictory information to the public since the TNM reports noise levels to the tenth of a decibel. If a highway agency implements reporting of noise levels to the whole decibel, the highway agency should develop custom output tables from TNM for inclusion in noise analysis reports that round or truncate the results per the highway agency's noise policy.

## **Construction Noise Documentation**

It is difficult to predict levels of construction noise at a particular receiver or group of receivers. Heavy machinery, the major source of noise in construction, is constantly moving in unpredictable patterns. Daily construction normally occurs during daylight hours when people tolerate occasional loud noises. The duration for individual receivers should be short; therefore, there are no anticipated disruptions of normal activities. However, the project plans and specifications include provisions requiring the contractor to make every reasonable effort to minimize construction noise through abatement measures such as work-hour controls and maintenance of muffler systems.

For additional information on construction noise, please refer to the FHWA Construction Noise Handbook (FHWA-HEP-06-015) and the Roadway Construction Noise Model (RCNM). Both are located at <u>http://www.fhwa.dot.gov/environment/noise/cnstr\_ns.htm</u>.

# Coordination with Local Officials

This section documents the coordination process with local officials. The highway agency provides the specific information given to local officials to satisfy 23 CFR 772.17, notably, the best estimate of future noise levels on undeveloped land adjacent to the project within their jurisdiction and noise compatible planning strategies.

# **Appendix C: HIGHWAY TRAFFIC NOISE ABATEMENT MEASURES**

# Abatement Measures in 23 CFR 772

Early in the planning stages of most highway improvements, highway agencies prepare a highway traffic noise study. The purpose of this study is to determine whether the project will result in highway traffic noise impacts. If the predicted highway traffic noise levels cause an impact, the highway traffic noise study must consider highway traffic noise abatement measures to reduce the highway traffic noise levels. If an FHWA approved highway traffic noise abatement measure is determined to be feasible and reasonable, then the highway agency must incorporate the noise abatement measure in the project design. The FHWA approved highway traffic noise abatement measures include creating buffer zones, constructing barriers, installing noise insulation in buildings, and managing traffic. With the exception of noise insulation, the highway agency must maintain the noise abatement measure in perpetuity.

# Noise Barriers

# **Technical Considerations and Barrier Effectiveness**

Noise barriers are the most commonly used form of noise abatement and are the only form of noise abatement required for consideration on Federal or Federal-aid projects in accordance with 772.13(c)(1).

Noise barriers are solid obstructions built between the highway and the receivers along the highway. Effective noise barriers can reduce noise levels by 10 decibels, cutting the loudness of traffic noise in half. Barriers come in the form of:

- 1. Earthen mounds along the road, called earth berms
- 2. High, vertical barriers, called noise barriers or
- 3. A combination of earth berms and noise barriers

Earth berms have a very natural appearance and are usually attractive. However, due to their large footprint, very tall berms require large amounts of land. Noise barriers require less space, but may have height restrictions because of structural requirements and aesthetic considerations. Noise barriers are of wood, stucco, concrete, masonry, metal, and other materials. Some States also include aesthetic requirements for color and texture applications on noise barriers to improve their appearance.

Noise barriers have limitations. For a noise barrier to work, it must be high enough and long enough to block the view of a road. Noise barriers do very little good for homes on a hillside overlooking a road or for buildings, which rise above the barrier. A noise barrier can achieve a 5 dB noise level reduction when it is tall enough to break the line-of-sight from the highway to the receiver and it can achieve an approximate 1 dB additional noise level reduction for each 2 feet of height after it breaks the line of sight (with a maximum theoretical total reduction of 20 dB(A)). To avoid undesirable end effects, a good general rule is that the barrier should extend 4 times as far in each direction as the distance from the receiver to the barrier. Openings in noise barriers for driveway connections or intersecting streets reduce the effectiveness of barriers. In some areas, homes are scattered too far apart to permit construction of noise barriers at a reasonable cost.

Noise barriers can be quite effective in reducing highway traffic noise for receivers within approximately 200 feet of a highway. Table 8 summarizes barrier attenuation.

#### **Table 8: Barrier Attenuation**

Reduction in Sound Level	Reduction in Acoustic Energy	Difficulty To Obtain Reduction
5 dB(A)	70%	Simple
10 dB(A)	90%	Attainable
15 dB(A)	97%	Very Difficult
20 dB(A)	99%	Nearly Impossible

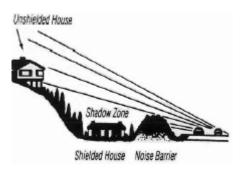
#### Noise Barrier Material Types

There are no Federal requirements or FHWA regulations related to the selection of material types in the construction of highway traffic noise barriers. Individual highway agencies select the material types to use when building their barriers. Highway agencies normally make this selection based on a number of factors such as aesthetics, durability, maintenance, cost, public comments, etc. The FHWA does not specify the type of material to use for noise barrier construction, but the material type chosen must meet State specifications approved by the FHWA. The material chosen should be rigid and of sufficient density (approximately 4 pounds/square foot minimum) to provide a k loss of 20 dB(A) greater than the expected reduction in the noise diffracted over the top of the barrier.

#### Shadow Zone

Noise barriers and earthen berms create a shadow zone. The vertical nature of a noise barrier or earthen berm causes an area of decreased sound energy on the non-highway side due to diffraction, reflection and transmission loss. Receivers that are located in the shadow zone (see Figure 2), will benefit the most from the noise barrier or earth berm.

#### Figure 2: Noise Barrier Shadow Zone



#### Shadow Effect of Noise Barrier

The noise barrier protects the shielded house, but leaves the unshielded house unprotected.

#### **Public Perception**

**FHWA-HEP-10-025** 

Overall, public reaction to noise barriers appears to be positive. There is, however, a wide diversity of

#### December 2011 Original June 2010 and revised December 2010

specific reactions to barriers. Residents adjacent to barriers have stated that conversations in households are easier, sleeping conditions are improved; they have a more relaxing environment, open windows more often, and use yards more in the summer. Other perceived benefits include: increased privacy, cleaner air, improved view and a rural sense, and healthier lawns and shrubs. Negative reactions have included a restriction of view, a feeling of confinement, a loss of air circulation, a loss of sunlight and lighting, and poor maintenance of the barrier. Motorists have sometimes complained of a loss of view or scenic vistas and a feeling of being "walled in" when traveling adjacent to barriers. Residents near a barrier seem to feel that barriers effectively reduce highway traffic noise and that the benefits of barriers outweigh the disadvantages of the barriers.

Commercial property owners may oppose noise barrier construction because the barrier may block the line of site to the property.

Highway agencies should inform all affected residents and property owners that noise barriers do not eliminate highway traffic noise. Some noise will remain, even with the construction of highly effective barriers.

#### **Receiver Locations for Noise Barrier Design**

Highway agencies have options for receiver locations for barrier design:

- 1. At or near a building in residential or commercial areas, and
- 2. At an area between the right-of-way line and a building where frequent human activity occurs.

Either of these locations is acceptable, as long as a highway agency chooses one location and applies it uniformly and consistently in all its analyses It is important to note that using an area at or near the highway right-of-way line as a receiver location for barrier design will produce an inappropriate amount of noise reduction and should, therefore, be avoided.

#### **Design** Considerations

A successful design approach for noise barriers should be multidisciplinary and include architects/planners, landscape architects, roadway engineers, acoustical engineers, and structural engineers. Receiver locations and noise reduction goals influence acoustical considerations and in conjunction with non-acoustical considerations, such as maintenance, safety, aesthetics, physical construction, cost, and community participation, determine various barrier design options.

The designers should consider the psychological effect on the passing motorist; designing barriers within the context of the setting. This means different design considerations for dense, urban settings than for open suburban or rural areas. The design should also avoid monotony for the motorist. At normal roadway speeds, visual perception of noise barriers will tend to be of the overall design of the barrier and its color and surface texture. Due to the scale of barriers, a primary objective is to achieve a visually pleasing design by avoiding a tunnel effect with major variations in material type and surface treatment (texture and color). Some localities may desire installation of special icon panels depicting works of art or perhaps emblems significant to the area. Highway agencies are encouraged to work with local governments to help improve the appearance of noise barriers using context sensitive solutions.

The design approach for noise barriers may vary considerably depending upon roadway design constraints. For example, the design problem both from an acoustic and visual standpoint is substantially different for a straight roadway alignment with narrow right-of-way and little change in vertical grades

December 2011

Original June 2010 and revised December 2010

when compared to a roadway configuration with a wide right-of-way and variations in horizontal and vertical alignments. In the former case, the roadway designer is limited in the options of visual design to minor differences in form, surface treatment, and landscaping. In the latter case, the designer has the opportunity employ a range of design alternatives to develop a visually pleasing and effective barrier.

From both a visual and a safety standpoint, noise barriers should not begin or end abruptly. There are several alternatives to achieve a gradual transition from the ground plane to the desired barrier height. One concept is to begin or terminate the barrier in an earth berm or mound. Other possibilities include adding a slope to the top of the barrier, curving the barrier in a transition form, stepping the barrier down in height, or terminating the barrier in a vegetative planter. The concept of terminating the barrier in a vegetative planter to continued vegetative growth.

#### Visual Impact

A major consideration in the design of a noise barrier is the visual impact on the adjoining land use. An important concern is the scale relationship between the barrier and activities along the roadway right-ofway. A tall barrier near a low-scale single-family detached residential area could have a severe adverse visual effect. In addition, a tall barrier placed close to residences could create detrimental shadows. One solution to the potential problem of scale relationship is to provide staggered horizontal elements to a noise barrier to reduce the visual impact through introduction of landscaping in the foreground. This can also allow for additional sunlight and air movement in the residential area. In general, it is desirable to locate a noise barrier approximately four times its height from residences and to provide landscaping near the barrier to avoid visual dominance.

Carefully consider the visual character of noise barriers in relationship to the environment. The barriers should reflect the character of their surroundings as much as possible. Where strong architectural elements of adjoining activities occur in close proximity to barrier locations, consider the relationship of material, surface texture, and color in the barrier design. In other areas, particularly those near roadway structures or other transportation elements, it may be desirable that proposed noise barriers have a strong visual relationship, either physically or by design concept, to the roadway elements.

Preserve aesthetic views and scenic vistas to the extent possible. However, the highway agency cannot reject feasible and reasonable noise barrier based on visual impacts without justification. Local governments cannot arbitrarily veto and/or restrict the length or height of an abatement measure determined feasible and reasonable based on visual quality concerns. In this case, the FHWA will not authorize the Federal-aid project unless the recommended noise abatement is included in the project design, plans and specifications.

In general, a successful design approach for noise barriers is to utilize a consistent color and surface treatment, with landscaping elements used to soften foreground views of the barrier. It is usually desirable to avoid excessive detail, which tends to increase the visual dominance of the barrier and may provide a distraction for motorists.

#### Graffiti

Graffiti on noise barriers can be a potential problem. A possible solution to this problem is applying an anti-graffiti coating or using materials. Landscaping and plantings near barriers can discourage graffiti as well as to add visual quality.

#### Reflection of Noise from a Noise Barrier

Construction of a noise barrier on the opposite side of the highway from a receiver will not result in a substantial increase in highway traffic noise levels. If the direct noise levels and the reflected noise levels are not abated by natural or artificial terrain features, the noise increase is theoretically limited to 3 dB(A), due to a doubling of energy from the noise source. In practice, however, not all of the acoustical energy reflects back to the receiver. Some of the energy is diffracted over the barrier, some is reflected to points other than the receiver, some is scattered by ground coverings (e.g., grass and shrubs), and some is blocked by the vehicles on the highway. Additionally, some of the reflected energy to the receiver is lost due to the longer path that it must travel. Attempts to conclusively measure this reflective increase have rarely show an increase of greater than 1-2 dB(A), an increase that is not perceptible to the average human ear.

Multiple reflections of noise between two parallel plane surfaces, such as noise barriers or retaining walls on both sides of a highway, can theoretically reduce the effectiveness of individual barriers and contribute to overall noise levels. However, studies of the issue have not indicated problems associated with this type of reflective noise. Any measured increases in noise levels have been less than can be perceived by normal human hearing. Studies have suggested that to avoid a reduction in the performance of parallel reflective noise barriers, the width to height ratio of the roadway section to the barriers should be at least 10:1. The width is the distance between the barriers, and the height is the average height of the barriers above the roadway. This means that two parallel barriers 10 feet tall should be at least 100 feet apart.

Highway agencies must include provisions in their noise policy for use of absorptive treatment on roadside structures. This includes noise barriers, retaining walls, bridges and any other structure the highway agency may consider for application of a sound absorptive material.

#### Noise Barrier Structural and Safety Design Criteria

To provide standard structural design criteria for the preparation of noise barrier plans and specifications, the American Association of State Highway and Transportation Officials (AASHTO) Subcommittee on Bridges and Structures developed "Guide Specifications for Structural Design of Sound Barriers," which was published in 1989 and amended in 1992 and 2002. These specifications allow for more consistency and less conservatism in barrier design. Highway agencies are encouraged to apply realistic noise barrier structural design practices and to avoid overly conservative design procedures, especially those related to wind load criteria.

AASHTO has also published a "Guide on Evaluation and Abatement of Traffic Noise: 1993 (code GTN-3)." This report contains a good discussion of the problem of highway traffic noise and ways to address the problem in the United States. It presents a discussion very similar to that found in FHWA literature. Copies of the report are available from on the AASHTO homepage: <a href="http://www.aashto.org/aashto/organization.nsf/homepage/overview">http://www.aashto.org/aashto/organization.nsf/homepage/overview</a>.

There are several safety considerations to keep in mind when designing a noise barrier. The designer must consider the effect on site distance for drivers. There AASHTO Green Book provides design requirements for Stopping Sight Distance (SSD) Decision Sight Distance (DSD), and the Horizontal Sightline Offset (HSO).

Designers must also consider the safety of the traveling public and those on adjacent properties when considering possible vehicle impacts with noise barriers. Several States use specially designed noise barriers on bridges to guard against dislodging of the barrier onto roads below the bridge. Another factor to consider is the presence of a noise barrier within the clear zone and the need for safety barriers in these circumstances.

# Traffic Management

Controlling traffic can sometimes reduce highway traffic noise problems. Possible ways to achieve this are:

- 1. Prohibiting trucks from certain streets and roads,
- 2. Permitting trucks to use certain streets and roads only during daylight hours,
- 3. Timing traffic lights to achieve smooth traffic flow and to eliminate the need for frequent acceleration and deceleration,
- 4. Reducing speed limits reduces highway traffic noise levels; however, an approximate reduction of 20 mph is necessary for a readily perceptible decrease in noise levels.

# Alteration of Horizontal and Vertical Alignments

A change in the horizontal or vertical alignment of the highway may reduce noise levels at noise sensitive receivers. Suppressing the highway's vertical alignment to create a natural berm between the highway and receivers or shifting the highway's horizontal alignment away from noise sensitive receivers and closer to less sensitive receivers are two methods to accomplish this measure. Usually, this approach is limited to use on projects on new alignment as a means of avoiding impacts rather than as an abatement measure. It is may be very expensive to alter the alignment of a highway to reduce noise levels.

# Acquisition of Property Rights for Noise Barrier or Buffer Zones

The highway agency may acquire property rights to allow for the construction of a noise barrier. Include the cost of property purchased by the highway agency in the barrier's reasonableness determination. Buffer zones can only be used in Type I projects. The potential use of buffer zones applies to predominantly unimproved property; not to purchase homes or developed property to create a noise buffer zone. Highway agencies may purchase unimproved property to preclude future highway traffic noise impacts.

Buffer zones are undeveloped, open spaces that border a highway (as defined by this policy). Buffer zones occur when a highway agency purchases land or development rights, in addition to the normal right-of-way, to prohibit construction of future dwellings close to the highway. This prevents the possibility of exposing new dwellings to an excessive noise level from nearby highway traffic. An additional benefit of buffer zones is that they often improve the roadside appearance. However, because of the tremendous amount of needed land and because in many cases dwellings already border existing roads, creating buffer zones is often not possible. The intention of this provision is for purchase of

December 2011

Original June 2010 and revised December 2010

currently undeveloped land. The highway agency should not consider purchase of developed land to create buffer zones.

The purchase of a noise easement is not eligible for Federal-aid participation.

# Noise Insulation

Highway agencies may only consider noise insulation for public use or nonprofit institutional structures, e.g., places of worship, schools, hospitals, libraries, etc. "Public use or nonprofit institutional structures" means the facility is open for public use, owned by the public or that a nonprofit organization owns the facility.

Insulating buildings can greatly reduce highway traffic noise. Sometimes this involves installation of sound absorbing material in the walls of a new building during construction. However, insulation can be costly because air conditioning is usually necessary once the windows are sealed. In some parts of the country, highway agencies do not have the authority to insulate buildings; thus, in those States, insulation cannot be included as part of a highway project. Noise insulation is normally limited to public use structures such as places of worship, schools and hospitals.

The highway agency should consider entering into a legal agreement with the owners of a building that will receive noise insulation specifying the noise insulation requirements, such as the sound transmission class (STC) of windows and doors used for noise insulation, and ensuring the owners understand that they bear all post installation expenses such as utilities and maintenance. The State noise policy should also cover these issues.


# Visual Screening

### Vegetation

Vegetation, if it is high enough, wide enough, and dense enough and opaque may reduce highway traffic noise. A 200-foot width of dense vegetation can reduce noise by 10 decibels. It is usually impossible, however, to plant enough vegetation along a road to achieve such reductions. See Figure 3.

Roadside vegetation may create a psychological effect, if not an actual lessening of highway traffic noise levels. Since a substantial noise reduction does not occur until vegetation matures, the FHWA does not consider the planting of vegetation to be a highway traffic noise abatement measure. The <u>planting</u> of trees and shrubs provides psychological benefits and by <u>providing visual screening</u>, privacy, or aesthetic treatment, but not highway traffic noise abatement.

#### Figure 3: Vegetation



No Noise Reduction (Psychological)

**FHWA-HEP-10-025** 

December 2011 Original June 2010 and revised December 2010 Vegetation and Noise Reduction

# **Privacy Fencing**

Privacy fencing provides a visual screen between the source and receptor, but is unlikely to provide a discernible reduction in noise levels. Like vegetation, this screening may provide psychological relief, but not highway traffic noise abatement.

## Flexibility in Decision Making

The basis for the Federal-aid highway program is a strong State-Federal partnership. At the core of that partnership is a philosophy of trust and flexibility, and a belief that the States are in the best position to make investment decisions on the needs and priorities of their citizens. The FHWA highway traffic noise regulations give highway agencies flexibility to determine the feasibility and reasonableness of highway traffic noise abatement; balancing the benefits of highway traffic noise abatement against the overall adverse social, economic and environmental effects and costs of the highway traffic noise abatement measures. The highway agency must base its determination on the interest of the overall public good, keeping in mind all the elements of the highway program (need, funding, environmental impacts, public involvement, etc.).

# Appendix D: Feasibility and Reasonableness Worksheet Example HIGHWAY TRAFFIC NOISE ABATEMENT FOR PROJECT:

Highway Traffic Noise Abatement Measure:

Feasi	bility				
Is the	proposed noise abatement r	Illy feasible?	Yes	No	
Reas	onableness				
Reaso	nableness Factors	Y	es		No
		High	Low	High	Low
Requi	red*				
1	Viewpoints of property owners and residents				
2	Cost effectiveness				
3	Measure achieves noise reduction design goal				
Optio	nal**				
4	Date of development				
5	Duration of exposure				
6	Change in noise level between existing and future build condition				
7	Percentage of mixed zoning				
8	Use of noise compatible planning concepts by local officials				

\* 23 CFR 772.13(d)(2)(iv) requires that the abatement measure must collectively be achieve each of these criteria to be reasonable.

\*\* 23 CFR 772.13(d)(2)(v) allows consideration of these optional abatement measures, which cannot singly eliminate an abatement measure that meets the requirements of 1-3 above.

## **Reasons for Decision:**

Provide reasons for the decision here.

#### **Summary:**

One of the most difficult parts of traffic noise analysis is determining the reasonableness and feasibility of abatement. This discussion has addressed the details of determining the reasonableness and feasibility of noise abatement.

Good program management supports the need for highway traffic noise abatement decision-making policies. Abatement decision-making must not be arbitrary and capricious. The reasoning for decisions should be available and supportable. Objective, quantifiable decision making criteria can aid in promoting better public understanding and acceptance of decisions.

Inclusion of a wide range of reasonableness criteria provides greater flexibility in abatement decisionmaking. Such flexibility is essential to allow for consideration of special circumstances in individual cases. Highway agencies should not rigidly apply their policies.

# **Appendix E: Type II Program Examples**

Below are several examples of Type II programs in three States and a comprehensive review of Type II programs prepared for Texas DOT. Several other States have Type II programs that may provide examples of priority ranking systems. Those below provide a sampling of different approaches to developing a priority system.

# Massachusetts

Performed a statewide noise study and identified locations where noise levels exceed 78 dBA in the loudest hour. These fifty-three locations make up the Type II priority list. For more information, go to <a href="http://www.mhd.state.ma.us/default.asp?pgid=content/barriers01&sid=about">http://www.mhd.state.ma.us/default.asp?pgid=content/barriers01&sid=about</a>.

# Ohio

Uses a calculation called the Noise Abatement Priority Index (NAPI) to rank neighborhoods where 90% of development predates the adjacent highway. The index scores various factors such as highway volume, age of the development, and housing density within 400' of the highway and ranks the neighborhoods statewide. For additional information, please refer to ODOT's *Standard Procedure for Analysis and Abatement of Highway Traffic Noise* (February 2010).

# Tennessee

Performed a statewide evaluation to identify locations eligible for consideration as Type II projects and identified 21 locations for the Type II project list. For more information, see <a href="http://www.adc40.org/presentations/summer2005/05\_Bowlby%20TRB%202005%20TDOT%20Type%20II%20Program.pdf">http://www.adc40.org/presentations/summer2005/05\_Bowlby%20TRB%202005%20TDOT%20Type%20II%20Program.pdf</a>.

# Texas

The Texas Department of Transportation offers a comprehensive review of Type II programs in the *Study of Statewide Type II Noise Abatement Program for the Texas Department of Transportation (February 2000).* This document evaluates the Type II programs implemented by other State highway agencies and provides a good overview into the decision-making processes involved in establishing a Type II program. This document is available at:

http://www.utexas.edu/research/ctr/pdf\_reports/1754\_1.pdf.

# **Appendix F: Determining the Reasonable Cost of Abatement**

23 CFR 772.13(d)(2)(ii) requires highway agencies to determine the basis for the reasonable cost of abatement on actual construction costs. One way to determine the reasonable cost of abatement to evaluate the actual unit costs of recently constructed noise barriers in the State and identifying a range of unit costs. This information, coupled with data on the range of costs per residence of constructed noise barriers or in some cases, the square footage of noise barrier per residence will help guide the highway agency to develop the cost reasonableness criteria for the State. The regulation requires reevaluation of the cost reasonableness criteria at a minimum of every five years. States may choose to incorporate an inflation adjustment based on historical or projected trends. One benefit of using the maximum square feet per benefited residence approach is that this value remains constant. Actual costs may increase, but the highway agency guards against stepping away from perceived commitments to provide noise abatement due to escalating costs.

It may be difficult to get a grasp of the actual constructed cost of noise abatement. There are costs associated with a project that a line item in project bid tabulations does not capture. Each highway agency should determine what expenses to include in noise abatement cost valuations. It is valid to simply look at the bid cost of post and panels, but it is equally valid to include other items directly related to providing noise abatement such as design, purchase of right-of-way, maintenance of traffic, deployment costs, clearing and grubbing, grading, reseeding and mulching, cost of safety barriers and any other project costs related to the constructed noise abatement measure. The examples below do not provide all possible cost categories for States to consider, but are illustrative of possible items to include in the cost estimate.

Standalone noise abatement projects, such as Type II projects, can help identify the full unit cost of noise abatement. In a Type II project, the entire project is usually about construction of noise abatement, usually in the form of a noise barrier. The project includes all the associated costs of design and construction, making it pretty easy to divide the total project cost by the square footage of constructed noise barrier to find the unit cost of the project.

The following tables follow an option for project cost projections. Determining project construction cost is the starting point to identifying future costs. Users could also apply these tables at the program level or for future projects help get a better idea of whether a project that is cost reasonable today, will remain cost reasonable years from now given the projection of cost increases predicted to occur between design and construction.

Highway agencies may identify a typical unit cost for noise abatement and identify other features that are project specific. For example, several items shown in the tables below, such as foundations, clearing and grubbing, reseeding, drilled shafts, grading and the barriers, are typical for most projects. Other expenditures, such as purchase of right-of-way, installation of safety barriers and utility relocations are specific to some projects. The noise barrier input function in the TNM provides users with the ability to establish a cost per square foot of wall area, which could include all the typical costs, plus an additional value based on the length of the barrier, which could include atypical costs. This approach avoids assuming the worst case scenario for all projects, but allows highway agencies to account for additional expenses that occur with some projects.

NOTE: The values in the table are illustrative and do not necessarily reflect actual costs.

Noise Barrier Construction Project

Table C1 Summary of Base Cost (\$)

				Number	
			Unit Cost	of	Total Cost
	Item	unit	(\$)	Units	(\$)
1.6	Right of Way	acre	10,000.0	1.1	11,478.4
1.7	Clearing and Grubbing	sf	3.50	50,000.0	175,000.0
1.8	Road and Access	cf	5.00	5,000.0	25,000.0
1.9	Grading	cf	5.00	8,000.0	40,000.0
1.10	Noise Barrier	sf	7.31	55,860.0	408,108.0
1.11	Foundations	unit	1,760.0	250.0	440,000.0
1.12	Seeding and Mulching	sf	0.11	100,000.0	11,000.0
1.13	Landscaping	lump sum			84,173.6
1.14	Drilled Shafts	unit	100.00	250.0	25,000.0
1.15	Total				1,219,760.0
			#		
1.16	Wall Area (sf)	55,860	Residences	112	
1.17	Barrier Length (ft)	5,000			
1.18	Average Height	11.17			
			Max		
1.19	Average sf Barrier Cost	7.31	Cost/Res	35,000.0	

Input Values

This table shows the summary of base costs for a noise barrier project without consideration for physical or financial contingencies. The project includes program elements for a standalone noise barrier project.

# Noise Barrier Construction Project - Detailed Program Table C1.1

Program Item Cost Calculations (\$)

			Unit Cost	Number of	Total Cost
	Item	Unit	(\$)	Units	(\$)
1.1	Right of Way				
1.1a	Purchase Strip right-of-way	sf		50,000.0	
	Total	acre	10,000.0	1.1	11,478.4
1.2	Clearing and Grubbing				
1.2a	Cut existing vegetation	sf	1.50		75,000.0
1.2b	Remove existing vegetation	sf	1.00		50,000.0
1.2c	Smooth disturbed soil	sf	1.00		50,000.0
	Total	sf	3.5	50,000.0	175,000.0
1.3	Road and Access	cf			
1.3a	Grade access road	cf	5.0	5,000.0	25,000.0
	Total		5.0	5,000.0	25,000.0
1.4	Grading				
1.4a	Cut	cf	5.00	3,000.0	15,000.0
1.4b	Fill	cf	5.00	5,000.0	25,000.0
	Total	cf	5.00	8,000.0	40,000.0
1.5	Noise Barrier <10'	sf	7.25	5,400.0	39,150.0
1.6	Noise Barrier 10-16'	sf	7.30	38,460.0	280,758.0
1.7	Noise Barrier > 16'	sf	7.35	12,000.0	88,200.0
	Total		7.31	55,860.0	408,108.0
1.8	Foundations (see table below)				
1.8a	Structural Steel	lf	3.50	100,000.0	350,000.0
1.8b	Concrete	су	100.00	650.0	65,000.0
1.8c	Soil Borings	unit	25.00	1,000.0	25,000.0
	Total	unit	1,760.00	250.0	440,000.0
1.9	Seeding and Mulching				
1.9a	Type 4a grass seed mixture	sf	0.15	50,000.0	7,500.0
	Straw mulch	sf	0.07	50,000.0	3,500.0
	Total		0.11	100,000.0	11,000.00
1.10	Landscaping	sf			
1.10a	4" Deciduous trees	unit	175.00	225.0	39,375.0
1.10b	5' Conifers	unit	100.00	175.0	17,500.0
1.10c	#2 Deciduous shrubs	unit	350.00	18.8	6,562.5
1.10d	Daylilies	unit	1,275.00	10.0	12,750.0
1.10e	Landscape mulch (see table below)	су	5.75	1,388.9	7,986.1
	Total				84,173.6
1.11	Drilled Shafts Equipment Rental	unit	100.00	250.0	25,000.0
	Total	unit	100.00	250.0	25,000.0

## FHWA-HEP-10-025

#### December 2011

Table C1.1.1					
Right-of-way required					
Length of Barrier	5,000				
Width needed for construction	10				
Total Area Required	50000				
Table C1.1.2					_
Foundation Table		# Units/Found	ation		
	Unit	(10' depth typi	cal)		
Structural Steel	lf	400			
concrete	су	2.6			
Table C1.1.3					
Mulch Table					
					Volume
		Depth in feet	Area in sf	area in sy	су
Landscape Mulch	су	0.25	50000	5,555.56	1,388.89

Tables C1.1 – C1.1.3 provide the input values for the cost of the project program elements. The gray boxes are input values for the number of units needed and the unit cost.

#### Table Derivation of Total Cost in Constant Prices (\$)

C2

		Base Cost	Physical Continge	ncies	Design		Supervis	ion	Total Cost
	Item	(\$)	Percent	(\$)	Percent	(\$)	Percent	(\$)	(\$)
2.5	Right of Way Clearing and	11,478.4	5%	573.9	7%	843.7	3%	361.6	13257.6
2.6	Grubbing Road and	175,000.0	5%	8,750.0	7%	12862.5	3%	5512.5	202125.0
2.7	Access	25,000.0	5%	1,250.0	7%	1837.5	3%	787.5	28875.0
2.8	Grading Noise	40,000.0	5%	2,000.0	7%	2940.0	3%	1260.0	46200.0
2.9	Barrier	408,108.0	5%	20,405.4	7%	29995.9	3%	12855.4	471364.7
2.12	Foundations Seeding and	440,000.0	5%	22,000.0	7%	32340.0	3%	13860.0	508200.0
2.13	Mulching Landscapin	11,000.0	5%	550.0	7%	808.5	3%	346.5	12705.0
2.14	g Drilled	84,173.6	5%	4,208.7	7%	6186.8	3%	2651.5	97220.5
2.15	Shafts	25,000.0	5%	1,250.0	7%	1837.5	3%	787.5	28875.0
2.16	Total	1,219,760.0		60,414.1		88,808.7		38,060.9	1,395,565.3

#### **FHWA-HEP-10-025**

#### December 2011

Input Values

Table C2 gives the opportunity to capture some costs that are not captured in the previous tables. Physical contingencies represent an extra amount to account for changes in project quantities or other added expenses directly related to changes in a particular program element.

C3	Distribution of Cost (Percent of Work Completed)							
	Item	2005	2006	2007	2008	2009	2010	Total
3.6	Design	0%	50%	50%	0%	0%	0%	100%
3.7	Supervision	0%	0%	10%	40%	40%	10%	100%
3.8	Right of Way	25%	50%	25%	0%	0%	0%	100%
3.9	Clearing and Grubbing	0%	0%	100%	0%	0%	0%	100%
3.10	Road and Access	0%	0%	100%	0%	0%	0%	100%
3.11	Grading	0%	0%	50%	50%	0%	0%	100%
3.12	Noise Barrier	0%	0%	0%	25%	50%	25%	100%
3.15	Foundations	0%	0%	0%	50%	50%	0%	100%
3.16	Seeding and Mulching	0%	0%	0%	0%	0%	100%	100%
3.17	Landscaping	0%	0%	0%	0%	0%	100%	100%
3.18	Drilled Shafts	0%	0%	0%	50%	50%	0%	100%
3.19	Total							0%

Table

Input Values

Table C3 provides the opportunity to identify the distribution of cost based on the percentage of work completed in each year of the project. This information is not necessary for all projects, or likely, the information is not known during project planning. The information in this table feeds into some of the following tables.

Table	Distribution of Cost, In Constant
C4	Prices (\$)

C4	Prices

	Item	2005	2006	2007	2008	2009	2010	Total	
4.6	Design	0.0	44,404.3	44,404.3	0.0	0.0	0.0	88,808.70	
4.7	Supervision	0.0	0.0	3,806.1	15,224.3	15,224.3	3,806.1	38,060.87	
	Right of								
4.8	Way	3,013.1	6,026.2	3,013.1	0.0	0.0	0.0	12,052.34	
	Clearing and								
4.9	Grubbing	0.0	0.0	183,750.0	0.0	0.0	0.0	183,750.00	
	Road and			~ ~ ~ ~ ~ ~					
4.10	Access	0.0	0.0	26,250.0	0.0	0.0	0.0	26,250.00	
4.11	Grading	0.0	0.0	21,000.0	21,000.0	0.0	0.0	42,000.00	
	Noise								
4.12	Barrier	0.0	0.0	0.0	107,128.4	214,256.7	107,128.4	428,513.40	
4.15	Foundations	0.0	0.0	0.0	231,000.0	231,000.0	0.0	462,000.00	
	Seeding and								
4.16	Mulching	0.0	0.0	0.0	0.0	0.0	11,550.0	11,550.00	
4.17	Landscaping	0.0	0.0	0.0	0.0	0.0	88,382.3	88,382.29	
	Drilled								
4.18	Shafts	0.0	0.0	0.0	13,125.0	13,125.0	0.0	26,250.00	
4.19	Total	3,013.1	50,430.5	282,223.5	387,477.7	473,606.0	210,866.7	1,407,617.60	

Input Values

**FHWA-HEP-10-025** 

#### December 2011

Table C4 give the distribution of cost in constant prices across the life of the project.

Item	2005	2006	2007	2008	2009	2010	Total
Inflation Rate		4.0%	4.0%	4.0%	4.0%	4.0%	
Price Index	1.000	1.040	1.082	1.125	1.170	1.217	
Design	0.0	46,180.5	48,027.7	0.0	0.0	0.0	94,208.27
Supervision	0.0	0.0	4,116.7	17,125.3	17,810.3	4,630.7	43,683.01
Right of Way	3,013.1	6,267.2	3,259.0	0.0	0.0	0.0	12,539.26
Clearing and Grubbing	0.0	0.0	198,744.0	0.0	0.0	0.0	198,744.00
Road and Access	0.0	0.0	28,392.0	0.0	0.0	0.0	28,392.00
Grading	0.0	0.0	22,713.6	23,622.1	0.0	0.0	46,335.74
Noise Barrier	0.0	0.0	0.0	120,504.8	250,650.0	130,338.0	501,492.88
Foundations	0.0	0.0	0.0	259,843.6	270,237.3	0.0	530,080.91
Seeding and Mulching	0.0	0.0	0.0	0.0	0.0	14,052.3	14,052.34
Landscaping	0.0	0.0	0.0	0.0	0.0	107,530.6	107,530.57
Drilled Shafts	0.0	0.0	0.0	14,763.8	15,354.4	0.0	30,118.23
Total	3,013.1	52,447.7	305,253.0	435,859.7	554,052.1	256,551.6	1,607,177.21

# Table C5 Distribution of Cost, In Current Prices (\$)

#### Input Values

Table C5 provides the opportunity to account for inflation across the life of the project. This information carries into Table C6 as the project financial contingencies.

C6	Cost Summary (\$)					
			Physical	Financial	Total Cost	% of
	Summary	Base Cost	Contingency	Contingency	Current \$	Total
6.5	Design	88,808.7		5,399.6	94,208.27	5.9%
6.6	Supervision	38,060.9		5,622.1	43,683.01	2.7%
6.7	Right of Way	11,478.4	573.9	486.9	12,539.3	0.8%
6.8	Clearing and Grubbing	175,000.0	8,750.0	14,994.0	198,744.00	12.4%
6.9	Road and Access	25,000.0	1,250.0	2,142.0	28,392.00	1.8%
6.1	Grading	40,000.0	2,000.0	4,335.7	46,335.74	2.9%
6.11	Noise Barrier	408,108.0	20,405.4	72,979.5	501,492.88	31.2%
6.14	Foundations	440,000.0	22,000.0	68,080.9	530,080.91	33.0%
6.15	Seeding and Mulching	11,000.0	550.0	2,502.3	14,052.34	0.9%
6.16	Landscaping	84,173.6	4,208.7	19,148.3	107,530.57	6.7%
6.17	Drilled Shafts	25,000.0	1,250.0	3,868.2	30,118.23	1.9%
6.18	Total	1,346,629.6	60,988.0	199,559.6	1,607,177.21	100.0%
6.19	Cost Distribution					
6.20	as % of base cost	100.0%	4.5%	14.8%	119.3%	
6.21	as % of total cost	83.8%	3.8%	12.4%	100.0%	
6.22						
6.23	Cost Indicators	Cost				
6.24	Base Cost					
6.25	Construction	873,108.00				
6.26	Site Preparation	240,000.00				
	Landscaping/Site					
6.27	Finishing	95,173.61				
6.28	Right of Way	11,478.42				
6.29	Total Base Cost	1,219,760.03				
6.30	Design + Supervision	126,869.57				
6.31	Phys Contingencies	60,988.00				
6.32	Financial Contingencies	199,559.61				
6.33	Total Current Cost	1,607,177.21				
0.04	Barrier Square					
6.34	Footage Avg cost/sf of noise	55,860.00				
6.35	barrier (\$)	28.77				
6.36	Cost per Residence	14,349.80				
6.37	Cost Reasonable ?	Yes				
0.07		100				

Input Values

Table C6 provides a summary of total project costs and an outcome of the projects cost reasonableness based on projected costs.

**FHWA-HEP-10-025** 

Table

# **Appendix G: Highway Traffic-Induced Vibration**

There are no Federal requirements directed specifically to highway traffic induced vibration. All studies the highway agencies have done to assess the impact of operational traffic induced vibrations have shown that both measured and predicted vibration levels are less than any known criteria for structural damage to buildings. In fact, normal living activities (e.g., closing doors, walking across floors, operating appliances) within a building have been shown to create greater levels of vibration than highway traffic. Address vibration concerns on a case-by-case basis as deemed appropriate in the noise analysis or in a standalone vibration analysis report.