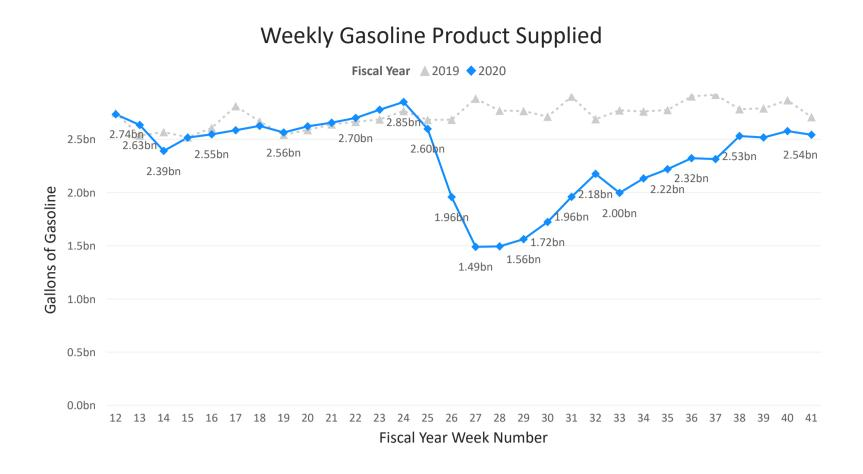


Special Issue

Weekly Motor Fuel Report

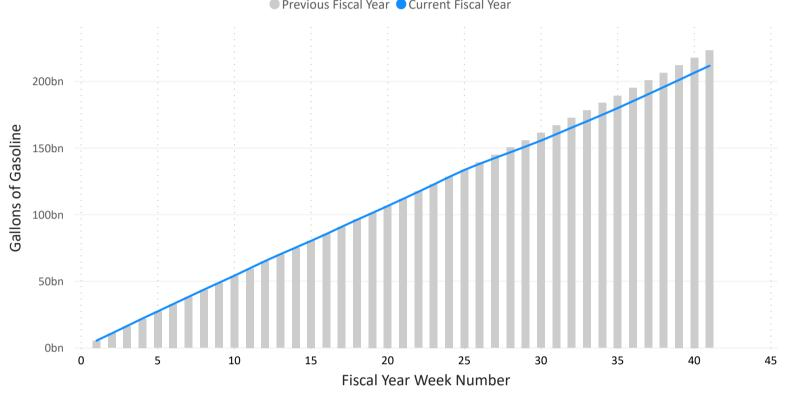
Office of Highway Policy Information Gasoline Product Supplied for Fiscal Year Week No. 41 Data complete through 7/10/2020 Excludes Diesel and Alternative Fuels

Gasoline product supplied totaled 2.54 billion gallons in week 41. This is a decrease of -1.35% from the previous week.



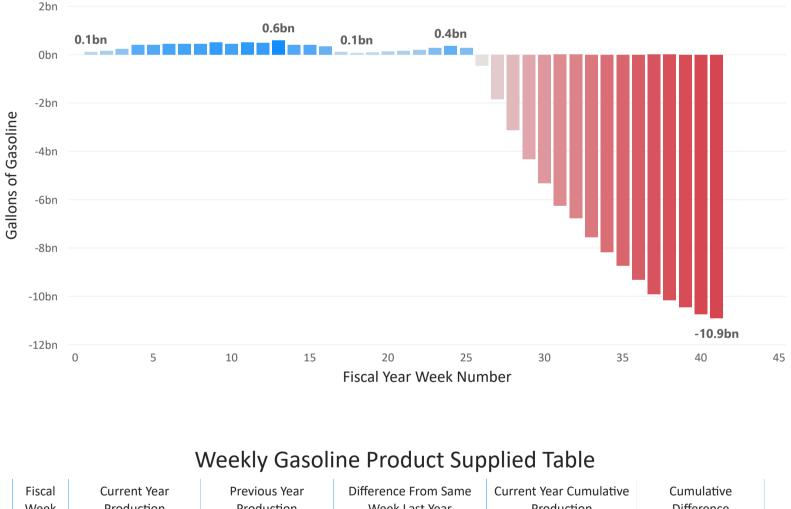
Gasoline product supplied compared to the same week last year decreased by -6.14%.

Weekly Cumulative Gallons of Gasoline Product Supplied



By this week in 2020, 10.9 billion less gallons of gasoline have been supplied than by the same week in 2019.

Cumulative Difference in Gallons of Gasoline Product Supplied in the US by Week (2020 - 2019)



Week	Production	Production	Week Last Year	Production	Difference
41	2,542,512,000	2,708,916,000	-166,404,000	100,413,936,000	-10,898,580,000
40	2,577,204,000	2,867,676,000	-290,472,000	97,871,424,000	-10,732,176,000
39	2,516,934,000	2,790,648,000	-273,714,000	95,294,220,000	-10,441,704,000
38	2,530,752,000	2,783,004,000	-252,252,000	92,777,286,000	-10,167,990,000
37	2,313,780,000	2,918,832,000	-605,052,000	90,246,534,000	-9,915,738,000
36	2,322,600,000	2,903,838,000	-581,238,000	87,932,754,000	-9,310,686,000
35	2,219,406,000	2,775,654,000	-556,248,000	85,610,154,000	-8,729,448,000
34	2,132,382,000	2,761,836,000	-629,454,000	83,390,748,000	-8,173,200,000
33	1,996,260,000	2,772,126,000	-775,866,000	81,258,366,000	-7,543,746,000
32	2,175,012,000	2,689,512,000	-514,500,000	79,262,106,000	-6,767,880,000
31	1,959,216,000	2,902,074,000	-942,858,000	77,087,094,000	-6,253,380,000
30	1,722,840,000	2,713,032,000	-990,192,000	75,127,878,000	-5,310,522,000
29	1,561,434,000	2,766,246,000	-1,204,812,000	73,405,038,000	-4,320,330,000
28	1,493,814,000	2,769,480,000	-1,275,666,000	71,843,604,000	-3,115,518,000
27	1,489,110,000	2,882,964,000	-1,393,854,000	70,349,790,000	-1,839,852,000
26	1,957,746,000	2,684,514,000	-726,768,000	68,860,680,000	-445,998,000
25	2,598,078,000	2,682,456,000	-84,378,000	66,902,934,000	280,770,000
24	2,850,624,000	2,766,246,000	84,378,000	64,304,856,000	365,148,000
23	2,778,006,000	2,687,160,000	90,846,000	61,454,232,000	280,770,000
22	2,700,684,000	2,664,228,000	36,456,000	58,676,226,000	189,924,000
21	2,656,290,000	2,640,414,000	15,876,000	55,975,542,000	153,468,000
20	2,621,892,000	2,587,200,000	34,692,000	53,319,252,000	137,592,000
19	2,564,268,000	2,542,512,000	21,756,000	50,697,360,000	102,900,000
18	2,626,302,000	2,667,462,000	-41,160,000	48,133,092,000	81,144,000
17	2,585,142,000	2,811,816,000	-226,674,000	45,506,790,000	122,304,000
16	2,546,628,000	2,607,192,000	-60,564,000	42,921,648,000	348,978,000
15	2,516,052,000	2,518,110,000	-2,058,000	40,375,020,000	409,542,000
14	2,391,102,000	2,568,090,000	-176,988,000	37,858,968,000	411,600,000
13	2,634,534,000	2,535,162,000	99,372,000	35,467,866,000	588,588,00
12	2,735,082,000	2,748,312,000	-13,230,000	32,833,332,000	489,216,000
11	2,766,834,000	2,717,442,000	49,392,000	30,098,250,000	502,446,000
Total	100,413,936,000	111,312,516,000	-10,898,580,000	100,413,936,000	-10,898,580,000

Source: Derived from U.S. Product Supplied of Finished Motor Gasoline, Weekly, U.S. Energy Information Administration, published 7/15/2020

Please direct questions to: <u>PolicyInfoFeedback@dot.gov</u>