FINAL REPORT

Implementation of the 2013 AASHTO Manual for Bridge Element Inspection



Contract No. BDV30-977-07

John O. Sobanjo Florida State University Department of Civil and Environmental Engineering 2525 Pottsdamer St. Tallahassee, FL 32310

> Paul D. Thompson Consultant 17035 NE 28th Place, Bellevue, WA 98008

> > **Prepared for:**

State Maintenance Office Florida Department of Transportation Tallahassee, FL 32309

July 2016

DISCLAIMER

The opinions, findings, and conclusions expressed in this publication are those of the authors and not necessarily those of the Florida Department of Transportation (FDOT), the U.S. Department of Transportation (USDOT), or Federal Highway Administration (FHWA).

SI* (MODERN METRIC) CONVERSION FACTORS

APPROXIMATE CONVERSIONS TO SI UNITS

SYMBOL	WHEN YOU KNOW	MULTIPLY BY	TO FIND	SYMBOL
LENGTH				
in	inches	25.4	millimeters	mm
ft	feet	0.305	meters	m
yd	yards	0.914	meters	m
mi	miles	1.61	kilometers	km

SYMBOL	WHEN YOU KNOW	MULTIPLY BY	TO FIND	SYMBOL	
	AREA				
in ²	Square inches	645.2	square millimeters	mm ²	
ft ²	Square feet	0.093	square meters	m ²	
yd²	square yard	0.836	square meters	m ²	
ac	acres	0.405	hectares	ha	
mi ²	square miles	2.59	square kilometers	km ²	

SYMBOL	WHEN YOU KNOW	MULTIPLY BY	TO FIND	SYMBOL
VOLUME				
fl oz	fluid ounces	29.57	milliliters	mL
gal	gallons	3.785	liters	L
ft ³	cubic feet	0.028	cubic meters	m ³
yd ³	cubic yards	0.765	cubic meters	m ³
NOTE: volume	NOTE: volumes greater than 1000 L shall be shown in m ³			

INOTE: volumes greater than 1000 L shall be shown in m

SYMBOL	WHEN YOU KNOW	MULTIPLY BY	TO FIND	SYMBOL	
	MASS				
oz	ounces	28.35	grams	g	
lb	pounds	0.454	kilograms	kg	
Т	short tons (2000 lb)	0.907	megagrams (or "metric ton")	Mg (or "t")	

SYMBOL	WHEN YOU KNOW	MULTIPLY BY	TO FIND	SYMBOL		
	TEMPERATURE (exact degrees)					
°F	Fahrenheit	5(F-32)/9 or (F-32)/1.8	Celsius	°C		

SYMBOL	WHEN YOU KNOW	MULTIPLY BY	TO FIND	SYMBOL	
ILLUMINATION					
fc	foot-candles	10.76	lux	lx	
fl	foot-Lamberts	3.426	candela/m ²	cd/m ²	
	1				
SYMBOL	WHEN YOU KNOW	MULTIPLY BY	TO FIND	SYMBOL	
	FORCE and PRESSURE or STRESS				
lbf	poundforce	4.45	newtons	Ν	
lbf/in ²	poundforce per square inch	6.89	kilopascals	kPa	

*SI is the symbol for the International System of Units. Appropriate rounding should be made to comply with Section 4 of ASTM E380. (Revised March 2003).

APPROXIMATE CONVERSIONS FROM SI UNITS

SYMBOL	WHEN YOU KNOW	MULTIPLY BY	TO FIND	SYMBOL
	LENGTH			
mm	millimeters	0.039	inches	in
m	meters	3.28	feet	ft
m	meters	1.09	yards	yd
km	kilometers	0.621	miles	mi

SYMBOL	WHEN YOU KNOW	MULTIPLY BY	TO FIND	SYMBOL	
	AREA				
mm ²	square millimeters	0.0016	square inches	in ²	
m²	square meters	10.764	square feet	ft ²	
m²	square meters	1.195	square yards	yd ²	
ha	hectares	2.47	acres	ac	
km ²	square kilometers	0.386	square miles	mi ²	

SYM	BOL	WHEN YOU KNOW	MULTIPLY BY	TO FIND	SYMBOL
	VOLUME				
m	L	milliliters	0.034	fluid ounces	fl oz
L		liters	0.264	gallons	gal
m	3	cubic meters	35.314	cubic feet	ft ³
m	3	cubic meters	1.307	cubic yards	yd ³

SYMBOL	WHEN YOU KNOW	MULTIPLY BY	TO FIND	SYMBOL	
MASS					
g	grams	0.035	ounces	oz	
kg	kilograms	2.202	pounds	lb	
Mg (or "t")	megagrams (or "metric ton")	1.103	short tons (2000 lb)	Т	

SYMBOL	WHEN YOU KNOW	MULTIPLY BY	TO FIND	SYMBOL	
	TEMPERATURE (exact degrees)				
O °	Celsius	1.8C+32	Fahrenheit	°F	
	1	1			
SYMBOL	WHEN YOU KNOW	MULTIPLY BY	TO FIND	SYMBOL	
		ILLUMINATION			
Ix	Lux	0.0929	foot-candles	fc	
cd/m ²	candela/m ²	0.2919	foot-Lamberts	fl	
			1		
SYMBOL	WHEN YOU KNOW	MULTIPLY BY	TO FIND	SYMBOL	
	FORCE	and PRESSURE or STRE	ESS		
N	newtons	0.225	poundforce	lbf	
kPa	kilopascals	0.145	poundforce per	lbf/in ²	

*SI is the symbol for the International System of Units. Appropriate rounding should be made to comply with Section 4 of ASTM E380. (Revised March 2003).

· · ·			cal Report Documentation rage
1. Report No.	2. Government Accession	No.	3. Recipient's Catalog No.
4. Title and Subtitle			5. Report Date
Implementation of the 2013 AA	SHTO Manual for Bridg	e Flement	May 2016
Inspection			1114 2010
Inspection			
			6. Performing Organization Code
7. Author(s)			9. Deferming Organization Depart No.
	ompson		8. Performing Organization Report No.
John O. Sobanjo and Paul D. Th	ompson		
9. Performing Organization Name and A	ddress		10. Work Unit No. (TRAIS)
Florida State University	Paul D. Thomps	son	(-)
Department of Civil Engineering			11. Contract or Grant No.
2525 Pottsdamer St.	17035 NE 28th	Place	
			BDV30-977-07
Tallahassee, FL 32310	Bellevue, WA 9	8008	
12. Sponsoring Agency Name and Addre			13. Type of Report and Period Covered
Florida Department of Transport	tation		Final Report
Research Center, MS 30			Jan 2013 – July 2016
605 Suwannee Street			
Tallahassee, FL 32310			14. Sponsoring Agency Code
15. Supplementary Notes			
Prepared in cooperation with th	e Federal Highway Adm	inistration	
16. Abstract			
The Florida Department of Trans	sportation (FDOT) has b	een collecting b	oridge element condition data and using
its AASHTOWare Pontis bridge n	nanagement system sin	ce the 1990s. Fl	DOT has prepared its own version of the
-	•		tified potential improvements. FDOT will
need to adapt its decision suppo	ort models to the new s	andards in ord	er to use them with the new inspection
data in AASHTO's Bridge Manag	ement System (BMS) so	ftware.	
This study has revised the existing	ng methodology for con	nouting the brid	dge health index (BHI) by investigating
	-	•	e weights. A list of recommended
element weights is presented to	FDOT as well as a meth	nodology for cal	Iculating the BHI. A revised list of
preservation actions was formul	ated to be compatible f	or use in the Bl	MS software, based on the description of
-	•		of defects in the FDOT Bridge Inspection
-			- ·
			veloped to enhance the migration of the
Pontis deterioration model to th	e BMS software. The ad	ction effectiven	ess model was revised, based on the
new bridge element inspection (manual. Based on histor	rical costs and s	ome assumptions, preservation unit
. .			e BMS software. Finally, the research
-	•	•	•
			on results to the BMS software, and
performed the necessary enhan	cements to the Project	Level Analysis T	Fool to support decision making at FDOT.
· · · · · · · · · · · · · · · · · · ·	,	,	
17. Key Words		18. Distribution S	
IT. NEY WOLUS		ר מטווטעווטרים . סי	סומוכוווכווו
bridge menogenerat increation	dotoriorotica cost		at is sucilable to the suchlist has used the
bridge management, inspection,	, deterioration, cost.		nt is available to the public through the
			nnical Information Service, Springfield,
		Virginia, 2216	51.
19. Security Classif. (of this report)	20. Security Classif.	(of this nace)	21. No. of Pages 22. Price
Unclassified	Unclassified	(or this paye)	179
Unclassified	Unclassifieu		1/3

ACKNOWLEDGEMENTS

The authors wish to express their sincere appreciation to the Florida Department of Transportation (FDOT) for funding this research, especially to Mr. Richard Kerr, the Project Manager. Special thanks are also extended to Mr. Chris Laughlin of the State maintenance Office, and the FDOT District Structures Maintenance Engineers for their support and provision of pertinent information.

EXECUTIVE SUMMARY

The Florida Department of Transportation (FDOT) has been collecting bridge element condition data since the late-1990s, implementing the AASHTO CoRe Element Guide (AASHTO, 1998) for use with its AASHTOWare Pontis bridge management system. Over time, the Department augmented its bridge inspection process to incorporate specialized elements that are of particular maintenance concern in Florida. The Department has conducted innovative research to develop its own deterioration models, action cost and effectiveness models, and decision support tools for life cycle cost analysis and risk analysis at the project level and program level. Departments of transportation in Florida and in many other states have identified a number of potential improvements: more precise definition of the specific types of defects that are considered in condition state assessments; separate assessment of certain types of protective systems from their underlying elements, especially deck wearing surfaces, coating systems, and cathodic protection systems; and standardization of the number of condition states possible for each element. AASHTO has developed a new manual to aid the states in accomplishing these improvements. FDOT has prepared its own version of this manual, containing its agency-defined elements. The Department will need to adapt its decision support models to the new standards in order to use them with the new inspection data in the AASHTOWare Bridge Management System (BMS) software and the Project Level Analysis Tool.

Bridge inspection practice is increasingly moving toward a standard that makes a separate assessment of each major deterioration process or protective system. The 2013 AASHTO Manual for Bridge Element Inspection (AASHTO, 2013) provides four condition states for increasing levels of severity of each of the following defects: delaminations, spalls, and patched areas; exposed rebar or prestressing tendons; efflorescence and rust staining; corrosion; cracking (distinguishing concrete, steel, and timber), load capacity, and collision damage; damaged connections; timber decay; timber checks; abrasion; distortion; settlement; scour; mortar breakdown; masonry displacement; restricted movement or misalignment of bearings; bulging, splitting, or tearing of elastomeric bearings; loss of bearing area; debris impaction; and damage to expansion joint hardware or deck interface. The latest version of the AASHTOWare BMS is a substantial change from Pontis, because of the new element inspection process and because of new functionality under development to take advantage of the improved element data. Although major differences exist between the earlier CoRe Element Guide and the new Element Manual, both documents describe fundamentally the same thing, the condition of bridge elements.

Florida's current Pontis implementation uses a failure cost analysis to compute health index weights, considering both agency and user costs. BMS does not have failure costs in its analytical framework, so an alternative system of element weights was developed. The researchers performed a search of bridge management literature to look for examples of agency experience in customizing the health index weights. BMS defines a concept of bridge-level actions which is much broader than earlier versions of Pontis. An action in BMS can be any combination of elements: maintenance, repair, and rehabilitation activities on any or all elements; risk mitigation; and functional improvements. A bridge level preservation action is defined as a list of element/state actions which are consistent with earlier versions of Pontis. Like Pontis, BMS uses hybrid Markov/Weibull deterioration models to forecast bridge condition through most of the deterioration profile. The advantage of these models is that they are very simple and can be developed in a variety of ways using small cross-sectional data sets (Thompson et al., 2012) or expert judgment (Cambridge, 2003).

Revised health index

The methodology and sample calculations have been presented for developing the bridge health index for implementation in the BMS software. Investigation was made into various approaches of assigning health index weights, and a simple method is described. Element importance weights have been developed and discussed, considering the use of element replacement unit costs, element long-term unit costs, the element's vulnerability to hazards, and the BMS element classification (element class, category, and type). A consideration is also presented on the use of the Analytic Hierarchy Process (AHP) as a tool for estimating element weights. Finally, after incorporating engineering judgment, a list of recommended element weights is summarized.

Preservation actions

This task involved the revision of preservation actions for use in the new BMS software. Based on the FDOT Bridge Inspection Guide, the research team utilized the description of bridge elements, their condition states and various levels and extents of defects, to formulate a set of appropriate feasible preservation actions. An initial list was developed and submitted to the FDOT State Maintenance Office. After a review by FDOT and suggested corrections, the list was revised and finalized for use.

Deterioration model migration

New transition times were developed using a set of probabilistic correspondences between CoRe element condition states and the new state definitions – a migration probability matrix -- to yield a deterioration model for every element in the new FDOT Manual. The result can be imported directly into the new PON_MOD_DETER table in AASHTOWare Bridge Management once it is ready. An Excel file containing this information was delivered during the study. The biggest shortcoming with the new models is the fact that the migration probability matrix had to be developed from judgment. Once FDOT completes a year or two of inspections under the new manual, a better approach will be possible. The most recent CoRe element inspection on each bridge can be projected forward two years using the CoRe element deterioration model. Then a migration probability matrix can be computed by comparing the new inspections against the projected estimates, using an algebraic method similar to the one-step method (Sobanjo and Thompson, 2011). In the longer term, after two or more complete cycles of inspections are completed under the new manual, a new set of deterioration models can be developed as was done in the 2011 study.

Action effectiveness model

In research completed in 2010, a 14-year history of FDOT element inspections was analyzed to compute typical transition probabilities describing the change in bridge element condition between successive inspections when a preservation action was taken for use in Pontis. AASHTOWare Bridge Management uses the same types of effectiveness models and a similar structure of transition probabilities as Pontis. The same migration probability matrix, developed for deterioration models, combined with expert judgment, was used to convert the previous research results to fit the new elements, condition states, and preservation actions. Since the models are very consistent with the 2010 research, they should be suitable for FDOT production use in the interim period until the Department has sufficient inspections under the 2015 element manual to enable a new statistical analysis.

Migration of cost models

It was necessary to provide preservation unit costs and other cost parameters necessary to run the BMS software for FDOT. An assignment mechanism was developed to match new BMS elements to old Pontis

elements, in order to make use of the historical cost records. The new list of feasible actions from this study was matched to corresponding element state action data from the historical costs. The concept of action subcategory, utilized in the previous FDOT BMS studies, was also applied in assigning costs.

Migration of preservation benefits and optimization results

An algorithm was developed to convert network optimization results from Pontis to be compatible with the new elements, condition states, and actions for use in PLAT. Every element has a recommended dosomething action in condition state 4. This action is usually element replacement, except for large elements and substructure elements that are very expensive to replace, where major repairs were found to be optimal. About half of the elements have optimal corrective actions in state 3 and/or 2. Long-term benefits were affected by the environment category, usually (but not always) providing higher benefits for elements in more severe environments. In no cases did the difference in benefits affect the choice of action, however. Since the models are very consistent with the 2010 research, they should be suitable for FDOT production use in the interim period until the Department has sufficient inspections under the 2015 element manual to enable a new statistical analysis. In the initial testing using the revised PLAT model, some judgment-based modifications were found to be necessary to the life cycle costs for wearing surfaces, deck substrates, and coatings, which were not separately modeled under the CoRe element system.

PLAT enhancements

To support decision making in the central office and districts, FDOT uses a spreadsheet model developed in earlier research, known as the Project Level Analysis Tool (PLAT). This model is based on many of the same analysis inputs as Pontis, and uses Pontis bridge inspection data, but is adapted to the management requirements of FDOT. PLAT includes a number of modeling refinements to enable a more realistic project level scope and cost estimate than is possible in Pontis. The algorithms for these refinements were modified in order to operate correctly with the new data. Among the affected refinements are deterioration adjustments, scoping rules, and quantity prediction rules. Much of the new functionality involves interactions among elements. New releases of the PLAT and NAT software and Users Manuals and a refreshed version of the PLAT Results Database have been delivered to FDOT. This Final Report describes only the changes made to PLAT in the current study. Consult the user manuals for a complete description of the models' functionality.

TABLE OF CONTENTS

Disclaimer	ii
SI* (modern metric) conversion factors	. iii
Acknowledgement	iv
Executive summary	v
List of Tables	xii
List of Figures	xiv
1. Introduction and background	
1.1. Evolution of element inspection	
1.2. Migration to the new AASHTO Manual	
1.3. Health index	
1.4. Preservation actions	
1.5. Deterioration models	
2. Revised health index	
2.1. Element condition weights	13
2.2. Element importance weights	
2.2.1.Element weights based on replacement costs	19
2.2.2.Element weights based on long-term costs	
2.2.3.Element weights based on vulnerability to hazards	25
2.2.4. Element weights based on combined cost and vulnerability factors	25
2.2.5. Element weights based on BMS classification	26
2.2.6.Review of element weights by FDOT	26
2.2.7.Element weights based on expert opinion survey	44
2.3. Conclusions	48
3. Preservation actions	49
3.1. Compilation and review of feasible actions	59
3.2. Flex actions	79
3.3. Conclusions	79
4. Deterioration model migration	.81
4.1. Overview of approach	81
4.2. Data preparation	.82
4.2.1. Raw data	82
4.2.2. Element groups	83
4.2.3. Analysis of migrator results	83
4.3. Analysis and results	84
4.3.1. Migration probability matrix	84
4.3.2. Transition times and shaping parameters	84
4.3.3.Environment factors	85
4.4. Conclusions	85
5. Action effectiveness model	96

	5.1. Assignment of action subcategories	97
	5.2. Augmentation and assignment of the 2010 model	99
	5.3. Conversion of the 2010 models to 2015 condition states	. 100
	5.4. Final adjustments	101
	5.5. Conclusions	101
6.	Migration of cost models	. 102
	6.1. Matching to action subcategories	. 102
	6.2. Matching to specific element state actions	. 109
	6.3. Estimating costs of new unique element state actions	. 116
	6.3.1.Cost of "Repair Distortion"	116
	6.3.2.Cost of "Mitigate Settlement or Scour"	118
	6.4. Compiling final costs for element state actions	121
	6.5. Conclusions	121
7.	Migration of preservation benefits and optimization results	140
	7.1. Analysis process and results	. 140
	7.2. Conclusions	142
8.	PLAT enhancements	147
	8.1. Deterioration refinements	147
	8.2. Scoping rules	. 148
	8.2.1.Scale feasibility	149
	8.2.2.Coating or wearing surface replacement	. 149
	8.2.3.Deck replacement	
	8.3. Quantity prediction and applicability	150
	8.4. Other PLAT changes	
	8.5. Delivery of revised software and manuals	152
9.	Recommendations for further research	153
	9.1. Integrated network level life cycle cost and risk analysis for element systems	153
	9.1.1.Need to fully retire the Pontis network optimization	. 154
	9.1.2. Desired capabilities of a new optimization	. 154
	9.1.3.How the model would work	. 155
	9.2. Development of an improved NBI Translator	156
	9.3. Validation and enhancement of the migration probability matrix	157
	9.4. Models of indirect cost and work zone user cost	158
	9.5. Development of a deterioration model for element systems	159
	9.6. Development of Analytic Hierarchy Process (AHP) tool for bridge element weights	159
Re	ferences	162

LIST OF TABLES

Table 1.1.	AASHTO Commonly-Recognized (CoRe) Bridge Elements (AASHTO, 1998)	3
Table 1.2.	Examples of AASHTO CoRe elements and condition states (AASHTO, 1998)	. 4
Table 1.3.	Examples of flex actions	9
Table 2.1.	Cases for assignment of element condition weights	14
Table 2.2.	FDOT's condition state table for reinforced concrete deck and slab elements	15
Table 2.3.	Assigned defect and condition weights	16
Table 2.4.	Inspection data and condition index for "Good" bridge deck element (Method 1)	16
Table 2.5.	Inspection data and condition index for "Good" bridge deck element (Method 2)	17
Table 2.6.	Inspection data and condition index for "Bad" bridge deck element (Method 1)	18
Table 2.7.	Inspection data and condition index for "Bad" bridge deck element (Method 2)	18
Table 2.8.	Sample calculations of importance weights based on bridge replacement costs	20
Table 2.9.	Importance weights based on element replacement costs	21
Table 2.10.	Sample calculations of importance weights based on bridge element long-term costs	23
Table 2.11.	Importance weights based on element long-term costs	24
Table 2.12.	Assigned element importance weights based on vulnerability to hazard risks	27
Table 2.13.	Assumed equivalent elements for costs and hazard risk	31
Table 2.14.	Assigned Element importance weights based on replacement cost, long-term cost, and	
	hazard risk	32
Table 2.15.	Suggested element weights based on classification	37
Table 2.16.	Final list of importance weights for BMS elements	38
Table 2.17.	Element groups based on ecatkey and etypkey	44
Table 2.18.	Grouping bridge elements for establishing element weights	45
Table 3.1.	Listing of defects for reinforced concrete deck and slab elements (FDOT, 2015a)	50
Table 3.2.	Listing of defects for steel deck and elements (FDOT, 2015a)	51
Table 3.3.	Initial list of feasible actions for sample reinforced and prestressed concrete deck and slab	
	elements	52
Table 3.4.	Initial list of feasible actions for sample steel deck elements	53
Table 3.5.	Revised list of feasible actions for sample reinforced and prestressed concrete deck elements	54
Table 3.6.	Revised list of feasible actions for sample steel and corrugated/orthotropic deck	7
	elements	55
Table 3.7.	Revised list of feasible actions for sample timber and reinforced concrete slab elements	
Table 3.7.	Revised list of feasible actions for sample slabs and deck panels	
Table 3.9.	Revised list of feasible actions for sample girder elements	
	Complete list of element actions	
	Sample list of flex actions	
10018 3.11.	שמוועוב וושל מכנוטווש	00
Table 4.1.	Grouping of new element definitions	86
Table 4.2.	Element groups and migrated conditions	89
Table 4.3.	Migration probability matrix	91

Final Repor	t x	iii
Table 4.4.	New deterioration model	4
Table 5.1.	Action categories and subcategories	8
Table 5.2.	Action effectiveness models from the 2010 research	9
Table 5.3.	Action effectiveness models from the 2010 research, augmented for new elements 10	0
Table 5.4.	Example of final adjustment of the model (Element 12 – Reinforced Concrete Deck) 10	1
Table 6.1.	Matching new BMS listing of element state actions with action subcategories 10	4
Table 6.2.	Data relationship diagram to derive BMS element state actions 11	1
Table 6.3.	Matching old Pontis element state actions and specific costs to new BMS actions 11	4
Table 6.4.	Prior-year construction cost inflation factors (FDOT, 2015b) 11	6
Table 6.5.	Historical costs of heat-straightening repairs on Florida bridges (FDOT, 2015c) 11	7
Table 6.6.	Cost estimate from Iowa report for "heat-straightening" (TranSafety, 1997) 11	8
Table 6.7.	Estimates from FDOT riprap project costs 11	9
Table 6.8.	Recommended costs for "mitigate settlement or scour" 12	0
Table 6.9.	List of element state actions omitted from the BMS 12	
Table 6.10.	Complete listing of costs for BMS element state actions 12	4
Table 7.1.	Results for elements in the moderate environment14	3
Table 7.2.	Action categories and subcategories14	6
Table 9.1.	Degree of comparison importance	0

LIST OF FIGURES

Figure 2 1. Compa	rison of trends of linear and nonlinear health index coefficient of condition states	
(Jiang a	nd Rens, 2010b)	13
Figure 2.2. Cases for	or assignment of element condition weights	14
Figure 2.3. Variatio	n in the weights based on element replacement cost for sample	
bridge (elements	20
Figure 2.4. Variatio	n in the weights based on element long-term cost for sample bridge elements 3	23
Figure 2.5. Variatio	n in the weights (0-99) based on replacement cost, long-term cost, and	
hazard	risk for bridge elements	37
Figure 6.1. Origina	l action subcategory definitions for bridge preservation actions (Sobanjo and	
	son, 2001)	23
Figure 6.2. Data re	lationship diagram to derive BMS element state actions 1	10
Figure 6.3. Damage	ed bridge steel girder before and after repair 1	17
Figure 6.4. Repaire	d sections (length) of the Iowa steel bridge 1	18
Figure 9.1. Exampl	e of translator output compared with inspector ratings	57
Figure 9.2. Making	pairwise comparison of importance between two bridge elements 1	50
Figure 9.3. Enterin	g the degree of importance of comparison between two bridge elements 1	51

1. Introduction and background

The Florida Department of Transportation began gathering bridge element condition data as part of its routine biennial inspections in the late 1990s, implementing the AASHTO CoRe Element Guide (AASHTO, 1998) for use with its AASHTOWare Pontis bridge management system. Over time, the Department augmented its bridge inspection process to incorporate the specialized elements of movable bridges, to add elements that are of particular maintenance concern in Florida (such as pile jackets, drainage systems, fenders, dolphins, and seawalls), and to add non-bridge structures such as sign supports, highmast light poles, mast arms, and certain retaining walls (FDOT, 2008).

Using its element inspection standards, the Department conducted innovative research to develop its own deterioration models, action cost and effectiveness models, and decision support tools for life cycle cost analysis and risk analysis at the project level and program level. In particular, FDOT has statistically rigorous bridge deterioration and cost models that it uses for many purposes in planning of bridge work (Sobanjo and Thompson, 2011).

As many states gained experience with the element inspection process, a number of potential improvements were identified. Among them were the following:

- A more precise definition of the specific types of defects that are considered in condition state assessments
- Separate assessment of certain types of protective systems from their underlying elements, especially deck wearing surfaces, coating systems, and cathodic protection systems
- Standardization of the number of condition states possible for each element.

An initial version of a new guide manual was adopted in 2010 (AASHTO, 2011), and was revised as an official AASHTO Manual shortly thereafter (AASHTO, 2013). FDOT prepared its own version of this manual, containing its agency-defined elements, the next year (FDOT, 2014). Currently the Department is preparing to begin inspections using the new manual (FDOT, 2015a), as soon as the corresponding AASHTOWare Bridge Management software revisions are completed. FDOT will need to adapt its decision support models to the new standards in order to use them with the new inspection data in AASHTO's new software.

Prior to commencement of the research, a search was conducted for relevant literature on topics to be addressed by the study. The literature is summarized in the following areas:

- An overview of the evolution of element inspection, leading up to the latest FDOT Draft Bridge Inspection Field Guide.
- Experiences with migration to the new AASHTO Element Inspection Manual.
- Definition and customization of the health index.
- Preservation actions, costs, and effectiveness.
- Deterioration models.

This literature was used in later tasks to assist in preparing Florida bridge management models for use in the new AASHTOWare Bridge Management software.

1.1 Evolution of element inspection

Since the 1970s, states have been required to gather a standardized data set of bridge inventory and biennial inspection data for submittal to FHWA each April. These are compiled into a National Bridge Inventory (NBI), intended to keep the Congress informed of the conditions and performance of the

nation's more than 600,000 bridges (FHWA, 1995). The NBI has only four data items describing bridge condition:

- 58 Deck condition rating
- 59 Superstructure condition rating
- 60 Substructure condition rating
- 62 Culvert condition rating

These four items represent separate parts of a structure, with a focus on the primary load-bearing components. Since the NBI Coding Guide is focused on safety rather than on maintenance needs, certain components having significant maintenance costs (such as expansion joints) receive little or no consideration when assigning a condition rating. Each item is recorded using a coding scheme as follows:

- 9 EXCELLENT CONDITION
- 8 VERY GOOD CONDITION no problems noted.
- 7 GOOD CONDITION some minor problems.
- 6 SATISFACTORY CONDITION structural elements show some minor deterioration.
- 5 FAIR CONDITION all primary structural elements are sound but may have minor section loss, cracking, spalling or scour.
- 4 POOR CONDITION advanced section loss, deterioration, spalling or scour.
- 3 SERIOUS CONDITION loss of section, deterioration, spalling or scour have seriously affected primary structural components. Local failures are possible. Fatigue cracks in steel or shear cracks in concrete may be present.
- 2 CRITICAL CONDITION advanced deterioration of primary structural elements. Fatigue cracks in steel or shear cracks in concrete may be present or scour may have removed substructure support. Unless closely monitored it may be necessary to close the bridge until corrective action is taken.
- 1 "IMMINENT" FAILURE CONDITION major deterioration or section loss present in critical structural components or obvious vertical or horizontal movement affecting structure stability. Bridge is closed to traffic but corrective action may put back in light service.
- 0 FAILED CONDITION out of service beyond corrective action.
- N NOT APPLICABLE

Proposed federal rules require the development of condition targets based on these four condition ratings (FHWA, 2015). The targets are expressed as the percent of NHS deck area on bridges in Good condition and Poor condition, based on the worst applicable NBI condition rating on each bridge, defined as follows:

Good = NBI ratings 7, 8, or 9 Fair = NBI rating 5 or 6 Poor = NBI rating 0, 1, 2, 3, or 4

When any of the NBI condition ratings is 4 or below, the bridge is considered "structurally deficient". Other criteria can also sometimes cause a bridge to be classified structurally deficient. A bridge receives only one value for each condition rating. If it receives a rating for item 62, it usually does not receive a condition rating for any of the other items.

Although the FHWA Coding Guide is still mandatory, bridge owners have found that the four condition ratings are insufficient for asset management purposes. They do not provide enough information on the

cause of deterioration, to forecast future condition or select appropriate maintenance actions, and they do not provide enough information on the extent of deterioration for cost estimation.

As a result, nearly all bridge management systems worldwide use a more extensive condition description organized according to elements and condition states. In the United States, most of these systems are based on the AASHTO CoRe Element Guide (AASHTO, 1998). The guide defines more than 100 common structural elements (Table 1.1) and provides objective visual language for recognizing 3-5 condition states for each element (Table 1.2). Inspectors record the quantity or percentage of each element found to be in each condition state.

Deck	elements	Supe	erstructure elements (continued)	Culv	erts
12	Concrete Deck - Bare	126	Painted Steel Thru Truss	240	Unpainted Steel Culvert
13	Concrete Deck - Unprotected w/ AC Overlay	130	Unpainted Steel Deck Truss	241	Reinforced Concrete Culvert
14	Concrete Deck - Protected w/ AC Overlay	131	Painted Steel Deck Truss	242	Timber Culvert
18	Concrete Deck - Protected w/ Thin Overlay	135	Timber Truss/Arch	243	Other Culvert
22	Concrete Deck - Protected w/ Rigid Overlay	140	Unpainted Steel Arch	Ехра	ansion joints
26	Concrete Deck - Protected w/ Coated Bars	141	Painted Steel Arch	300	Strip Seal Expansion Joint
27	Concrete Deck - Protected w/ Cathodic System	143	P/S Conc Arch	301	Pourable Joint Seal
28	Steel Deck - Open Grid	144	Reinforced Conc Arch	302	Compression Joint Seal
29	Steel Deck - Concrete Filled Grid	145	Other Arch	303	Assembly Joint/Seal (modular)
30	Steel Deck - Corrugated/Orthotropic/Etc.	146	Cable - Uncoated (not embedded in concrete)	304	Open Expansion Joint
31	Timber Deck - Bare	147	Cable - Coated (not embedded in concrete)	Bear	ings
32	Timber Deck - w/ AC Overlay	151	Unpainted Steel Floor Beam	310	Elastomeric Bearing
38	Concrete Slab - Bare	152	Painted Steel Floor Beam	311	Moveable Bearing (roller, sliding, etc.)
39	Concrete Slab - Unprotected w/ AC Overlay	154	P/S Conc Floor Beam	312	Enclosed/Concealed Bearing
40	Concrete Slab - Protected w/ AC Overlay	155	Reinforced Conc Floor Beam	313	Fixed Bearing
44	Concrete Slab - Protected w/ Thin Overlay	156	Timber Floor Beam	314	Pot Bearing
48	Concrete Slab - Protected w/ Rigid Overlay	160	Unpainted Steel Pin and Hanger Assembly	315	Disk Bearing
52	Concrete Slab - Protected w/ Coated Bars	161	Painted Steel Pin and Hanger Assembly	Appr	roach slabs
53	Concrete Slab - Protected w/ Cathodic System	Subs	structure elements	320	P/S Concrete Approach Slab
54	Timber Slab	201	Unpainted Steel Column or Pile Extension	321	Reinforced Conc Approach Slab
55	Timber Slab - w/ AC Overlay	202	Painted Steel Column or Pile Extension	Raili	ngs
Supe	erstructure elements	204	P/S Conc Column or Pile Extension	330	Metal Bridge Railing - Uncoated
101	Unpainted Steel Closed Web/Box Girder	205	Reinforced Conc Column or Pile Extension	331	Reinforced Conc Bridge Railing
102	Painted Steel Closed Web/Box Girder	206	Timber Column or Pile Extension	332	Timber Bridge Railing
104	P/S Conc Closed Web/Box Girder	210	Reinforced Conc Pier Wall	333	Other Bridge Railing
105	Reinforced Concrete Closed Webs/Box Girder	211	Other Material Pier Wall	334	Metal Bridge Railing - Coated
106	Unpainted Steel Open Girder/Beam	215	Reinforced Conc Abutment	Sma	rt flags
107	Painted Steel Open Girder/Beam	216	Timber Abutment	356	Steel Fatigue
109	P/S Conc Open Girder/Beam	217	Other Material Abutment	357	Pack Rust
110	Reinforced Conc Open Girder/Beam	220	Reinforced Conc Submerged Pile Cap/Footing	358	Deck Cracking
111	Timber Open Girder/Beam	225	Unpainted Steel Submerged Pile	359	Soffit of Concrete Deck or Slab
	Unpainted Steel Stringer	226	P/S Conc Submerged Pile	360	Settlement
113	Painted Steel Stringer	227	Reinforced Conc Submerged Pile	361	Scour
115	P/S Conc Stringer	228	Timber Submerged Pile	362	Traffic Impact
116	Reinforced Conc Stringer		Unpainted Steel Cap	363	Section Loss
	Timber Stringer	231	Painted Steel Cap		
120	Unpainted Steel Bottom Chord Thru Truss	233	P/S Conc Cap		
121		234	Reinforced Conc Cap		
125	Unpainted Steel Thru Truss	235	Timber Cap		

Table 1.1. AASHTO Commonly-Recognized (CoRe) Bridge Elements (AASHTO, 1998)

Table 1.2. Examples of AASHTO CoRe elements and condition states (AASHTO, 1998)

13 - Concrete Deck - Unprotected w/ AC Overlay	107 - Painted Steel Open Girder/Beam			
 The surfacing on the deck has no patched areas and there are no potholes in the surfacing. 	 There is no evidence of active corrosion, and the paint system is sound and functioning as intended to protect the metal surface. 			
2. Patched areas and/or potholes or impending potholes exist. Their combined area is 10% or less of the total deck area.	 There is little or no active corrosion. Surface or freckled rust has formed or is forming. The paint system may be chalking, peeling, curling, or showing other early evidence of paint system distress, but there is no exposure of metal. 			
3. Patched areas and/or potholes or impending potholes exist. Their combined area is more than 10% but 25% or less of the total deck area.	3. Surface or freckled rust is prevalent. There may be exposed metal, but there is no active corrosion which is causing loss of section.			
 Patched areas and/or potholes or impending potholes exist. Their combined area is more than 25% but less than 50% of the total deck area. 	 Corrosion may be present but any section loss due to active corrosion does not yet warrant structural analysis of either the element or the bridge. 			
5. Patched areas and/or potholes or impending potholes exist. Their combined area is 50% or more of the total deck area.	 Corrosion has caused section loss and is sufficient to warrant structural analysis to ascertain the impact on the ultimate strength and/or serviceability of either the element or the bridge. 			
300 - Strip Seal Expansion Joint	311 - Moveable Bearing (roller, sliding, etc.)			
300 - Strip Seal Expansion Joint1. The element shows minimal deterioration. There is no leakage at any point along the joint. Gland is secure and has no defects. Debris in joint is not causing any problems. The adjacent deck and/or header are sound.	 311 - Moveable Bearing (roller, sliding, etc.) 1. The element shows little or no deterioration. The paint system, if present, is sound and functioning as intended to protect the metal. The bearing has minimal debris and corrosion. Vertical and horizontal alignments are within limits. Bearing support member is sound. Any lubrication system is functioning properly. 			
1. The element shows minimal deterioration. There is no leakage at any point along the joint. Gland is secure and has no defects. Debris in joint is	1. The element shows little or no deterioration. The paint system, if present, is sound and functioning as intended to protect the metal. The bearing has minimal debris and corrosion. Vertical and horizontal alignments are within limits. Bearing support member is sound. Any			

One of the criticisms of the AASHTO CoRe Elements was the lack of detail on bridge decks, and the fact that deterioration processes were often commingled. It was difficult, for example, to separate deterioration of paint systems from deterioration of the underlying steel. An alternative element inspection process was developed in NCHRP Project 12-28(2)A, B, and C as a part of a bridge management system called Bridgit (Hawk, 1999). Washington State DOT implemented Bridgit and adapted its bridge inspection process to its own needs. Although Bridgit is no longer in use, Washington's bridge inspection process still uses the innovations in its bridge inspection process, particularly the separate inspection of protective systems (WSDOT, 2012).

Internationally, the experiences of the AASHTO CoRe Elements and Bridgit contributed to development of the Ontario Structure Inspection Manual, which is widely used in Canada (MTO, 2000). In Finland, a further enhancement was the separate recording of each type of damage, which could, for example, distinguish cracking from corrosion. These innovations were eventually brought back to US practice in the 2011 AASHTO Guide Manual for Bridge Element Inspection (AASHTO, 2011).

Each element has a set of condition states, which classify the physical conditions found in a field inspection, usually by quick visual observation by trained personnel. When defining condition states, the difference from one state to the next should make a difference in:

- The type of maintenance or corrective action that may be feasible and effective.
- The cost of maintenance or corrective action.

- The rate of further deterioration.
- Performance of the element as perceived by road users or as it impacts the performance of the asset as a whole. This can incorporate considerations of life cycle cost, mobility, safety, risk, or other performance concerns.

Bridge inspection practice is increasingly moving toward a standard that makes a separate assessment of each major deterioration process or protective system. The 2013 AASHTO Manual for Bridge Element Inspection (AASHTO, 2013) provides four condition states for increasing levels of severity of each of the following defects: delaminations, spalls, and patched areas; exposed rebar or prestressing tendons; efflorescence and rust staining; corrosion; cracking (distinguishing concrete, steel and timber), load capacity, collision damage; damaged connections; timber decay; timber checks; abrasion; distortion; settlement; scour; mortar breakdown; masonry displacement; restricted movement or misalignment of bearings; bulging, splitting, or tearing of elastomeric bearings; loss of bearing area; debris impaction; and damage to expansion joint hardware or deck interface.

The new manual also incorporates multiple damage paths for protective systems such as bridge deck waterproofing systems, steel coatings, expansion joint seals, and cathodic protection systems. All of these deterioration processes and protective systems can potentially deteriorate at different rates, can interact with each other to accelerate deterioration, and have different sets of feasible corrective and preventive actions. It is not yet known how many agencies will record these distresses separately, since proposed Federal guidelines only require an overall condition assessment for each element, combining the effects of all applicable distresses.

Bridge element inspection procedures are increasingly applied to non-bridge structural assets where the same element and condition state philosophy is useful for asset management. Many agencies now inspect sign structures, high-mast light poles, and traffic signal mast arms using an element level philosophy (LONCO, 2007).

1.2 Migration to the new AASHTO Manual

The latest version of the AASHTOWare Bridge Management System (BMS) software is a substantial change from Pontis, because of the new element inspection process and because of new functionality under development to take advantage of the improved element data. Although major differences exist between the earlier CoRe Element Guide and the new Element Manual, both documents describe fundamentally the same thing, the condition of bridge elements. The listing of elements is nearly the same in the two inspection processes, and both documents describe primarily the severity of material distress. The most important differences are:

- Protective systems such as paint and deck wearing surfaces are now described separately from their underlying structural element.
- Certain elements, such as bridge decks, whose condition was previously described in terms of extent of distress, are now described in terms of severity instead.
- A detailed catalog of defects has been defined, to guide the assignment of a condition state to each part of each element. Data on individual defects may also be recorded. FDOT plans to record the most significant defect on each element, as is recommended in the AASHTO Manual.
- All elements now have four condition states. Previously the number of states varied from three to five.

BMS provides functionality to store legacy CoRe element data, but will not use the old data in any of its analyses. An agency can choose to store its legacy data in a separate database, can maintain access to its

Pontis database in an unchanged form for research purposes, or can archive it. Agencies that have not used Pontis so far can still adopt BMS without ever having gathered any Pontis CoRe Element data.

Agencies like FDOT which have been gathering element data under the CoRe Element Guide may have one or more reasons to want to migrate their legacy data to conform to the new AASHTO Manual:

- If legacy CoRe element data can be converted to a form compatible with the new AASHTO Manual, this will provide a reasonable starting point to help bridge inspectors collect the first set of elements for BMS. Having the old elements as a guide may reduce the number of missed elements and other types of errors, and may help to remind the inspector of ongoing distress issues that the Department is tracking on each structure.
- If the converted legacy data are sufficiently consistent with the new data, the Department may be able to continue plotting meaningful long-term trendlines of bridge condition going back as far as the first Florida element inspections in the late 1990s.
- With converted legacy data in the same database as new inspection data, the Department will continue to have, in one place, an extensive condition history for each bridge.
- Migration of legacy data into the new element system may facilitate the development of deterioration, cost, and effectiveness models for the new elements based on past inspections.

For reasons such as these, AASHTO commissioned the development of its Element Migrator tool. This software was first developed for the 2011 AASHTO Guide Manual, and was updated for the 2013 AASHTO Manual (Marshall, 2014). The Migrator is an interactive environment for setting up and testing element conversion rules, downloading element data and element specifications, converting existing data, and reviewing the results. The migrated output file can be imported to BMS using the built-in import feature of that application. A detailed account of Oregon's experience using the Migrator was distributed at the 2013 meeting of the AASHTOWare Bridge Management User Group (Novakovich, 2013).

The Element Migrator is a deterministic process, in that the user must establish a direct correspondence between old and new elements, and old and new condition states. The conversion must consider smart flags if present. In some cases one CoRe element (painted steel, for example) becomes two new elements (a coating element and a steel substrate). In some cases a CoRe element has five condition states but the corresponding new element has only four, so it is possible that some information could be lost. In other cases the old element has only three condition states, so the new element with four states may necessarily have one state left vacant.

There are many cases in the new AASHTO Manual where an element may have the same number of condition states as in the CoRe Element Guide, but the definitions of the condition states may have changed. The new AASHTO Manual generally considers a greater number of distresses, so in some cases a change in the condition state assessment may be perfectly legitimate even if the total number of condition states has not changed, because additional distresses are considered.

The Migrator program specifies element conversion rules using a kind of programming language, and outputs its results in the form of an XML file. However, there is no requirement in BMS that these specific tools be used. The programming language could be an Excel spreadsheet, for example, and the output could be an SQL script to insert the results into the BMS database. In fact, the entire migration process could be a big SQL script without any intermediate output files.

1.3 Health index

For most transportation assets, multiple symptoms of distress contribute to an overall actionable assessment of current or future condition. In condition data sets, each asset may have multiple elements,

and each element may exhibit multiple condition states. This level of detail is very useful for deterioration forecasting, action selection, and cost estimation. However, it is too much detail for presentation or for higher-level decision support requirements. A common tool for summarizing conditions is the condition index, or health index (Foltz and McKay, 2008). Some examples of condition indexes are:

- Pavement Condition Index (PCI), which combines multiple pavement distresses into an overall indicator (ASTM, 2012). A large number of observable distresses, such as roughness, rutting, various kinds of cracking, and various kinds of surface defects, are typically included in the index.
- Bridge Health Index (BHI), which combines bridge elements into an overall indicator of bridge condition (Shepard and Johnson, 2001).

Condition indexes are typically expressed on a scale of 0 to 100, where 100 is the best possible and 0 is the worst possible. They are computed as a weighted average, using steps similar to the following (Patidar et al., 2007):

- Each individual element, defect, or condition measure contributing to the index is individually converted to a relative value scale of 0 to 100. For example, if an element has five condition states, the scores for condition states A, B, C, D, and F might be 100, 75, 50, 25, and 0 respectively. The scores do not have to be evenly-spaced as in this example, but should represent points on a uniform scale of utility. The process of converting a raw condition measure to a scaled 0-100 value is called a *scaling function*.
- The individual condition scores are then combined into an overall index, using weights to represent the relative importance of each separate indicator. The result is a weighted average, and the process of computing it is called an *amalgamation function*.

The scores and weights are typically determined using a small research project, using a panel of experts or, sometimes, a panel of randomly-selected customers. Various interview and gaming techniques have been used to develop these weights; NCHRP Report 590 has an extensive survey of them. In the most sophisticated applications, the Analytic Hierarchy Process is a way of developing unbiased weights (Saaty, 2006). It is also possible to use econometric techniques to develop the weights; for example, the bridge health index weights are usually computed from life cycle cost data and vary from one agency to another, since deterioration rates and unit costs can vary. Elements that have higher life cycle costs (i.e. a larger portion of agency expenditures over the long-term) receive more weight in the index (Cambridge, 2003). Nonetheless, the index is still a consistent indicator of condition that can be used for making comparisons across agencies.

Once the weights have been determined, the condition index for any specific asset at a given point in time can be computed using current or forecast conditions. When this process is used consistently, any two assets of the same type, or even of different types, can easily be compared.

Element condition state language is highly specific to individual components of structures, yet the general pattern of 3-5 condition states representing type and severity of deterioration, is common across all elements. This makes it possible to derive a relatively straight-forward procedure for characterizing overall condition of any facility made up of elements.

The Health Index was first proposed by the California Department of Transportation as a type of weighted average condition measure for a bridge or any subset of an inventory (Shepard and Johnson, 2001). It includes all condition states, weighting each element by its replacement cost, failure cost, or by

some other appropriate weight. This gives emphasis to elements that have the biggest economic or structural impact on bridge functionality. The Health Index is computed as follows:

$$Health index HI = \frac{CEV}{TEV} \times 100$$
(1-1)

Current element value
$$CEV = \sum_{e} W_e \sum_{j}^{N_e} Q_{ej} W_{ej}$$
 (1-2)

Total element value
$$TEV = \sum_{e} W_e \sum_{j}^{N_e} Q_{ej}$$
 (1-3)

State weight
$$W_{ej} = 1 - \frac{j-1}{N_e - 1}$$
 (1-4)

Where W_e = Weight given to element *e*, usually replacement or failure cost

 Q_{ei} = Quantity of element *e* in condition state *j*

 N_e = Number of condition states defined for element e

The weights W_e are typically economic quantities only because the health index is easiest to use if weights are either unitless, or at least use consistent units across all elements. The formula for condition state weight W_{ej} is hard-wired into Pontis. For an element with four condition states, it yields 1, 2/3, 1/3, and 0 for j=1..4 respectively. This is also the default for BMS, where all elements have four condition states.

Florida's current Pontis implementation uses a failure cost analysis to compute health index weights, considering both agency and user costs. BMS does not have failure costs in its analytical framework, so an alternative system of element weights will need to be developed. The researchers performed a search of bridge management literature to look for examples of agency experience in customizing the health index weights. The search focused on conference proceedings (including the Pontis User Group) since that is the venue where this type of work is most likely to be documented. Although there is anecdotal knowledge of a few agencies which have done this using the judgment of one or more experts, no articles or data have been published.

1.4 Preservation actions

BMS defines a concept of bridge-level actions which is much broader than earlier versions of Pontis. An action in BMS can be any combination of: maintenance, repair, and rehabilitation activities on any or all elements; risk mitigation; and functional improvements. A bridge level preservation action is defined as a list of element/state actions, which are consistent with earlier versions of Pontis.

When a bridge-level action is applied to a bridge, the result is a work candidate. BMS examines the bridge in its current or forecast condition, to see if it contains any of the elements and condition states listed for the action. In each case where there is a match between the needs of the bridge and the capabilities of the action, a cost and an effect is simulated.

Certain work candidates are automatically created by BMS, and others may be added manually by the engineer. Each work candidate is evaluated by the model to determine its feasibility, cost, and

effectiveness. The engineer can manipulate this matrix by selecting or deselecting work candidates to be considered further.

Ultimately work candidates feed into the project level for grouping into projects, and these projects feed into the program level for priority setting and programming. BMS performs all computations of direct cost and performance at the bridge level, but indirect cost is computed at the project level.

Each bridge-level preservation action has as part of its definition several essential data items:

- A warrant formula for each relevant element, indicating condition state percent thresholds which would cause the action to be considered. (This replaces the Pontis 4.5 Agency Policy Rule table.)
- A list of element/state/action definitions that are included in the work. Unit costs and action effectiveness probabilities are taken from the indicated actions. Each action can also indicate other condition states to which the same action should be applied. For example, painting can be applied to condition state 1 of a coating system element as part of a total recoating action.
- For any bridge-level action, a bridge-level performance warrant for each performance measure, a formula that must evaluate to TRUE in order for the action to be considered. This takes the place of Pontis 4.5 paint rules and other feasibility rules that apply at the bridge level rather than the element level.
- A formula to calculate the direct cost. This is first computed by summing costs over all applicable element/state actions, but the cost formula can modify this result.
- Deferment periods before and after the action, in which no other action may be considered.

Table 1.3 has a listing of what are expected to be typical bridge-level preservation actions, provided by Caltrans (unpublished correspondence). These are the same as what Caltrans had previously been using as Pontis 4.5 flex actions.

IMMS Action	BMS	Description
Code	Action	
	Code	
H30020	1	Deck-Patch spalls
H30030	2	Deck-Repair Potholes
H30012	3	Deck-Rehab
H30013	4	Deck-Resurface
H30060	5	Deck-Place Overlay
H30050	6	Deck-Methacrylate
H30011	7	Deck-Replace
H30090	9	Deck-Misc.
H20010	10	Super-Patch spalls
H20012	11	Super-Rehab
H20011	12	Super-Replace
H20013	13	Super-Epoxy Inject
NA	14	Super-Strengthen
H20090	19	Super-Misc.
H10010	20	Sub-Patch spalls
H10013	21	Sub-Epoxy Inject
H10012	23	Sub-Rehab
H10011	24	Sub-Replace
NA	25	Sub-Scour Mitigate
H10040	26	Sub-Nav. Protect
H10090	29	Sub-Misc.

Table 1.3. Examples of flex actions

	. Examples	
IMMS Action	BMS	Description
Code	Action	
	Code	
H40010	30	Joint Seals - Repair/Clean
H40012	31	Joint Seals - Rehab
H40011	32	Joint Seals - Replace
		Joint - Asphaltic Plug
		Expansion Dam
H41050	40	Bearings-Clean
H41013	41	Bearings-Reset
H41012	42	Bearings-Rehab
H41011	43	Bearings-Replace
H31080	50	Appr. Slab-mudjack
NA	51	Appr. Slab-Repair
H31060	52	Appr. Slab-Overlay
H31011	53	Appr. Slab-Replace
H50010	60	Railing-Repair
H50012	61	Railing-Rehab
H50011	62	Railing-Replace
NA	69	Railing-Misc.
H91040	70	Seismic-Retrofit
H91010	71	Seismic-Maintenance
NA	79	Seismic-Misc. Repair
H90011	80	Bridge-Replace
NA	81	Bridge-Rehab
NA	82	Bridge-Collision Damage
NA	83	Bridge-Paint ID
NA	84	Bridge-Widen
NA	89	Bridge-Misc
H70060	90	Paint-Rigging/Contain
H70061	91	Paint-Spot Prep/Spot Paint
H70062	92	Paint-Spot Prep/ Full Paint
H70063	93	Paint-Full Prep/Full Paint
H70069	99	Paint-Misc activities
NA	MA	Mech/Elect-Clean
H80010	MB	Mech/Elect-Repair/Adj.
H80012	MC	Mech/Elect-Rehab/Upgrade
H80011	MD	Mech/Elect-Replace
NA	ME	Mech/Elect-Monitor/Test
H80090	MZ	Mech/Elect-Misc.

Table 1.3. Examples of flex actions (Cont'd)

Previous Florida research in Sobanjo and Thompson (2001 and 2011) have developed agency cost models and action effectiveness for Pontis actions, which can be migrated to be compatible with BMS 5.2.2. A methodology using cost allocation principles to do this is described in Hearn et al (2010).

FDOT's Project Level Analysis Tool (PLAT) (Sobanjo and Thompson, 2004) provides a mechanism to adjust the scope of preservation projects to account for additional work and costs often found in these projects. As a result, the present study needed to reconfigure the PLAT analysis to be consistent with the features expected in BMS, including the anticipated data format for the model formulas and parameters.

1.5 Deterioration models

Like Pontis, BMS uses Markov deterioration models to forecast bridge condition through most of the deterioration profile. The advantage of Markov models is that they are very simple and can be developed in a variety of ways using small cross-sectional data sets (Thompson et al., 2012) or expert judgment (Cambridge, 2003). With small data sets, it is possible to stratify the model by element type and material to gain insight into the differences among elements (Sobanjo and Thompson, 2011). A number of creative refinements have been developed to respond to various data quality and modeling problems in bridge management (Jiang and Sinha, 1989; Zhang et al., 2003; Morcous, 2006).

A disadvantage of Markov models is that they cannot easily consider age as a causal factor in deterioration rates (Ng and Moses, 1996). This is especially a problem for new bridges, which normally do not experience any sign of deterioration for many years after construction. To overcome this limitation, AASHTO is planning to introduce a simple refinement in BMS, using a Weibull model to forecast the initial onset of deterioration. The method for developing these models is documented in previous Florida research (Sobanjo and Thompson, 2011) and in NCHRP Report 713 (Thompson et al., 2012). Weibull models have also been developed for the National Bridge Inventory form of 0-9 scale condition data described earlier in this chapter (Agrawal and Kawaguchi, 2009).

FDOT's PLAT provides a mechanism for the condition of one element (for example, expansion joints) to affect the deterioration of another element (for example, pier caps). In BMS, AASHTO is planning to create a more general feature, known as protection factors, to model the interaction among elements. This is especially important for accurate modeling of coatings and wearing surfaces, but can also be used for expansion joints and drainage systems. PLAT can adopt a similar feature for its analysis. As of this writing, AASHTO is not planning to model the deterioration of individual defects and their effect on the element as a whole (unpublished correspondence).

2. Revised health index

As described in the previous section, the Bridge Health Index (BHI) is computed based on the condition of the individual elements and assigned to represent the overall physical condition of the bridge, with a value zero for a failed bridge and 100 for a bridge in an excellent condition. The computation of the BHI can also be summarized in the equations 1.1 to 1.4 as stated in the previous section. There are two issues arising when computing the BHI. The first is the determination or assignment of the state weight for each condition state of an element, indicated by equation 1.4. This equation assumes a simple linear relationship between the state weights and the condition state. Arguments can be made that this relationship may be non-linear. The second issue is that while these equations (1.1 to 1.4) are still applicable (in principle) to the new AASHTO elements, there is a new dimension introduced by the condition states now being evaluated and expressed in terms of the extent of deterioration due to some specific defects on each bridge element. This section will discuss this issues in the following paragraphs and also formulate a methodology for computing the BHI.

Some recent studies have looked closely at the computation and applications of BHI, investigating the BHI's sensitivity to costs and element condition (Adams and Kang, 2009), and also suggesting new methods for computing the state weights (Jiang and Rens, 2010a, 2010b, and Jiang 2012). Rens et al. (2011) presented the use of element weights for condition index computation on a non-bridge structure (sheet piles). Jiang and Rens (2010a, 2010b) and Jiang (2012) evaluated using bridge data from Denver, Colorado, the trends over time of BHI computed using the Shepard and Johnson (2001)'s equations. It was observed by Jiang and Rens (2010a, 2010b) and Jiang (2012) that the BHI values do not portray the actual observed deterioration patterns in the bridges, or the actual damages on the bridges.

In calculating the overall BHI, it will be necessary to have the element weights, using either the element costs (repair costs, replacement costs, or failure costs) or weights elicited from experts, as the measure of relative importance of each element. Jiang and Rens (2010b) suggested that rather than using costs, that *"…element weighting point should stress the effect of element damage on bridge health and function."* In the Jiang and Rens (2010b) study, data for element weights were elicited from bridge engineers. In addition, a weight amplification concept was proposed, learned from previous studies by the U.S. Army Corps of Engineers on condition assessment procedures for various components of lock and dam structures. The weight adjustment is basically to increase the weight of elements with health condition index below a threshold. The reasoning is that as this element gets into its worst condition states, especially due to age, it becomes more critical and important to the bridge (Jiang and Rens, 2010b). In order to elicit element weights, a study by Patidar et al. (2007) in NCHRP Report 590, indicated for multicriteria decision making, two known methods of establishing relative weights: direct weighting (based on simple ranking) or the Analytical Hierarchy Process (AHP). The AHP involves constructing a pairwise comparison matrix from the criteria, and this matrix is utilized to determine the relative criteria weights.

The following equation, similar to that used in the AASHTO CoRe elements, computes the BHI by utilizing the element health index and the weights, without considering the element quantities.

Bridge Health Index BHI =
$$\frac{\sum_{e} W_{e} EHI_{e}}{\sum_{e} W_{e}}$$
 (2-1)

Where W_e = Weight given to element *e*, i.e., repair, replacement or failure cost, or expert opinion. EHI_e = Element health index of element *e*

Adams and Kang (2009) found that BHI is far more sensitive to element condition than to element failure cost, and that the BHI becomes more sensitive to the element failure costs as bridge conditions get worse; it was recommended that BHI not be used for bridges in poor condition.

2.1. Element condition weights

In determining the condition index of a specific bridge element, one of the important steps is estimating the weights for each condition state. Jiang and Rens (2010a, 2010b) and Jiang (2012) suggested the use of a nonlinear relationship between the state weight (termed health index coefficient) and the condition state (Figure 2.1); this relationship obviously shows a relatively faster deterioration rate between the states, reducing the values of element health indexes. Sobanjo and Thompson (2011) presented a similar reasoning in the process of developing an NBI Translator for Florida bridges.

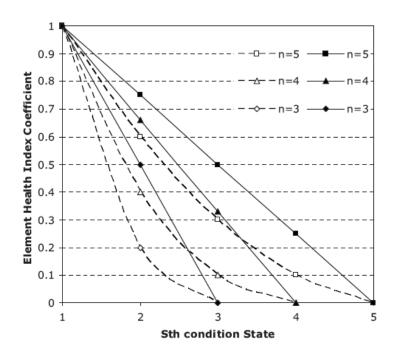


Figure 2.1. Comparison of trends of linear and nonlinear health index coefficient of condition states (Jiang and Rens, 2010b)

In assigning the condition weights, four approaches are suggested based on the reasoning of what is the remaining service life at each state as described (for the inspector) under the various defects. All approaches consider that the condition weights for a bridge element in states 1 (best state) and 4 (worst state) will be 100 and 0 respectively. The first approach, the default approach as recommended by the AASHTO Manual, will have a simple linear distribution of the weights between 100 for condition state 1 and 0 for the state 4. It may be assumed that material degradation, as described at the various condition states will represent an estimate of the economic value for the particular bridge element. For example for the default approach, an element as described in a condition state 1 has 100% of its economic value, whereas in states 2 and 3 it has say 67% or 33% respectively of its economic value; the element will be considered with minimal economic value in state 4. Another approach may assume that the state 2 is almost as good as new, with a weight of 80 while the state 3 will have a weight of 40; this can be termed the optimistic approach. The third approach, a pessimistic approach, which will be termed the "proposed"

approach, reasons that the state 3 will have a weight of 50 while state 2 will have 75. An argument for the proposed case of weights is that in state 3 for many elements, it is indicated that structural review is not warranted; this should imply that there is at least 50% of life remaining on element. So condition state 3 can be assigned a condition weight of 50% or 0.5. Similarly, same argument can be made to assign state a weight of 75% or 0.75 to state 2. Table 2.1 and Figure 2.2 summarize and illustrate these condition weights under the various approaches.

State	Default Case1	Optimistic Case2	Pessimistic Case3	Proposed Case4
4	0.00	0.00	0.00	0.00
3	0.33	0.40	0.25	0.50
2	0.67	0.80	0.50	0.75
1	1.00	1.00	1.00	1.00

Table 2.1. Cases for assignment of element condition weights

There are still other options to ascertain element weights. One method will be based on the remaining life, through an extensive literature review on experimental work that has been done on bridge element material degradation, including accelerated tests. Another method is to elicit such information by survey from experienced bridge maintenance engineers. In determining the condition weights, one question also is if it will be more realistic to develop a set of weights for each group of materials that have similar interpretations of the specific defects at the various condition states.

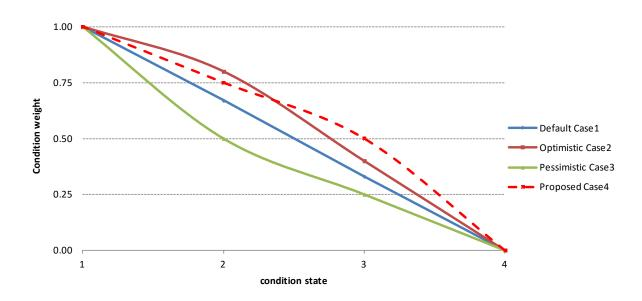


Figure 2.2. Cases for assignment of element condition weights

All the reported efforts and studies described above in the literature, are based on the AASHTO CoRe element definition in the old Pontis BMS. As mentioned earlier, there is a change in the new definition of element condition states. All elements now have four condition states, and specific defects are observed at each element and recorded in terms of the condition states. Table 2.2 shows the condition states and defects listing for FDOT's Reinforced Concrete Deck and Slab Elements, including the following elements: 12-Reinforced Concrete Deck; 16-Reinforced Concrete Top Flange; 38-Reinforced Concrete Slab; and 98-Concrete on Precast Deck Panels. To conform to the current BMS software configuration, the conventional (linear) relationship between condition states and the state weights are assumed in the following illustration of the computation of the element condition index.

In computing the element condition index from the defects observed, two approaches will be presented. In the first approach (Method 1), based on the example shown in the AASHTO Manual, defects in each condition state are summed up for the total deficiency in that state for the element. Each defect will have equal weights or relative importance. In this approach some defects can be ignored and priority given to the defects that the agency considers most important. This may make sense in that some defects are correlated, e.g., spalling and exposed rebar. The second approach (Method 2) will involve assigning weights to the defects observed and incorporating these defect weights into the computed condition index. One reasoning for doing this may be that, for example, efflorescence is really not as important a defect as cracking or spalling. So efflorescence may be weighted much less than cracking or spalling. In this approach, the defects are also summed up but weighted in the sums.

The two approaches described above are illustrated in the following tables for two scenarios of bridge deteriorated conditions (good and bad) for Reinforced Concrete Deck and Slab Elements. Reinforced Concrete Top Flange; 38-Reinforced Concrete Slab; and 98-Concrete on Precast Deck Panels. First the descriptions for the defects are shown in Table 2.2. Expert opinions are assumed as reflected in Table 2.3 for the defect weights (0 to 100), that Exposed Rebar and Damage is the most important defect, followed by Delamination/Spall/Patched Area and Cracking (RC and Other), and Efflorescence/ Rust Staining is judged to be the least relevant. These preferences are normalized into defect weights. The weights for the condition states shown are based on the linear approach discussed earlier.

Defect	Condition State 1	Condition State 2	Condition State 3	Condition State 4
	GOOD	FAIR	POOR	SEVERE
Delamination/Spall /Patched Area (1080)	None	Delaminated. Spall 1 in. or less deep or less than 6 in. diameter. Patched area that is sound.	Spall greater than 1 in. deep or greater than 6 in. diameter. Patched area that is unsound or showing distress. Does not warrant structural review.	The condition warrants a structural review to determine the effect on strength
Exposed Re- bar(1090)	None	Present without measurable section loss.	Present with measurable section loss that does not warrant structural review.	or service-ability of the element or bridge; OR a structural review has been completed
Efflorescence/ Rust Staining(1120)		Surface white without build-up or leaching with-out rust staining.	Heavy build-up with rust staining.	and the defects impact strength or serviceability of the element or bridge.
Cracking (RC and Other)(1130)	Widths less than 0.012 in. or spacing greater than 3.0 ft.	Widths 0.012–0.05 in. or spacing of 1.0– 3.0ft.	Width greater than 0.05 in. or spacing of less than 1 ft.	element of bridge.
Damage (7000)	Not applicable	The element has impact damage. The specific damage caused by the impact has been captured in condition state 2 under the appropriate material defect entry.	The element has moderate damage caused by vehicular or vessel impact. The specific damage caused by the impact has been captured in condition state 3 under the appropriate material defect entry.	The element has severe damage caused by vehicular or vessel impact. The specific damage caused by the impact has been captured in condition state 4 under the appropriate material defect entry.

Table 2.2. FDOT's condition state table for reinforced concrete deck and slab elements

	Defect weight			weight for co	ndition states	5
	weight	normalized	State 1	State 2	State 3	State 4
Defects/Element Condition			100	67	33	0
Delamination/Spall/Patched Area						
(1080)	60	0.18	100	67	33	0
Exposed Rebar (1090)	100	0.29	100	67	33	0
Efflorescence/ Rust Staining (1120)	20	0.06	100	67	33	0
Cracking (RC and Other)(1130)	60	0.18	100	67	33	0
Damage (7000)	100	0.29	100	67	33	0

Table 2.3. Assigned defect and condition weights

For method 1 applied to a bridge deck in good condition, the bridge inspector's entry will be in the white cells while the cells containing the computed numbers are gray, as shown in Table 2.4. For the bridge deck with a total element quantity of 11800 SF, it is inspected and found that the deck has 800 SF of the defect Delamination/Spall/Patched Area, all fitting the extent described for state 3. It was observed that there is Exposed Rebar on 400 SF of the deck area, also classified for state 3. There is Efflorescence/ Rust Staining on 250 SF deck area but classified as state 2 of deterioration. The defect Cracking (RC and Other) was observed to cover 450 SF of deck area to the severity classified as state 3. There is no Impact Damage defect on the deck. The element quantity in state 1 for each defect is indicated as the total element quantity minus the sum of quantities in the states 2, 3, and 4. So, for the defect Delamination/Spall/Patched Area, the quantity in state 1 will be 11800 – 800 or 11000. The last entry in the table is the last column where the inspector can indicate whether a particular defect should be used or ignored in the computations. In this example, Efflorescence/ Rust Staining is considered not very relevant and indicated with a zero in the column.

		Condition	State 1	Condition	State 2	Condition	State 3	Condition	State 4	Use/ Ignore
Defects/Element Condition	Total element quantity	Quantity	%	Quantity	%	Quantity	%	Quantity	%	Defect (1/0)
Delamination/Spall/Patched Area (1080)	11800	11000	93%	0	0%	800	7%	0	0%	1
Exposed Rebar (1090)	11800	11400	97%	0	0%	400	3%	0	0%	1
Efflorescence/ Rust Staining (1120)	11800	11550	98%	250	2%	0	0%	0	0%	0
Cracking (RC and Other)(1130)	11800	11350	96%	0	0%	450	4%	0	0%	1
Damage (7000)	11800	11800	100%	0	0%	0	0%	0	0%	1
Element (effective) quantity	11800	10150	86%	0	0%	1650	14%	0	0%	
STATUS (STRUCTURAL REVIEW)	ΟΚΑΥ									
CONDITION INDEX	90.63									
CEV	1069450									
TEV	11800									
Index (Caltrans Method) =	90.63									

Table 2.4. Inspection data and	l condition index for "Good'	' bridge deck element ((Method 1)

The row titled "Element (effective) quantity" in Table 2.4 with the computed data shows the effective quantities and percentages in each state based on the quantities for each defect and relevance of the defect. Basically, for each state, each defect quantity is multiplied by the relevance (1 or 0) and these are added up for all the defects. For example, the effective quantity in condition state 3 is (800*1) + (400*1) + (0*0) + (450*1) + (0*) = 1650. For state 2 all defects have zero entries except Efflorescence/ Rust

Staining which has 250. But due to the irrelevance of this defect, the effective quantity is 250*0 = 0. The quantities in states 2, 3 and 4 are summed up and deducted from the total quantity to obtain the quantity in state 1, i.e., 11800 - (0 + 1650 + 0) = 10150.

The element condition index is computed by multiplying the percentage (decimal format) in each state by the corresponding state weight (0 to 100), and then summing them up. For the example above, the condition index = (0.85*100) + (0.0*0.67) + (0.14*0.33) + (0.0*0.0) = 90.63. It is noted that the same results will be obtained by using the equations 1.1 to 1.3 described earlier, which calculates the CEV (1069450) and TEV (11800) value giving the same index or CEV/TEV ratio of 90.63. The use of the cell captioned "STATUS" was to indicate if the bridge element is under structural review, i.e., if there is any quantity for any defect in state 4. The condition index is still calculated with state 4 considered as a terminal condition state. Though FDOT rarely has any bridge element in this state 4, if the agency deems it necessary to close the bridge or replace element because of this single defect, then the entire element can be judged to have a zero health.

To perform computations for Method 2, the same "good" bridge data is used, with the bridge inspector's entries in the white cells in Table 2.4 of Method 1 serving as the input data as well as the weights shown in Table 2.3. All the cells in Method 2 contain computed numbers (Table 2.5). The reported quantity for the defects are adjusted based on the defect weights. For example, the 800 SF of Delamination/Spall/ Patched Area described for state 3 is adjusted as 800*(60/100) or 480 because this defect has a weight of 60 on the 0 to 100 scale. The Exposed Rebar defect, which has a defect weight of 100 was observed on 400 SF of the deck area in state 3, implying an adjusted quantity of 400. The Efflorescence/ Rust Staining on 250 SF deck area in state 2 is adjusted to 250*(20/100) or 50. The defect Cracking (RC and Other) was observed on 450 SF of deck area in state 3 is similarly adjusted to 270*(60/100) or 270. Using the relevance numbers (0 or 1) as mentioned in method 1 (Table 2.4 last column), the effective quantity is calculated in a similar manner for each state, as well as the quantity in state 1. The condition index is then computed using the same formula described for method 1, i.e., (0.90*100) + (0.0*0.67) + (0.10*0.33) + (0.0*0.0) = 93.47.

	T	Condition	Condition State 1		Condition State 2		Condition State 3		Condition State 4	
Defects/Element Condition	Total element quantity	Quantity	%	Quantity	%	Quantity	%	Quantity	%	
Delamination/Spall/Patched Area (1080)	11800	11320	96%	0	0%	480	4%	0	0%	
Exposed Rebar (1090)	11800	11400	97%	0	0%	400	3%	0	0%	
Efflorescence/ Rust Staining (1120)	11800	11750	100%	50	0%	0	0%	0	0%	
Cracking (RC and Other)(1130)	11800	11530	98%	0	0%	270	2%	0	0%	
Damage (7000)	11800	11800	100%	0	0%	0	0%	0	0%	
Element (effective) quantity	11800	10650	90%	0	0%	1150	10%	0	0%	
STATUS (STRUCTURAL REVIEW)	ΟΚΑΥ									
CONDITION INDEX	93.47									
CEV	1102950									
TEV	11800									
Index (Caltrans Method) =	93.47									

Table 2.5. Inspection data and condition index for "Good" bridge deck element (Method 2)

The example bridge used for the illustration above was assumed to be in a good condition. For a bridge in an assumed worse deteriorated condition, the procedures (Methods 1 and 2) are repeated and the results are as shown in Tables 2.6 and 2.7 below.

Table 2.6. Inspection data and	condition index for "Bad	" bridge deck element	(Method 1)
			(

		Condition State 1		Condition	State 2	Condition	State 3	Condition	State 4	Use/
Defects/Element Condition	Total element quantity	Quantity	%	Quantity	%	Quantity	%	Quantity	%	lgnore Defect (1/0)
Delamination/Spall/Patched Area (1080)	11800	10250	87%	0	0%	1550	13%	0	0%	1
Exposed Rebar (1090)	11800	10700	91%	0	0%	1100	9%	0	0%	1
Efflorescence/ Rust Staining (1120)	11800	10550	89%	0	0%	1250	11%	0	0%	0
Cracking (RC and Other)(1130)	11800	10050	85%	0	0%	1750	15%	0	0%	1
Damage (7000)	11800	11800	100%	0	0%	0	0%	0	0%	1
Element (effective) quantity	11800	7400	63%	0	0%	4400	37%	0	0%	
STATUS (STRUCTURAL REVIEW)	ΟΚΑΥ									
CONDITION INDEX	75.02									
CEV	885200									
TEV	11800									
Index (Caltrans Method) =	75.02									

Table 2.7. Inspection data and condition index for "Bad" bridge deck element (Method 2)

			Condition State 1 Co		Condition State 2		State 3	Condition State 4	
Defects/Element Condition	Total element quantity	Quantity	%	Quantity	%	Quantity	%	Quantity	%
Delamination/Spall/Patched Area (1080)	11800	10870	92%	0	0%	930	8%	0	0%
Exposed Rebar (1090)	11800	10700	91%	0	0%	1100	9%	0	0%
Efflorescence/ Rust Staining (1120)	11800	11550	98%	0	0%	250	2%	0	0%
Cracking (RC and Other)(1130)	11800	10750	91%	0	0%	1050	9%	0	0%
Damage (7000)	11800	11800	100%	0	0%	0	0%	0	0%
Element (effective) quantity	11800	8720	74%	0	0%	3080	26%	0	0%
STATUS (STRUCTURAL REVIEW)	ΟΚΑΥ								
CONDITION INDEX	82.51								
CEV	973640								
TEV	11800								
Index (Caltrans Method) =	82.51								

Comparing the results from the two methods, it can be observed that Method 2 gives a slightly higher condition index than that of Method 1, with the difference more for bridge in a bad condition, than for that in a good condition.

In computing the element health index, it has been demonstrated that it is not necessary to include the element quantities in the calculations if unit costs are not to be used in determining the condition state weights. It should be noted that in FDOT's implementation of the AASHTO BMS, the new software calculates the health index based on only the element condition states and uses the 100%, 67%, 33%, 0% breakdown as shown for the linear relationship between the condition states and state weights.

2.2. Element importance weights

As demonstrated in the initial part of this chapter, computation of the bridge health index is basically an aggregation of the individual element condition indexes, weighted by the relative importance of each element. Estimates of the importance factors or weights for each element have been done using four methods: based on element replacement costs; based on element long-term costs; based on vulnerability to hazard risks; and based on the element definition in terms of class, category and type.

2.2.1. Element weights based on replacement costs

The first approach is to compute the element replacement costs based on the unit costs, and then find the ratio of each element replacement cost to the overall total bridge element replacement cost. These ratios will serve as the element weights based on element replacement costs. Sample calculation of such costs and ratios as element weights, are demonstrated in Table 2.8 for three bridges from the FDOT bridge inventory for 2009. From the calculations in Table 2.8, it could be seen that for Bridge ID 010104, the overall total bridge element replacement cost is \$28,181,661.50. This was utilized to compute the various element weights: The element "P/S Conc Column" has the highest element weight of 0.42, followed by "Bare Concrete Deck" with a weight of 0.23. The elements "Elastomeric Bearing" and "R/Conc Column" have weights of 0.11 and 0.10 respectively, while many other elements have very small weights. Using the bridge inventory, a variation among the estimates of weights for sample elements is shown in Figure 2.3

Table 2.9 shows the element weights, revised on a scale of 0 to 99 based on the element cost data from the 2009 bridge inventory; this shows only the elements from the old Pontis database, and not the new set of elements in BMS. It could be seen here that elements such as girders have weights ranging from 17 to 56 while the weights of column elements range from 7 to 31. Element nos. 30 (Corrugated/Orthotropic Deck), and 241 (Concrete Culvert) each has the highest weight of 63. The reason for these values is that the specific deck type (element no. 30) has a very high unit replacement cost while the culvert's cost for the culvert "barrel" is also very high relative to the cost of the wingwalls and other peripheral elements on the culvert. It can also be observed that primarily because their replacement costs are small, elements such as joints, bearings, railings, and moveable bridge elements all have very small importance weights.

Table 2.8. Sample calculations of importance weights based on bridge replacement costs

BRKEY	ELEMKEY	ELEMSHORT	QUANTITY	UnitMetric	Unit cost	TotalCost	ElemWt	TotalBridgeCost
010104	12	Bare Concrete Deck	9015.0	sq.m.	724.57	6,531,987.70		28,181,661.50
010104	109	P/S Conc Open Girder	3427.0	m.	3,476.19	11,912,918.10	0.42	
010104		R/Conc Column	64.0	ea.	43,122.08	2,759,813.27	0.10	
010104	215	R/Conc Abutment	45.0	m.	5,800.83	261,037.39	0.01	
010104	234	R/Conc Cap	334.0	m.	4,321.76	1,443,469.30	0.05	
010104	290	Channel	1.0	ea.	0.00	0.00	0.00	
010104	300	Strip Seal Exp Joint	65.0	m.	293.50	19,077.70	0.00	
010104	310	Elastomeric Bearing	276.0	ea.	11,261.85	3,108,270.51	0.11	
010104	321	R/Conc Approach Slab	2.0	ea.	29,166.44	58,332.87	0.00	
010104	331	Conc Bridge Railing	842.0	m.	867.80	,		
010104		Other Bridge Railing	842.0	m.	1,041.35	876,819.95	0.03	
010104	394	R/Conc Abut Slope Pr	26.2	sq.m.	1,468.31	38,468.23		
010104	396	Other Abut Slope Pro	291.0	sq.m.	1,284.86	373,892.81	0.01	
010104	475	R/Conc Walls	15.0	m.	4,315.24	64,728.61	0.00	
010104	580	Navigational Lights	1.0	ea.	2,156.10	2,156.10	0.00	
030029	38	Bare Concrete Slab	636.8	sq.m.	724.57	461,441.62	0.20	2,325,632.02
030029	204	P/S Conc Column	19.0	ea.	43,122.08	819,319.56	0.35	
030029		R/Conc Abutment	27.1	m.	5,800.83	157,359.14	0.07	
030029	234	R/Conc Cap	43.0	m.	4,321.76	185,736.47	0.08	
030029	290	Channel	1.0	ea.	0.00	0.00	0.00	
030029	301	Pourable Joint Seal	27.1	m.	293.50	7,961.86	0.00	
030029	321	R/Conc Approach Slab	2.0	ea.	29,166.44	58,332.87	0.03	
030029	331	Conc Bridge Railing	98.1	m.	867.80	85,171.26	0.04	
030029	396	Other Abut Slope Pro	415.0	sq.m.	1,284.86	533,212.25	0.23	
030029		R/Conc Walls		m.	4,315.24			
100243	12	Bare Concrete Deck	1408.6	sq.m.	724.57	1,020,627.59	0.13	7,702,840.85
100243		P/S Conc Open Girder	608.4		3,476.19	2,114,850.54		
100243	205	R/Conc Column	16.0	ea.	43,122.08	689,953.32	0.09	
100243		R/Conc Abutment	69.5		5,800.83	403,122.96		
100243		R/Conc Cap	69.5		4,321.76			
100243	301	Pourable Joint Seal	139.0	m.	293.50	40,793.70	0.01	
100243	310	Elastomeric Bearing	88.0		11,261.85	991,042.77	0.13	
100243	321	R/Conc Approach Slab	2.0	ea.	29,166.44	58,332.87	0.01	
100243		Conc Bridge Railing	104.2	m.	867.80	90,461.37	0.01	
100243	394	R/Conc Abut Slope Pr	1334.3	sq.m.	1,468.31	1,959,120.73	0.25	
100243	475	R/Conc Walls	7.9	m.	4,315.24	34,198.28	0.00	

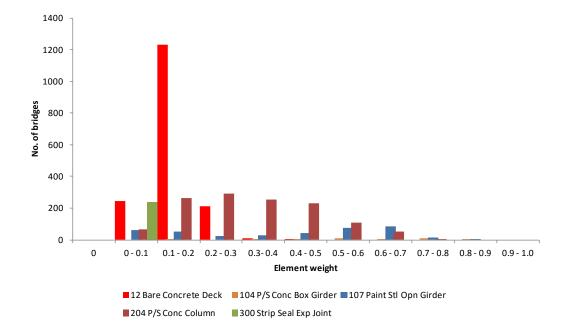


Figure 2.3. Variation in the weights based on element replacement cost for sample bridge elements.

Timber Abutment

Unpnt Stl Cap

Paint Stl Cap

P/S Conc Cap

R/Conc Cap

Other Mtl Abutment

R/C Sub Pile Cap/Ftg

0.1085

0.1248

0.2122

0.0079

0.0213

0.0112

0.0589

284

21

215

6

78

10

2352

11

12

21

1

2

1

6

216

217

220

230

231

233

234

Elemkey Old	ElemShortOld	Mean	Count	ElementWt (maxof99)	Elemkey Old	ElemShortOld	Mean	Count	ElementWr (maxof99)
12	Bare Concrete Deck	0.1487	1702	15	235	Timber Cap	0.0438	306	4
13	Unp Conc Deck/AC Ovl	0.0893	219	9	240	Metal Culvert	0.4365	77	43
28	Steel Deck/Open Grid	0.0255	93	3	241	Concrete Culvert	0.6363	554	63
29	Steel Deck/Conc Grid	0.0116	67	1	290	Channel	0.0000	2727	0
30	Corrug/Orthotpc Deck	0.6337	15	63	298	Pile Jacket Bare	0.0073	205	1
31	Timber Deck	0.0388	209	4	299	Pile Jacket/Cath Pro	0.0043	32	0
32	Timber Deck/AC Ovly	0.0517	19	5	300	Strip Seal Exp Joint	0.0021	242	0
38	Bare Concrete Slab	0.1666	415	16	301	Pourable Joint Seal	0.0054	2073	1
39	Unp Conc Slab/AC Ovl	0.1346	214	13	302	Compressn Joint Seal	0.0051	588	1
54	Timber Slab	0.0089	4	1	303	Assembly Joint/Seal	0.0017	95	0
55	Timber Slab/AC Ovly	0.0298	3	3	304	Open Expansion Joint	0.0052	97	1
98	Conc Deck on PC Pane	0.1268	52	13	310	Elastomeric Bearing	0.0947	1561	9
99	PS Conc Slab	0.1617	462	16	311	Moveable Bearing	0.0362	366	4
102	Paint Stl Box Girder	0.4378	66	43	312	Enclosed Bearing	0.0542	2	
104	P/S Conc Box Girder	0.5566	32	55	313	Fixed Bearing	0.0352	338	
105	R/Conc Box Girder	0.1717	4	17	320	P/S Conc Appr Slab	0.0415	1	
106	Unpnt Stl Opn Girder	0.5698	15	56	321	R/Conc Approach Slab	0.0211	2558	
107	Paint Stl Opn Girder	0.4020	387	40	330	Metal Rail Uncoated	0.0515	98	
109	P/S Conc Open Girder	0.3282	1466	32	331	Conc Bridge Railing	0.0261	2307	3
110	R/Conc Open Girder	0.2382	113	24	332	Timb Bridge Railing	0.0370	82	
111	Timber Open Girder	0.5156	258	51	333	Other Bridge Railing	0.0337	988	
112	Unpnt Stl Stringer	0.0594	230	6	334	Metal Rail Coated	0.0396	368	
112	Paint Stl Stringer	0.0394	84	5	386	Fender/Dolphin Uncoa	0.0062	500	
117	Timber Stringer	0.4504	3	45	387	P/S Fender/Dolphin	0.0082	82	
120	U/Stl Thru Truss/Bot	0.4304	1	22	389	Timber Fender/Dolphi	0.0089	48	
120	P/Stl Thru Truss/Bot	0.2218	19	11	389	Other Fender/Dolphin	0.0115	40	
121			19	25	390			48	
125	U/Stl Thru Truss/Top	0.2495	19	12	393	Blkhd Sew I Metal Unc R/Conc Abut Slope Pr	0.0074	958	
	P/Stl Thru Truss/Top			12				204	
131	Paint Stl Deck Truss	0.1780	3		395	Timber Abut Slope Pr	0.0722	-	
141	Paint Stl Arch	0.0778	2	8	396	Other Abut Slope Pro	0.1434	1362	
144	R/Conc Arch	0.2939	13	29	397	Drain. Syst Metal	0.0068	53	
146	Misc Cable Uncoated	0.3439	1	34	398	Drain. Syst Other	0.0034	121	0
147	Misc Cable Coated	0.1794	1	18	399	Other Xpansion Joint	0.0029	60	0
151	Unpnt Stl Floor Beam	0.0642	1	6	474	Walls Uncoated	0.0128	73	1
152	Paint Stl Floor Beam	0.0726	105	7	475	R/Conc Walls	0.0917	2799	9
154	P/S Conc Floor Beam	0.0188	1	2	476	Timber Walls	0.0659	279	7
155	R/Conc Floor Beam	0.1198	6	12	477	Other Walls	0.1988	109	20
156	Timber Floor Beam	0.0681	1	7	478	MSE Walls	0.0584	441	6
201	Unpnt Stl Column	0.2304	64	23	487	Sign Member Horiz	0.5540	1526	55
202	Paint Stl Column	0.2113	65	21	488	Sign Member Vertical	0.4452	1526	44
204	P/S Conc Column	0.3166	1273	31	495	Uncoat High Mast L.	0.8333	95	
205	R/Conc Column	0.1296	1164	13	496	Painted High Mast L.	0.8333	15	
206	Timber Column	0.0741	383	7	497	Galvan. High Mast L.	0.8333	127	
207	P/S Conc Holl Pile	0.1661	13	16	499	H. M. L. P. Found.	0.1701	238	
210	R/Conc Pier Wall	0.1497	206	15	540	Open Gearing	0.0320	60	
215	R/Conc Abutment	0.0701	2893	7	541	Speed Reducers	0.0151	50	1
040	Timehor Abutterst	0 4005	204	44	E 40	Chofte	0.0040	~~~	

Shafts

Brakes

Shaft Brgs and Coupl

Emergency Drive

Span Drive Motors

Hydraulic Pow er Unit

Hydraulic Piping Sys

542

543

544

545

546

547

548

Table 2.9. Importance weights based on element replacement costs

60

60

52

61

47

26

26

0.0042

0.0024

0.0006

0.0014

0.0027

0.0127

0.0009

0

0

0

0

0

1

0

Elemkey				ElementWt
Old	ElemShortOld	Mean	Count	(maxof99)
549	Hydraulic Cylinders	0.0060	20	1
550	Hopkins Frame	0.0076	20	1
560	Locks	0.0012	65	0
561	Live Load Shoes	0.0052	68	1
562	Counterw eight Suppor	0.0016	65	0
563	Acc Ladd & Plat	0.0035	107	0
564	Counterw eight	0.0031	68	0
565	Trun/Str and Cur Trk	0.0058	64	1
570	Transformers	0.0005	50	0
571	Submarine Cable	0.0048	63	0
572	Conduit & Junc. Box	0.0001	93	0
573	PLCs	0.0067	34	1
574	Control Console	0.0053	61	1
580	Navigational Lights	0.0005	135	0
581	Operator Facilities	0.0049	62	0
582	Lift Bridge Spec. Eq	0.0560	6	6
583	Swing Bridge Spec. E	0.0159	5	2
590	Resistance Barriers	0.0002	13	0
591	Warning Gates	0.0040	67	0
592	Traffic Signals	0.0017	67	0

Table 2.9. Importance weights based on element replacement costs (cont'd)

2.2.2. Element weights based on long-term costs

The second approach is to utilize the element long-term unit costs resulting from the optimization run under the network level preservation model. The unit cost employed was for the "Do Nothing" action at each element's worst condition state. The ratio is calculated for each element's long-term cost (unit cost times the element quantity) relative to the overall bridge long-term costs (sum of element long-term costs). These ratios will serve as the element importance weights based on long-term costs. Sample calculation of such costs and ratios as element weights, are demonstrated in Table 2.10 for three bridges from the FDOT bridge inventory for 2009. From the calculations in Table 2.10, it could be seen that for Bridge ID 010104, the total bridge long-term cost is \$ 18,739,391.08 (sum of element long-term costs), and it was utilized to compute the various element weights. The element "P/S Conc Open Girder" has the highest element weight of 0.51, followed by "Bare Concrete Deck" with a weight of 0.28, and many other elements have very small weights. Using the bridge inventory, a variation among the estimates of weights for sample elements is shown in Figure 2.4.

As previously done using the replacement costs, Table 2.11 shows the element weights, revised on a scale of 0 to 99, based on the element cost data from the 2009 bridge inventory. It could be seen here that elements such as girder elements have significant weights, ranging from 16 to 62, while the weights of deck and slab elements, excluding timber elements, range from 10 to 19. Element no. 30 (Corrugated/Orthotropic Deck) has a weight of 49. There are high values of element weights (ranging from 82 to 84) for the major components of sign structures, i.e., element nos. 495, 496, and 497, because these main components are relatively costlier on the long-term than the other sign components such as the foundation. It can also be observed that primarily because their long-term costs are small, elements such as joints, bearings, railings, and moveable bridge elements all have very small importance weights.

Table 2.10. Sample calculations of importance weights based on bridge element long-term costs

BRKEY	ELEMKEY	ELEMSHORT	QUANTITY	UnitMetric	Unit cost	TotalCost	ElemWt	TotalBridgeCost
010104	12	Bare Concrete Deck	9015.00	sq.m.	581.49	5,242,106.95	0.28	18,739,391.08
010104	109	P/S Conc Open Girder	3427.00	m.	2,806.66	9,618,425.19	0.51	
010104	205	R/Conc Column	64.00	ea.	10,061.84	643,957.75	0.03	
010104	215	R/Conc Abutment	45.00	m.	3,217.66	144,794.55	0.01	
010104	234	R/Conc Cap	334.00	m.	3,269.46	1,091,999.38	0.06	
010104	290	Channel	1.00	ea.	570,708.63	570,708.63	0.03	
010104	300	Strip Seal Exp Joint	65.00	m.	266.28	17,308.10	0.00	
010104	310	Elastomeric Bearing	276.00	ea.	1,640.34	452,734.50	0.02	
010104	321	R/Conc Approach Slab	2.00	ea.	23,381.41	46,762.82	0.00	
010104	331	Conc Bridge Railing	842.00	m.	706.16	594,583.41	0.03	
010104	333	Other Bridge Railing	842.00	m.	301.57	253,920.10	0.01	
010104	394	R/Conc Abut Slope Pr	26.20	sq.m.	56.39	1,477.43	0.00	
010104	396	Other Abut Slope Pro	291.00	sq.m.	69.40	20,194.37	0.00	
010104	475	R/Conc Walls	15.00	m.	2,521.82	37,827.32	0.00	
010104	580	Navigational Lights	1.00	ea.	2,590.57	2,590.57	0.00	
030029	38	Bare Concrete Slab	636.85	sq.m.	605.36	385,525.36	0.25	1,538,643.86
030029	204	P/S Conc Column	19.00	ea.	10,004.70	190,089.34	0.12	
030029	215	R/Conc Abutment	27.13	m.	3,217.66	87,285.38	0.06	
030029	234	R/Conc Cap	42.98	m.	3,269.46	140,511.55	0.09	
030029	290	Channel	1.00	ea.	570,708.63	570,708.63	0.37	
030029	301	Pourable Joint Seal	27.13	m.	356.23	9,663.53	0.01	
030029	321	R/Conc Approach Slab	2.00	ea.	23,381.41	46,762.82	0.03	
030029	331	Conc Bridge Railing	98.15	m.	706.16	69,306.40	0.05	
030029	396	Other Abut Slope Pro	415.00	sq.m.	69.40	28,799.40	0.02	
030029	475	R/Conc Walls	3.96	m.	2,521.82	9,991.46	0.01	
100243	12	Bare Concrete Deck	1408.60	sq.m.	581.49	819,082.83	0.23	3,547,871.49
100243	109	P/S Conc Open Girder	608.38	m.	2,806.66	1,707,518.81	0.48	
100243	205	R/Conc Column	16.00	ea.	10,061.84	160,989.44	0.05	
100243	215	R/Conc Abutment	69.49	m.	3,217.66	223,607.85	0.06	
100243	234	R/Conc Cap	69.49	m.	3,269.46	227,207.81	0.06	
100243	301	Pourable Joint Seal	138.99	m.	356.23	49,512.47	0.01	
100243	310	Elastomeric Bearing	88.00	ea.	1,640.34	144,350.13	0.04	
100243	321	R/Conc Approach Slab	2.00	ea.	23,381.41	46,762.82	0.01	
100243	331	Conc Bridge Railing	104.24	m.	706.16	73,611.12	0.02	
100243	394	R/Conc Abut Slope Pr	1334.27	sq.m.	56.39	75,242.77	0.02	
100243	475	R/Conc Walls	7.93	m.	2,521.82	19,985.43	0.01	

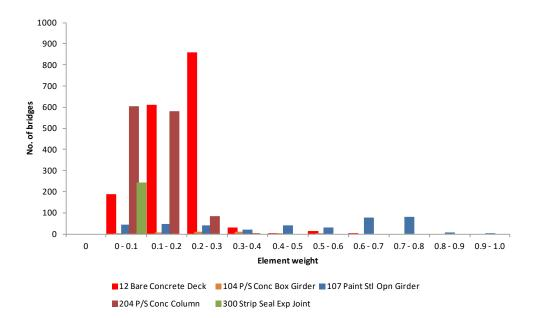


Figure 2.4. Variation in the weights based on element long-term cost for sample bridge elements.

Table 2.11. Importance weights based on element long-term costs

Elemkey Old	ElemShortOld	Mean	Count	ElementWt (maxof99)	Elemkey Old	ElemShortOld	Mean	Count	ElementW (maxof99)
12	Bare Concrete Deck	0.1950	1702	19	235	Timber Cap	0.0162	306	2
13	Bare Concrete Deck	0.0981	219	10	240	Metal Culvert	0.1877	77	19
28	Steel Deck/Open Grid	0.0320	94	3	241	Concrete Culvert	0.3239	554	32
29	Steel Deck/Conc Grid	0.0115	67	1	290	Channel	0.4265	2727	42
30	Corrug/Orthotpc Deck	0.4940	15	49	298	Pile Jacket Bare	0.0041	205	0
31	Timber Deck	0.0238	210	2	299	Pile Jacket/Cath Pro	0.0016	32	0
32	Timber Deck/AC Ovly	0.0431	19	4	300	Strip Seal Exp Joint	0.0030	242	0
38	Bare Concrete Slab	0.1942	416	19	301	Pourable Joint Seal	0.0094	2074	1
39	Unp Conc Slab/AC Ovl	0.1343	215	13	302	Compressn Joint Seal	0.0094	588	1
54	Timber Slab	0.0022	4	0	303	Assembly Joint/Seal	0.0026	95	0
55	Timber Slab/AC Ovly	0.0097	3	1	304	Open Expansion Joint	0.0061	97	1
98	Conc Deck on PC Pane	0.1752	52	17	310	Elastomeric Bearing	0.0233	1561	2
99	PS Conc Slab	0.1799	462	18	311	Moveable Bearing	0.0093	366	1
102	Paint Stl Box Girder	0.5060	66	50	312	Enclosed Bearing	0.0382	2	4
104	P/S Conc Box Girder	0.2690	32	27	313	Fixed Bearing	0.0137	338	1
105	R/Conc Box Girder	0.2230	4	22	320	P/S Conc Appr Slab	0.0405	1	4
106	Unpnt Stl Opn Girder	0.6290	15	62	321	R/Conc Approach Slab	0.0229	2558	2
107	Paint Stl Opn Girder	0.4583	388	45	330	Metal Rail Uncoated	0.0534	98	
109	P/S Conc Open Girder	0.4310	1466	43	331	Conc Bridge Railing	0.0321	2307	
110	R/Conc Open Girder	0.2665	114	26	332	Timb Bridge Railing	0.0274	82	
111	Timber Open Girder	0.1581	258	16	333	Other Bridge Railing	0.0110	988	
112	Unpnt Stl Stringer	0.0766	2	8	334	Metal Rail Coated	0.0295	368	
113	Paint Stl Stringer	0.0602	84	6	386	Fender/Dolphin Uncoa	0.0108	6	
117	Timber Stringer	0.1127	3	11	387	P/S Fender/Dolphin	0.0148	82	
120	U/Stl Thru Truss/Bot	0.2655	1	26	389	Timber Fender/Dolphi	0.0140	48	
120	P/Stl Thru Truss/Bot	0.0948	19	9	390	Other Fender/Dolphin	0.0177	5	
125	U/Stl Thru Truss/Top	0.3027	13	30	393	Blkhd Sew I Metal Unc	0.0068	48	
126	P/Stl Thru Truss/Top	0.1079	19	11	394	R/Conc Abut Slope Pr	0.0100	958	
131	Paint Stl Deck Truss	0.0763	3	8	395	Timber Abut Slope Pr	0.0011	204	
141	Paint Stl Arch	0.0956	2	9	396	Other Abut Slope Pro	0.0127	1363	
144	R/Conc Arch	0.0833	13	8	397	Drain. Syst Metal	0.0127	53	
144	Misc Cable Uncoated	0.3478	13	34	398	Drain. Syst Other	0.0062	121	
140	Misc Cable Coated	0.1724	1	17	399	Other Xpansion Joint	0.0033	60	
151	Unpnt Stl Floor Beam	0.0741	1	7	474	Walls Uncoated	0.0033	73	
152	Paint Stl Floor Beam	0.0741	105	7	474	R/Conc Walls	0.0416	2799	
152	P/S Conc Floor Beam	0.0229	103	2	475	Timber Walls	0.0251	2799	
155	R/Conc Floor Beam	0.0229	6	12	470	Other Walls	0.0201	110	
155	Timber Floor Beam	0.0242	1	2	477	MSE Walls	0.0661	441	
201	Unpnt Stl Column	0.0242	64	2	478	Sign Member Horiz	0.5190	1526	
				1		0			
202 204	Paint Stl Column P/S Conc Column	0.0146 0.1109	65 1273	11	488	Sign Member Vertical	0.4154 0.0656	1526 1513	
204		0.1109		4		Uncoat High Mast L.		95	
205	R/Conc Column Timber Column	0.0453	1164 383	3	495 496	Painted High Mast L.	0.8399	95	
							0.8529		
207	P/S Conc Holl Pile R/Conc Pier Wall	0.0749 0.0347	13 207	7	497	Galvan. High Mast L. H. M. L. P. Found.	0.8332	127 238	
210			207	3 5	499		0.1663		
215	R/Conc Abutment	0.0508	2893		540	Open Gearing	0.0428	60	
216	Timber Abutment	0.0440	284	4	541	Speed Reducers	0.0203	50	
217	Other Mtl Abutment	0.0569	21	6	542	Shafts	0.0055	60	
220	R/C Sub Pile Cap/Ftg	0.0180	215	2	543	Shaft Brgs and Coupl	0.0033	60	
230	Unpnt Stl Cap	0.0097	6	1	544	Brakes	0.0011	52	
231	Paint Stl Cap	0.0304	78	3	545	Emergency Drive	0.0022	61	
233	P/S Conc Cap	0.0106	10	1	546	Span Drive Motors	0.0042	47	
234	R/Conc Cap	0.0664	2352	7	547	Hydraulic Pow er Unit	0.0179	26	2

Elemkey				ElementWt
Old	ElemShortOld	Mean	Count	(maxof99)
548	Hydraulic Piping Sys	0.0007	26	0
549	Hydraulic Cylinders	0.0088	20	1
550	Hopkins Frame	0.0018	20	0
560	Locks	0.0020	65	0
561	Live Load Shoes	0.0038	68	0
562	Counterw eight Suppor	0.0013	65	0
563	Acc Ladd & Plat	0.0031	107	0
564	Counterw eight	0.0020	68	0
565	Trun/Str and Cur Trk	0.0078	64	1
570	Transformers	0.0001	50	0
571	Submarine Cable	0.0020	63	0
572	Conduit & Junc. Box	0.0002	93	0
573	PLCs	0.0060	34	1
574	Control Console	0.0060	61	1
580	Navigational Lights	0.0010	135	0
581	Operator Facilities	0.0054	62	1
582	Lift Bridge Spec. Eq	0.0395	6	4
583	Swing Bridge Spec. E	0.0171	5	2
590	Resistance Barriers	0.0003	13	0
591	Warning Gates	0.0039	67	0
592	Traffic Signals	0.0016	67	0

Table 2.11. Importance weights based on element long-term costs (cont'd)

2.2.3. Element weights based on vulnerability to hazards

In a previous research effort sponsored by FDOT on vulnerability of bridges to natural and manmade hazards in Florida, each element was assessed and assigned a vulnerability index on a scale of 0 to 5 (Sobanjo and Thompson, 2012). The results are first summarized in Table 2.12 for the following hazards: tornadoes and strong winds; hurricane (non-coastal bridges) cat 3; hurricane (coastal bridges) cat 3; wildfires; flooding; truck collision; vessel collision; and overhead collision. By assigning some importance points to each hazard, a set of relative weights was established for each type of hazard. These relative weights are then utilized to compute a weighted average importance weight for each element. The weight is finally converted to a scale of 0 to 99. It should be noted that the study was done using the old Pontis elements, thus the old element numbers had to be matched to equivalent new elements. As shown in Table 2.12, it was observed that element importance weights based on vulnerability to hazards are relatively high for most elements, particularly when compared to the importance weights derived from the element replacement and long-term costs. The primary reason for the high importance weights is that all elements are vulnerable to one hazard or the other. To account for the new elements with no direct match to the old Pontis elements, some assignments were done based on similarities and functions of the elements as shown in Table 2.13.

2.2.4. Element weights based on combined cost and vulnerability factors

As shown in Table 2.14, the importance weights derived from the three approaches (element replacement costs, element long-term costs, and hazard vulnerability) are utilized to compute simple and weighted average values for the element importance weights. The relative importance of each approach is reflected in the weighted average. The computed values shown in Table 2.14 can be used as a default set of values which can be modified by the user. In Table 2.14, the element long-term costs are weighted four times more important as the vulnerability index while the element replacement cost is ignored. Figure 2.5 portrays the overall variation in the assigned element weights, with most elements in the 11 to 20 range. It can be seen that under this approach some girder, beam, and stringer elements have relatively large weights (as high as 62). Elements in sign structures also have large weights (as high as 76) due to the reasons mentioned earlier under the previous approaches considering costs and they are also

very vulnerable to some hazards. But in this approach, most of the elements have weights that are not minimal; elements with zero or near zero importance weights in the previous approaches, particularly, the movable bridge elements, now have some weights indicated.

2.2.5. Element weights based on BMS classification

Another approach considered used the new BMS element definitions in terms of the classification of the element (BME, NBE, or ADE), category, and element type. As shown in Table 2.15, a basic evaluation of the elements by class would suggest that NBE elements are the most important elements, as they are used in the final compilation of the inventory condition on a national basis. Within the NBE class, a look at the categories indicates that all elements except category q (railings), assigned a low score of 20, are very important in computing the overall health of the bridge. Most of the other NBE elements are assigned the maximum 100 score, except for the bearings, which are assigned a score of 80. The BME elements (joints and approach slabs) are considered not critical and assigned a score of 40. The class of ADE elements is further refined by category and element type to assign the scores.

2.2.6. Review of element weights by FDOT

During the course of the study, the FDOT made slight revisions to the element numbers and listing. Finally, FDOT engineers reviewed the calculated element weights, as well as the weights based on element BMS classification. The calculated element weights are the same as those computed using the combined cost and vulnerability factors. FDOT then assigned another set of element weights for a few of the elements based on engineering judgment. These element weights are summarized in Table 2.16, including the final set of recommended element weights (last column) for BMS implementation.

			hazard points			60	10		30	30		190	
			hazard relative w eight	0.05	0.11	0.32	0.05	0.16	0.16	0.16	0.00		
Elemkey Old	ElemShortOld	Elemkey New	ElemNameNew	TORNADO/ STRONG WINDS	HURRICANE (NON-COASTAL BRIDGES) CAT 3	HURRICANE (COASTAL BRIDGES) CAT 3	WILDFIRES	FLOODING	TRUCK COLLISION	VESSEL COLLISION	OVERHEAD COLLISION	Weighted Index (maxof5)	Weighted Index (maxof99)
12	Bare Concrete Deck	12	Reinforced Concrete Deck	1	1	5	1	1	3	1	3	2.6	51
13	Unp Conc Deck/AC Ovl	13	Prestressed Concrete Deck	1	1	5	1	1	3	1	3	2.6	51
		15	Prestressed Concrete Top Flange (Slab)										
			Reinforced Concrete Top Flange										
28	Steel Deck/Open Grid		Steel Deck with Open Grid	1	1	5	1	1	3	1	3	2.6	51
29	Steel Deck/Conc Grid		Steel Deck with Concrete Filled Grid	1	1	5	1	1	3	1	3	2.6	51
30	Corrug/Orthotpc Deck	30	Steel Deck Corrugated/Orthotropic/Etc	1	1	5	1	1	3	1	3	2.6	51
31	Timber Deck	31	Timber Deck	2	1	5	5	2	3	1	3	3.0	59
38	Bare Concrete Slab	38	Reinforced Concrete Slab	1	1	5	1	1	3	1	3	2.6	51
54	Timber Slab	54	Timber Slab	2	1	5	5	2	3	1	3	3.0	59
		60	Other Deck										
		65	Other Slab										
98	Conc Deck on PC Pane	98	Concrete Deck on Precast Deck Panels	1	1	5	1	1	3	1	3	2.6	51
99	PS Conc Slab	99	Prestressed Concrete Slab (Sonovoid)	1	1	5	1	1	3	1	3	2.6	51
102	Paint Stl Box Girder	102	Steel Closed Web/Box Girder	1	0.5	5	2	2	5	2	5	3.2	64
104	P/S Conc Box Girder	104	Prestressed Concrete Closed Web/Box Girder	1	0.5	5	2	1	5	2	5	3.1	60
105	R/Conc Box Girder	105	Reinforced Concrete Closed Web/Box Girder	1	0.5	5	2	1	5	2	5	3.1	60
106	Unpnt Stl Opn Girder	106	Other Material Closed Web/Box Girder	1	0.5	5	2	1	5	2	5	3.1	60
107	Paint Stl Opn Girder	107	Steel Open Girder/Beam	2	0.5	5	2	2	5	2	5	3.3	65
109	P/S Conc Open Girder	109	Prestressed Open Girder/Beam	1	0.5	5	1	1	5	2	5	3.0	59
110	R/Conc Open Girder	110	Reinforced Concrete Open Girder/Beam	1	0.5	5	1	1	5	2	5	3.0	59
111	Timber Open Girder	111	Timber Open Girder/Beam	2	0.5	5	5	2	5	2	5	3.4	68
112	Unpnt Stl Stringer	112	Other Material Open Girder/Beam	1	0.5	5	1	1	5	2	5	3.0	59
113	Paint Stl Stringer	113	Steel Stringer	2	0.5	5	2	2	5	2	5	3.3	65
		115	Prestressed Concrete Stringer										
		116	Reinforced Concrete Stringer										
117	Timber Stringer	117	Timber Stringer	3	0.5	5	5	2	5	2	5	3.5	69
		118	Other Material Stringer										
120	U/Stl Thru Truss/Bot	120	Steel Truss	4	0.5	4	2	2	3	1	3	2.6	51
		135	Timber Truss										
		136	Other Material Truss										
141	Paint Stl Arch	141	Steel Arch	2	0.5	4	2	2	3	1	3	2.5	49
		142	Other Material Arch										
		143	Prestressed Concrete Arch										
144	R/Conc Arch	144	Reinforced Concrete Arch	1	0.5	4	1	1	3	1	3	2.2	44
		145	Masonry Arch										
146	Misc Cable Uncoated	146	Timber Arch	1	0.5	4	5	2	3	1	3	2.6	51
147	Misc Cable Coated	147	Steel Main Cables	4	0.5	4	2	3	3	1	3	2.7	54
		148	Secondary Steel Cables										
		149	Other Material Secondary Cable										

Table 2.12. Assigned Element importance weights based on vulnerability to hazard risks

			hazard points	10					30	30	0	190	
			hazard relative w eight	0.05	0.11	0.32	0.05	0.16	0.16	0.16	0.00		
Elemkey Old	ElemShortOld	Elemkey New	ElemNameNew	TORNADO/ STRONG WINDS	HURRICANE (NON-COASTAL BRIDGES) CAT 3	HURRICANE (COASTAL BRIDGES) CAT 3	WILDFIRES	FLOODING	TRUCK COLLISION	VESSEL COLLISION	OVERHEAD COLLISION	Weighted Index (maxof5)	Weighted Index (maxof99)
152	Paint Stl Floor Beam	152	Steel Floor Beam	3	0.5	5	2	2	3	1	3	2.8	56
154	P/S Conc Floor Beam		Prestressed Concrete Floor Beam	2	0.5	5	1	1	3	1	3	2.6	51
155	R/Conc Floor Beam		Reinforced Concrete Floor Beam	2	0.5	5	1	1	5	1	3	2.9	57
156	Timber Floor Beam		Timber Floor Beam	3	0.5	5	5	2	5	1	3	3.3	66
			Other Material Floor Beam										
			External Post Tensioning Duct										
			Steel Pin and Pin & Hanger Assembly or Both Steel Gusset Plate										
202	Paint Stl Column		Steel Column	3	1	3	2	2	3	1	3	2.3	45
EUE			Other Material Column	Ű		Ű	-	-	Ű		Ŭ	2.0	-10
204	P/S Conc Column		Prestressed Concrete Column	2	1	3	1	1	3	1	3	2.0	40
	R/Conc Column	205	Reinforced Concrete Column	2	1	3	1	1	3	1	3	2.0	40
206	Timber Column	206	Timber Column	3	1	3	5	2	3	1	3	2.4	48
207	P/S Conc Holl Pile	207	Steel Tow er	2	1	3	1	2	3	1	3	2.2	43
			Timber Trestle										
210	R/Conc Pier Wall		Reinforced Concrete Pier Wall	1	2	3	1	3	1	1	1	2.1	41
			Other Material Pier Wall										
			Timber Pier Wall										
215	R/Conc Abutment		Masonry Pier Wall	1	2	3	1	3	2	1	1	2.2	44
	Timber Abutment		Reinforced Concrete Abutment Timber Abutment	2	2	3	5	3	2	1	1	2.2	44
	Other Mtl Abutment	_	Masonry Abutment	1	2	3		3	2	1	1	2.3	49
211			Other Material Abutment			Ű		Ŭ	-			2.2	
			Steel Abutment										
220	R/C Sub Pile Cap/Ftg	220	Reinforced Concrete Pile Cap/Footing	1	1	3	1	4	1	1	1	2.1	42
		225	Steel Pile										
		226	Prestressed Concrete Pile										
			Reinforced Concrete Pile										
			Timber Pile										
			Other Material Pile										
	Paint Stl Cap	_	Steel Pier Cap	1	1	3	2	3	1	1	1	2.0	40
	P/S Conc Cap		Prestressed Concrete Pier Cap	1	1	3	1	3	1	1	1	1.9 1.9	39 39
	R/Conc Cap Timber Cap		Reinforced Concrete Pier Cap Timber Pier Cap	2	1	3	5	3	1	1	1	2.2	39 44
200			Other Material Pier Cap	<u> </u>		3	5	3	1	1		2.2	44
240	Metal Culvert		Steel Culvert	1	3	4	2	4	1	1	1	2.7	53
	Concrete Culvert	_	Reinforced Concrete Culvert	1	3	4	1	4	0	1	0	2.5	49
			Timber Culvert		-				-			-	
		243	Other Culvert										
			Masonry Culvert										
		245	Prestressed Concrete Culvert										

Table 2.12. Assigned Element importance weights based on vulnerability to hazard risks (cont'd)

Table 2.12. Assigned Element importance weights based on vulnerability to hazard risks (cont'd)

			hazard points	. 10	20	60	10	30	30	30	0	190	
			hazard relative w eight	0.05	0.11	0.32	0.05	0.16	0.16	0.16	0.00		
Elemkey Old	ElemShortOld	Elemkey New	ElemNameNew	TORNADO/ STRONG WINDS	HURRICANE (NON-COASTAL BRIDGES) CAT 3	HURRICANE (COASTAL BRIDGES) CAT 3	WILDFIRES	FLOODING	TRUCK COLLISION	VESSEL COLLISION	OVERHEAD COLLISION	Weighted Index (maxof5)	Weighted Index (maxof99)
290	Channel	290	Channel	3	3	5	2	5	1	1	1	3.3	65
		291	Channel Protection Devices										
			Prestressed Concrete Hollow Core Pile										
298	Pile Jacket Bare		Pile Jacket	3	2	4	2	4	1	1	1	2.7	53
300	Strip Seal Exp Joint		Strip Seal Expansion Joint	2	1	4	4	3	3	1	3	2.8	55
301	Pourable Joint Seal		Pourable Joint Seal	2	1	4	4	3	3	1	3	2.8	55
302 303	Compressn Joint Seal Assembly Joint/Seal		Compression Joint Seal Assembly Joint with Seal	2	1	4	4	3	3	1	3	2.8 2.8	55 55
303	Open Expansion Joint		Open Expansion Joint	2	1	4	4	3	3	1	3	2.8	55
004	Open Expansion Joint		Assembly Joint without Seal	2			-	5	5		5	2.0	
			Other Joint										
310	Elastomeric Bearing		Elastomeric Bearing	2	1	4	4	3	3	1	3	2.8	55
311	Moveable Bearing		Movable Bearing (roller, sliding, etc.)	2	1	4	4	3	3	1	3	2.8	55
312	Enclosed Bearing	312	Enclosed/Concealed Bearing	2	1	4	4	3	3	1	3	2.8	55
313	Fixed Bearing	313	Fixed Bearing	2	1	4	4	3	3	1	3	2.8	55
			Pot Bearing										
			Disk Bearing										
			Other Bearing										
320	P/S Conc Appr Slab		Prestressed Concrete Approach Slab	1	2	5 5	1	4 4	1	1	1	2.8 2.8	56 56
321 330	R/Conc Approach Slab Metal Rail Uncoated		Reinforced Concrete Approach Slab Metal Bridge Railing	4	2	5	3	4	3	1	3	2.8	58
	Conc Bridge Railing		Reinforced Concrete Bridge Railing	4	2	5	2	1	3	1	3	2.9	57
	Timb Bridge Railing		Timber Bridge Railing	4	2	5	5	1	3	1	3	3.1	60
	Other Bridge Railing		Other Bridge Railing	4	2	5	4	1	3	1	3	3.0	59
334	Metal Rail Coated	_	Masonry Bridge Railing	4	2	5	2	1	3	1	3	2.9	57
386	Fender/Dolphin Uncoa	386	Fender/Dolphin System (Metal)	2	2	5	2	3	0	5	0	3.3	65
387	P/S Fender/Dolphin	387	Fender/Dolphin System (Prestressed Concrete)	2	2	5	2	3	0	5	0	3.3	65
			Fender/Dolphin System (Reinforced Concrete)										
	Timber Fender/Dolphi		Fender/Dolphin System (Timber)	2	2	5	5	3	0	5	0	3.4	68
390	Other Fender/Dolphin		Fender/Dolphin System (Other material)	2	2	5	4	3	0	5	0	3.4	67
	Blkhd Sew I Metal Unc		Bulkhead/Seaw all	2	2	5	1	3	0	1	0	2.6	51
394	R/Conc Abut Slope Pr		Abutment Slope Protection (Reinforced or Plain Concrete)	2	2	5 5	1 5	4	2	1	1	3.1 3.3	60
395 396	Timber Abut Slope Pr Other Abut Slope Pro		Abutment Slope Protection (Timber) Abutment Slope Protection (Other material)	3	2	5	5	4 4	2	1	1	3.3	66 64
396	Drain. Syst Metal	_	Metal Drainage System	2	2	4	4	4	1	0	1	2.3	45
398	Drain. Syst Other		Other Material Drainage System	2	1	4	3	3	1	0	1	2.3	45
474	Walls Uncoated		Wingwall/Retaining Wall (Metal)	2	3	4	2	4	2	0	1	2.7	54
475	R/Conc Walls		Wingwall/Retaining Wall (Reinforced or Plain Concrete)	2	3	4	1	4	2	0	1	2.7	53
476	Timber Walls		Wingwall/Retaining Wall (Timber)	3	3	4	5	4	2	0	1	2.9	58
477	Other Walls		Wingw all/Retaining Wall (Other material)	2	3	4	4	4	2	0	1	2.8	56
478	MSE Walls	478	Mechanically Stabilized Earth Wall	2	3	4	2	4	2	0	1	2.7	54

29

Table 2.12. Assigned Element importance weights based on vulnerability to hazard risks (cont'd)

			hazard points		-		-			30		190	
			hazard relative w eight	0.05	0.11	0.32	0.05	0.16	0.16	0.16	0.00		<u> </u>
Elemkey Old	, ElemShortOld	Elemkey New	ElemNameNew	TORNADO/ STRONG WINDS	HURRICANE (NON-COASTAL BRIDGES) CAT 3	HURRICANE (COASTAL BRIDGES) CAT 3	WILDFIRES	FLOODING	TRUCK COLLISION	VESSEL COLLISION	OVERHEAD COLLISION	Weighted Index (maxof5)	Weighted Index (maxof99)
			Mast Arm Foundation										
			Mast Arm Vertical Member										
			Mast Arm Horizontal Member										
487	Sign Member Horiz		Overlane Sign Structure Horizontal Member	4	4	4	2	1	1	0	0	2.3	46
488	Sign Member Vertical		Overlane Sign Structure Vertical Member	4	4	4	2	1	1	0	0	2.3	46
			Overlane Sign Structure Foundation										
496	Painted High Mast L.		High Mast Light Poles	4	4	4	2	1	1	0	0	2.3	46
499	H. M. L. P. Found.		High Mast Light Pole Foundation	4	4	4	2	1	1	0	0	2.3	46
			Wearing Surfaces										
		515 \$	Steel Protective Coating										
		516 I	Paint on Steel										
		517 \	Weathering Steel Patina										
		518 0	Galvanized or Metalized Steel										
		519 (Other Steel Protective Coatings										
		520 (Concrete Reinforcing Steel Protective System										
		521 (Concrete Protective Coating										
540	Open Gearing	540 (Open Gearing	3	2	4	3	4	1	1	0	2.7	54
541	Speed Reducers	541 \$	Speed Reducers	3	2	4	3	4	1	1	0	2.7	54
542	Shafts	542 \$	Shafts	3	2	4	3	4	1	1	0	2.7	54
543	Shaft Brgs and Coupl	543 \$	Shaft Bearing/Shaft Couplings	3	2	4	3	4	1	1	0	2.7	54
544	Brakes		Brakes	3	2	4	3	4	1	1	0	2.7	54
545	Emergency Drive	545 I	Emergency Drive and Back Up Pow er System	3	2	4	3	4	1	1	0	2.7	54
546	Span Drive Motors	546 \$	Span Drive Motors	3	2	4	3	4	1	1	0	2.7	54
547	Hydraulic Power Unit	547 I	Hydraulic Pow er Units	3	2	4	3	4	1	1	0	2.7	54
548	Hydraulic Piping Sys		Hydraulic Piping Systems	3	2	4	3	4	1	1	0	2.7	54
549	Hydraulic Cylinders		Hydraulic Cylinders/Motors/Rotary Actuators	3	2	4	3	4	1	1	0	2.7	54
550	Hopkins Frame		Hopkins Frame	3	2	4	3	4	1	1	0	2.7	54
560	Locks		Span Locks/Toe Locks/Heel Stops/Tail Locks	3	2	4	3	4	1	1	0	2.7	54
561	Live Load Shoes		Live Load Shoes/Strike Plates/Buffer Cylinders	3	2	4	3	4	1	1	0	2.7	54
562	Counterw eight Suppor		Counterw eight Support	3	2	4	3	4	1	1	0	2.7	54
	Acc Ladd & Plat		Access Ladders & Platform (Other material)	3	2	4	3	4	1	1	0	2.7	54
			Access Ladders & Platforms (movable bridge support syste										
564	Counterw eight		Counterw eight	3	2	4	3	4	1	1	0	2.7	54
565	Trun/Str and Cur Trk		Trunnion/Straight and Curved Track	3	2	4	3	4	1	1	0	2.7	54
570	Transformers		Transformers and Thyristors	3	2	4	3	4	1	1	0	2.7	54
571	Submarine Cable		Submarine Cable	3	2	4	3	4	1	1	0	2.7	54
572	Conduit & Junc. Box		Conduit & Junction Boxes (Misc. superstructure elements)	3	2	4	3	4	1	1	0	2.7	54
			Conduit & Junction Boxes (Movable bridge control system)	3	2	4	3	4	1	1	0	2.7	54
573	PLCs		Programmable Logic Controllers	3	2	4	3	4	1	1	0	2.7	54
574	Control Console		Control Console	3	2	4	3	4	1	1	0	2.7	54
	Navigational Lights		Navigational Light System (Misc. substructure elements)	4	2	4	3	4	1	1	0	2.8	55
000			Navigational Light System (Movable bridge control system)		~		Ŭ				Ŭ	2.0	
581	Operator Facilities		Operator Facilities	4	5	4	3	4	1	1	0	3.1	61
	Lift Bridge Spec. Eq		Lift Bridge Specific Equipment	3	2	4 4	3	4	1	1	0	2.7	54
583	Sw ing Bridge Spec. E		Sw ing Bridge Specific Equipment	3	2	4	3	4	1	1	0	2.7	54
590	Resistance Barriers		Resistance Gates	3	2	4 4	3	4	1	1	0	2.7	54
590	Warning Gates		Warning Gates	4	5	4 4	3	4	1	1	0	3.1	54 61
591	Traffic Signals		Traffic Signals	4	5	4	3	4	1	1	0	3.1	61

Table 2.13. Assumed equivalent elements for costs and hazard risk

			Assumed equivalent element
Elemkey		Elemkey	•
New	ElemNameNew	New	ElemNameNew
	Prestressed Concrete Top Flange (Slab)		Reinforced Concrete Slab
	Reinforced Concrete Top Flange		Reinforced Concrete Deck
	Other Deck		Reinforced Concrete Deck
	Other Slab		Reinforced Concrete Slab
	Prestressed Concrete Stringer		Prestressed Open Girder/Beam
	Reinforced Concrete Stringer		Reinforced Concrete Open Girder/Beam
	e e e e e e e e e e e e e e e e e e e		
	Other Material Stringer Timber Truss		Prestressed Concrete Stringer Steel Truss
	Other Material Truss		Steel Truss
			Reinforced Concrete Arch
	Other Material Arch Prestressed Concrete Arch		Reinforced Concrete Arch
	Masonry Arch		Reinforced Concrete Arch
	Timber Arch		Reinforced Concrete Arch
	Secondary Steel Cables		Steel Main Cables
	Other Material Secondary Cable		Steel Main Cables
	Other Material Floor Beam		Reinforced Concrete Floor Beam
	External Post Tensioning Duct		Steel Main Cables
	Steel Pin and Pin & Hanger Assembly or Both		Elastomeric Bearing
	Steel Gusset Plate		Elastomeric Bearing
203	Other Material Column	202	Steel Column
208	Timber Trestle	206	Timber Column
211	Other Material Pier Wall	210	Reinforced Concrete Pier Wall
212	Timber Pier Wall	210	Reinforced Concrete Pier Wall
213	Masonry Pier Wall	210	Reinforced Concrete Pier Wall
218	Other Material Abutment	215	Reinforced Concrete Abutment
219	Steel Abutment	215	Reinforced Concrete Abutment
225	Steel Pile	202	Steel Column
226	Prestressed Concrete Pile	204	Prestressed Concrete Column
227	Reinforced Concrete Pile	205	Reinforced Concrete Column
228	Timber Pile	206	Timber Column
229	Other Material Pile	204	Prestressed Concrete Column
236	Other Material Pier Cap	234	Reinforced Concrete Pier Cap
242	Timber Culvert	240	Steel Culvert
243	Other Culvert	240	Steel Culvert
244	Masonry Culvert	240	Steel Culvert
	Prestressed Concrete Culvert	241	Reinforced Concrete Culvert
291	Channel Protection Devices	386	Fender/Dolphin System (Metal)
297	Prestressed Concrete Hollow Core Pile		Prestressed Concrete Pile
305	Assembly Joint without Seal		Assembly Joint with Seal
	Other Joint		Assembly Joint with Seal
	Pot Bearing		Elastomeric Bearing
	Disk Bearing		Elastomeric Bearing
	Other Bearing		Elastomeric Bearing
	Fender/Dolphin System (Reinforced Concrete)		Fender/Dolphin System (Prestressed Concrete)
	Mast Arm Foundation	001	
	Mast Arm Vertical Member		
	Mast Arm Horizontal Member		
	Overlane Sign Structure Foundation		
	Wearing Surfaces		
	Steel Protective Coating		
	Paint on Steel		
	Weathering Steel Patina		
	Galvanized or Metalized Steel		
	Other Steel Protective Coatings		
	e e e e e e e e e e e e e e e e e e e		
	Concrete Reinforcing Steel Protective System		
	Concrete Protective Coating		
	Access Ladders & Platforms (movable bridge support system)		
	Conduit & Junction Boxes (Movable bridge control system)		
580	Navigational Light System (Movable bridge control system)		

32

Table 2.14. Assigned Element importance weights based on replacement cost, long-term cost, and hazard risk

			Index Source Weights:	0	0.8	0.2	0	
					Element	importance w eights	(0 - 99)	
Elemkey Old	ElemShortOld	Elemkey New	ElemNameNew	Based on element replacement cost	Based on element long term cost	Based on element vulnerability to hazard risks	Simple Average Index	Weghted Averag
12	Bare Concrete Deck	-	Reinforced Concrete Deck	15	19	51	28	25
12	Unp Conc Deck/AC Ovl		Prestressed Concrete Deck	9	10	51	23	18
13			Prestressed Concrete Top Flange (Slab)	16	10 19	51	23	25
			Reinforced Concrete Top Flange	15	19	51	29	25
20	Steel Deck/Open Grid		Steel Deck with Open Grid	3	3	51	19	13
28 29	Steel Deck/Conc Grid		Steel Deck with Concrete Filled Grid	1	3 1	51	19	13
30				63	49	51	54	49
30	Corrug/Orthotpc Deck Timber Deck		Steel Deck Corrugated/Orthotropic/Etc Timber Deck	4	49	59	22	13
38	Bare Concrete Slab		Reinforced Concrete Slab	16	19	59	22	25
30 54	Timber Slab		Timber Slab	1	0	59	29	12
54			Other Deck	15	19	59	20	25
			Other Slab	15	19	51	20	25
00	Cana Daak an DC Dana							
98	Conc Deck on PC Pane		Concrete Deck on Precast Deck Panels	13	17	51	27	24
99 102	PS Conc Slab Paint Stl Box Girder		Prestressed Concrete Slab (Sonovoid)	16 43	18 50	51 64	28 52	25 53
-			Steel Closed Web/Box Girder Prestressed Concrete Closed Web/Box Girder	55	27	60	47	34
104	P/S Conc Box Girder		Reinforced Concrete Closed Web/Box Girder		27		33	
105	R/Conc Box Girder			17	62	60	59	30
106	Unpnt Stl Opn Girder		Other Material Closed Web/Box Girder	56	45	60	59	62
107	Paint Stl Opn Girder		Steel Open Girder/Beam	40		65		49
109	P/S Conc Open Girder		Prestressed Open Girder/Beam	32	43	59	45	46
110	R/Conc Open Girder		Reinforced Concrete Open Girder/Beam	24	26	59	36	33
111	Timber Open Girder		Timber Open Girder/Beam	51	16	68	45	26
112	Unpnt Stl Stringer		Other Material Open Girder/Beam	6	8	59	24	18
113	Paint Stl Stringer		Steel Stringer	5	6	65	25	18
			Prestressed Concrete Stringer	32	43	59	45	46
4.47	T 1 011		Reinforced Concrete Stringer	24	26	59	36	33
117	Timber Stringer		Timber Stringer	45	11	69	42	23
100			Other Material Stringer	32	43	59	45	46
120	U/Stl Thru Truss/Bot		Steel Truss	22	26	51	33	31
			Timber Truss	22	26	51	33	31
	DI COLA I		Other Material Truss	22	26	51	33	31
141	Paint Stl Arch		Steel Arch	8	9	49	22	17
			Other Material Arch	29	8	44	27	15
	D/O A I		Prestressed Concrete Arch	29	8	44	27	15
144	R/Conc Arch		Reinforced Concrete Arch	29	8	44	27	15
			Masonry Arch	29	8	44	27	15
146	Misc Cable Uncoated		Timber Arch	29	34	51	38	37
147	Misc Cable Coated		Steel Main Cables	18	17	54	30	24
			Secondary Steel Cables	18	17	54	30	24
		149	Other Material Secondary Cable	18	17	54	30	24

Table 2.14 Assigned Element in	anartance weights based or	n ranlacament cost lang	-term cost, and hazard risk (Cont'd)
Table 2.14. Assigned Liement II	ipolitance weights based of	i replacement cost, iong	-term cost, and hazard risk (com u)

			Index Source Weights:	0	0.8	0.2	C)
					Element	importance w eights	(0 - 99)	-
						Based on element		
Elemkey		Elemkey		Based on element	Based on element	vulnerability to	Simple Average	Weghted Averag
Old	ElemShortOld	New	ElemNameNew	replacement cost	long term cost	hazard risks	Index	Index
152	Paint Stl Floor Beam	152	Steel Floor Beam	7	7	56	23	17
154	P/S Conc Floor Beam	154	Prestressed Concrete Floor Beam	2	2	51	18	12
155	R/Conc Floor Beam	155	Reinforced Concrete Floor Beam	12	12	57	27	21
156	Timber Floor Beam	156	Timber Floor Beam	7	2	66	25	15
		157	Other Material Floor Beam	12	12	57	27	21
		158	External Post Tensioning Duct	18	17	54	30	24
		161	Steel Pin and Pin & Hanger Assembly or Both	9	2	55	22	13
		162	Steel Gusset Plate	9	2	55	22	13
202	Paint Stl Column	202	Steel Column	21	1	45	22	10
		203	Other Material Column	21	1	45	22	10
204	P/S Conc Column	204	Prestressed Concrete Column	31	11	40	27	17
205	R/Conc Column	205	Reinforced Concrete Column	13	4	40	19	11
206	Timber Column	206	Timber Column	7	3	48	19	12
207	P/S Conc Holl Pile	207	Steel Tow er	16	7	43	22	14
		208	Timber Trestle	7	3	48	19	12
210	R/Conc Pier Wall	210	Reinforced Concrete Pier Wall	15	3	41	20	11
		211	Other Material Pier Wall	15	3	41	20	11
		212	Timber Pier Wall	15	3	41	20	11
		213	Masonry Pier Wall	15	3	41	20	11
215	R/Conc Abutment	215	Reinforced Concrete Abutment	7	5	44	19	13
216	Timber Abutment	216	Timber Abutment	11	4	49	21	13
217	Other Mtl Abutment	217	Masonry Abutment	12	6	44	21	14
		218	Other Material Abutment	7	5	44	19	13
		219	Steel Abutment	7	5	44	19	13
220	R/C Sub Pile Cap/Ftg	220	Reinforced Concrete Pile Cap/Footing	21	2	42	22	10
		225	Steel Pile	21	1	45	22	10
		226	Prestressed Concrete Pile	31	11	40	27	17
		227	Reinforced Concrete Pile	13	4	40	19	11
		228	Timber Pile	7	3	48	19	12
		229	Other Material Pile	31	11	40	27	17
231	Paint Stl Cap	231	Steel Pier Cap	2	3	40	15	10
233	P/S Conc Cap	233	Prestressed Concrete Pier Cap	1	1	39	14	9
234	R/Conc Cap	234	Reinforced Concrete Pier Cap	6	7	39	17	13
235	Timber Cap	235	Timber Pier Cap	4	2	44	17	10
		236	Other Material Pier Cap	6	7	39	17	13
240	Metal Culvert	240	Steel Culvert	43	19	53	38	26
241	Concrete Culvert	241	Reinforced Concrete Culvert	63	32	49	48	35
		242	Timber Culvert	43	19	53	38	26
		243	Other Culvert	43	19	53	38	26
		244	Masonry Culvert	43	19	53	38	26
		245	Prestressed Concrete Culvert	63	32	49	48	35

			Index Source Weights:	0	0.8	0.2	0	
					Element	importance w eights	(0 - 99)	
Elemkey		Elemkey		Based on element	Based on element	Based on element vulnerability to	Simple Average	Weghted Average
Old	ElemShortOld	New	ElemNameNew	replacement cost	long term cost	hazard risks	Index	Index
290	Channel		Channel	0	42	65	36	47
			Channel Protection Devices	1	1	65	22	14
000			Prestressed Concrete Hollow Core Pile	31	11	40	27	17
298	Pile Jacket Bare		Pile Jacket	1	0	53	18	11
300	Strip Seal Exp Joint		Strip Seal Expansion Joint	0	0	55	18	11
301	Pourable Joint Seal		Pourable Joint Seal	1	1	55	19	12
302	Compressn Joint Seal		Compression Joint Seal	1	1	55	19	12
303	Assembly Joint/Seal		Assembly Joint with Seal	0	0	55	18	11
304	Open Expansion Joint		Open Expansion Joint	1	1	55	19	12
			Assembly Joint without Seal	0	0	55	18	11
			Other Joint	0	0	55	18	11
310	Elastomeric Bearing		Elastomeric Bearing	9	2	55	22	13
311	Moveable Bearing		Movable Bearing (roller, sliding, etc.)	4	1	55	20	12
312	Enclosed Bearing		Enclosed/Concealed Bearing	5	4	55	21	14
313	Fixed Bearing	313	Fixed Bearing	3	1	55	20	12
		314	Pot Bearing	9	2	55	22	13
		315	Disk Bearing	9	2	55	22	13
		316	Other Bearing	9	2	55	22	13
320	P/S Conc Appr Slab	320	Prestressed Concrete Approach Slab	4	4	56	21	14
321	R/Conc Approach Slab	321	Reinforced Concrete Approach Slab	2	2	56	20	13
330	Metal Rail Uncoated	330	Metal Bridge Railing	5	5	58	23	16
331	Conc Bridge Railing	331	Reinforced Concrete Bridge Railing	3	3	57	21	14
332	Timb Bridge Railing	332	Timber Bridge Railing	4	3	60	22	14
333	Other Bridge Railing	333	Other Bridge Railing	3	1	59	21	13
334	Metal Rail Coated	334	Masonry Bridge Railing	4	3	57	21	14
386	Fender/Dolphin Uncoa	386	Fender/Dolphin System (Metal)	1	1	65	22	14
387	P/S Fender/Dolphin	387	Fender/Dolphin System (Prestressed Concrete)	1	1	65	22	14
		388	Fender/Dolphin System (Reinforced Concrete)	1	1	65	22	14
389	Timber Fender/Dolphi	389	Fender/Dolphin System (Timber)	1	1	68	23	14
390	Other Fender/Dolphin	390	Fender/Dolphin System (Other material)	1	2	67	23	15
393	Blkhd Sew I Metal Unc		Bulkhead/Seaw all	1	1	51	18	11
394	R/Conc Abut Slope Pr	394	Abutment Slope Protection (Reinforced or Plain Concrete)	14	1	60	25	13
395	Timber Abut Slope Pr		Abutment Slope Protection (Timber)	7	0	66	24	13
396	Other Abut Slope Pro		Abutment Slope Protection (Other material)	14	1	64	26	14
397	Drain. Syst Metal		Metal Drainage System	1	1	45	16	10
	Drain. Syst Other		Other Material Drainage System	0	1	45	15	10
474	Walls Uncoated		Wingw all/Retaining Wall (Metal)	1	1	54	19	12
475	R/Conc Walls		Wingwall/Retaining Wall (Reinforced or Plain Concrete)	9	4	53	22	14
476	Timber Walls		Wingwall/Retaining Wall (Timber)	7	2	58	22	13
477	Other Walls		Wingwall/Retaining Wall (Other material)	20	9	56	28	18
	MSE Walls		Mechanically Stabilized Earth Wall	6	7	54	20	16

Table 2.14. Assigned Element im	portance weights based on re	placement cost. long	g-term cost, and hazard risk (Cont'd)

Table 2.14. Assigned Element importance weig	and the second sec	a = a = b = a = b = a = b = a = a = b = a = b = b
Ianie / 14 Assigned Flement Importance Weig	gnts hased on replacement cost	long-term cost and hazard risk ((ont d)
Table 2.1 I. 7 3516 Tea Element importance weig		

			Index Source Weights:	0	0.8	0.2	0		
					Element	importance w eights	(0 - 99)		
						Based on element			
Elemkey		Elemkey		Based on element	Based on element	vulnerability to	Simple Average	Weghted Average	
Old	ElemShortOld	New	ElemNameNew	replacement cost	long term cost	hazard risks	Index	Index	
		480	Mast Arm Foundation	44	41	46	44	42	
		481	Mast Arm Vertical Member	55	51	46	51	50	
		484	Mast Arm Horizontal Member	17	16	46	26	22	
487	Sign Member Horiz	487	Overlane Sign Structure Horizontal Member	55	51	46	51	50	
488	Sign Member Vertical	488	Overlane Sign Structure Vertical Member	44	41	46	44	42	
		489	Overlane Sign Structure Foundation	17		46	31	9	
496	Painted High Mast L.	496	High Mast Light Poles	82	84	46	71	76	
499	H. M. L. P. Found.	499	High Mast Light Pole Foundation	17	16	46	26	22	
		510	Wearing Surfaces						
		515	Steel Protective Coating						
		516	Paint on Steel						
		517	Weathering Steel Patina						
		518	Galvanized or Metalized Steel						
		519	Other Steel Protective Coatings						
			Concrete Reinforcing Steel Protective System						
		521	Concrete Protective Coating						
540	Open Gearing		Open Gearing	3	4	54	20	14	
541	Speed Reducers	541	Speed Reducers	1	2	54	19	12	
542	Shafts	542	Shafts	0	1	54	18	12	
543	Shaft Brgs and Coupl	543	Shaft Bearing/Shaft Couplings	0	0	54	18	11	
544	Brakes	544	Brakes	0	0	54	18	11	
545	Emergency Drive	545	Emergency Drive and Back Up Pow er System	0	0	54	18	11	
546	Span Drive Motors	546	Span Drive Motors	0	0	54	18	11	
547	Hydraulic Pow er Unit	547	Hydraulic Pow er Units	1	2	54	19	12	
548	Hydraulic Piping Sys	548	Hydraulic Piping Systems	0	0	54	18	11	
549	Hydraulic Cylinders	549	Hydraulic Cylinders/Motors/Rotary Actuators	1	1	54	19	12	
550	Hopkins Frame	550	Hopkins Frame	1	0	54	18	11	
560	Locks	560	Span Locks/Toe Locks/Heel Stops/Tail Locks	0	0	54	18	11	
561	Live Load Shoes	561	Live Load Shoes/Strike Plates/Buffer Cylinders	1	0	54	18	11	
562	Counterw eight Suppor		Counterw eight Support	0	0	54	18	11	
563	Acc Ladd & Plat	563	Access Ladders & Platform (Other material)	0	0	54	18	11	
		563	Access Ladders & Platforms (movable bridge support system)						
564	Counterw eight		Counterw eight	0	0	54	18	11	
565	Trun/Str and Cur Trk		Trunnion/Straight and Curved Track	1	1	54	19	12	
570	Transformers	570	Transformers and Thyristors	0	0	54	18	11	
571	Submarine Cable	571	Submarine Cable	0	0	54	18	11	
572	Conduit & Junc. Box	572	Conduit & Junction Boxes (Misc. superstructure elements)	0	0	54	18	11	
		572	Conduit & Junction Boxes (Movable bridge control system)						

Lift Bridge Spec. Eq

Resistance Barriers

Warning Gates

592 Traffic Signals

Swing Bridge Spec. E

	III/ ISSIGNED EIG		inportance weights based on replacement co								
			Index Source Weights:	0	0.8	0.2	0				
				Element importance w eights (0 - 99)							
						Based on element					
Elemkey		Elemkey		Based on element	Based on element	vulnerability to	Simple Average	Weghted Average			
Old	ElemShortOld	New	ElemNameNew	replacement cost	long term cost	hazard risks	Index	Index			
573	PLCs	573	Programmable Logic Controllers	1	1	54	19	12			
574	Control Console	574	Control Console	1	1	54	19	12			
580	Navigational Lights	580	Navigational Light System (Misc. substructure elements)	0	0	55	18	11			
		580	Navigational Light System (Movable bridge control system)								
581	Operator Facilities	581	Operator Facilities	0	1	61	21	13			

Table 2.14, Assigned Element importance weights based on replacement cost, long-term cost, and hazard risk (Cont'd)

582 Lift Bridge Specific Equipment

590 Resistance Gates

591 Warning Gates

592 Traffic Signals

583 Swing Bridge Specific Equipment

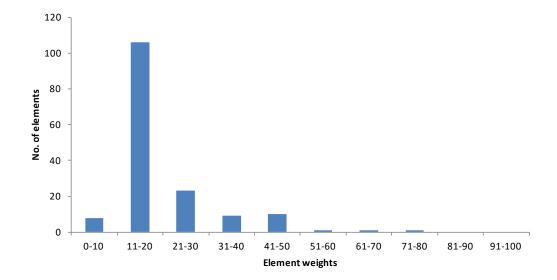


Figure 2.5. Variation in the weights (0-99) based on replacement cost, long-term cost, and hazard risk for bridge elements.

Elem	Elem	Elem	No. of	Suggested	
Class	Category	Туре	elements	element weight	Comments
					Girder, truss, arch; appear critical to
NBE	1		33	100	bridge safety
					Columns, caps; appear critical to
NBE	2		33	100	bridge safety
					Bearings; also critical but not as much
NBE	4		7	80	as NBE element categories 1 and 2
NBE	6		12	100	Decks and slabs; critical components
NBE	q		5	20	Railings; not critical
					Joints and approach slabs; important
BME			9	40	but not critical
ADE	1		2	40	Drainage system
ADE	2		12	80	Pile, dolphin, slope protection; critical
ADE	3		1	40	Joint; not critical
ADE	5		6	80	Walls; semi-critical
ADE	6		3	100	Slabs; critical
					Sign elements; each relatively critical
ADE	9		16	100	on an assembly
ADE	С		1	100	Channel; critical
					movable bridge elements (signs,
ADE	r	56	4	20	gates, etc. non-critical components)
					movable bridge elements (gearing,
ADE	r	others	25	80	etc., critical components)
					protective systems; important but not
PRTSYS	8		8	30	critical
DEFECT			2	0	

Table 2.15	Suggested	element	weights	based	on classification
	Juggesteu	CICINCIIC	WUGIIUJ	DUJCU	

Table 2.16. Final list of importance weights for BMS elements

New ElemNum	ElemName	Elem Class	Prev Elemkey*	Prev ElemName*	Calculated ElemWeight	ElemWeight by Class Category and Type [#]	Engineering Judgment ElemWeight	Recommended ElemWeight
	RC Concrete Deck	NBE	12	Reinforced Concrete Deck	25	100		25
13	PSC Concrete Deck	NBE	13	Prestressed Concrete Deck	18	100	30	30
	PSC Concrete Top Flange	NBE	15	Prestressed Concrete Top Flange (Slab)	25	100		25
	RC Concrete Top Flange	NBE	16	Reinforced Concrete Top Flange	25	100		25
	Steel Deck/Open Grid	NBE	28	Steel Deck with Open Grid	13	100	27	27
	Steel Deck/Conc Grid	NBE	29	Steel Deck with Concrete Filled Grid	11	100	27	27
30	Corrug/Orthotpc Deck	NBE	30	Steel Deck Corrugated/Orthotropic/Etc	49	100		49
	Timber Deck	NBE	31	Timber Deck	13	100		13
38	RC Concrete Slab	NBE	38	Reinforced Concrete Slab	25	100		25
54	Timber Slab	NBE	54	Timber Slab	12	100		12
60	Other Deck	NBE	60	Other Deck	25	100		25
65	Other Slab	NBE	65	Other Slab	25	100		25
102	Stl Box Girder	NBE	102	Steel Closed Web/Box Girder	53	100		53
104	PSC Box Girder	NBE	104	Prestressed Concrete Closed Web/Box Girder	34	100	70	70
	RC Box Girder	NBE	105	Reinforced Concrete Closed Web/Box Girder	30	100		30
106	Other Closed Web/Box Girder	NBE	106	Other Material Closed Web/Box Girder	62	100		62
	Steel Opn Girder	NBE	107	Steel Open Girder/Beam	49	100		49
109	PSC Open Girder	NBE	109	Prestressed Open Girder/Beam	46	100		46
	RC Open Girder	NBE	110	Reinforced Concrete Open Girder/Beam	33	100		33
	Timber Open Girder	NBE	111	Timber Open Girder/Beam	26	100		26
	Other Open Girder	NBE	112	Other Material Open Girder/Beam	18	100	30	30
	Steel Stringer	NBE	113	Steel Stringer	18	100		18
115	PSC Stringer	NBE	115	Prestressed Concrete Stringer	46	100		46
116	RC Stringer	NBE	116	Reinforced Concrete Stringer	33	100		33
	Timber Stringer	NBE	117	Timber Stringer	23	100	15	15
118	Other Stringer	NBE	118	Other Material Stringer	46	100		46
120	Steel Truss	NBE	120	Steel Truss	31	100	50	50
135	Timber Truss	NBE	135	Timber Truss	31	100		31
136	Other Truss	NBE	136	Other Material Truss	31	100		31
141	Steel Arch	NBE	141	Steel Arch	17	100	50	50
142	Other Arch	NBE	142	Other Material Arch	15	100		15
	PSC Arch	NBE	143	Prestressed Concrete Arch	15	100		15
144	RC Arch	NBE	144	Reinforced Concrete Arch	15	100		15
145	Masonry Arch	NBE	145	Masonry Arch	15	100		15
	Timber Arch	NBE	146	Timber Arch	37	100		37

Nour		Elem	Drev		Calculated	ElemWeight by Class Category and	Engineering	December
New	- 1 - 1		Prev				Judgment	
ElemNum	ElemName	Class	Elemkey*	Prev ElemName*	ElemWeight		ElemWeight	ElemWeight
147	Steel Main Cables	NBE	147	Steel Main Cables	24	100	80	80
148	Secondary Steel Cables	NBE	148	Secondary Steel Cables	24	100	50	50
149	Other Sec Steel Cables	NBE	149	Other Material Secondary Cable	24	100		24
152	Steel Floor Beam	NBE	152	Steel Floor Beam	17	100		17
154	PSC Floor Beam	NBE	154	Prestressed Concrete Floor Beam	12	100		12
155	RC Floor Beam	NBE	155	Reinforced Concrete Floor Beam	21	100		21
156	Timber Floor Beam	NBE	156	Timber Floor Beam	15	100		15
157	Other Floor Beam	NBE	157	Other Material Floor Beam	21	100		21
161	Steel Pin / Pin and Hanger	NBE	161	Steel Pin and Pin & Hanger Assembly or Both	13	100	70	70
162	Steel Gusset Plate	NBE	162	Steel Gusset Plate	13	100		13
202	Steel Column	NBE	202	Steel Column	10	100	30	30
203	Other Column	NBE	203	Other Material Column	10	100	30	30
204	PSC Column	NBE	204	Prestressed Concrete Column	17	100	50	50
205	RC Column	NBE	205	Reinforced Concrete Column	11	100	40	40
206	Timber Column	NBE	206	Timber Column	12	100		12
207	Steel Tower	NBE	207	Steel Tower	14	100		14
208	Timber Trestle	NBE	208	Timber Trestle	12	100		12
210	RC Pier Wall	NBE	210	Reinforced Concrete Pier Wall	11	100		11
211	Other Pier Wall	NBE	211	Other Material Pier Wall	11	100		11
212	Timber Pier Wall	NBE	212	Timber Pier Wall	11	100		11
213	Masonry Pier Wall	NBE	213	Masonry Pier Wall	11	100		11
215	RC Abutment	NBE	215	Reinforced Concrete Abutment	13	100		13
216	Timber Abutment	NBE	216	Timber Abutment	13	100		13
217	Masonry Abutment	NBE	217	Masonry Abutment	14	100		14
218	Other Abutment	NBE	218	Other Material Abutment	13	100		13
219	Steel Abutment	NBE	219	Steel Abutment	13	100		13
220	RC Pile Cap/Ftg	NBE	220	Reinforced Concrete Pile Cap/Footing	10	100		10
225	Steel Pile	NBE	225	Steel Pile	10	100		10
226	PSC Pile	NBE	226	Prestressed Concrete Pile	17	100		17
227	RC Pile	NBE	227	Reinforced Concrete Pile	11	100		11
228	Timber Pile	NBE	228	Timber Pile	12	100		12
229	Other Pile	NBE	229	Other Material Pile	17	100		17
231	Steel Pier Cap	NBE	231	Steel Pier Cap	10	100		10
233	PSC Cap	NBE	233	Prestressed Concrete Pier Cap	9	100		9
				1ay 2015) used for assigning element weights				
				AE, ADE, categories, types, etc.				

New		Elem	Prev		Calculated	ElemWeight by Class Category and	Engineering Judgment	Recommende
ElemNum	ElemName	Class	Elemkey*	Prev ElemName*	ElemWeight	Type [#]	ElemWeight	ElemWeight
234	RC Cap	NBE	234	Reinforced Concrete Pier Cap	13	100		13
235	Timber Cap	NBE	235	Timber Pier Cap	10	100		10
236	Other Cap	NBE	236	Other Material Pier Cap	13	100		13
240	Steel Culvert	NBE	240	Steel Culvert	26	100		26
241	RC Culvert	NBE	241	Reinforced Concrete Culvert	35	100		35
242	Timber Culvert	NBE	242	Timber Culvert	26	100		26
243	Other Culvert	NBE	243	Other Culvert	26	100		26
244	Masonry Culvert	NBE	244	Masonry Culvert	26	100		26
245	PSC Culvert	NBE	245	Prestressed Concrete Culvert	35	100		35
300	Strip Seal Expansion Joint	BME	300	Strip Seal Expansion Joint	11	40		11
301	Pourable Joint Seal	BME	301	Pourable Joint Seal	12	40		12
302	Compression Joint Seal	BME	302	Compression Joint Seal	12	40		12
303	Assembly Joint With Seal	BME	303	Assembly Joint with Seal	11	40		11
304	Open Expansion Joint	BME	304	Open Expansion Joint	12	40		12
305	Assembly Joint Without Seal	BME	305	Assembly Joint without Seal	11	40		11
306	Other Joint	BME	306	Other Joint	11	40		11
310	Elastomeric Bearing	NBE	310	Elastomeric Bearing	13	80		13
311	Moveable Bearing	NBE	311	Movable Bearing (roller, sliding, etc.)	12	80		12
312	Enclosed Bearing	NBE	312	Enclosed/Concealed Bearing	14	80		14
313	Fixed Bearing	NBE	313	Fixed Bearing	12	80		12
314	Pot Bearing	NBE	314	Pot Bearing	13	80		13
315	Disk Bearing	NBE	315	Disk Bearing	13	80		13
316	Other Bearing	NBE	316	Other Bearing	13	80		13
320	PSC Approach Slab	BME	320	Prestressed Concrete Approach Slab	14	40		14
321	RC Approach Slab	BME	321	Reinforced Concrete Approach Slab	13	40		13
330	Metal Bridge Railing	NBE	330	Metal Bridge Railing	16	20		16
331	RC Bridge Railing	NBE	331	Reinforced Concrete Bridge Railing	14	20		14
332	Timber Bridge Railing	NBE	332	Timber Bridge Railing	14	20		14
333	Other Bridge Railing	NBE	333	Other Bridge Railing	13	20		13
334	Masonry Bridge Railing	NBE	334	Masonry Bridge Railing	14	20		14
510	Wearing Surfaces	PRTSYS	510	Wearing Surfaces		30	5	5
515	Steel Protective Coating	PRTSYS	515	Steel Protective Coating		30	5	5
520	Deck/Slab Protection Systems	PRTSYS	520	Deck/Slab Protection Systems		30	5	5
521	Concrete Protective Coating	PRTSYS		Concrete Protective Coating		30	5	5
* Based on		by FDOT	(prior to N	lay 2015) used for assigning element weights		30	5	

New		Elem	Prev			ElemWeight by Class Category and	Engineering Judgment	Recommended
ElemNum			Elemkey*	Prev ElemName*	ElemWeight	, <u>, , , , , , , , , , , , , , , , , , </u>	ElemWeight	ElemWeight
1120	Efflorescence/Rust Staining	DEFECT				Ð	N/A	N/A
1130	Cracking (RC and Other)	DEFECT				Ð	N/A	N/A
8097	PS Conc Slab (Hybrid)	ADE	97	PS Conc Slab (Hybrid)	25	100		25
8098	Conc Deck on PC Pane	ADE	98	Concrete Deck on Precast Deck Panels	24	100		24
8099	PS Conc Slab (Sonovoid)	ADE	99	Prestressed Concrete Slab (Sonovoid)	25	100		25
8199	External Post Tensioning Duct	ADE				80	35	35
8207	Hollow Core Pile	ADE				80	11	11
8290	Channel	ADE	290	Channel	47	100		47
8298	Pile Jacket Bare	ADE	298	Pile Jacket	11	80		11
8299	Pile Jacket/Cath Pro	ADE	299	Pile Jacket/Cath Pro	11	80	longer eleme	o longer eleme
8386	Fender/Dolphin Uncoa	ADE	386	Fender/Dolphin System (Metal)	14	80		14
8387	P/S Fender/Dolphin	ADE	387	Fender/Dolphin System (Prestressed Concrete)	14	80		14
8388	R/Conc Fender/Dolphi	ADE	388	Fender/Dolphin System (Reinforced Concrete)	14	80		14
8389	Timber Fender/Dolphi	ADE	389	Fender/Dolphin System (Timber)	14	80		14
8390	Other Fender/Dolphin	ADE	390	Fender/Dolphin System (Other material)	15	80		15
8393	Blkhd Sewl Any Mater	ADE	393	Bulkhead/Seawall	11	80		11
8394	R/Conc Abut Slope Pr	ADE	394	Abutment Slope Protection (Reinforced or Plain Concrete)	13	80		13
8395	Timber Abut Slope Pr	ADE	395	Abutment Slope Protection (Timber)	13	80		13
8396	Other Abut Slope Pro	ADE	396	Abutment Slope Protection (Other material)	14	80		14
8397	Drain. Syst Metal	ADE	397	Metal Drainage System	10	40		10
8398	Drain. Syst Other	ADE	398	Other Material Drainage System	10	40		10
8399	Other Xpansion Joint	ADE	399	Other Xpansion Joint	11	40		11
8474	Walls Uncoated	ADE	474	Wingwall/Retaining Wall (Metal)	12	80		12
8475	R/Conc Walls	ADE	475	Wingwall/Retaining Wall (Reinforced or Plain Concrete)	14	80		14
8476	Timber Walls	ADE	476	Wingwall/Retaining Wall (Timber)	13	80		13
8477	Other Walls	ADE	477	Wingwall/Retaining Wall (Other material)	18	80		18
8478	MSE Walls	ADE	478	Mechanically Stabilized Earth Wall	16	80		16
8480	Mast Arm Found	ADE	480	Mast Arm Foundation	42	100	22	22
8481	Paint-Mast Arm Vert	ADE	481	Mast Arm Vertical Member	50	100		50
8482	Galvan Mast Arm Vert	ADE	482	Galvan Mast Arm Vert	42	100		4 2
8483	RC Mast Arm Vert	ADE	483	RC Mast Arm Vert	42	100		42
8484	Paint Mast Arm Horzn	ADE	484	Mast Arm Horizontal Member	22	100		22
8485	Galvan Mast Arm Horz	ADE	485	Galvan Mast Arm Horz	50	100		50

Table 2.16. Final list of importance weights for BMS elements (Cont'd)

		Elama				ElemWeight by	Engineering	
New		Elem	Prev			Class Category and	Judgment	Recommende
ElemNum	ElemName		Elemkey*		ElemWeight	Type [#]	ElemWeight	ElemWeight
8486	Other Mast Arm Horzn	ADE	486	Other Mast Arm Horzn	50	100		50
8487	Sign Member Horiz	ADE	487	Overlane Sign Structure Horizontal Member	50	100		50
8488	Sign Member Vertical	ADE	488	Overlane Sign Structure Vertical Member	42	100		42
8489	Sign Foundation	ADE	489	Overlane Sign Structure Foundation	9	100	22	22
8491	RC Overlane Sign Vertical	ADE	491	RC Overlane Sign Vertical	42	100		42
8495	Uncoat High Mast L.	ADE	495	Uncoat High Mast L.	76	100		76
8496	High Mast Light Pole	ADE	496	High Mast Light Poles	76	100		76
8497	Galvan. High Mast L.	ADE	497	Galvan. High Mast L.	76	100		76
8498	Other High Mast L.P.	ADE	498	Other High Mast L.P.	76	100		76
8499	H. M. L. P. Found.	ADE	499	High Mast Light Pole Foundation	22	100		22
8516	Painted Steel	PRTSYS	516	Paint on Steel		30	5	5
8517	Weathering Steel	PRTSYS	517	Weathering Steel Patina		30	5	5
8518	Galvanized Steel	PRTSYS	518	Galvanized or Metalized Steel		30	5	5
8519	Other Steel Coatings	PRTSYS	519	Other Steel Protective Coatings		30	5	5
8540	Open Gearing	ADE	540	Open Gearing	14	80		14
8541	Speed Reducers	ADE	541	Speed Reducers	12	80		12
8542	Shafts	ADE	542	Shafts	12	80		12
8543	Shaft Brgs and Coupl	ADE	543	Shaft Bearing/Shaft Couplings	11	80		11
8544	Brakes	ADE	544	Brakes	11	80		11
8545	Emergency Drive	ADE	545	Emergency Drive and Back Up Power System	11	80		11
8546	Span Drive Motors	ADE	546	Span Drive Motors	11	80		11
8547	Hydraulic Power Unit	ADE	547	Hydraulic Power Units	12	80		12
8548	Hydraulic Piping Sys	ADE	548	Hydraulic Piping Systems	11	80		11
8549	Hydraulic Cylinders	ADE	549	Hydraulic Cylinders/Motors/Rotary Actuators	12	80		12
8550	Hopkins Frame	ADE	550	Hopkins Frame	11	80		11
8560	Locks	ADE	560	Span Locks/Toe Locks/Heel Stops/Tail Locks	11	80		11
8561	Live Load Shoes	ADE	561	Live Load Shoes/Strike Plates/Buffer Cylinders	11	80		11
8562	Counterweight Suppor	ADE	562	Counterweight Support	11	80		11
8563	Acc Ladd & Plat	ADE	563	Access Ladders & Platform (Other material)	11	80		11
8564	Counterweight	ADE	564	Counterweight	11	80		11
8565	Trun/Str and Cur Trk	ADE	565	Trunnion/Straight and Curved Track	12	80		12
8570	Transformers	ADE	570	Transformers and Thyristors	11	80		11
8571	Submarine Cable	ADE	571	Submarine Cable	11	80		11
				1ay 2015) used for assigning element weights				

		<u>Eleve</u>	_			ElemWeight by	Engineering	_
New		Elem	Prev		Calculated	Class Category and	Judgment	Recommended
ElemNum	ElemName	Class	Elemkey*	Prev ElemName*	ElemWeight	Type [#]	ElemWeight	ElemWeight
8572	Conduit & Junc. Box	ADE	572	Conduit & Junction Boxes (Misc. superstructure elements)	11	80		11
8573	PLCs	ADE	573	Programmable Logic Controllers	12	80		12
8574	Control Console	ADE	574	Control Console	12	80		12
8580	Navigational Lights	ADE	580	Navigational Light System (Misc. substructure elements)	11	20		11
8581	Operator Facilities	ADE	581	Operator Facilities	13	80		13
8582	Lift Bridge Spec. Eq	ADE	582	Lift Bridge Specific Equipment	14	80		14
8583	Swing Bridge Spec. E	ADE	583	Swing Bridge Specific Equipment	12	80		12
8590	Resistance Barriers	ADE	590	Resistance Gates	11	20		11
8591	Warning Gates	ADE	591	Warning Gates	12	20		12
8592	Traffic Signals	ADE	592	Traffic Signals	12	20		12
* Based on	the intial list of new element	nts by FDOT	(prior to N	lay 2015) used for assigning element weights				
*Suggested	weights based on element	classification	ns, NBE, BN	1E, ADE, categories, types, etc.				

Table 2.16. Final list of importance weights for BMS elements (Cont'd)

2.2.7 Element weights based on expert opinion survey

As mentioned in the previous sections of this report, expert opinions are also very useful in assigning element weights. The Analytical Hierarchy Process (AHP) is an accepted methodology for pairwise comparison of alternative situations and coming up with a set of relative weights. Since the FDOT bridge element list is very long, the approach adopted in this study is to create element groups by the element *ecatkey* and *etypkey* fields in the bridge element records (Tables 2.17 and 2.18). Based on the just-described approach of using the element unit costs, the elements observed to have weights above minimal values are used to construct a list of element groups for which expert opinions will be elicited. This approach was not implemented in this study but will be recommended for future research. Chapter 9 shows the survey questionnaire that was developed in a Microsoft Excel spreadsheet as a tool to elicit this information from the bridge experts. This survey can be used by FDOT to develop element weights.

Element Group	ECATKEY	ETY PKEY
Girder	1	1
	1	2
Stringer	1	3
Truss	1	4
	1	5
	1	6
Arch	1	7
	1	8
	1	9
Cable	1	9
Floor beam	1	10
Pin hanger	1	11
Column	2	12
Pier w all	2	13
Abutment	2	14
Pile cap/ftg	2	15
Pile jacket/cath pro	2	16
Сар	2	17
Fender/dolphin	2	58
Slope protection/bulkhead	2	59
Bearing	4	24
	4	25
	4	26
	4	27
	4	28
	4	29
Approach slab	5	30
Walls	5	61
Slab	6	32
	6	33
	6	42
Deck	6	33
	6	43
Steel/Ortho Deck	6	39
	6	40
	6	41

ELEMKEY	ECATKEY	ETYPKEY	MATLKEY	ELEMSHORT
290				Channel
101	1	1		Unpnt Stl Box Girder
102	1	1		Paint Stl Box Girder
104		1		P/S Conc Box Girder
105		1		R/Conc Box Girder
106		2		Unpnt Stl Opn Girder
107		2		Paint Stl Opn Girder
109		2		P/S Conc Open Girder
110		2		R/Conc Open Girder
111	1	2		Timber Open Girder
112		3		Unpnt Stl Stringer
113		3		Paint Stl Stringer
115		3		P/S Conc Stringer
116		3		R/Conc Stringer
117		3		Timber Stringer
120		4		U/Stl Thru Truss/Bot
120	1	4		P/Stl Thru Truss/Bot
125	-	5		U/Stl Thru Truss/Top
120		5		P/Stl Thru Truss/Top
130		6		Unpnt Stl Deck Truss
131	1	6		Paint Stl Deck Truss
135		7		Timber Truss/Arch
140		8		Unpnt Stl Arch
140		8		Paint Stl Arch
143		8		P/S Conc Arch
144		8		R/Conc Arch
145		8		Other Arch
146		9		Misc Cable Uncoated
140		9		Misc Cable Coated
151		10		Unpnt Stl Floor Beam
151		10		Paint Stl Floor Beam
154		10		P/S Conc Floor Beam
155		10		R/Conc Floor Beam
155		10		Timber Floor Beam
160		10		Unpnt Stl Pin/Hanger
160	1	11		Paint Stl Pin/Hanger
397		60		Drain. Syst Metal
398		60		Drain. Syst Other
201	2			Unpnt Stl Column
201				Paint Stl Column
202				P/S Conc Column
204				R/Conc Column
205				Timber Column
206				P/S Conc Holl Pile
207				R/Conc Pier Wall
210	2			Other Mtl Pier Wall
211			-	R/Conc Abutment
-				
216				Timber Abutment Other Mtl Abutment
217				
220				R/C Sub Pile Cap/Ftg
298				Pile Jacket Bare
299	2	16	4	Pile Jacket/Cath Pro

Table 2.18. Grouping bridge elements for establishing element weights

		_		blisning element weights
ELEMKEY	ECATKEY	ETYPKEY	MATLKEY	ELEMSHORT
230		17	1	Unpnt Stl Cap
231	2	17	2	Paint Stl Cap
233		17	3	P/S Conc Cap
234		17	4	R/Conc Cap
235		17	5	Timber Cap
240	2	18	1	Metal Culvert
241	2	18	4	Concrete Culvert
242		18	5	Timber Culvert
243	2	18	6	Misc Culvert
386	2	58	1	Fender/Dolphin Uncoa
387	2	58	3	P/S Fender/Dolphin
388	2	58	4	R/Conc Fender/Dolphi
389	2	58	5	Timber Fender/Dolphi
390	2	58	6	Other Fender/Dolphin
393	2	59	1	Blkhd Sew I Metal Unc
394	2	59	4	R/Conc Abut Slope Pr
395	2	59	5	Timber Abut Slope Pr
396	2	59	6	Other Abut Slope Pro
300	3	19		Strip Seal Exp Joint
301	3	20	6	Pourable Joint Seal
302	3	21	6	Compressn Joint Seal
303		22	6	Assembly Joint/Seal
399		22		Other Xpansion Joint
304		23		Open Expansion Joint
310		24		Elastomeric Bearing
311	4	25		Moveable Bearing
312		26		Enclosed Bearing
313		27		Fixed Bearing
314		28		Pot Bearing
315		29		Disk Bearing
320		30		P/S Conc Appr Slab
321		30		R/Conc Approach Slab
474		61		Walls Uncoated
475		61		R/Conc Walls
476		61		Timber Walls
477		61		Other Walls
478		61		MSE Walls
487		62		Sign Member Horiz
488		62		Sign Member Vertical
489		62		Sign Foundation
495		63		Uncoat High Mast L.
496		63		Painted High Mast L.
490		63		Galvan. High Mast L.
498		63		Other High Mast L.P.
499		63		H. M. L. P. Found.
499		65		Mast Arm Found
480		65		Paint Mast Arm Vert
481		65		Galvan Mast Arm Vert
		65		Other Mast Arm Vert
483				
484		65		Paint Mast Arm Horzn
485		65		Galvan Mast Arm Horz
486	5	65	6	Other Mast Arm Horzn

Table 2.18. Grouping bridge elements for establishing element weights (Cont'd)

ELEMKEY ECAT			for establishing element weigh
12	6	32	7 Bare Concrete Deck
38	6	32	8 Bare Concrete Slab
98	6	32	7 Conc Deck on PC Pane
13	6	33	7 Unp Conc Deck/AC Ovl
39	6	33	8 Unp Conc Slab/AC Ovl
99	6	33	8 PS Conc Slab
28	6	39	7 Steel Deck/Open Grid
29	6	40	7 Steel Deck/Conc Grid
30	6	41	7 Corrug/Orthotpc Deck
31	6	42	7 Timber Deck
54	6	42	8 Timber Slab
32	6	43	7 Timber Deck/AC Ovly
55	6	43	8 Timber Slab/AC Ovly
356	7	44	9 Steel Fatigue SmFlag
357	7	45	9 Pack Rust Smart Flag
358	7	46	9 Deck Cracking SmFlag
359	7	47	9 Soffit Smart Flag
360	7	48	9 Settlement SmFlag
361	7	49	9 Scour Smart Flag
362	7	50	9 Traf Impact SmFlag
363	7	51	9 Section Loss SmFlag
369	7	51	9 Sub.Sect Loss SmFlag
370	7	52	9 Alert Smart Flag
540	8	54	2 Open Gearing
541 542	8 8	54 54	2 Speed Reducers 2 Shafts
543	о 8	54 54	
543	8	54 54	2 Shaft Brgs and Coupl 2 Brakes
545	8	54 54	6 Emergency Drive
546	8	54	2 Span Drive Motors
547	8	54	6 Hydraulic Pow er Unit
548	8	54	6 Hydraulic Piping Sys
549	8	54	6 Hydraulic Cylinders
550	8	54	2 Hopkins Frame
570	8	55	6 Transformers
571	8	55	6 Submarine Cable
572	8	55	6 Conduit & Junc. Box
573	8	55	6 PLCs
574	8	55	6 Control Console
580	8	56	6 Navigational Lights
590	8	56	6 Resistance Barriers
591	8	56	6 Warning Gates
592	8	56	6 Traffic Signals
581	8	57	6 Operator Facilities
582	8	57	2 Lift Bridge Spec. Eq
583	8	57	2 Swing Bridge Spec. E
560	8	64	2 Locks
561	8	64	2 Live Load Shoes
562	8	64	2 Counterw eight Suppor
563	8	64	2 Acc Ladd & Plat
564	8	64	4 Counterw eight
565	8	64	2 Trun/Str and Cur Trk
330	9	31	1 Metal Rail Uncoated
331	9	31	4 Conc Bridge Railing
332	9	31	5 Timb Bridge Railing
333	9	31	6 Other Bridge Railing
334	9	31	1 Metal Rail Coated

Table 2.18. Grouping bridge elements for establishing element weights (Cont'd)

2.3 Conclusions

The methodology and sample calculations have been presented for developing the bridge health index towards implementation in the BMS software. Investigation was made into various approaches of assigning health index (state) weights, and a simple method is described. Element importance weights have been developed and discussed, considering the use of element replacement unit costs, element long-term unit costs, the element's vulnerability to hazards, and the BMS element classification (element class, category and type). A consideration is also presented on the use of the Analytic Hierarchy Process (AHP) as a tool for estimating element weights, but it was not implemented in this study.

Element weights calculated using replacement and long-term costs were observed to be high for certain elements because they have with high costs or due to their high costs relative to other components on the structure. Girders and decks are examples of the former while culverts and sign structures are examples of the latter. These cost-based approaches indicated low weights, as low as zero, for elements such as bearings, joints, and movable bridge elements. The third approach introduced the element's vulnerability to hazards (hurricane, wildfire, etc.). Combining the cost factors with the hazard risks, new weights were computed as a weighted average. In this case, the long-term costs were considered four times more important than the hazard risks, while replacement costs were ignored. The computed values reflected a similar trend from the previous two approaches, with similar elements having the larger weights, but this approach indicated weights for most elements that would be considered reasonable and not minimal. The BMS element classification suggests large weights for NBE elements and smaller values for the BME and ADE elements.

The calculated weights from the third approach, as well as the suggested weights from the BMS classification-based approach, were presented to FDOT for review. Revisions by FDOT to the results included the revision of some element weights based on engineering judgment. Finally, based on the FDOT review, a list of recommended element weights are summarized in Table 2.16 for BMS implementation.

3. Preservation actions

According to the FDOT Bridge Inspection Guide, bridge elements are grouped based on the typical defects found on the elements (FDOT, 2015a). As shown in Table 3.1, the "Reinforced Concrete Deck and Slab Elements" group consists of the following elements: 12-Reinforced Concrete Deck; 16-Reinforced Concrete Top Flange; 38-Reinforced Concrete Slab; and 98-Concrete on Precast Deck Panels. These elements experience five types of defects typically -- Delamination/Spall/Patched Area (1080); Exposed Rebar (1090); Efflorescence/ Rust Staining (1120); Cracking (RC and Other) (1130); and Damage (7000) -- to different extents as classified under the various condition states. In formulating the feasible actions at the level of element condition states, these defects were considered in first establishing a long description for the action needed, with the intent of capturing all the defects as much as possible. For instance, at condition state 2 for this group of elements, a definition is needed to address each of the first four defects listed; the damage defect is expressed in terms of these four defects also. Thus at condition state 2, three actions are needed (for the preservation model):

- 0 Do Nothing
- 1 Minor repair: clean stains, repair spalled/delamination and exposed rebar/prestressing strands
- 2 Minor repair: clean stains, repair spalled/delamination and exposed rebar/prestressing strands; Add a protective system.

For condition state 3, the suggested actions are as follows:

- 0 Do Nothing
- 1 Major repair: clean stains, repair spalled/delamination and exposed rebar/prestressing strand
- 2 Major repair: clean stains, repair spalled/delamination and exposed rebar/prestressing strands; Add a protective system.

It should be mentioned also that it was necessary to review the old Pontis element state actions list for similar elements as a form of comparison and guide.

While these actions are well-described, they appear too long to store in a field of the database, so shorter forms of the statements were developed. The corresponding definition for the "Reinforced Concrete Deck and Slab Elements" group of elements was as follows (omitting the "Do Nothing" options): state 1: 1-Miscellaneous Maintenance, 2-Add a protective system; state 2: 1-Minor repair, 2-Minor repair & add a protective system; state 3: 1-Major repair, 2-Major repair & add a protective system; and state 4: 1-Major repair; 2-Replace deck. It may be useful to incorporate some uniqueness in the short action descriptions by indicating the element name or other attributes unique to this action or element. For instance, "Minor repair" could be replaced by "Minor repair of concrete deck" or "Minor repair of concrete top flange" as the "Minor repair" action resembles a flex action already. For another illustration, the defects and condition states for "Steel Deck Elements" group are shown in Table 3.2.

Each bridge element group in the FDOT Guide was reviewed in detail for the various bridge components/categories: deck, superstructure, substructure, culvert, channel, movable bridges, and miscellaneous. The methodology described above was followed, and the feasible actions were formulated in terms of the long and short definitions. Table 3.3 shows the initial listing of the actions for

sample bridge deck elements, including reinforced and prestressed concrete deck elements. Table 3.4 shows a sample listing of the initial feasible actions for elements under the "Steel Deck Elements" group; here it was possible to incorporate some uniqueness in the short action descriptions. Following a meeting between the research team and FDOT State Maintenance Office, some revisions were made to the list of feasible actions. The comments are summarized in the next section of this memo. Sample listings of the revised feasible actions are also shown in Tables 3.5 to 3.9.

_				.) 20130)
12-Reinforced Concrete I				
16-Reinforced Concrete	1 0			
38-Reinforced Concrete S				
98-Concrete on Precast D	Deck Panels			
Defect	Condition State 1	Condition State 2	Condition State 3	Condition State 4
	GOOD	FAIR	POOR	SEVERE
Delamination/Spall/Patched Area (1080)	None	Delaminated. Spall 1 in. orless deep or less than 6 in. diameter. Patched area that is sound.	Spall greater than 1 in. deep or greater than 6 in. diameter. Patched area that is unsound or showing distress. Does not warrant structural review.	The condition warrants a structural review to determine the effect on strength or service- ability of the element or bridge; OR a structural review has been completed and the defects impact strength or serviceability of the element or bridge.
Exposed Rebar(1090)	None	Present without measurable section loss.	Present with measurable section loss that does not warrant structural review.	The condition warrants a structural review to determine the effect on strength or service- ability of the element or bridge; OR a structural review has been completed and the defects impact strength or serviceability of the element or bridge.
Efflorescence/ Rust Staining (1120)	None	Surface white without buildup or leaching without rust staining.	Heavy buildup with rust staining.	The condition warrants a structural review to determine the effect on strength or service- ability of the element or bridge; OR a structural review has been completed and the defects impact strength or serviceability of the element or bridge.
Cracking (RC and Other) (1130)	Widths less than 0.012 in. or spacing greater than 3.0 ft.	Widths 0.012–0.05 in. or spacing of 1.0–3.0ft.	Width greater than 0.05 in. or spacing of less than 1 ft.	The condition warrants a structural review to determine the effect on strength or service- ability of the element or bridge; OR a structural review has been completed and the defects impact strength or serviceability of the element or bridge.
Damage (7000)	Not applicable	The element has impact damage. The specific damage caused by the impact has been captured in condition state 2 under the appropriate material defect entry.	has been captured in	The element has severe damage caused by vehicular or vessel impact. The specific damage caused by the impact has been captured in condition state 4 under the appropriate material defect entry.

Table 3.1. Listing of defects for Reinforced Concrete Deck and Slab Elements (FDOT, 2015a)

28-Steel Deck with O	pen Grid			
29-Steel Deck with C	oncrete Filled Grid			
30-Steel Deck Corrug	ated/Orthotropic/Etc.			
Defect	Condition State 1	Condition State 2	Condition State 3	Condition State 4
	GOOD	FAIR	POOR	SEVERE
Corrosion (1000)	None	Freckled Rust. Corrosion of the steel has initiated.	Section loss is evident or pack rust is present but does not warrant structural review.	The condition warrants a structural review to determine the effect on strength or serviceability of the element or bridge; OR a structural review has been completed and the defects impact strength or serviceability of the element or bridge.
Cracking (1010)	None	Freckled Rust. Corrosion of the steel has initiated.	Identified crack exists that is not arrested but does not warrant structural review.	The condition warrants a structural review to determine the effect on strength or serviceability of the element or bridge; OR a structural review has been completed and the defects impact strength or serviceability of the element or bridge.
Connection (1020)	Connection is in place and functioning as intended.	Loose fasteners or pack rust without distortion is present but the connection is in place and functioning as intended.	Missing bolts, rivets, broken welds, fasteners or pack rust with distortion but does not warrant a structural review.	The condition warrants a structural review to determine the effect on strength or serviceability of the element or bridge; OR a structural review has been completed and the defects impact strength or serviceability of the element or bridge.
Damage (7000)	Not applicable	The element has impact damage. The specific damage caused by the impact has been captured in condition state 2 under the appropriate material defect entry.	The element has moderate dam-age caused by vehicular or vessel impact. The specific damage caused by the impact has been captured in condition state 3 under the appropriate material defect entry.	The element has severe damage caused by vehicular or vessel impact. The specific damage caused by the impact has been captured in condition state 4 under the appropriate material defect entry.

Table 3.2. Listing of defects for Steel Deck and Elements (FDOT, 2015a)

Table 3.3. Initial list of feasible actions for sample reinforced and prestressed concrete deck and slab elements

Elemkey				- siles - New	
New	ElemNameNew			actiongNew	actshortNew
12	Reinforced Concrete Deck	1	1	Miscellaneous Maintenance	Miscellaneous Maintenance
12	Reinforced Concrete Deck	1	2	Add a protective system	Add a protective system
				Minor repair: clean stains, repair spalled/delamination and exposed	
12	Reinforced Concrete Deck	2	1	rebar/prestressing strands	Minor repair
				Minor repair: clean stains, repair spalled/delamination and exposed	
12	Reinforced Concrete Deck	2	2	rebar/prestressing strands; Add a protective system	Minor repair & add a protective system
				Major repair: clean stains, repair spalled/delamination and exposed	
12	Reinforced Concrete Deck	3	1	rebar/prestressing strands	Major repair
				Major repair: clean stains, repair spalled/delamination and exposed	
12	Reinforced Concrete Deck	3	2	rebar/prestressing strands; Add a protective system	Major repair & add a protective system
				Major repair: clean stains, repair spalled/delamination and exposed	
12	Reinforced Concrete Deck	4	1	rebar/prestressing strands	Major repair
12	Reinforced Concrete Deck	4	2	Replace deck	Replace deck
13	Prestressed Concrete Deck	1	1	Miscellaneous Maintenance	Miscellaneous Maintenance
13	Prestressed Concrete Deck	1	2	Add a protective system	Add a protective system
				Minor repair: clean stains, repair spalled/delamination and exposed	
13	Prestressed Concrete Deck	2	1	rebar/prestressing strands	Minor repair
				Minor repair: clean stains, repair spalled/delamination and exposed	
13	Prestressed Concrete Deck	2	2	rebar/prestressing strands; Add a protective system	Minor repair & add a protective system
				Major repair: clean stains, repair spalled/delamination and exposed	
13	Prestressed Concrete Deck	3	1	rebar/prestressing strands	Major repair
				Major repair: clean stains, repair spalled/delamination and exposed	
13	Prestressed Concrete Deck	3	2	rebar/prestressing strands; Add a protective system	Major repair & add a protective system
				Major repair: clean stains, repair spalled/delamination and exposed	
13	Prestressed Concrete Deck	4	1	rebar/prestressing strands	Major repair
13	Prestressed Concrete Deck	4	2	Replace deck	Replace deck
15	Prestressed Concrete Top Flange (Slab)	1	1	Miscellaneous Maintenance	Miscellaneous Maintenance
15	Prestressed Concrete Top Flange (Slab)	1	2	Add a protective system	Add a protective system
				Minor repair: clean stains, repair spalled/delamination and exposed	
15	Prestressed Concrete Top Flange (Slab)	2	1	rebar/prestressing strands	Minor repair
				Minor repair: clean stains, repair spalled/delamination and exposed	· · ·
15	Prestressed Concrete Top Flange (Slab)	2	2	rebar/prestressing strands; Add a protective system	Minor repair & add a protective system
				Major repair: clean stains, repair spalled/delamination and exposed	
15	Prestressed Concrete Top Flange (Slab)	3	1	rebar/prestressing strands	Major repair
		-		Major repair: clean stains, repair spalled/delamination and exposed	2 - 1
15	Prestressed Concrete Top Flange (Slab)	3	2	rebar/prestressing strands; Add a protective system	Major repair & add a protective system
		-	_	Major repair: clean stains, repair spalled/delamination and exposed	., .,
15	Prestressed Concrete Top Flange (Slab)	4	1	rebar/prestressing strands	Major repair
15	Prestressed Concrete Top Flange (Slab)	4	2	Major rehab and repair slab	Replace deck

Elemkey					
New	ElemNameNew	skey	akey	actiongNew	actshortNew
28	Steel Deck with Open Grid	1	1	Surface clean	Surface clean
28	Steel Deck with Open Grid	1	2	Miscellaneous Maintenance	Miscellaneous Maintenance
28	Steel Deck with Open Grid	2	1	Surface clean	Surface clean
28	Steel Deck with Open Grid	2	2	Surface clean and minor repair of corrosion and connectors	Surface clean and minor repair
28	Steel Deck with Open Grid	3	1	Surface clean and minor repair of corrosion and connectors	Surface clean and minor repair
28	Steel Deck with Open Grid	3	2	Surface clean and major repair of corrosion and connectors	Surface clean and major repair
28	Steel Deck with Open Grid	4	1	Spot blast, surface clean and major repair of corrosion and connectors	Spot blast, surface clean and major repair
28	Steel Deck with Open Grid	4	2	Replace unit	Replace unit
29	Steel Deck with Concrete Filled Grid	1	1	Surface clean	Surface clean
29	Steel Deck with Concrete Filled Grid	1	2	Miscellaneous Maintenance	Miscellaneous Maintenance
29	Steel Deck with Concrete Filled Grid	2	1	Surface clean	Surface clean
29	Steel Deck with Concrete Filled Grid	2	2	Surface clean and minor repair of corrosion and connectors	Surface clean and minor repair
29	Steel Deck with Concrete Filled Grid	3	1	Surface clean and minor repair of corrosion and connectors	Surface clean and minor repair
29	Steel Deck with Concrete Filled Grid	3	2	Surface clean and major repair of corrosion and connectors	Surface clean and major repair
29	Steel Deck with Concrete Filled Grid	4	1	Spot blast, surface clean and major repair of corrosion and connectors	Spot blast, surface clean and major repair
29	Steel Deck with Concrete Filled Grid	4	2	Replace unit	Replace unit
30	Steel Deck Corrugated/Orthotropic/Etc	1	1	Surface clean	Surface clean
30	Steel Deck Corrugated/Orthotropic/Etc	1	2	Miscellaneous Maintenance	Miscellaneous Maintenance
30	Steel Deck Corrugated/Orthotropic/Etc	2	1	Surface clean	Surface clean
30	Steel Deck Corrugated/Orthotropic/Etc	2	2	Surface clean and minor repair of corrosion and connectors	Surface clean and minor repair
30	Steel Deck Corrugated/Orthotropic/Etc	3	1	Surface clean and minor repair of corrosion and connectors	Surface clean and minor repair
30	Steel Deck Corrugated/Orthotropic/Etc	3	2	Surface clean and major repair of corrosion and connectors	Surface clean and major repair
30	Steel Deck Corrugated/Orthotropic/Etc	4	1	Spot blast, surface clean and major repair of corrosion and connectors	Spot blast, surface clean and major repair
30	Steel Deck Corrugated/Orthotropic/Etc	4	2	Replace unit	Replace unit

Table 3.4. Initial list of feasible actions for sample steel deck elements

16

RC Concrete Top Flange

New Elemkey	New ElemName	New skey	New akey	New actiong	New actshort
12	RC Concrete Deck	1	2	Crack sealing	Crack sealing
12	RC Concrete Deck	2	1	Minor repair: clean stains, crack sealing, and repair spalled/delamination	Minor repair
12	RC Concrete Deck	3	1	Major repair: clean stains, crack sealing, repair spalled/delamination and exposed rebar	Major repair
12	RC Concrete Deck	4	1	Major repair: clean stains, crack sealing, repair spalled/delamination and exposed rebar	Major repair
12	RC Concrete Deck	4	2	Replace deck	Replace deck
13	PSC Concrete Deck	1	2	Crack sealing	Crack sealing
13	PSC Concrete Deck	2	1	Minor repair: clean stains, crack sealing, and repair spalled/delamination	Minor repair
13	PSC Concrete Deck	3	1	Major repair: clean stains, crack sealing, repair spalled/delamination and exposed rebar/prestressing strands	Major repair
13	PSC Concrete Deck	4	1	Major repair: clean stains, crack sealing, repair spalled/delamination and exposed rebar/prestressing strands	Major repair deck
13	PSC Concrete Deck	4	2	Replace deck	Replace deck
15	PSC Concrete Top Flange	1	2	Crack sealing	Crack sealing
15	PSC Concrete Top Flange	2	1	Minor repair: clean stains, crack sealing, and repair spalled/delamination	Minor repair
15	PSC Concrete Top Flange	3	1	Major repair: clean stains, crack sealing, repair spalled/delamination and exposed rebar/prestressing strands	Major repair
15	PSC Concrete Top Flange	4	1	Major repair: clean stains, crack sealing, repair spalled/delamination and exposed rebar/prestressing strands	Major repair
15	PSC Concrete Top Flange	4	2	Major repair and rehab of flange	Major repair and rehab of flang
16	RC Concrete Top Flange	1	2	Crack sealing	Crack sealing
16	RC Concrete Top Flange	2	1	Minor repair: clean stains, crack sealing, and repair spalled/delamination	Minor repair
16	RC Concrete Top Flange	3	1	Major repair: clean stains, crack sealing, repair spalled/delamination and exposed rebar	Major repair
16	RC Concrete Top Flange	4	1	Major repair: clean stains, crack sealing, repair spalled/delamination and exposed rebar	Major repair

4

2

Major repair and rehab of flange

Table 3.5. Revised list of feasible actions for sample Reinforced and Prestressed Concrete Deck Elements

Major repair and rehab of flange

New		New	New		
Elemkey	New ElemName	skey	akey	New actiong	New actshort
28	Steel Deck/Open Grid	2	1	Spot blast	Spot blast deck
				Minor repair of corrosion, cracks, and	
28	Steel Deck/Open Grid	2	2	connectors	Minor repair deck
				Spot blast and minor repair of corrosion and	
28	Steel Deck/Open Grid	3	1	connectors	Spot blast and minor repair deck
				Spot blast and major repair of corrosion and	
28	Steel Deck/Open Grid	3	2	connectors	Spot blast and major repair deck
				Spot blast and major repair of corrosion and	Criet blact and mains servine deals
28	Steel Deck/Open Grid	4	1	connectors	Spot blast and major repair deck
28	Steel Deck/Open Grid	4	2	Replace deck	Replace deck
29	Steel Deck/Conc Grid	2	1	Spot blast	Spot blast deck
				Minor repair of concrete filling, corrosion,	
29	Steel Deck/Conc Grid	2	2	cracks, and connectors	Minor repair deck
				Spot blast and minor repair of concrete filling,	
29	Steel Deck/Conc Grid	3	1	corrosion, cracks, and connectors	Spot blast and minor repair deck
				Spot blast and major repair of concrete filling,	
29	Steel Deck/Conc Grid	3	2	corrosion, cracks, and connectors	Spot blast and major repair deck
00				Spot blast and major repair of concrete filling,	Cost bloct and major repair deals
29	Steel Deck/Conc Grid	4	1	corrosion, cracks, and connectors	Spot blast and major repair deck
29	Steel Deck/Conc Grid	4	2	Replace deck	Replace deck
30	Corrug/Orthotpc Deck	2	1	Spot blast	Spot blast deck
				Minor repair of corrosion, cracks, and	
30	Corrug/Orthotpc Deck	2	2	connectors	Minor repair deck
				Spot blast and minor repair of corrosion and	
30	Corrug/Orthotpc Deck	3	1	connectors	Spot blast and minor repair deck
				Spot blast and major repair of corrosion and	
30	Corrug/Orthotpc Deck	3	2	connectors	Spot blast and major repair deck
20	Converse Outly of the Deside			Spot blast and major repair of corrosion and	Shot block and major repair deals
30	Corrug/Orthotpc Deck	4	1	connectors	Spot blast and major repair deck
30	Corrug/Orthotpc Deck	4	2	Replace deck	Replace deck

New		New	New		
Elemkey	New ElemName	skey	akey	New actiong	New actshort
31	Timber Deck	2	1	Minor repair of connectors, decay, checks/shakes, cracks, splits/delamination and abrasion	Minor repair deck
31	Timber Deck	3	1	Major repair of connectors, decay, checks/shakes, cracks, splits/delamination and abrasion	Major repair deck
	Timber Deck		1	Major repair of connectors, decay, checks/shakes, cracks, splits/delamination and abrasion	Major repair deck
31		4			
31	Timber Deck	4	2	Replace deck	Replace deck
38	Reinforced Concrete Slab	1	2	Crack sealing	Crack sealing
38	Reinforced Concrete Slab	2	1	Minor repair: clean stains, crack sealing, and repair spalled/delamination	Minor repair
38	Reinforced Concrete Slab	3	1	Major repair: clean stains, crack sealing, repair spalled/delamination and exposed rebar	Major repair
38	Reinforced Concrete Slab	4	1	Major repair: clean stains, crack sealing, repair spalled/delamination and exposed rebar	Major repair
38	Reinforced Concrete Slab	4	2	Replace slab	Replace slab
54	Timber Slab	2	1	Minor repair of connectors, decay, checks/shakes, cracks, splits/delamination and abrasion	Minor repair slab
54	Timber Slab	3	1	Major repair of connectors, decay, checks/shakes, cracks, splits/delamination and abrasion	Major repair slab
54	Timber Slab	4	1	Major repair of connectors, decay, checks/shakes, cracks, splits/delamination and abrasion	Major repair slab
54	Timber Slab	4	2	Replace slab	Replace slab
60	Other Deck	2	2	Minor repair: clean stains, repair corrosion, connectors, and spalled/delamination	Minor repair deck
60	Other Deck	3	1	Major repair: clean stains, repair corrosion, connectors, spalled/delamination and exposed rebar/prestressing strands	Major repair deck
60	Other Deck	4	1	Major repair: clean stains, repair corrosion, connectors, spalled/delamination and exposed rebar/prestressing strands	Major repair deck
60	Other Deck	4	2	Replace deck	Replace deck

Table 3.7. Revised list of feasible actions for sample timber and reinforced concrete slab Elements

New New New Elemkey New ElemName New actshort skey akev New actlong Minor repair: clean stains, repair corrosion, 65 Other Slab 2 2 connectors, and spalled/delamination Minor repair slab Major repair: clean stains, repair corrosion, connectors, spalled/delamination and exposed 3 rebar/prestressing strands Major repair slab 65 Other Slab 1 Major repair: clean stains, repair corrosion, connectors, spalled/delamination and exposed Other Slab 4 rebar/prestressing strands Major repair slab 65 1 Replace slab Replace slab 65 Other Slab 4 2 98 Concrete Deck on Precast Deck Panels 1 2 Crack sealing deck Crack sealing Minor repair: clean stains, crack sealing, and repair spalled/delamination 2 Minor repair 98 Concrete Deck on Precast Deck Panels 1 Major repair: clean stains, crack sealing, repair spalled/delamination and exposed rebar Major repair deck 3 1 98 Concrete Deck on Precast Deck Panels Major repair: clean stains, crack sealing, repair Concrete Deck on Precast Deck Panels spalled/delamination and exposed rebar Major repair deck 98 4 1 4 2 Replace deck panels Replace deck panels 98 Concrete Deck on Precast Deck Panels 99 Prestressed Concrete Slab (Sonovoid) 1 2 Crack sealing Crack sealing Minor repair: clean stains, crack sealing, and 99 Prestressed Concrete Slab (Sonovoid) 2 repair spalled/delamination Minor repair 1 Major repair: clean stains, crack sealing, repair spalled/delamination and exposed 99 Prestressed Concrete Slab (Sonovoid) 3 1 rebar/prestressing strands Major repair Major repair: clean stains, crack sealing, repair spalled/delamination and exposed rebar/prestressing strands Major repair 99 Prestressed Concrete Slab (Sonovoid) 4 1 Replace slab 99 Prestressed Concrete Slab (Sonovoid) 4 2 Replace slab

Table 3.8. Revised list of feasible actions for sample slabs and deck panels

Table 3.9. Revised list of feasible actions for sample girder elements

New	New ElemName	New	New	Now actions	New actshort
Elemkey		skey	akey	New actiong	
102	Steel Closed Web/Box Girder	2	1	Spot blast	Spot blast
100	Steel Closed Web/Box Girder		2	Spot blast and major repair of corrosion,	Criet blact and miner repair
102	Steel Closed Web/Box Gilder	2	2	cracks, and connectors Spot blast and minor repair of corrosion,	Spot blast and minor repair
102	Steel Closed Web/Box Girder	3	1	cracks, and connectors	Spot blast and minor repair
102		5	1	Spot blast and major repair of corrosion,	
102	Steel Closed Web/Box Girder	3	2	cracks, and connectors	Spot blast and major repair
102	Steel Closed Web/Box Girder	3	3	Repair distortion	Repair distortion
102		5	5	Spot blast and major repair of corrosion,	
102	Steel Closed Web/Box Girder	4	1	cracks, and connectors	Spot blast and major repair
102	Steel Closed Web/Box Girder	4	2	Repair distortion	Repair distortion
102	Steel Closed Web/Box Girder	4	3	Replace unit	Replace unit
	Prestressed Concrete Closed Web/Box		-		•
104	Girder	1	1	Crack sealing	Crack sealing
	Prestressed Concrete Closed Web/Box			Minor repair: clean stains, and repair	
104	Girder	2	2	spalled/delamination	Minor repair
				Major repair: clean stains, repair	
	Prestressed Concrete Closed Web/Box			spalled/delamination and exposed	
104	Girder	3	1	rebar/prestressing strands	Major repair
	Prostrange of Constrate Classed Web/Dov			Major repair: clean stains, repair	
104	Prestressed Concrete Closed Web/Box Girder	4	1	spalled/delamination and exposed rebar/prestressing strands	Major repair
104	Prestressed Concrete Closed Web/Box	4	1		
104	Girder	4	2	Replace unit	Replace unit
	Reinforced Concrete Closed Web/Box		_		
105	Girder	1	1	Crack sealing	Crack sealing
	Reinforced Concrete Closed Web/Box			Minor repair: clean stains, and repair	
105	Girder	2	2	spalled/delamination	Minor repair
	Reinforced Concrete Closed Web/Box			Major repair: clean stains, repair	
105	Girder	3	1	spalled/delamination and exposed rebar	Major repair
	Reinforced Concrete Closed Web/Box			Major repair: clean stains, repair	
105	Girder	4	1	spalled/delamination and exposed rebar	Major repair
467	Reinforced Concrete Closed Web/Box		_	Deplace unit	Depless wit
105	Girder	4	2	Replace unit	Replace unit

3.1. Compilation and review of feasible actions

The preservation actions can be worded to apply to all relevant defects, since in many cases, the crew can handle any of these defects they happen to find without affecting the cost. However, there are a few cases where a specific defect, if noted in the inspection, implies a different crew or special equipment, where the cost would be affected. The BMS models in the present form cannot predict defects, but it is hoped that in the future, the models will be capable in a few instances of selecting a particular action based on the existence of a defect on an element.

In condition state 1, Maintenance, Surface Clean, or any other actions may not be needed except in the case of concrete elements, where state 1 still describes slight levels of cracks. So crack sealing may be an appropriate feasible action for state 1 in this case. But experience suggests that it is difficult to quantify the benefits of annual routine maintenance actions and to decide on the optimal criteria and intervals. For preservation actions, it will be necessary to develop an action that considers adding coatings, cathodic protection, and wearing surfaces as protection systems. Repairs to a protective system would be generated only on the protective system element. In many of these cases if no reference is made to the protective system, the action becomes redundant with another action for the same element/state.

For all of the concrete elements (including deck, slab, super, and sub), it would be appropriate to add a crack-sealing action to states 2 and 3. This would be selected only on elements where a cracking defect already exists. For the steel deck elements, there can be cracking, but this would be minor and might be repaired by a small welding action, which would happen at the same time as any corrosion-related or connector repairs. So the description of the actions should include "repair of corrosion, cracks, and connectors." Similarly, for concrete-filled steel grids, the action should include repairs to the concrete filling. For the Other Deck and Other Slab elements, it is suggested for now using generic terms such as routine maintenance, minor repair, major repair, etc.

For the steel elements, it will be necessary to treat corrosion, cracks, and connectors together. However, rather than "surface clean," as used in previous Pontis element actions, it would be more accurate to say "spot blast" in every case, even for weathering steel. Distortion is a more expensive action which would be selected only if the Distortion or Damage defects are present. This will involve replacement of a piece of the structure or heat-straightening, which generically could be called Repair Distortion for states 3 and 4. Repair Distortion action can be omitted for cables and included with the other defects for steel culverts. For the steel elements in condition state 4, action 1 should be "Major repair." For concrete elements, major repairs would apply if there is any exposed rebar or prestressing strands, as well as reset or replacement of bearings that would probably involve closing the bridge and jacking up the superstructure.

There would be a unique action "Mitigate settlement or scour" for substructures and culverts for states 3 and 4. This would be selected only if a Settlement or Scour defect already exists on the element. For approach slabs, just as in the case of concrete decks, there is no need yet to add a protective system. For settlement, there should be a separate action in states 3 and 4 called Mudjacking. It would be selected only if there is a Settlement defect. A refined complete set of feasible actions are shown in Table 3.10.

Table 3.10. Complete list of element actions

New		New state	New action		
element key	New element name	key	key	New action long label	New action short label
12	RC Concrete Deck	1	2	Crack sealing	Crack sealing
40	PC Concrete Deck	_	4	Minor repair: clean stains, crack sealing, and repair spalled/delamination	Minor repair
12	RC Concrete Deck	2	1	Major repair: clean stains, crack sealing, repair	Minor repair
12	RC Concrete Deck	3	1	spalled/delamination and exposed rebar	Major repair
				Major repair: clean stains, crack sealing, repair	
12	RC Concrete Deck	4	1	spalled/delamination and exposed rebar	Major repair
12 13	RC Concrete Deck PSC Concrete Deck	4	2	Replace deck Crack sealing	Replace deck Crack sealing
13	FSC CONCIERE DECK	1	2	Minor repair: clean stains, crack sealing, and repair	Crack sealing
13	PSC Concrete Deck	2	1	spalled/delamination	Minor repair
				Major repair: clean stains, crack sealing, repair	
10	BOO Organita Bask			spalled/delamination and exposed	Maiaa asaa in
13	PSC Concrete Deck	3	1	rebar/prestressing strands Major repair: clean stains, crack sealing, repair	Major repair
				spalled/delamination and exposed	
13	PSC Concrete Deck	4	1	rebar/prestressing strands	Major repair deck
13	PSC Concrete Deck	4	2	Replace deck	Replace deck
15	PSC Concrete Top Flange	1	2	Crack sealing	Crack sealing
15	PSC Concrete Top Flange	2	1	Minor repair: clean stains, crack sealing, and repair spalled/delamination	Minor repair
15				Major repair: clean stains, crack sealing, repair	inition ropuli
				spalled/delamination and exposed	
15	PSC Concrete Top Flange	3	1	rebar/prestressing strands	Major repair
				Major repair: clean stains, crack sealing, repair spalled/delamination and exposed	
15	PSC Concrete Top Flange	4	1	rebar/prestressing strands	Major repair
15	PSC Concrete Top Flange	4	2	Major repair and rehab of flange	Major repair and rehab of flange
16	RC Concrete Top Flange	1	2	Crack sealing	Crack sealing
				Minor repair: clean stains, crack sealing, and repair	
16	RC Concrete Top Flange	2	1	spalled/delamination Major repair: clean stains, crack sealing, repair	Minor repair
16	RC Concrete Top Flange	3	1	spalled/delamination and exposed rebar	Major repair
				Major repair: clean stains, crack sealing, repair	
16	RC Concrete Top Flange	4	1	spalled/delamination and exposed rebar	Major repair
16	RC Concrete Top Flange	4	2	Major repair and rehab of flange	Major repair and rehab of flange
28	Steel Deck/Open Grid	2	1	Spot blast	Spot blast deck
28	Steel Deck/Open Grid	2	2	Minor repair of corrosion, cracks, and connectors	Minor repair deck
28	Steel Deck/Open Grid	3	1	Spot blast and minor repair of corrosion and connectors	Spot blast and minor repair deck
20	Steel Deckropen ond	3	1	Spot blast and major repair of corrosion and	Spot blast and minor repair deck
28	Steel Deck/Open Grid	3	2	connectors	Spot blast and major repair deck
				Spot blast and major repair of corrosion and	
28	Steel Deck/Open Grid	4	1	connectors	Spot blast and major repair deck
28 29	Steel Deck/Open Grid Steel Deck/Conc Grid	4	2	Replace deck Spot blast	Replace deck Spot blast deck
29	Steel Deck/Conc Ghu	2	1	Minor repair of concrete filling, corrosion, cracks,	Spot blast deck
29	Steel Deck/Conc Grid	2	2	and connectors	Minor repair deck
				Spot blast and minor repair of concrete filling,	
29	Steel Deck/Conc Grid	3	1	corrosion, cracks, and connectors	Spot blast and minor repair deck
29	Steel Deck/Conc Grid	3	2	Spot blast and major repair of concrete filling, corrosion, cracks, and connectors	Spot blast and major repair deck
29			2	Spot blast and major repair of concrete filling,	opor blast and major repair deck
29	Steel Deck/Conc Grid	4	1	corrosion, cracks, and connectors	Spot blast and major repair deck
29	Steel Deck/Conc Grid	4	2	Replace deck	Replace deck
30	Corrug/Orthotpc Deck	2	1	Spot blast	Spot blast deck
30	Corrug/Orthotpc Deck	2	2	Minor repair of corrosion, cracks, and connectors	Minor repair deck
				Spot blast and minor repair of corrosion and	
30	Corrug/Orthotpc Deck	3	1	connectors Spot blast and major repair of corrosion and	Spot blast and minor repair deck
30	Corrug/Orthotpc Deck	3	2	spot blast and major repair of corrosion and connectors	Spot blast and major repair deck
		3	4	Spot blast and major repair of corrosion and	
30	Corrug/Orthotpc Deck	4	1	connectors	Spot blast and major repair deck
30	Corrug/Orthotpc Deck	4	2	Replace deck	Replace deck
24	Timbor Dock	2	4	Minor repair of connectors, decay, checks/shakes, cracks, splits/delamination and abrasion	Minor ropair dock
31	Timber Deck	2	1	Major repair of connectors, decay, checks/shakes,	Minor repair deck
31	Timber Deck	3	1	cracks, splits/delamination and abrasion	Major repair deck
				Major repair of connectors, decay, checks/shakes,	- • *
31	Timber Deck	4	1	cracks, splits/delamination and abrasion	Major repair deck
31	Timber Deck	4	2	Replace deck	Replace deck
38	Reinforced Concrete Slab	1	2	Crack sealing Minor repair: clean stains, crack sealing, and repair	Crack sealing
38	Reinforced Concrete Slab	2	1	spalled/delamination	Minor repair
				Major repair: clean stains, crack sealing, repair	
38	Reinforced Concrete Slab	3	1	spalled/delamination and exposed rebar	Major repair
	Beinforced Concerts Olsh			Major repair: clean stains, crack sealing, repair	Majar maair
38 38	Reinforced Concrete Slab Reinforced Concrete Slab	4	1 2	spalled/delamination and exposed rebar Replace slab	Major repair Replace slab
38	Neimoneu Concrete Slab	4	2	Teplace slav	Neplace slav

New element key	New element name	New state key	New actior key	New action long label	New action short label
ement key			NCY	Minor repair of connectors, decay, checks/shakes,	
54	Timber Slab	2	1	cracks, splits/delamination and abrasion Major repair of connectors, decay, checks/shakes,	Minor repair slab
54	Timber Slab	3	1	cracks, splits/delamination and abrasion	Major repair slab
54	Timber Slab			Major repair of connectors, decay, checks/shakes, cracks, splits/delamination and abrasion	Major repair slab
54 54	Timber Slab	4	1	Replace slab	Replace slab
			-	Minor repair: clean stains, repair corrosion,	
60	Other Deck	2	2	connectors, and spalled/delamination	Minor repair deck
				Major repair: clean stains, repair corrosion, connectors, spalled/delamination and exposed	
60	Other Deck	3	1	rebar/prestressing strands	Major repair deck
				Major repair: clean stains, repair corrosion,	
				connectors, spalled/delamination and exposed	
60 60	Other Deck Other Deck	4	1 2	rebar/prestressing strands Replace deck	Major repair deck Replace deck
00		4	2	Minor repair: clean stains, repair corrosion,	Neplace deck
65	Other Slab	2	2	connectors, and spalled/delamination	Minor repair slab
				Major repair: clean stains, repair corrosion,	
	Other Oleh			connectors, spalled/delamination and exposed	Maias assais alab
65	Other Slab	3	1	rebar/prestressing strands Major repair: clean stains, repair corrosion,	Major repair slab
				connectors, spalled/delamination and exposed	
65	Other Slab	4	1	rebar/prestressing strands	Major repair slab
65	Other Slab	4	2	Replace slab	Replace slab
98	Concrete Deck on Precast Deck Panels	1	2	Crack sealing	Crack sealing deck
98	Concrete Deck on Precast Deck Panels	2	1	Minor repair: clean stains, crack sealing, and repair spalled/delamination	Minor repair
30	Contrate Dear off recast Dear railes	2	1	Major repair: clean stains, crack sealing, repair	
98	Concrete Deck on Precast Deck Panels	3	1	spalled/delamination and exposed rebar	Major repair deck
				Major repair: clean stains, crack sealing, repair	
98	Concrete Deck on Precast Deck Panels	4	1	spalled/delamination and exposed rebar	Major repair deck
98 99	Concrete Deck on Precast Deck Panels Prestressed Concrete Slab (Sonovoid)	4	2	Replace deck panels Crack sealing	Replace deck panels Crack sealing
99	Prestressed Concrete Stab (Sonovoid)	1	2	Minor repair: clean stains, crack sealing, and repair	Crack Sealing
99	Prestressed Concrete Slab (Sonovoid)	2	1	spalled/delamination	Minor repair
				Major repair: clean stains, crack sealing, repair	
	Desetence d Conservate Olah (Conservate)			spalled/delamination and exposed	
99	Prestressed Concrete Slab (Sonovoid)	3	1	rebar/prestressing strands Major repair: clean stains, crack sealing, repair	Major repair
				spalled/delamination and exposed	
99	Prestressed Concrete Slab (Sonovoid)	4	1	rebar/prestressing strands	Major repair
99	Prestressed Concrete Slab (Sonovoid)	4	2	Replace slab	Replace slab
102	Steel Closed Web/Box Girder	2	1	Spot blast	Spot blast
102	Steel Closed Web/Box Girder	2	2	Spot blast and major repair of corrosion, cracks, and connectors	Spot blast and minor repair
102	Steel Closed Web/Dox Gilder	2	2	Spot blast and minor repair of corrosion, cracks,	Spot blast and minor repair
102	Steel Closed Web/Box Girder	3	1	and connectors	Spot blast and minor repair
				Spot blast and major repair of corrosion, cracks,	
102	Steel Closed Web/Box Girder	3	2	and connectors	Spot blast and major repair
102	Steel Closed Web/Box Girder	3	3	Repair distortion Spot blast and major repair of corrosion, cracks,	Repair distortion
102	Steel Closed Web/Box Girder	4	1	and connectors	Spot blast and major repair
102	Steel Closed Web/Box Girder	4	2	Repair distortion	Repair distortion
102	Steel Closed Web/Box Girder	4	3	Replace unit	Replace unit
104	Prestressed Concrete Closed Web/Box Girder	1	1	Crack sealing	Crack sealing
104	Prestressed Concrete Closed Web/Box Girder	2	2	Minor repair: clean stains, and repair spalled/delamination	Minor repair
104	r restressed concrete closed web/box Gilder	2	2	Major repair: clean stains, repair	
				spalled/delamination and exposed	
104	Prestressed Concrete Closed Web/Box Girder	3	1	rebar/prestressing strands	Major repair
				Major repair: clean stains, repair	
104	Prestressed Concrete Closed Web/Box Girder	4	1	spalled/delamination and exposed rebar/prestressing strands	Major repair
104	Prestressed Concrete Closed Web/Box Girder	4	2	Replace unit	Replace unit
105	Reinforced Concrete Closed Web/Box Girder	1	1	Crack sealing	Crack sealing
				Minor repair: clean stains, and repair	
105	Reinforced Concrete Closed Web/Box Girder	2	2	spalled/delamination	Minor repair
105	Reinforced Concrete Closed Web/Box Girder	3	4	Major repair: clean stains, repair spalled/delamination and exposed rebar	Major repair
105	Remorced Concrete Closed Web/Box Gilder	3	1	Major repair: clean stains, repair	majui repali
105	Reinforced Concrete Closed Web/Box Girder	4	1	spalled/delamination and exposed rebar	Major repair
105	Reinforced Concrete Closed Web/Box Girder	4	2	Replace unit	Replace unit
400	Other Meterial Classed With (Day Circles	~	~	Minor repair: clean stains, repair corrosion,	Miner reneir
106	Other Material Closed Web/Box Girder	2	2	connectors, spalled/delamination, and cracks Major repair: clean stains, repair corrosion,	Minor repair
				connectors, spalled/delamination, cracks and	1

Table 3.10. Complete list of element actions (Cont'd)

Inmont Israel	Now closes of same		New action		Now option short labor
element key	New element name	key	key	New action long label Major repair: clean stains, repair corrosion,	New action short labe
				Major repair: clean stains, repair corrosion, connectors, spalled/delamination, cracks and	
106	Other Material Closed Web/Box Girder	4	1	exposed rebar	Major repair
106	Other Material Closed Web/Box Girder	4	2	Replace unit	Replace unit
107	Steel Open Girder/Beam	2	1	Spot blast	Spot blast
				Spot blast and major repair of corrosion, cracks,	
107	Steel Open Girder/Beam	2	2	and connectors	Spot blast and minor repair
107	Steel Open Girder/Beam	3	1	Spot blast and minor repair of corrosion, cracks, and connectors	Spot blast and minor repair
107	Steer Open Onder/Dean	3	I	Spot blast and major repair of corrosion, cracks,	Spot blast and minor repair
107	Steel Open Girder/Beam	3	2	and connectors	Spot blast and major repair
107	Steel Open Girder/Beam	3	3	Repair distortion	Repair distortion
				Spot blast and major repair of corrosion, cracks,	
107	Steel Open Girder/Beam	4	1	and connectors	Spot blast and major repair
107	Steel Open Girder/Beam	4	2	Repair distortion	Repair distortion
107	Steel Open Girder/Beam	4	3	Replace unit	Replace unit
109	Prestressed Open Girder/Beam	1	1	Crack sealing Minor repair: clean stains, and repair	Crack sealing
109	Prestressed Open Girder/Beam	2	2	spalled/delamination	Minor repair
105	i lestressed open olidenbeam		~	Major repair: clean stains, repair	
				spalled/delamination and exposed	
109	Prestressed Open Girder/Beam	3	1	rebar/prestressing strands	Major repair
				Major repair: clean stains, repair	
				spalled/delamination and exposed	
109	Prestressed Open Girder/Beam	4	1	rebar/prestressing strands	Major repair
109	Prestressed Open Girder/Beam	4	2	Replace unit	Replace unit
110	Reinforced Concrete Open Girder/Beam	1	1	Crack sealing Minor repair: clean stains, and repair	Crack sealing
110	Reinforced Concrete Open Girder/Beam	2	2	spalled/delamination	Minor repair
110	internetice officiele open officerbealth	2	2	Major repair: clean stains, repair	minor ropan
110	Reinforced Concrete Open Girder/Beam	3	1	spalled/delamination and exposed rebar	Major repair
				Major repair: clean stains, repair	
110	Reinforced Concrete Open Girder/Beam	4	1	spalled/delamination and exposed rebar	Major repair
110	Reinforced Concrete Open Girder/Beam	4	2	Replace unit	Replace unit
				Minor repair of connectors, decay, checks/shakes,	
111	Timber Open Girder/Beam	2	1	cracks, splits/delamination and abrasion	Minor repair
111	Timber Open Cirder/Beam	3	1	Major repair of connectors, decay, checks/shakes,	Major ropair
	Timber Open Girder/Beam	3	-	cracks, splits/delamination and abrasion Major repair of connectors, decay, checks/shakes,	Major repair
111	Timber Open Girder/Beam	4	1	cracks, splits/delamination and abrasion	Major repair
111	Timber Open Girder/Beam	4	2	Replace unit	Replace unit
	· ·		_	Minor repair: clean stains, repair corrosion,	
112	Other Material Open Girder/Beam	2	2	connectors, and spalled/delamination	Minor repair
				Major repair: clean stains, repair corrosion,	
				connectors, spalled/delamination, cracks and	
112	Other Material Open Girder/Beam	3	1	exposed rebar	Major repair
				Major repair: clean stains, repair corrosion, connectors, spalled/delamination, cracks and	
112	Other Material Open Girder/Beam	4	1	exposed rebar	Major repair
112	Other Material Open Girder/Beam	4	2	Replace unit	Replace unit
113	Steel Stringer	2	1	Spot blast	Spot blast
	-	-		Spot blast and major repair of corrosion, cracks,	· ·
113	Steel Stringer	2	2	and connectors	Spot blast and minor repair
				Spot blast and minor repair of corrosion, cracks,	
113	Steel Stringer	3	1	and connectors	Spot blast and minor repair
				Spot blast and major repair of corrosion, cracks,	1
440	Stool Stringer	2	2		On at bloot and main and
113	Steel Stringer	3	2	and connectors	Spot blast and major repair
113 113	Steel Stringer Steel Stringer	3	2	and connectors Repair distortion	Spot blast and major repair Repair distortion
113	Steel Stringer	3	3	and connectors Repair distortion Spot blast and major repair of corrosion, cracks,	Repair distortion
				and connectors Repair distortion	
113 113	Steel Stringer Steel Stringer Steel Stringer Steel Stringer	3	3	and connectors Repair distortion Spot blast and major repair of corrosion, cracks, and connectors	Repair distortion Spot blast and major repair
113 113 113	Steel Stringer Steel Stringer Steel Stringer	3 4 4	3 1 2	and connectors Repair distortion Spot blast and major repair of corrosion, cracks, and connectors Repair distortion Replace unit Crack sealing	Repair distortion Spot blast and major repair Repair distortion
113 113 113 113 113 115	Steel Stringer Steel Stringer Steel Stringer Prestressed Concrete Stringer	3 4 4 4 1	3 1 2 3 1	and connectors Repair distortion Spot blast and major repair of corrosion, cracks, and connectors Repair distortion Replace unit Crack sealing Minor repair: clean stains, and repair	Repair distortion Spot blast and major repair Repair distortion Replace unit Crack sealing
113 113 113 113 113	Steel Stringer Steel Stringer Steel Stringer Steel Stringer	3 4 4 4	3 1 2 3	and connectors Repair distortion Spot blast and major repair of corrosion, cracks, and connectors Repair distortion Replace unit Crack sealing Minor repair: clean stains, and repair spalled/delamination	Repair distortion Spot blast and major repair Repair distortion Replace unit
113 113 113 113 113 115	Steel Stringer Steel Stringer Steel Stringer Prestressed Concrete Stringer	3 4 4 4 1	3 1 2 3 1	and connectors Repair distortion Spot blast and major repair of corrosion, cracks, and connectors Repair distortion Replace unit Crack sealing Minor repair: clean stains, and repair spalled/delamination Major repair: clean stains, repair	Repair distortion Spot blast and major repair Repair distortion Replace unit Crack sealing
113 113 113 113 115 115	Steel Stringer Steel Stringer Steel Stringer Steel Stringer Prestressed Concrete Stringer Prestressed Concrete Stringer	3 4 4 1 2	3 1 2 3 1 2	and connectors Repair distortion Spot blast and major repair of corrosion, cracks, and connectors Repair distortion Replace unit Crack sealing Minor repair: clean stains, and repair spalled/delamination Major repair: clean stains, repair spalled/delamination and exposed	Repair distortion Spot blast and major repair Repair distortion Replace unit Crack sealing Minor repair
113 113 113 113 113 115	Steel Stringer Steel Stringer Steel Stringer Prestressed Concrete Stringer	3 4 4 4 1	3 1 2 3 1	and connectors Repair distortion Spot blast and major repair of corrosion, cracks, and connectors Repair distortion Replace unit Crack sealing Minor repair: clean stains, and repair spalled/delamination Major repair: clean stains, repair spalled/delamination and exposed rebar/prestressing strands	Repair distortion Spot blast and major repair Repair distortion Replace unit Crack sealing
113 113 113 113 115 115	Steel Stringer Steel Stringer Steel Stringer Steel Stringer Prestressed Concrete Stringer Prestressed Concrete Stringer	3 4 4 1 2	3 1 2 3 1 2	and connectors Repair distortion Spot blast and major repair of corrosion, cracks, and connectors Repair distortion Replace unit Crack sealing Minor repair: clean stains, and repair spalled/delamination Major repair: clean stains, repair spalled/delamination and exposed rebar/prestressing strands Major repair: clean stains, repair	Repair distortion Spot blast and major repair Repair distortion Replace unit Crack sealing Minor repair
113 113 113 113 115 115 115	Steel Stringer Steel Stringer Steel Stringer Prestressed Concrete Stringer Prestressed Concrete Stringer Prestressed Concrete Stringer	3 4 4 1 2 3	3 1 2 3 1 2	and connectors Repair distortion Spot blast and major repair of corrosion, cracks, and connectors Replace unit Crack sealing Minor repair: clean stains, and repair spalled/delamination Major repair: clean stains, repair spalled/delamination and exposed rebar/prestressing strands Major repair: clean stains, repair spalled/delamination and exposed	Repair distortion Spot blast and major repair Repair distortion Replace unit Crack sealing Minor repair Major repair
113 113 113 113 115 115	Steel Stringer Steel Stringer Steel Stringer Steel Stringer Prestressed Concrete Stringer Prestressed Concrete Stringer	3 4 4 1 2	3 1 2 3 1 2 1	and connectors Repair distortion Spot blast and major repair of corrosion, cracks, and connectors Repair distortion Replace unit Crack sealing Minor repair: clean stains, and repair spalled/delamination Major repair: clean stains, repair spalled/delamination and exposed rebar/prestressing strands Major repair: clean stains, repair	Repair distortion Spot blast and major repair Repair distortion Replace unit Crack sealing Minor repair
113 113 113 113 115 115 115 115	Steel Stringer Steel Stringer Steel Stringer Prestressed Concrete Stringer Prestressed Concrete Stringer Prestressed Concrete Stringer Prestressed Concrete Stringer	3 4 4 1 2 3 4	3 1 2 3 1 2 1 1	and connectors Repair distortion Spot blast and major repair of corrosion, cracks, and connectors Replace unit Crack sealing Minor repair: clean stains, and repair spalled/delamination Major repair: clean stains, repair spalled/delamination and exposed rebar/prestressing strands Major repair: clean stains, repair spalled/delamination and exposed rebar/prestressing strands	Repair distortion Spot blast and major repair Repair distortion Replace unit Crack sealing Minor repair Major repair Major repair
113 113 113 115 115 115 115 115	Steel Stringer Steel Stringer Steel Stringer Prestressed Concrete Stringer Reinforced Concrete Stringer	3 4 4 1 2 3 3 4 4 1	3 1 2 3 1 2 1 1 2 1 1 2 1	and connectors Repair distortion Spot blast and major repair of corrosion, cracks, and connectors Repair distortion Replace unit Crack sealing Minor repair: clean stains, and repair spalled/delamination Major repair: clean stains, repair spalled/delamination and exposed rebar/prestressing strands Replace unit Crack sealing Minor repair: clean stains, and repair spalled/delamination and exposed rebar/prestressing strands Replace unit Crack sealing Minor repair: clean stains, and repair	Repair distortion Spot blast and major repair Repair distortion Replace unit Crack sealing Minor repair Major repair Major repair Replace unit Crack sealing
113 113 113 115 115 115 115 115	Steel Stringer Steel Stringer Steel Stringer Steel Stringer Prestressed Concrete Stringer	3 4 4 1 2 3 3 4 4	3 1 2 3 1 2 1 1 2	and connectors Repair distortion Spot blast and major repair of corrosion, cracks, and connectors Repair distortion Replace unit Crack sealing Minor repair: clean stains, and repair spalled/delamination Major repair: clean stains, repair spalled/delamination and exposed rebar/prestressing strands Replace unit Crack sealing Minor repair: clean stains, repair spalled/delamination and exposed rebar/prestressing strands Replace unit Crack sealing Minor repair: clean stains, and repair Spalled/delamination and exposed Replace unit Crack sealing Minor repair: clean stains, and repair Spalled/delamination	Repair distortion Spot blast and major repair Repair distortion Replace unit Crack sealing Minor repair Major repair Major repair Replace unit
113 113 113 115 115 115 115 115 116 116	Steel Stringer Steel Stringer Steel Stringer Steel Stringer Prestressed Concrete Stringer Prestressed Concrete Stringer Prestressed Concrete Stringer Prestressed Concrete Stringer Reinforced Concrete Stringer Reinforced Concrete Stringer Reinforced Concrete Stringer	3 4 4 1 2 3 4 4 1 2	3 1 2 3 1 2 1 1 2 1 2 1 2	and connectors Repair distortion Spot blast and major repair of corrosion, cracks, and connectors Repair distortion Replace unit Crack sealing Minor repair: clean stains, and repair spalled/delamination Major repair: clean stains, repair spalled/delamination and exposed rebar/prestressing strands Replace unit Crack sealing Minor repair: clean stains, and repair spalled/delamination Replace unit Crack sealing Minor repair: clean stains, and repair spalled/delamination Major repair: clean stains, repair Minor repair: clean stains, repair Replace unit Crack sealing Minor repair: clean stains, and repair spalled/delamination Major repair: clean stains, and repair Major repair: clean stains, and repair Spalled/delamination Major repair: clean stains, repair	Repair distortion Spot blast and major repair Repair distortion Replace unit Crack sealing Minor repair Major repair Replace unit Crack sealing Minor repair Major repair Replace unit Crack sealing Minor repair
113 113 113 113 115 115 115 115	Steel Stringer Steel Stringer Steel Stringer Prestressed Concrete Stringer Reinforced Concrete Stringer	3 4 4 1 2 3 3 4 4 1	3 1 2 3 1 2 1 1 2 1 1 2 1	and connectors Repair distortion Spot blast and major repair of corrosion, cracks, and connectors Repaire distortion Replace unit Crack sealing Minor repair: clean stains, and repair spalled/delamination Major repair: clean stains, repair spalled/delamination and exposed rebar/prestressing strands Major repair: clean stains, and repair spalled/delamination and exposed rebar/prestressing strands Replace unit Crack sealing Minor repair: clean stains, and repair spalled/delamination Major repair: clean stains, repair spalled/delamination Major repair: clean stains, and repair spalled/delamination Major repair: clean stains, repair spalled/delamination Major repair: clean stains, repair spalled/delamination and exposed	Repair distortion Spot blast and major repair Repair distortion Replace unit Crack sealing Minor repair Major repair Major repair Replace unit Crack sealing
113 113 113 113 113 115 115 115 115 115 116 116	Steel Stringer Steel Stringer Steel Stringer Steel Stringer Prestressed Concrete Stringer Prestressed Concrete Stringer Prestressed Concrete Stringer Prestressed Concrete Stringer Reinforced Concrete Stringer Reinforced Concrete Stringer Reinforced Concrete Stringer	3 4 4 1 2 3 4 4 1 2	3 1 2 3 1 2 1 1 2 1 2 1 2	and connectors Repair distortion Spot blast and major repair of corrosion, cracks, and connectors Repair distortion Replace unit Crack sealing Minor repair: clean stains, and repair spalled/delamination Major repair: clean stains, repair spalled/delamination and exposed rebar/prestressing strands Replace unit Crack sealing Minor repair: clean stains, and repair spalled/delamination Replace unit Crack sealing Minor repair: clean stains, and repair spalled/delamination Major repair: clean stains, repair Minor repair: clean stains, repair Replace unit Crack sealing Minor repair: clean stains, and repair spalled/delamination Major repair: clean stains, and repair Major repair: clean stains, and repair Spalled/delamination Major repair: clean stains, repair	Repair distortion Spot blast and major repair Repair distortion Replace unit Crack sealing Minor repair Major repair Replace unit Crack sealing Minor repair Major repair Replace unit Crack sealing Minor repair

New element key	New element name	key	New actior key	New action long label	New action short label
117	Timber Stringer	2	1	Minor repair of connectors, decay, checks/shakes, cracks, splits/delamination and abrasion	Minor repair
117	Timber Stringer	3	1	Major repair of connectors, decay, checks/shakes, cracks, splits/delamination and abrasion	Major repair
117	Timber Stringer	4	1	Major repair of connectors, decay, checks/shakes, cracks, splits/delamination and abrasion	Major repair
117	Timber Stringer	4	2	Replace unit	Replace unit
	Other Meterial Otherse			Minor repair: clean stains, repair corrosion,	Minananain
118	Other Material Stringer	2	2	connectors, spalled/delamination, and cracks Major repair: clean stains, repair corrosion,	Minor repair
				connectors, spalled/delamination, cracks and	
118	Other Material Stringer	3	1	exposed rebar Major repair; clean stains, repair corrosion.	Major repair
				connectors, spalled/delamination, cracks and	
118	Other Material Stringer	4	1	exposed rebar	Major repair
118 120	Other Material Stringer Steel Truss	4	2	Replace unit	Replace unit
120	Steel Truss	2	1	Spot blast Spot blast and major repair of corrosion, cracks,	Spot blast
120	Steel Truss	2	2	and connectors	Spot blast and minor repair
	Otaal Taxaa			Spot blast and minor repair of corrosion, cracks,	On at black and minor arrain
120	Steel Truss	3	1	and connectors Spot blast and major repair of corrosion, cracks,	Spot blast and minor repair
120	Steel Truss	3	2	and connectors	Spot blast and major repair
120	Steel Truss	3	3	Repair distortion	Repair distortion
120	Steel Truss	4	1	Spot blast and major repair of corrosion, cracks, and connectors	Spot blast and major repair
120	Steel Truss	4	2	Repair distortion	Repair distortion
120	Steel Truss	4	3	Replace unit	Replace unit
135	Timber Truss	2	1	Minor repair of connectors, decay, checks/shakes, cracks, splits/delamination and abrasion	Minor repair
100				Major repair of connectors, decay, checks/shakes,	
135	Timber Truss	3	1	cracks, splits/delamination and abrasion	Major repair
135	Timber Truss	4	1	Major repair of connectors, decay, checks/shakes, cracks, splits/delamination and abrasion	Major repair
135	Timber Truss	4	2	Replace unit	Replace unit
100	Other Metadal Taura			Minor repair: clean stains, repair corrosion,	Min
136	Other Material Truss	2	2	connectors, spalled/delamination, and cracks Major repair: clean stains, repair corrosion,	Minor repair
				connectors, spalled/delamination, cracks and	
136	Other Material Truss	3	1	exposed rebar	Major repair
				Major repair: clean stains, repair corrosion, connectors, spalled/delamination, cracks and	
136	Other Material Truss	4	1	exposed rebar	Major repair
136	Other Material Truss	4	2	Replace unit	Replace unit
141	Steel Arch	2	1	Spot blast Spot blast and major repair of corrosion, cracks,	Spot blast
141	Steel Arch	2	2	and connectors	Spot blast and minor repair
				Spot blast and minor repair of corrosion, cracks,	
141	Steel Arch	3	1	and connectors Spot blast and major repair of corrosion, cracks,	Spot blast and minor repair
141	Steel Arch	3	2	and connectors	Spot blast and major repair
141	Steel Arch	3	3	Repair distortion	Repair distortion
141	Steel Arch	4	4	Spot blast and major repair of corrosion, cracks, and connectors	Shot blast and major ropair
141 141	Steel Arch	4	1	Repair distortion	Spot blast and major repair Repair distortion
141	Steel Arch	4	3	Replace unit	Replace unit
142	Other Material Arch	2	2	Minor repair: clean stains, repair corrosion, connectors, spalled/delamination, and cracks	Minor repair
142		2	2	Major repair: clean stains, repair corrosion,	Minor repair
				connectors, spalled/delamination, cracks and	
142	Other Material Arch	3	1	exposed rebar Major ropair, clean stains, ropair corresion	Major repair
				Major repair: clean stains, repair corrosion, connectors, spalled/delamination, cracks and	
142	Other Material Arch	4	1	exposed rebar	Major repair
142	Other Material Arch	4	2	Replace unit	Replace unit
143	Prestressed Concrete Arch	1	1	Crack sealing Minor repair: clean stains, and repair	Crack sealing
143	Prestressed Concrete Arch	2	2	spalled/delamination	Minor repair
				Major repair: clean stains, repair	
143	Prestressed Concrete Arch	3	1	spalled/delamination and exposed rebar/prestressing strands	Major repair
140				Major repair: clean stains, repair	major ropan
				spalled/delamination and exposed	
143	Prestressed Concrete Arch Prestressed Concrete Arch	4	1	rebar/prestressing strands	Major repair Replace unit
143 144	Reinforced Concrete Arch	4	2	Replace unit Crack sealing	Replace unit Crack sealing
				Minor repair: clean stains, and repair	
144	Reinforced Concrete Arch	2	2	spalled/delamination	Minor repair
	1			Major repair: clean stains, repair spalled/delamination and exposed rebar	1

Table 3.10. Complete list of element actions (Cont'd)

New			New action		
lement key	New element name	key	key	New action long label	New action short label
				Major repair: clean stains, repair	
144	Reinforced Concrete Arch	4	1	spalled/delamination and exposed rebar	Major repair
144	Reinforced Concrete Arch	4	2	Replace unit	Replace unit
				Minor repair: clean stains, repair mortar, cracks,	
145	Masonry Arch	2	2	splits/spalls, and patched areas	Minor repair
				Major repair: clean stains, repair mortar, cracks,	
145	Masonry Arch	3	1	splits/spalls, patched areas, and realign stone	Major repair
				Major repair: clean stains, repair mortar, cracks,	
145	Masonry Arch	4	1	splits/spalls, patched areas, and realign stone	Major repair
145	Masonry Arch	4	2	Replace unit	Replace unit
145	indoonly viron		2	Minor repair of connectors, decay, checks/shakes,	
146	Timber Arch	2	1	cracks, splits/delamination and abrasion	Minor repair
140	Timber Arch	2		Major repair of connectors, decay, checks/shakes,	Millior repair
4.45	Timber Arch	2			Major repair
146	Timber Arch	3	1	cracks, splits/delamination and abrasion	Major repair
	Timber Arch			Major repair of connectors, decay, checks/shakes,	Maine and air
146	Timber Arch	4	1	cracks, splits/delamination and abrasion	Major repair
146	Timber Arch	4	2	Replace unit	Replace unit
147	Steel Main Cables	2	1	Spot blast	Spot blast
				Spot blast and minor repair of corrosion, cracks,	
147	Steel Main Cables	2	2	and connectors	Spot blast and minor repair
				Spot blast and minor repair of corrosion, cracks,	
147	Steel Main Cables	3	1	and connectors	Spot blast and minor repair
				Spot blast and major repair of corrosion, cracks,	
147	Steel Main Cables	3	2	and connectors	Spot blast and major repair
			-	Spot blast and major repair of corrosion, cracks,	
147	Steel Main Cables	4	1	and connectors	Spot blast and major repair
147	Steel Main Cables	4	2	Replace unit	Replace unit
147	Secondary Steel Cables	2	1	Spot blast	Spot blast
146	occondary oteer cables	2	1	Spot blast and minor repair of corrosion, cracks,	opor biasc
4.40	Decendery Steel Cables				On at black and minor rangin
148	Secondary Steel Cables	2	2	and connectors	Spot blast and minor repair
				Spot blast and minor repair of corrosion, cracks,	
148	Secondary Steel Cables	3	1	and connectors	Spot blast and minor repair
				Spot blast and major repair of corrosion, cracks,	
148	Secondary Steel Cables	3	2	and connectors	Spot blast and major repair
				Spot blast and major repair of corrosion, cracks,	
148	Secondary Steel Cables	4	1	and connectors	Spot blast and major repair
148	Secondary Steel Cables	4	2	Replace unit	Replace unit
				Minor repair: clean stains, repair corrosion,	
149	Other Material Secondary Cable	2	2	connectors, spalled/delamination, and cracks	Minor repair
				Major repair: clean stains, repair corrosion,	
				connectors, spalled/delamination, cracks and	
149	Other Material Secondary Cable	3	1	exposed rebar	Major repair
145	other material coordary case			Major repair: clean stains, repair corrosion,	inajo: ropan
				connectors, spalled/delamination, cracks and	
149	Other Material Casendary Cable	4	4	exposed rebar	Major repair
	Other Material Secondary Cable Other Material Secondary Cable	4	1		Major repair Deplese unit
149		4	2	Replace unit	Replace unit
152	Steel Floor Beam	2	1	Spot blast	Spot blast
				Spot blast and major repair of corrosion, cracks,	
152	Steel Floor Beam	2	2	and connectors	Spot blast and minor repair
				Spot blast and minor repair of corrosion, cracks,	
152	Steel Floor Beam	3	1	and connectors	Spot blast and minor repair
				Spot blast and major repair of corrosion, cracks,	
152	Steel Floor Beam	3	2	and connectors	Spot blast and major repair
152	Steel Floor Beam	3	3	Repair distortion	Repair distortion
-	1			Spot blast and major repair of corrosion, cracks,	
152	Steel Floor Beam	4	1	and connectors	Spot blast and major repair
152	Steel Floor Beam	4	2	Repair distortion	Repair distortion
152	Steel Floor Beam	4	3	Replace unit	Replace unit
152	Prestressed Concrete Floor Beam	4	1	Crack sealing	Crack sealing
134		-		Minor repair: clean stains, and repair	e. aon ocalling
154	Prestressed Concrete Floor Beam	2	2	spalled/delamination	Minor repair
154		2	2		Minor repair
				Major repair: clean stains, repair	
454	Departmented Community Films P	~		spalled/delamination and exposed	Majar rangia
154	Prestressed Concrete Floor Beam	3	1	rebar/prestressing strands	Major repair
				Major repair: clean stains, repair	
				spalled/delamination and exposed	
154	Prestressed Concrete Floor Beam	4	1	rebar/prestressing strands	Major repair
154	Prestressed Concrete Floor Beam	4	2	Replace unit	Replace unit
155	Reinforced Concrete Floor Beam	1	1	Clean	Clean
155	Reinforced Concrete Floor Beam	1	2	Miscellaneous Maintenance	Miscellaneous Maintenance
				Minor repair: clean stains, and repair	
155	Reinforced Concrete Floor Beam	2	2	spalled/delamination	Minor repair
100	Contract Prove Dean	2		Major repair: clean stains, repair	in topan
155	Painforced Concrete Floor Room	2	4	spalled/delamination and exposed rebar	Major ropair
155	Reinforced Concrete Floor Beam	3	1		Major repair
		_	_	Major rehab: clean stains, repair	
155	Reinforced Concrete Floor Beam	3	2	spalled/delamination and exposed rebar	Major rehab
				Major rehab: clean stains, repair	
155	Reinforced Concrete Floor Beam	4	1	spalled/delamination and exposed rebar	Major rehab
155	Reinforced Concrete Floor Beam	4	2	Replace unit	Replace unit

Table 3.10. Complete list of element actions (Cont'd)

New element key	New element name	New state key	New action key	New action long label	New action short label
				Minor repair of connectors, decay, checks/shakes,	
156	Timber Floor Beam	2	1	cracks, splits/delamination and abrasion	Minor repair
156	Timber Floor Beam	3	1	Major repair of connectors, decay, checks/shakes, cracks, splits/delamination and abrasion	Major repair
				Major repair of connectors, decay, checks/shakes,	
156	Timber Floor Beam Timber Floor Beam	4	1	cracks, splits/delamination and abrasion Replace unit	Major repair Deplose unit
156		4	2	Minor repair: clean stains, repair corrosion,	Replace unit
157	Other Material Floor Beam	2	2	connectors, spalled/delamination, and cracks	Minor repair
				Major repair: clean stains, repair corrosion, connectors, spalled/delamination, cracks and	
157	Other Material Floor Beam	3	1	exposed rebar Major repair: clean stains, repair corrosion,	Major repair
157	Other Material Floor Beam	4	1	connectors, spalled/delamination, cracks and exposed rebar	Major repair
157	Other Material Floor Beam	4	2	Replace unit	Replace unit
161	Steel Pin and Pin & Hanger Assembly or Both	2	1	Spot blast	Spot blast
161	Steel Pin and Pin & Hanger Assembly or Both	2	2	Spot blast and minor repair of corrosion, cracks, and connectors	Spot blast and minor repair
				Spot blast and minor repair of corrosion, cracks,	
161	Steel Pin and Pin & Hanger Assembly or Both	3	1	and connectors Spot blast and major repair of corrosion, cracks,	Spot blast and minor repair
161	Steel Pin and Pin & Hanger Assembly or Both	3	2	connectors, and distortion Spot blast and major repair of corrosion, cracks,	Spot blast and major repair
161	Steel Pin and Pin & Hanger Assembly or Both	4	1	connectors, and distortion	Spot blast and major repair
161	Steel Pin and Pin & Hanger Assembly or Both	4	2	Replace unit	Replace unit
162	Steel Gusset Plate	2	1	Spot blast	Spot blast
	Steel Gusset Plate			Spot blast and major repair of corrosion, cracks, and connectors	
162		2	2	Spot blast and minor repair of corrosion, cracks,	Spot blast and minor repair
162	Steel Gusset Plate	3	1	and connectors Spot blast and major repair of corrosion, cracks,	Spot blast and minor repair
162	Steel Gusset Plate	3	2	and connectors	Spot blast and major repair
162	Steel Gusset Plate	3	3	Repair distortion	Repair distortion
				Spot blast and major repair of corrosion, cracks,	
162	Steel Gusset Plate	4	1	and connectors	Spot blast and major repair
162	Steel Gusset Plate	4	2	Repair distortion	Repair distortion
162	Steel Gusset Plate	4	3	Replace unit	Replace unit
202	Steel Column	2	1	Spot blast Spot blast and major repair of corrosion, cracks,	Spot blast
202	Steel Column	2	2	and connectors	Spot blast and minor repair
202	Steel Column	3	1	Spot blast and minor repair of corrosion, cracks, and connectors	Spot blast and minor repair
202	Steel Column	3	2	Spot blast and major repair of corrosion, cracks, and connectors	Spot blast and major repair
202	Steel Column	3	3	Repair distortion	Repair distortion
202	Steel Column	3	4	Mitigate settlement or scour	Mitigate settlement or scour
				Spot blast and major repair of corrosion, cracks,	-
202 202	Steel Column	4	1	and connectors	Spot blast and major repair
	Steel Column Steel Column	4	2	Repair distortion	Repair distortion
202 202	Steel Column	4	3	Mitigate settlement or scour Replace unit	Mitigate settlement or scour Replace unit
202	Other Material Column	4	4	Spot blast	Spot blast
				Spot blast and minor repair of corrosion,	
203	Other Material Column	2	2	connectors, spalled/delamination, and cracks Spot blast and major repair of corrosion,	Spot blast and minor repair
				connectors, spalled/delamination, cracks, and	
203	Other Material Column	3	1	exposed rebar	Spot blast and major repair
203	Other Material Column	3	2	Repair distortion	Repair distortion
203	Other Material Column	3	3	Mitigate settlement or scour Spot blast and major repair of corrosion,	Mitigate settlement or scour
				connectors, spalled/delamination, cracks, and	
203	Other Material Column	4	1	exposed rebar	Spot blast and major repair
203	Other Material Column	4	2	Repair distortion	Repair distortion
203	Other Material Column	4	3	Mitigate settlement or scour	Mitigate settlement or scour
203	Other Material Column	4	4	Replace unit	Replace unit
	Produced Communication		-	Minor repair: clean stains, and repair	
204	Prestressed Concrete Column	2	2	spalled/delamination Major repair: clean stains, repair	Minor repair
204	Prostrossod Constrato Column	2	4	spalled/delamination, and exposed	Major ropair
204	Prestressed Concrete Column	3	1	rebar/prestressing strands	Major repair Mitigate settlement or scour
204	Prestressed Concrete Column	3	2	Mitigate settlement or scour Major repair: clean stains, repair	Mitigate settlement or scour
				spalled/delamination, exposed rebar/prestressing	Maina ana sia
				strands	Major repair
204	Prestressed Concrete Column	4	1		
204	Prestressed Concrete Column	4	2	Mitigate settlement or scour	Mitigate settlement or scour

Table 3.10. Complete list of element actions (Cont'd)

Table 3.10. Complete list of element actions (Cont'd)

New element key	New element name	key	New action key	New action long label	New action short label
	Deletered Operation 2.1			Major repair: clean stains, repair cracks,	Malananata
205	Reinforced Concrete Column	3	1	spall/delamination, wearing, and exposed rebar	Major repair
205	Reinforced Concrete Column	3	2	Mitigate settlement or scour Major repair: clean stains, repair cracks,	Mitigate settlement or scour
205	Reinforced Concrete Column	4	1	spall/delamination, wearing, and exposed rebar	Major repair
205	Reinforced Concrete Column	4	2	Mitigate settlement or scour	Mitigate settlement or scour
205	Reinforced Concrete Column	4	3	Replace unit	Replace unit
				Minor repair of connectors, decay, checks/shakes,	
206	Timber Column	2	1	cracks, splits/delamination, and abrasion	Minor repair
200	Timber Column			Major repair of connectors, decay, checks/shakes,	Major ropair
206	Timber Column Timber Column	3	1 2	cracks, splits/delamination, and abrasion Mitigate settlement or scour	Major repair Mitigate settlement or scour
200		3	2	Major repair of connectors, decay, checks/shakes,	Willigate settlement of scoul
206	Timber Column	4	1	cracks, splits/delamination, and abrasion	Major repair
206	Timber Column	4	2	Mitigate settlement or scour	Mitigate settlement or scour
206	Timber Column	4	3	Replace unit	Replace unit
207	Steel Tower	2	1	Spot blast	Spot blast
				Spot blast and major repair of corrosion, cracks,	
207	Steel Tower	2	2	and connectors	Spot blast and minor repair
0.07	Otacl Tawar			Spot blast and minor repair of corrosion, cracks,	Cost blast and minor repair
207	Steel Tower	3	1	and connectors Spot blast and major repair of corrosion, cracks,	Spot blast and minor repair
207	Steel Tower	3	2	and connectors	Spot blast and major repair
207	Steel Tower	3	3	Repair distortion	Repair distortion
207	Steel Tower	3	4	Mitigate settlement or scour	Mitigate settlement or scour
				Spot blast and major repair of corrosion, cracks,	
207	Steel Tower	4	1	and connectors	Spot blast and major repair
207	Steel Tower	4	2	Repair distortion	Repair distortion
207	Steel Tower	4	3	Mitigate settlement or scour	Mitigate settlement or scour
207	Steel Tower	4	4	Replace unit	Replace unit
200	Timber Trestle	2		Minor repair of connectors, decay, checks/shakes, cracks, splits/delamination, and abrasion	Minor ropoir
208	Timber Hesue	2	1	Major repair of connectors, decay, checks/shakes,	Minor repair
208	Timber Trestle	3	1	cracks, splits/delamination, and abrasion	Major repair
208	Timber Trestle	3	2	Mitigate settlement or scour	Mitigate settlement or scour
				Major repair of connectors, decay, checks/shakes,	
208	Timber Trestle	4	1	cracks, splits/delamination, and abrasion	Major repair
208	Timber Trestle	4	2	Mitigate settlement or scour	Mitigate settlement or scour
208	Timber Trestle	4	3	Replace unit	Replace unit
				Minor repair: clean stains, repair cracks,	
210	Reinforced Concrete Pier Wall	2	2	spall/delamination, and wearing	Minor repair
210	Deinforced Constate Dist Well	2		Major repair: clean stains, repair cracks,	Major ropoir
210 210	Reinforced Concrete Pier Wall Reinforced Concrete Pier Wall	3	1 2	spall/delamination, wearing, and exposed rebar Mitigate settlement or scour	Major repair Mitigate settlement or scour
210	Reinforced Concrete Fiel Wall	3	2	Major repair: clean stains, repair cracks,	miligate settlement of scoul
210	Reinforced Concrete Pier Wall	4	1	spall/delamination, wearing, and exposed rebar	Major repair
210	Reinforced Concrete Pier Wall	4	2	Mitigate settlement or scour	Mitigate settlement or scour
210	Reinforced Concrete Pier Wall	4	3	Replace unit	Replace unit
211	Other Material Pier Wall	2	1	Spot blast	Spot blast
				Spot blast and minor repair of corrosion,	
211	Other Material Pier Wall	2	2	connectors, spalled/delamination, and cracks	Spot blast and minor repair
				Spot blast and major repair of corrosion,	
244	Other Material Pier Wall	_	4	connectors, spalled/delamination, cracks, and exposed rebar	Shot blast and major repair
211	Other Material Pier Wall Other Material Pier Wall	3	1	Repair distortion	Spot blast and major repair Repair distortion
211 211	Other Material Pier Wall	3	2	Mitigate settlement or scour	Mitigate settlement or scour
2.11				Spot blast and major repair of corrosion,	gate containing or bootin
				connectors, spalled/delamination, cracks, and	
211	Other Material Pier Wall	4	1	exposed rebar	Spot blast and major repair
211	Other Material Pier Wall	4	2	Repair distortion	Repair distortion
211	Other Material Pier Wall	4	3	Mitigate settlement or scour	Mitigate settlement or scour
211	Other Material Pier Wall	4	4	Replace unit	Replace unit
242	Timber Dier Wall	2	4	Minor repair of connectors, decay, checks/shakes,	Minor ropoir
212	Timber Pier Wall	2	1	cracks, splits/delamination, and abrasion Minor repair of connectors, decay, checks/shakes,	Minor repair
				cracks, splits/delamination, abrasion, and	Minor repair & add a protective
212	Timber Pier Wall	2	2	settlement/scour; Add a protective system	system
			-	Major repair of connectors, decay, checks/shakes,	
				cracks, splits/delamination, abrasion, and	
212	Timber Pier Wall	3	1	settlement/scour	Major repair
				Major repair of connectors, decay, checks/shakes,	
	Timber Bire Mell		_	cracks, splits/delamination, abrasion, and	Major repair & add a protective
212	Timber Pier Wall	3	2	settlement/scour; Add a protective system	system
				Major repair of connectors, decay, checks/shakes,	
212	Timber Pier Wall	4	1	cracks, splits/delamination, abrasion, and settlement/scour	Major repair
212	Timber Pier Wall	4	2	Replace unit	Major repair Replace unit
616	consider a real second	4	4		. copiaco ariti
				Minor repair: clean stains, repair cracks,	

New element key	New element name	New state key	key	New action long label Major repair: clean stains, repair cracks,	New action short labe
213	Masonry Pier Wall	3	1	splits/spalls, patch area, and realign stone	Major repair
213	Masonry Pier Wall	3	2	Mitigate settlement or scour	Mitigate settlement or scour
				Major repair: clean stains, repair cracks, splits/spalls, patch area, realign stone, and	
213	Masonry Pier Wall	4	1	settlement/scour	Major repair
213	Masonry Pier Wall	4	2	Mitigate settlement or scour	Mitigate settlement or scour
213	Masonry Pier Wall	4	3	Replace unit	Replace unit
215	Reinforced Concrete Abutment	2	2	Minor repair: clean stains, repair cracks, spall/delamination, and wearing	Minor repair
				Major repair: clean stains, repair cracks,	
215	Reinforced Concrete Abutment	3	1	spall/delamination, wearing, and exposed rebar	Major repair
215	Reinforced Concrete Abutment	3	2	Mitigate settlement or scour Major repair: clean stains, repair cracks,	Mitigate settlement or scour
215	Reinforced Concrete Abutment	4	1	spall/delamination, wearing, and exposed rebar	Major repair
215	Reinforced Concrete Abutment	4	2	Mitigate settlement or scour	Mitigate settlement or scour
215	Reinforced Concrete Abutment	4	3	Replace unit Minor repair of connectors, decay, checks/shakes,	Replace unit
216	Timber Abutment	2	1	cracks, splits/delamination, and abrasion	Minor repair
				Major repair of connectors, decay, checks/shakes,	
216	Timber Abutment	3	1	cracks, splits/delamination, and abrasion	Major repair
216	Timber Abutment	3	2	Mitigate settlement or scour	Mitigate settlement or scour
240	Timber Abudment			Major repair of connectors, decay, checks/shakes,	
216	Timber Abutment	4	1	cracks, splits/delamination, and abrasion	Major repair
216	Timber Abutment	4	2	Mitigate settlement or scour	Mitigate settlement or scour Replace unit
216	Timber Abutment	4	3	Replace unit	Replace unit
217	Masonn/ Abutment	2	2	Minor repair: clean stains, repair cracks,	Minor repair
217	Masonry Abutment	2	2	splits/spalls, and patch area Major repair: clean stains, repair cracks,	Minor repair
217	Masonry Abutment	3	1	splits/spalls, patch area, and realign stone	Major repair
217	Masonry Abutment	3	2	Mitigate settlement or scour	Mitigate settlement or scour
				Major repair: clean stains, repair cracks,	
				splits/spalls, patch area, realign stone, and	
217	Masonry Abutment	4	1	settlement/scour	Major repair
217	Masonry Abutment	4	2	Mitigate settlement or scour	Mitigate settlement or scour
217	Masonry Abutment	4	3	Replace unit	Replace unit
218	Other Material Abutment	2	1	Spot blast	Spot blast
218	Other Material Abutment	2	2	Spot blast and minor repair of corrosion, connectors, spalled/delamination, and cracks	Spot blast and minor repair
				Spot blast and major repair of corrosion, connectors, spalled/delamination, cracks, and	
218	Other Material Abutment	3	1	exposed rebar	Spot blast and major repair
218	Other Material Abutment	3	2	Repair distortion	Repair distortion
218	Other Material Abutment	3	3	Mitigate settlement or scour	Mitigate settlement or scour
210	o dior material robatilion			Spot blast and major repair of corrosion,	initigate cottonion of coour
240	Other Material Abutment			connectors, spalled/delamination, cracks, and exposed rebar	Shot blast and major repair
218	Other Material Abutment	4	1		Spot blast and major repair
218	Other Material Abutment Other Material Abutment	4	2	Repair distortion	Repair distortion Mitigate settlement or scour
218 218	Other Material Abutment	4	3	Mitigate settlement or scour Replace unit	Replace unit
210	Steel Abutment	2	4	Spot blast	Spot blast
219	Steel Abutment	2		Spot blast and major repair of corrosion, cracks,	oporbiast
219	Steel Abutment	2	2	and connectors	Spot blast and minor repair
219	Steel Abutment	3	1	Spot blast and minor repair of corrosion, cracks, and connectors	Spot blast and minor repair
				Spot blast and major repair of corrosion, cracks,	
219	Steel Abutment	3	2	and connectors	Spot blast and major repair
219	Steel Abutment	3	3	Repair distortion	Repair distortion
219	Steel Abutment	3	4	Mitigate settlement or scour Spot blast and major repair of corrosion, cracks,	Mitigate settlement or scour
219	Steel Abutment	4	1	and connectors	Spot blast and major repair
219	Steel Abutment	4	2	Repair distortion	Repair distortion
219	Steel Abutment	4	3	Mitigate settlement or scour	Mitigate settlement or scour
219	Steel Abutment	4	4	Replace unit	Replace unit
-			-	Minor repair: clean stains, repair cracks,	
220	Reinforced Concrete Pile Cap/Footing	2	2	spall/delamination, and wearing	Minor repair
220	Reinforced Concrete Pile Cap/Footing	3	1	Major repair: clean stains, repair cracks, spall/delamination, wearing, and exposed rebar	Major repair
220	Reinforced Concrete Pile Cap/Footing	3	2	Mitigate settlement or scour	Mitigate settlement or scour
			2	Major repair: clean stains, repair cracks,	
220	Reinforced Concrete Pile Cap/Footing	4	1	spall/delamination, wearing, and exposed rebar	Major repair
	Reinforced Concrete Pile Cap/Footing	4	2	Mitigate settlement or scour	Mitigate settlement or scour
220	Reinforced Concrete Pile Cap/Footing	4	3	Replace unit	Replace unit
220 220		2	1	Spot blast	Spot blast
	Steel Pile			Spot blast and major repair of corrosion, cracks,	1
220 225			2		Spot blast and minor repair
220 225 225	Steel Pile	2	2	and connectors Spot blast and minor repair of corrosion, cracks,	Spot blast and minor repair
220 225			2	and connectors	Spot blast and minor repair Spot blast and minor repair

Table 3.10. Complete list of element actions (Cont'd)

lement key	New element name	key	key	New action long label	New action short labe
225	Steel Pile	3	3	Repair distortion	Repair distortion
225	Steel Pile	3	4	Mitigate settlement or scour	Mitigate settlement or scour
				Spot blast and major repair of corrosion, cracks,	
225	Steel Pile	4	1	and connectors	Spot blast and major repair
225	Steel Pile	4	2	Repair distortion	Repair distortion
225	Steel Pile	4	3	Mitigate settlement or scour	Mitigate settlement or scour
225	Steel Pile	4	4	Replace unit	Replace unit
				Minor repair: clean stains, and repair	
226	Prestressed Concrete Pile	2	2	spalled/delamination	Minor repair
				Major repair: clean stains, repair	
				spalled/delamination, and exposed	
226	Prestressed Concrete Pile	3	1	rebar/prestressing strands	Major repair
226	Prestressed Concrete Pile	3	2	Mitigate settlement or scour	Mitigate settlement or scour
				Major repair: clean stains, repair	
				spalled/delamination, exposed rebar/prestressing	
226	Prestressed Concrete Pile	4	1	strands	Major repair
226	Prestressed Concrete Pile	4	2	Mitigate settlement or scour	Mitigate settlement or scour
226	Prestressed Concrete Pile	4	3	Replace unit	Replace unit
				Minor repair: clean stains, repair cracks,	
227	Reinforced Concrete Pile	2	2	spall/delamination, and wearing	Minor repair
				Major repair: clean stains, repair cracks,	
227	Reinforced Concrete Pile	3	1	spall/delamination, wearing, and exposed rebar	Major repair
227	Reinforced Concrete Pile	3	2	Mitigate settlement or scour	Mitigate settlement or scour
				Major repair: clean stains, repair cracks,	
227	Reinforced Concrete Pile	4	1	spall/delamination, wearing, and exposed rebar	Major repair
227	Reinforced Concrete Pile	4	2	Mitigate settlement or scour	Mitigate settlement or scour
227	Reinforced Concrete Pile	4	3	Replace unit	Replace unit
				Minor repair of connectors, decay, checks/shakes,	
228	Timber Pile	2	1	cracks, splits/delamination, and abrasion	Minor repair
				Major repair of connectors, decay, checks/shakes,	
228	Timber Pile	3	1	cracks, splits/delamination, and abrasion	Major repair
228	Timber Pile	3	2	Mitigate settlement or scour	Mitigate settlement or scour
				Major repair of connectors, decay, checks/shakes,	
228	Timber Pile	4	1	cracks, splits/delamination, and abrasion	Major repair
228	Timber Pile	4	2	Mitigate settlement or scour	Mitigate settlement or scour
228	Timber Pile	4	3	Replace unit	Replace unit
229	Other Material Pile	2	1	Spot blast	Spot blast
				Spot blast and minor repair of corrosion,	-
229	Other Material Pile	2	2	connectors, spalled/delamination, and cracks	Spot blast and minor repair
				Spot blast and major repair of corrosion,	
				connectors, spalled/delamination, cracks, and	
229	Other Material Pile	3	1	exposed rebar	Spot blast and major repair
229	Other Material Pile	3	2	Repair distortion	Repair distortion
229	Other Material Pile	3	3	Mitigate settlement or scour	Mitigate settlement or scour
				Spot blast and major repair of corrosion,	
				connectors, spalled/delamination, cracks, and	
229	Other Material Pile	4	1	exposed rebar	Spot blast and major repair
229	Other Material Pile	4	2	Repair distortion	Repair distortion
229	Other Material Pile	4	3	Mitigate settlement or scour	Mitigate settlement or scour
229	Other Material Pile	4		Replace unit	Replace unit
231	Steel Pier Cap	1 7			the second se
	a contract of the state	2	4	Spot plast	Spot blast
201		2	4	Spot blast Spot blast and minor repair of corrosion, cracks	Spot blast
	Steel Pier Cap		1	Spot blast and minor repair of corrosion, cracks,	
231	Steel Pier Cap	2		Spot blast and minor repair of corrosion, cracks, and connectors	Spot blast Spot blast and minor repair
231		2	1	Spot blast and minor repair of corrosion, cracks, and connectors Spot blast and minor repair of corrosion, cracks,	Spot blast and minor repair
	Steel Pier Cap Steel Pier Cap		1	Spot blast and minor repair of corrosion, cracks, and connectors Spot blast and minor repair of corrosion, cracks, and connectors	
231 231	Steel Pier Cap	2	1 2 1	Spot blast and minor repair of corrosion, cracks, and connectors Spot blast and minor repair of corrosion, cracks, and connectors Spot blast and major repair of corrosion, cracks,	Spot blast and minor repair Spot blast and minor repair
231 231 231	Steel Pier Cap Steel Pier Cap	2 3 3	1 2 1 2	Spot blast and minor repair of corrosion, cracks, and connectors Spot blast and minor repair of corrosion, cracks, and connectors Spot blast and major repair of corrosion, cracks, and connectors	Spot blast and minor repair Spot blast and minor repair Spot blast and major repair
231 231	Steel Pier Cap	2	1 2 1	Spot blast and minor repair of corrosion, cracks, and connectors Spot blast and minor repair of corrosion, cracks, and connectors Spot blast and major repair of corrosion, cracks, and connectors Repair distortion	Spot blast and minor repair Spot blast and minor repair
231 231 231 231 231	Steel Pier Cap Steel Pier Cap Steel Pier Cap	2 3 3 3	1 2 1 2 3	Spot blast and minor repair of corrosion, cracks, and connectors Spot blast and minor repair of corrosion, cracks, and connectors Spot blast and major repair of corrosion, cracks, and connectors Repair distortion Spot blast and major repair of corrosion, cracks,	Spot blast and minor repair Spot blast and minor repair Spot blast and major repair Repair distortion
231 231 231 231 231 231	Steel Pier Cap Steel Pier Cap Steel Pier Cap Steel Pier Cap	2 3 3 3 4	1 2 1 2 3 1	Spot blast and minor repair of corrosion, cracks, and connectors Spot blast and minor repair of corrosion, cracks, and connectors Spot blast and major repair of corrosion, cracks, and connectors Repair distortion Spot blast and major repair of corrosion, cracks, connectors, and distortion	Spot blast and minor repair Spot blast and minor repair Spot blast and major repair Repair distortion Spot blast and major repair
231 231 231 231 231 231 231	Steel Pier Cap Steel Pier Cap Steel Pier Cap Steel Pier Cap Steel Pier Cap	2 3 3 3 4 4	1 2 1 2 3 1 2	Spot blast and minor repair of corrosion, cracks, and connectors Spot blast and minor repair of corrosion, cracks, and connectors Spot blast and major repair of corrosion, cracks, and connectors Repair distortion Spot blast and major repair of corrosion, cracks, connectors, and distortion Repair distortion	Spot blast and minor repair Spot blast and minor repair Spot blast and major repair Repair distortion Spot blast and major repair Repair distortion
231 231 231 231 231 231	Steel Pier Cap Steel Pier Cap Steel Pier Cap Steel Pier Cap	2 3 3 3 4	1 2 1 2 3 1	Spot blast and minor repair of corrosion, cracks, and connectors Spot blast and minor repair of corrosion, cracks, and connectors Spot blast and major repair of corrosion, cracks, and connectors Repair distortion Spot blast and major repair of corrosion, cracks, connectors, and distortion Repair distortion Repair distortion Repair distortion	Spot blast and minor repair Spot blast and minor repair Spot blast and major repair Repair distortion Spot blast and major repair
231 231 231 231 231 231 231 231 231	Steel Pier Cap Steel Pier Cap Steel Pier Cap Steel Pier Cap Steel Pier Cap Steel Pier Cap	2 3 3 4 4 4 4	1 2 1 2 3 1 2 3	Spot blast and minor repair of corrosion, cracks, and connectors Spot blast and minor repair of corrosion, cracks, and connectors Spot blast and major repair of corrosion, cracks, and connectors Repair distortion Spot blast and major repair of corrosion, cracks, connectors, and distortion Replair distortion Replace unit Minor repair: clean stains, repair cracks, and	Spot blast and minor repair Spot blast and minor repair Spot blast and major repair Repair distortion Spot blast and major repair Repair distortion Replace unit
231 231 231 231 231 231 231	Steel Pier Cap Steel Pier Cap Steel Pier Cap Steel Pier Cap Steel Pier Cap	2 3 3 3 4 4	1 2 1 2 3 1 2	Spot blast and minor repair of corrosion, cracks, and connectors Spot blast and minor repair of corrosion, cracks, and connectors Spot blast and major repair of corrosion, cracks, and connectors Repair distortion Spot blast and major repair of corrosion, cracks, connectors, and distortion Repair distortion Replace unit Minor repair: clean stains, repair cracks, and spall/delamination	Spot blast and minor repair Spot blast and minor repair Spot blast and major repair Repair distortion Spot blast and major repair Repair distortion
231 231 231 231 231 231 231 231 231	Steel Pier Cap Steel Pier Cap Steel Pier Cap Steel Pier Cap Steel Pier Cap Steel Pier Cap	2 3 3 4 4 4 4	1 2 1 2 3 1 2 3	Spot blast and minor repair of corrosion, cracks, and connectors Spot blast and minor repair of corrosion, cracks, and connectors Spot blast and major repair of corrosion, cracks, and connectors Repair distortion Spot blast and major repair of corrosion, cracks, connectors, and distortion Replace unit Minor repair: clean stains, repair cracks, and spall/delamination Major repair: clean stains, repair cracks,	Spot blast and minor repair Spot blast and minor repair Spot blast and major repair Repair distortion Spot blast and major repair Repair distortion Replace unit Minor repair
231 231 231 231 231 231 231 231 233	Steel Pier Cap Steel Pier Cap Steel Pier Cap Steel Pier Cap Steel Pier Cap Steel Pier Cap Prestressed Concrete Pier Cap	2 3 3 4 4 4 2	1 2 1 2 3 1 2 3 2 2	Spot blast and minor repair of corrosion, cracks, and connectors Spot blast and minor repair of corrosion, cracks, and connectors Spot blast and major repair of corrosion, cracks, and connectors Repair distortion Spot blast and major repair of corrosion, cracks, connectors, and distortion Repair distortion Replace unit Minor repair: clean stains, repair cracks, and spall/delamination, and exposed rebar/prestressing	Spot blast and minor repair Spot blast and minor repair Spot blast and major repair Repair distortion Spot blast and major repair Repair distortion Replace unit Minor repair
231 231 231 231 231 231 231 231 231	Steel Pier Cap Steel Pier Cap Steel Pier Cap Steel Pier Cap Steel Pier Cap Steel Pier Cap	2 3 3 4 4 4 4	1 2 1 2 3 1 2 3	Spot blast and minor repair of corrosion, cracks, and connectors Spot blast and minor repair of corrosion, cracks, and connectors Spot blast and major repair of corrosion, cracks, and connectors Repair distortion Spot blast and major repair of corrosion, cracks, connectors, and distortion Repair distortion Replace unit Minor repair: clean stains, repair cracks, and spall/delamination Major repair: clean stains, repair cracks, spall/delamination, and exposed rebar/prestressing strands	Spot blast and minor repair Spot blast and minor repair Spot blast and major repair Repair distortion Spot blast and major repair Repair distortion Replace unit Minor repair
231 231 231 231 231 231 231 231 233	Steel Pier Cap Steel Pier Cap Steel Pier Cap Steel Pier Cap Steel Pier Cap Steel Pier Cap Prestressed Concrete Pier Cap	2 3 3 4 4 4 2	1 2 1 2 3 1 2 3 2 2	Spot blast and minor repair of corrosion, cracks, and connectors Spot blast and minor repair of corrosion, cracks, and connectors Spot blast and major repair of corrosion, cracks, and connectors Repair distortion Spot blast and major repair of corrosion, cracks, connectors, and distortion Repair distortion Replace unit Minor repair: clean stains, repair cracks, and spall/delamination Major repair: clean stains, repair cracks, spall/delamination, and exposed rebar/prestressing strands Major repair: clean stains, repair cracks,	Spot blast and minor repair Spot blast and minor repair Spot blast and major repair Repair distortion Spot blast and major repair Repair distortion Replace unit Minor repair Major repair
231 231 231 231 231 231 231 233 233 233	Steel Pier Cap Steel Pier Cap Steel Pier Cap Steel Pier Cap Steel Pier Cap Steel Pier Cap Prestressed Concrete Pier Cap Prestressed Concrete Pier Cap	2 3 3 4 4 4 2 3	1 2 1 2 3 1 2 3 2 1	Spot blast and minor repair of corrosion, cracks, and connectors Spot blast and minor repair of corrosion, cracks, and connectors Spot blast and major repair of corrosion, cracks, and connectors Repair distortion Spot blast and major repair of corrosion, cracks, connectors, and distortion Replace unit Minor repair: clean stains, repair cracks, and spall/delamination Major repair: clean stains, repair cracks, spall/delamination, and exposed rebar/prestressing strands Major repair: clean stains, repair cracks, spall/delamination, and exposed rebar/prestressing	Spot blast and minor repair Spot blast and minor repair Spot blast and major repair Repair distortion Spot blast and major repair Repair distortion Replace unit Minor repair Major repair
231 231 231 231 231 231 231 233 233 233	Steel Pier Cap Steel Pier Cap Steel Pier Cap Steel Pier Cap Steel Pier Cap Steel Pier Cap Prestressed Concrete Pier Cap Prestressed Concrete Pier Cap Prestressed Concrete Pier Cap	2 3 3 4 4 4 2 3 3	1 2 1 2 3 1 2 3 2 1 1 1	Spot blast and minor repair of corrosion, cracks, and connectors Spot blast and minor repair of corrosion, cracks, and connectors Spot blast and major repair of corrosion, cracks, and connectors Repair distortion Spot blast and major repair of corrosion, cracks, connectors, and distortion Repair distortion Replace unit Minor repair: clean stains, repair cracks, and spall/delamination, and exposed rebar/prestressing strands Major repair: clean stains, repair cracks, spall/delamination, and exposed rebar/prestressing strands	Spot blast and minor repair Spot blast and minor repair Spot blast and major repair Repair distortion Spot blast and major repair Repair distortion Replace unit Minor repair Major repair Major repair
231 231 231 231 231 231 231 233 233 233	Steel Pier Cap Steel Pier Cap Steel Pier Cap Steel Pier Cap Steel Pier Cap Steel Pier Cap Prestressed Concrete Pier Cap Prestressed Concrete Pier Cap	2 3 3 4 4 4 2 3	1 2 1 2 3 1 2 3 2 1	Spot blast and minor repair of corrosion, cracks, and connectors Spot blast and minor repair of corrosion, cracks, and connectors Spot blast and major repair of corrosion, cracks, and connectors Repair distortion Spot blast and major repair of corrosion, cracks, connectors, and distortion Replace unit Minor repair: clean stains, repair cracks, and spall/delamination Major repair: clean stains, repair cracks, spall/delamination, and exposed rebar/prestressing strands Major repair: clean stains, repair cracks, spall/delamination, and exposed rebar/prestressing strands Replace unit	Spot blast and minor repair Spot blast and minor repair Spot blast and major repair Repair distortion Spot blast and major repair Repair distortion Replace unit Minor repair Major repair
231 231 231 231 231 231 231 233 233 233	Steel Pier Cap Steel Pier Cap Steel Pier Cap Steel Pier Cap Steel Pier Cap Steel Pier Cap Prestressed Concrete Pier Cap Prestressed Concrete Pier Cap Prestressed Concrete Pier Cap	2 3 3 4 4 4 2 3 3 4 4 4	1 2 1 2 3 1 2 2 1 1 2 1 2	Spot blast and minor repair of corrosion, cracks, and connectors Spot blast and minor repair of corrosion, cracks, and connectors Spot blast and major repair of corrosion, cracks, and connectors Repair distortion Spot blast and major repair of corrosion, cracks, connectors, and distortion Repair distortion Repair distortion Repair clean tains, repair cracks, and spall/delamination Major repair: clean stains, repair cracks, spall/delamination, and exposed rebar/prestressing strands Major repair: clean stains, repair cracks, spall/delamination, and exposed rebar/prestressing strands Major repair: clean stains, repair cracks, spall/delamination, and exposed rebar/prestressing strands	Spot blast and minor repair Spot blast and minor repair Spot blast and major repair Repair distortion Spot blast and major repair Repair distortion Replace unit Minor repair Major repair Major repair Replace unit
231 231 231 231 231 231 231 233 233 233	Steel Pier Cap Steel Pier Cap Steel Pier Cap Steel Pier Cap Steel Pier Cap Steel Pier Cap Prestressed Concrete Pier Cap Prestressed Concrete Pier Cap Prestressed Concrete Pier Cap	2 3 3 4 4 4 2 3 3	1 2 1 2 3 1 2 3 2 1 1 1	Spot blast and minor repair of corrosion, cracks, and connectors Spot blast and minor repair of corrosion, cracks, and connectors Spot blast and major repair of corrosion, cracks, and connectors Repair distortion Spot blast and major repair of corrosion, cracks, connectors, and distortion Replace unit Minor repair: clean stains, repair cracks, and spall/delamination Major repair: clean stains, repair cracks, spall/delamination, and exposed rebar/prestressing strands Major repair: clean stains, repair cracks, spall/delamination, and exposed rebar/prestressing strands Replace unit Minor repair: clean stains, repair cracks, spall/delamination, and exposed rebar/prestressing strands Replace unit Minor repair: clean stains, repair cracks, and spall/delamination	Spot blast and minor repair Spot blast and minor repair Spot blast and major repair Repair distortion Spot blast and major repair Repair distortion Replace unit Minor repair Major repair Major repair
231 231 231 231 231 231 233 233 233 233	Steel Pier Cap Steel Pier Cap Steel Pier Cap Steel Pier Cap Steel Pier Cap Steel Pier Cap Prestressed Concrete Pier Cap Prestressed Concrete Pier Cap Prestressed Concrete Pier Cap Prestressed Concrete Pier Cap Reinforced Concrete Pier Cap	2 3 3 4 4 4 2 3 3 4 4 4 2 2	1 2 1 2 3 1 2 3 2 1 1 2 2 1 2 2	Spot blast and minor repair of corrosion, cracks, and connectors Spot blast and minor repair of corrosion, cracks, and connectors Spot blast and major repair of corrosion, cracks, and connectors Repair distortion Spot blast and major repair of corrosion, cracks, connectors, and distortion Replace unit Minor repair: clean stains, repair cracks, and spall/delamination Major repair: clean stains, repair cracks, spall/delamination, and exposed rebar/prestressing strands Major repair: clean stains, repair cracks, spall/delamination, and exposed rebar/prestressing strands Replace unit Minor repair: clean stains, repair cracks, spall/delamination, and exposed rebar/prestressing strands Replace unit Minor repair: clean stains, repair cracks, and spall/delamination Major repair: clean stains, repair cracks, and spall/delamination Major repair: clean stains, repair cracks, and spall/delamination	Spot blast and minor repair Spot blast and minor repair Spot blast and major repair Repair distortion Spot blast and major repair Repair distortion Replace unit Minor repair Major repair Replace unit Major repair Replace unit Minor repair
231 231 231 231 231 231 231 233 233 233	Steel Pier Cap Steel Pier Cap Steel Pier Cap Steel Pier Cap Steel Pier Cap Steel Pier Cap Prestressed Concrete Pier Cap Prestressed Concrete Pier Cap Prestressed Concrete Pier Cap	2 3 3 4 4 4 2 3 3 4 4 4	1 2 1 2 3 1 2 2 1 1 2 1 2	Spot blast and minor repair of corrosion, cracks, and connectors Spot blast and minor repair of corrosion, cracks, and connectors Spot blast and major repair of corrosion, cracks, and connectors Repair distortion Spot blast and major repair of corrosion, cracks, connectors, and distortion Replace unit Minor repair: clean stains, repair cracks, and spall/delamination Major repair: clean stains, repair cracks, spall/delamination, and exposed rebar/prestressing strands Replace unit Minor repair: clean stains, repair cracks, spall/delamination, and exposed rebar/prestressing strands Replace unit Minor repair: clean stains, repair cracks, and spall/delamination, and exposed rebar/prestressing strands	Spot blast and minor repair Spot blast and minor repair Spot blast and major repair Repair distortion Spot blast and major repair Repair distortion Replace unit Minor repair Major repair Replace unit
231 231 231 231 231 231 233 233 233 233	Steel Pier Cap Steel Pier Cap Steel Pier Cap Steel Pier Cap Steel Pier Cap Steel Pier Cap Prestressed Concrete Pier Cap Prestressed Concrete Pier Cap Prestressed Concrete Pier Cap Reinforced Concrete Pier Cap Reinforced Concrete Pier Cap	2 3 3 4 4 4 2 3 3 4 4 2 3	1 2 1 2 3 1 2 3 2 1 1 2 2 1 2 2 1	Spot blast and minor repair of corrosion, cracks, and connectors Spot blast and minor repair of corrosion, cracks, and connectors Spot blast and major repair of corrosion, cracks, and connectors Repair distortion Spot blast and major repair of corrosion, cracks, connectors, and distortion Repair distortion Repair clast and major repair of corrosion, cracks, connectors, and distortion Repair clast and major repair cracks, and spall/delamination Major repair: clean stains, repair cracks, spall/delamination, and exposed rebar/prestressing strands Major repair: clean stains, repair cracks, spall/delamination, and exposed rebar/prestressing strands Major repair: clean stains, repair cracks, and spall/delamination Major repair: clean stains, repair cracks, spall/delamination, and exposed rebar Major repair: clean stains, repair cracks, major repair: clean stains, repair cracks,	Spot blast and minor repair Spot blast and minor repair Spot blast and minor repair Repair distortion Spot blast and major repair Repair distortion Replace unit Minor repair Major repair Replace unit Minor repair Major repair Major repair Major repair Major repair
231 231 231 231 231 231 233 233 233 233	Steel Pier Cap Steel Pier Cap Steel Pier Cap Steel Pier Cap Steel Pier Cap Steel Pier Cap Prestressed Concrete Pier Cap Prestressed Concrete Pier Cap Prestressed Concrete Pier Cap Reinforced Concrete Pier Cap Reinforced Concrete Pier Cap Reinforced Concrete Pier Cap	2 3 3 4 4 4 2 3 3 4 4 2 3 4 4 4 4 2 3 4	1 2 1 2 3 1 2 3 2 1 1 2 2 1 2 1 1 2 1	Spot blast and minor repair of corrosion, cracks, and connectors Spot blast and minor repair of corrosion, cracks, and connectors Spot blast and major repair of corrosion, cracks, and connectors Repair distortion Spot blast and major repair of corrosion, cracks, connectors, and distortion Replace unit Minor repair: clean stains, repair cracks, and spall/delamination Major repair: clean stains, repair cracks, spall/delamination, and exposed rebar/prestressing strands Replace unit Minor repair: clean stains, repair cracks, spall/delamination, and exposed rebar/prestressing strands Replace unit Minor repair: clean stains, repair cracks, spall/delamination, and exposed rebar/prestressing strands Replace unit Minor repair: clean stains, repair cracks, spall/delamination, and exposed rebar Major repair: clean stains, repair cracks, spall/delamination, and exposed rebar Major repair: clean stains, repair cracks, spall/delamination, and exposed rebar	Spot blast and minor repair Spot blast and minor repair Spot blast and major repair Repair distortion Spot blast and major repair Replace unit Minor repair Major repair Major repair Major repair Major repair Major repair Major repair Major repair
231 231 231 231 231 231 231 233 233	Steel Pier Cap Steel Pier Cap Steel Pier Cap Steel Pier Cap Steel Pier Cap Steel Pier Cap Prestressed Concrete Pier Cap Prestressed Concrete Pier Cap Prestressed Concrete Pier Cap Reinforced Concrete Pier Cap Reinforced Concrete Pier Cap	2 3 3 4 4 4 2 3 3 4 4 2 3	1 2 1 2 3 1 2 3 2 1 1 2 2 1 2 2 1	Spot blast and minor repair of corrosion, cracks, and connectors Spot blast and minor repair of corrosion, cracks, and connectors Spot blast and major repair of corrosion, cracks, and connectors Repair distortion Spot blast and major repair of corrosion, cracks, connectors, and distortion Repair distortion Repair clast and major repair of corrosion, cracks, connectors, and distortion Repair clast and major repair cracks, and spall/delamination Major repair: clean stains, repair cracks, spall/delamination, and exposed rebar/prestressing strands Major repair: clean stains, repair cracks, spall/delamination, and exposed rebar/prestressing strands Major repair: clean stains, repair cracks, and spall/delamination Major repair: clean stains, repair cracks, spall/delamination, and exposed rebar Major repair: clean stains, repair cracks, major repair: clean stains, repair cracks,	Spot blast and minor repair Spot blast and minor repair Spot blast and major repair Repair distortion Spot blast and major repair Repair distortion Replace unit Minor repair Major repair Replace unit Major repair Major repair Major repair Major repair Major repair

Table 3.10. Complete list of element actions (Cont'd)

New element key	New element name	key	New action key	New action long label	New action short labe
225	Timber Pier Cap	2	4	Major repair of connectors, decay, checks/shakes,	Major repair
235		3	1	cracks, splits/delaminationand abrasion Major repair of connectors, decay, checks/shakes,	
235	Timber Pier Cap	4	1	cracks, splits/delamination, and abrasion	Major repair
235	Timber Pier Cap	4	2	Replace unit	Replace unit
	Other Material Disc Con			Minor repair: clean stains, repair corrosion,	Miner consis
236	Other Material Pier Cap	2	1	connectors, spalled/delamination, and cracks Major repair: clean stains, repair corrosion,	Minor repair
				connectors, spalled/delamination, cracks, exposed	
236	Other Material Pier Cap	3	1	rebar, and distortion	Major repair
				Major repair: clean stains, repair corrosion,	
				connectors, spalled/delamination, cracks, exposed	
236	Other Material Pier Cap	4	1	rebar, and distortion	Major repair
236 240	Other Material Pier Cap Steel Culvert	4	2	Replace unit Spot blast	Replace unit Spot blast
240	Steel Cuivert	2	1	Spot blast and minor repair of corrosion, cracks,	opot blast
240	Steel Culvert	2	2	and connectors	Spot blast and minor repair
				Spot blast and minor repair of corrosion, cracks,	
240	Steel Culvert	3	1	and connectors	Spot blast and minor repair
240	Steel Culvert	3	2	Mitigate settlement or scour	Mitigate settlement or scour
				Spot blast and major repair of corrosion, cracks,	
240	Steel Culvert			connectors, settlement/scour and distortion;	Post blast and major reci-
240 240	Steel Culvert Steel Culvert	4	1	Mitigate settlement or scour Mitigate settlement or scour	Spot blast and major repair Mitigate settlement or scour
240	Steel Culvert Steel Culvert	4	3	Replace unit	Replace unit
240		4	J	Minor repair: clean stains, repair cracks,	. cepiago atin
241	Reinforced Concrete Culvert	2	2	spall/delamination, and wearing	Minor repair
		-		Major repair: clean stains, repair cracks,	
241	Reinforced Concrete Culvert	3	1	spall/delamination, wearing, and exposed rebar	Major repair
241	Reinforced Concrete Culvert	3	2	Mitigate settlement or scour	Mitigate settlement or scour
				Major repair: clean stains, repair cracks,	
244	Reinforced Concrete Culvert			spall/delamination, wearing, and exposed rebar; Mitigate settlement or secure	Major ropair
241	Reinforced Concrete Culvert	4	1	Mitigate settlement or scour Mitigate settlement or scour	Major repair Mitigate settlement or scour
241 241	Reinforced Concrete Culvert	4	2	Replace unit	Replace unit
241		4	3	Minor repair of connectors, decay, checks/shakes,	Replace unit
242	Timber Culvert	2	1	cracks, splits/delamination, and abrasion	Minor repair
				Major repair of connectors, decay, checks/shakes,	
242	Timber Culvert	3	1	cracks, splits/delamination, and abrasion	Major repair
242	Timber Culvert	3	2	Mitigate settlement or scour	Mitigate settlement or scour
				Major repair of connectors, decay, checks/shakes,	
				cracks, splits/delamination, and abrasion; Mitigate	
242	Timber Culvert	4	1	settlement or scour	Major repair
242 242	Timber Culvert Timber Culvert	4	2	Mitigate settlement or scour Replace unit	Mitigate settlement or scour Replace unit
242		4	3	Minor repair: clean stains, repair corrosion,	Replace unit
243	Other Culvert	2	2	connectors, spalled/delamination, and cracks	Minor repair
				Major repair: clean stains, repair corrosion,	
				connectors, spalled/delamination, cracks, and	
243	Other Culvert	3	1	exposed rebar	Major repair
243	Other Culvert	3	2	Mitigate settlement or scour	Mitigate settlement or scour
				Major repair; clean stains, repair corrosion,	
				connectors, spalled/delamination, cracks, and	
2/2	Other Culvert	4	4	exposed rebar; Repair distortion, and Mitigate settlement or scour	Major renair
243 243	Other Culvert	4	1 2	Mitigate settlement or scour	Major repair Mitigate settlement or scour
243	Other Culvert	4	3	Replace unit	Replace unit
			~	Minor repair: clean stains, repair cracks,	
244	Masonry Culvert	2	2	splits/spalls, and patch area	Minor repair
				Major repair: clean stains, repair cracks,	
244	Masonry Culvert	3	1	splits/spalls, patch area, and realign stone	Major repair
244	Masonry Culvert	3	2	Mitigate settlement or scour	Mitigate settlement or scour
				Major repair: clean stains, repair cracks,	
244	Masonry Culvert	4	4	splits/spalls, patch area, and realign stone; Mitigate settlement or scour	Major repair
244 244	Masonry Culvert	4	1 2	Replace unit	Replace unit
2.77	intering current	*	~	Minor repair: clean stains, and repair	
245	Prestressed Concrete Culvert	2	2	spalled/delamination	Minor repair
		_	_	Major repair: clean stains, repair	
				spalled/delamination, and exposed	
245	Prestressed Concrete Culvert	3	1	rebar/prestressing strands	Major repair
245	Prestressed Concrete Culvert	3	2	Mitigate settlement or scour	Mitigate settlement or scour
				Major repair: clean stains, repair	
				spalled/delamination, and exposed	
24F	Prostrossod Constate Culvert	4	4	rebar/prestressing strands; Mitigate settlement or scour	Major repair
245 245	Prestressed Concrete Culvert Prestressed Concrete Culvert	4	1	Scour Mitigate settlement or scour	Major repair Mitigate settlement or scour
245	Prestressed Concrete Culvert	4	3	Replace unit	Replace unit
		-		Minor repair – Remove debris, clean steel, repair	
	Strip Seal Expansion Joint	2	2	spalls, restore seal integrity	Minor repair

element key	New element name	New state key	New actior key	New action long label	New action short label
300	Strip Seal Expansion Joint	2	2	header and steel components, repair or replace seal	Major repair
		3	2	Major repair – Remove debris, correct damage to	
300	Strip Seal Expansion Joint	4	1	header and steel components, repair or replace	Major repair
300	Strip Seal Expansion Joint	4	2	Replace joint Minor repair – Remove debris, clean steel, repair	Replace joint
301	Pourable Joint Seal	2	2	spalls, restore seal integrity	Minor repair
501			-	Major repair – Remove debris, correct damage to	
301	Pourable Joint Seal	3	2	header and steel components, repair or replace	Major repair
				Major repair - Remove debris, correct damage to	
301	Pourable Joint Seal	4	1	header and steel components, repair or replace	Major repair
301	Pourable Joint Seal	4	2	Replace joint	Replace joint
	Commencian laint Cool			Minor repair – Remove debris, clean steel, repair	Minor and in
302	Compression Joint Seal	2	2	spalls, restore seal integrity Major repair – Remove debris, correct damage to	Minor repair
302	Compression Joint Seal	3	2	header and steel components, repair or replace	Major repair
002			-	Major repair – Remove debris, correct damage to	indjo: ropun
302	Compression Joint Seal	4	1	header and steel components, repair or replace	Major repair
302	Compression Joint Seal	4	2	Replace joint	Replace joint
				Minor repair – Remove debris, clean steel, repair	
303	Assembly Joint with Seal	2	2	spalls, restore seal integrity	Minor repair
				header and steel components, repair or replace	
303	Assembly Joint with Seal	3	2	seal	Major repair
				header and steel components, repair or replace	
303	Assembly Joint with Seal	4	1	seal	Major repair
303	Assembly Joint with Seal	4	2	Replace joint	Replace joint
	one Francis III	-	~	Minor repair – Remove debris, clean steel, and	
304	Open Expansion Joint	2	2	repair spalls	Minor repair
204	Open Expansion Joint	2	2	Major repair – Remove debris, clean steel, and	Major ropair
304	Open Expansion Joint	3	2	repair spalls Major repair – Remove debris, clean steel, and	Major repair
304	Open Expansion Joint	4	1	repair spalls	Major repair
304	Open Expansion Joint	4	2	Replace joint	Replace joint
304		4	2	Minor repair – Remove debris, clean steel, and	Replace joint
305	Assembly Joint without Seal	2	2	repair spalls	Minor repair
			_	Major repair - Remove debris, clean steel, and	
305	Assembly Joint without Seal	3	2	repair spalls	Major repair
				Major repair – Remove debris, clean steel, and	
305	Assembly Joint without Seal	4	1	repair spalls	Major repair
305	Assembly Joint without Seal	4	2	Replace joint	Replace joint
				Minor repair – Remove debris, clean steel, and	
306	Other Joint	2	2	repair spalls	Minor repair
200	Other laint	2	2	Major repair – Remove debris, clean steel, and	Major ropair
306	Other Joint	3	2	repair spalls Major repair – Remove debris, clean steel, and	Major repair
306	Other Joint	4	1	repair spalls	Major repair
306	Other Joint	4	2	Replace joint	Replace joint
			-	Minor repair: repair corrosion, connectors,	
				restriction, bulging/splitting/tearing, loss of bearing	
310	Elastomeric Bearing	2	2	and re-align	
			2	and re-align	Minor repair
			2	Major repair: repair corrosion, connectors,	Minor repair
				Major repair: repair corrosion, connnectors, restriction, bulging/splitting/tearing, loss of bearing	
310	Elastomeric Bearing	3	1	Major repair: repair corrosion, connnectors, restriction, bulging/splitting/tearing, loss of bearing and re-align	Minor repair Major repair
310	Elastomeric Bearing	3		Major repair: repair corrosion, connnectors, restriction, bulging/splitting/tearing, loss of bearing and re-align Major repair: repair corrosion, connnectors,	
	-		1	Major repair: repair corrosion, connnectors, restriction, bulging/splitting/tearing, loss of bearing and re-align Major repair: repair corrosion, connnectors, restriction, bulging/splitting/tearing, loss of bearing	Major repair
310	Elastomeric Bearing	4	1	Major repair: repair corrosion, connnectors, restriction, bulging/splitting/tearing, loss of bearing and re-align Major repair: repair corrosion, connnectors, restriction, bulging/splitting/tearing, loss of bearing and re-align	Major repair Major repair
	-		1	Major repair: repair corrosion, connnectors, restriction, bulging/splitting/tearing, loss of bearing and re-align Major repair: repair corrosion, connnectors, restriction, bulging/splitting/tearing, loss of bearing and re-align Replace unit	Major repair
310 310	Elastomeric Bearing Elastomeric Bearing	4	1 1 2	Major repair: repair corrosion, connnectors, restriction, bulging/splitting/tearing, loss of bearing and re-align Major repair: repair corrosion, connnectors, restriction, bulging/splitting/tearing, loss of bearing and re-align Replace unit Minor repair: repair corrosion, connnectors,	Major repair Major repair Replace unit
310	Elastomeric Bearing	4	1	Major repair: repair corrosion, connnectors, restriction, bulging/splitting/tearing, loss of bearing and re-align Major repair: repair corrosion, connnectors, restriction, bulging/splitting/tearing, loss of bearing and re-align Replace unit Minor repair: repair corrosion, connnectors, restriction, loss of bearing and re-align	Major repair Major repair
310 310 311	Elastomeric Bearing Elastomeric Bearing Movable Bearing (roller, sliding, etc.)	4 4 2	1 1 2 2	Major repair: repair corrosion, connnectors, restriction, bulging/splitting/tearing, loss of bearing and re-align Major repair: repair corrosion, connnectors, restriction, bulging/splitting/tearing, loss of bearing and re-align Replace unit Minor repair: repair corrosion, connnectors, restriction, loss of bearing and re-align Major repair: repair corrosion, connnectors,	Major repair Major repair Replace unit Minor repair
310 310	Elastomeric Bearing Elastomeric Bearing	4	1 1 2	Major repair: repair corrosion, connnectors, restriction, bulging/splitting/tearing, loss of bearing and re-align Major repair: repair corrosion, connnectors, restriction, bulging/splitting/tearing, loss of bearing and re-align Replace unit Minor repair: repair corrosion, connnectors, restriction, loss of bearing and re-align Major repair: repair corrosion, connnectors, restriction, loss of bearing and re-align	Major repair Major repair Replace unit
310 310 311 311 311	Elastomeric Bearing Elastomeric Bearing Movable Bearing (roller, sliding, etc.)	4 4 2 3	1 2 2 1	Major repair: repair corrosion, connnectors, restriction, bulging/splitting/tearing, loss of bearing and re-align Major repair: repair corrosion, connnectors, restriction, bulging/splitting/tearing, loss of bearing and re-align Replace unit Minor repair: repair corrosion, connnectors, restriction, loss of bearing and re-align Major repair: repair corrosion, connnectors,	Major repair Major repair Replace unit Minor repair
310 310 311	Elastomeric Bearing Elastomeric Bearing Movable Bearing (roller, sliding, etc.) Movable Bearing (roller, sliding, etc.)	4 4 2	1 1 2 2	Major repair: repair corrosion, connnectors, restriction, bulging/splitting/tearing, loss of bearing and re-align Major repair: repair corrosion, connnectors, restriction, bulging/splitting/tearing, loss of bearing and re-align Replace unit Minor repair: repair corrosion, connnectors, restriction, loss of bearing and re-align Major repair: repair corrosion, connnectors, restriction, loss of bearing and re-align Major repair: repair corrosion, connnectors,	Major repair Major repair Replace unit Minor repair Major repair
310 310 311 311 311	Elastomeric Bearing Elastomeric Bearing Movable Bearing (roller, sliding, etc.) Movable Bearing (roller, sliding, etc.) Movable Bearing (roller, sliding, etc.)	4 4 2 3 4	1 2 2 1 1	Major repair: repair corrosion, connnectors, restriction, bulging/splitting/tearing, loss of bearing and re-align Major repair: repair corrosion, connnectors, restriction, bulging/splitting/tearing, loss of bearing and re-align Replace unit Minor repair: repair corrosion, connnectors, restriction, loss of bearing and re-align Major repair: repair corrosion, connnectors, restriction, loss of bearing and re-align Major repair: repair corrosion, connnectors, restriction, loss of bearing and re-align Major repair: repair corrosion, connnectors, restriction, loss of bearing and re-align	Major repair Major repair Replace unit Minor repair Major repair Major repair
310 310 311 311 311	Elastomeric Bearing Elastomeric Bearing Movable Bearing (roller, sliding, etc.) Movable Bearing (roller, sliding, etc.) Movable Bearing (roller, sliding, etc.)	4 4 2 3 4	1 2 2 1 1	Major repair: repair corrosion, connnectors, restriction, bulging/splitting/tearing, loss of bearing and re-align Major repair: repair corrosion, connnectors, restriction, bulging/splitting/tearing, loss of bearing and re-align Replace unit Minor repair: repair corrosion, connnectors, restriction, loss of bearing and re-align Major repair: repair corrosion, connnectors, restriction, loss of bearing and re-align Major repair: repair corrosion, connnectors, restriction, loss of bearing and re-align Replace unit Minor repair: repair corrosion, connnectors, restriction, loss of bearing and re-align Replace unit Minor repair: repair corrosion, connnectors, restriction, loss of bearing and re-align	Major repair Major repair Replace unit Minor repair Major repair Major repair
310 310 311 311 311 311 311	Elastomeric Bearing Elastomeric Bearing Movable Bearing (roller, sliding, etc.) Movable Bearing (roller, sliding, etc.) Movable Bearing (roller, sliding, etc.)	4 4 2 3 4 4 2	1 2 2 1 1 2	Major repair: repair corrosion, connnectors, restriction, bulging/splitting/tearing, loss of bearing and re-align Major repair: repair corrosion, connnectors, restriction, bulging/splitting/tearing, loss of bearing and re-align Replace unit Minor repair: repair corrosion, connnectors, restriction, loss of bearing and re-align Major repair: repair corrosion, connnectors, restriction, loss of bearing and re-align Major repair: repair corrosion, connnectors, restriction, loss of bearing and re-align Major repair: repair corrosion, connnectors, restriction, loss of bearing and re-align Major repair: repair corrosion, connnectors, restriction, loss of bearing and re-align Major repair: repair corrosion, connnectors,	Major repair Major repair Replace unit Minor repair Major repair Major repair Replace unit
310 310 311 311 311 311 311	Elastomeric Bearing Elastomeric Bearing Movable Bearing (roller, sliding, etc.) Movable Bearing (roller, sliding, etc.) Movable Bearing (roller, sliding, etc.)	4 4 2 3 4 4	1 2 2 1 1 2	Major repair: repair corrosion, connnectors, restriction, bulging/splitting/tearing, loss of bearing and re-align Major repair: repair corrosion, connnectors, restriction, bulging/splitting/tearing, loss of bearing and re-align Replace unit Minor repair: repair corrosion, connnectors, restriction, loss of bearing and re-align Major repair: repair corrosion, connnectors, restriction, loss of bearing and re-align Major repair: repair corrosion, connnectors, restriction, loss of bearing and re-align Replace unit Minor repair: repair corrosion, connnectors, restriction, loss of bearing and re-align Replace unit Minor repair: repair corrosion, connnectors, restriction, loss of bearing and re-align Major repair: repair corrosion, connnectors, restriction, loss of bearing and re-align	Major repair Major repair Replace unit Minor repair Major repair Major repair Replace unit
310 310 311 311 311 311 312 312 312	Elastomeric Bearing Elastomeric Bearing Movable Bearing (roller, sliding, etc.) Movable Bearing (roller, sliding, etc.) Movable Bearing (roller, sliding, etc.) Movable Bearing (roller, sliding, etc.) Enclosed/Concealed Bearing Enclosed/Concealed Bearing	4 4 2 3 4 4 2 3	1 2 2 1 1 2 2 2 2 2 1	Major repair: repair corrosion, connnectors, restriction, bulging/splitting/tearing, loss of bearing and re-align Major repair: repair corrosion, connnectors, restriction, bulging/splitting/tearing, loss of bearing and re-align Replace unit Minor repair: repair corrosion, connnectors, restriction, loss of bearing and re-align Major repair: repair corrosion, connnectors, restriction, loss of bearing and re-align Major repair: repair corrosion, connnectors, restriction, loss of bearing and re-align Major repair: repair corrosion, connnectors, restriction, loss of bearing and re-align Replace unit Minor repair: repair corrosion, connnectors, restriction, loss of bearing and re-align Major repair: repair corrosion, connnectors, restriction, loss of bearing and re-align Major repair: repair corrosion, connnectors,	Major repair Major repair Replace unit Minor repair Major repair Major repair Replace unit Minor repair Major repair
310 310 311 311 311 311 311 312 312 312 312	Elastomeric Bearing Elastomeric Bearing Movable Bearing (roller, sliding, etc.) Movable Bearing (roller, sliding, etc.) Movable Bearing (roller, sliding, etc.) Movable Bearing (roller, sliding, etc.) Enclosed/Concealed Bearing Enclosed/Concealed Bearing Enclosed/Concealed Bearing	4 4 2 3 4 4 2 3 3 4	1 2 2 1 1 2 2 1 2 2 1 1 1	Major repair: repair corrosion, connnectors, restriction, bulging/splitting/tearing, loss of bearing and re-align Major repair: repair corrosion, connnectors, restriction, bulging/splitting/tearing, loss of bearing and re-align Replace unit Minor repair: repair corrosion, connnectors, restriction, loss of bearing and re-align Major repair: repair corrosion, connnectors, restriction, loss of bearing and re-align Major repair: repair corrosion, connnectors, restriction, loss of bearing and re-align Replace unit Minor repair: repair corrosion, connnectors, restriction, loss of bearing and re-align Replace unit Minor repair: repair corrosion, connnectors, restriction, loss of bearing and re-align Major repair: repair corrosion, connnectors, restriction, loss of bearing and re-align Major repair: repair corrosion, connnectors, restriction, loss of bearing and re-align Major repair: repair corrosion, connnectors, restriction, loss of bearing and re-align	Major repair Major repair Replace unit Minor repair Major repair Replace unit Minor repair Major repair Major repair Major repair
310 310 311 311 311 311 312 312 312	Elastomeric Bearing Elastomeric Bearing Movable Bearing (roller, sliding, etc.) Movable Bearing (roller, sliding, etc.) Movable Bearing (roller, sliding, etc.) Movable Bearing (roller, sliding, etc.) Enclosed/Concealed Bearing Enclosed/Concealed Bearing	4 4 2 3 4 4 2 3	1 2 2 1 1 2 2 2 2 2 1	Major repair: repair corrosion, connnectors, restriction, bulging/splitting/tearing, loss of bearing and re-align Major repair: repair corrosion, connnectors, restriction, bulging/splitting/tearing, loss of bearing and re-align Replace unit Minor repair: repair corrosion, connnectors, restriction, loss of bearing and re-align Major repair: repair corrosion, connnectors, restriction, loss of bearing and re-align Major repair: repair corrosion, connnectors, restriction, loss of bearing and re-align Replace unit Minor repair: repair corrosion, connnectors, restriction, loss of bearing and re-align Major repair: repair corrosion, connnectors, restriction, loss of bearing and re-align Major repair: repair corrosion, connnectors, restriction, loss of bearing and re-align Major repair: repair corrosion, connnectors, restriction, loss of bearing and re-align Major repair: repair corrosion, connnectors, restriction, loss of bearing and re-align Rejace unit	Major repair Major repair Replace unit Minor repair Major repair Major repair Replace unit Minor repair Major repair
310 310 311 311 311 311 312 312 312 312 312	Elastomeric Bearing Elastomeric Bearing Movable Bearing (roller, sliding, etc.) Movable Bearing (roller, sliding, etc.) Movable Bearing (roller, sliding, etc.) Movable Bearing (roller, sliding, etc.) Enclosed/Concealed Bearing Enclosed/Concealed Bearing Enclosed/Concealed Bearing Enclosed/Concealed Bearing	4 4 2 3 4 4 2 3 4 4 4 4 4 4 4 4 4 4 4 4 4	1 2 2 1 1 2 2 2 1 2 2 1 1 2	Major repair: repair corrosion, connnectors, restriction, bulging/splitting/tearing, loss of bearing and re-align Major repair: repair corrosion, connnectors, restriction, bulging/splitting/tearing, loss of bearing and re-align Replace unit Minor repair: repair corrosion, connnectors, restriction, loss of bearing and re-align Major repair: repair corrosion, connnectors, restriction, loss of bearing and re-align Major repair: repair corrosion, connnectors, restriction, loss of bearing and re-align Replace unit Minor repair: repair corrosion, connnectors, restriction, loss of bearing and re-align Replace unit Major repair: repair corrosion, connnectors, restriction, loss of bearing and re-align Major repair: repair corrosion, connnectors, restriction, loss of bearing and re-align Major repair: repair corrosion, connnectors, restriction, loss of bearing and re-align Major repair: repair corrosion, connnectors, restriction, loss of bearing and re-align Major repair: repair corrosion, connnectors, restriction, loss of bearing and re-align Major repair: repair corrosion, connnectors, restriction, loss of bearing and re-align Major repair: repair corrosion, connnectors, restriction, loss of bearing and re-align Major repair: repair corrosion, connnectors, restriction, loss of bearing and re-align	Major repair Major repair Replace unit Minor repair Major repair Major repair Major repair Major repair Major repair Major repair Replace unit
310 310 311 311 311 311 311 312 312 312 312	Elastomeric Bearing Elastomeric Bearing Movable Bearing (roller, sliding, etc.) Movable Bearing (roller, sliding, etc.) Movable Bearing (roller, sliding, etc.) Movable Bearing (roller, sliding, etc.) Enclosed/Concealed Bearing Enclosed/Concealed Bearing Enclosed/Concealed Bearing	4 4 2 3 4 4 2 3 3 4	1 2 2 1 1 2 2 1 2 2 1 1 1	Major repair: repair corrosion, connnectors, restriction, bulging/splitting/tearing, loss of bearing and re-align Major repair: repair corrosion, connnectors, restriction, bulging/splitting/tearing, loss of bearing and re-align Replace unit Minor repair: repair corrosion, connnectors, restriction, loss of bearing and re-align Major repair: repair corrosion, connnectors, restriction, loss of bearing and re-align Major repair: repair corrosion, connnectors, restriction, loss of bearing and re-align Major repair: repair corrosion, connnectors, restriction, loss of bearing and re-align Replace unit Minor repair: repair corrosion, connnectors, restriction, loss of bearing and re-align Major repair: repair corrosion, connnectors, restriction, loss of bearing and re-align Major repair: repair corrosion, connnectors, restriction, loss of bearing and re-align Major repair: repair corrosion, connnectors, restriction, loss of bearing and re-align Replace unit Minor repair: repair corrosion, connnectors, restriction, loss of bearing and re-align Replace unit Minor repair: repair corrosion, connnectors, restriction, loss of bearing and re-align Replace unit Minor repair: repair corrosion, connnectors, restriction, loss of bearing and re-align Replace unit	Major repair Major repair Replace unit Minor repair Major repair Replace unit Minor repair Major repair Major repair Major repair
310 310 311 311 311 311 312 312 312 312 312 313	Elastomeric Bearing Elastomeric Bearing Movable Bearing (roller, sliding, etc.) Movable Bearing (roller, sliding, etc.) Movable Bearing (roller, sliding, etc.) Movable Bearing (roller, sliding, etc.) Enclosed/Concealed Bearing Enclosed/Concealed Bearing Enclosed/Concealed Bearing Enclosed/Concealed Bearing Enclosed/Concealed Bearing Enclosed/Concealed Bearing Enclosed/Concealed Bearing Enclosed/Concealed Bearing	4 4 2 3 4 4 2 3 3 4 4 4 2 2 3	1 2 2 1 1 2 2 1 2 2 1 1 2 2 2 2 2	Major repair: repair corrosion, connnectors, restriction, bulging/splitting/tearing, loss of bearing and re-align Major repair: repair corrosion, connnectors, restriction, bulging/splitting/tearing, loss of bearing and re-align Replace unit Minor repair: repair corrosion, connnectors, restriction, loss of bearing and re-align Major repair: repair corrosion, connnectors, restriction, loss of bearing and re-align Major repair: repair corrosion, connnectors, restriction, loss of bearing and re-align Replace unit Minor repair: repair corrosion, connnectors, restriction, loss of bearing and re-align Replace unit Minor repair: repair corrosion, connnectors, restriction, loss of bearing and re-align Major repair: repair corrosion, connnectors, restriction, loss of bearing and re-align Major repair: repair corrosion, connnectors, restriction, loss of bearing and re-align Replace unit Minor repair: repair corrosion, connnectors, restriction, loss of bearing and re-align Replace unit Minor repair: repair corrosion, connnectors, restriction, loss of bearing and re-align Replace unit Minor repair: repair corrosion, connnectors, restriction, loss of bearing and re-align Major repair: repair corrosion, connnectors, restriction, loss of bearing and re-align Major repair: repair corrosion, connnectors,	Major repair Major repair Replace unit Minor repair Major repair Replace unit Minor repair Major repair Major repair Major repair Replace unit Minor repair Replace unit
310 310 311 311 311 311 312 312 312 312 312	Elastomeric Bearing Elastomeric Bearing Movable Bearing (roller, sliding, etc.) Movable Bearing (roller, sliding, etc.) Movable Bearing (roller, sliding, etc.) Movable Bearing (roller, sliding, etc.) Enclosed/Concealed Bearing Enclosed/Concealed Bearing Enclosed/Concealed Bearing Enclosed/Concealed Bearing	4 4 2 3 4 4 2 3 4 4 4 4 4 4 4 4 4 4 4 4 4	1 2 2 1 1 2 2 2 1 2 2 1 1 2	Major repair: repair corrosion, connnectors, restriction, bulging/splitting/tearing, loss of bearing and re-align Major repair: repair corrosion, connnectors, restriction, bulging/splitting/tearing, loss of bearing and re-align Replace unit Minor repair: repair corrosion, connnectors, restriction, loss of bearing and re-align Major repair: repair corrosion, connnectors, restriction, loss of bearing and re-align Major repair: repair corrosion, connnectors, restriction, loss of bearing and re-align Replace unit Minor repair: repair corrosion, connnectors, restriction, loss of bearing and re-align Major repair: repair corrosion, connnectors, restriction, loss of bearing and re-align Major repair: repair corrosion, connnectors, restriction, loss of bearing and re-align Major repair: repair corrosion, connnectors, restriction, loss of bearing and re-align Replace unit Minor repair: repair corrosion, connnectors, restriction, loss of bearing and re-align Replace unit Minor repair: repair corrosion, connnectors, restriction, loss of bearing and re-align Replace unit Major repair: repair corrosion, connnectors, restriction, loss of bearing and re-align Major repair: repair corrosion, connnectors, restriction, loss of bearing and re-align Major repair: repair corrosion, connnectors, restriction, loss of bearing and re-align	Major repair Major repair Replace unit Minor repair Major repair Major repair Major repair Major repair Major repair Major repair Replace unit
310 310 311 311 311 311 312 312 312 312 312 313	Elastomeric Bearing Elastomeric Bearing Movable Bearing (roller, sliding, etc.) Movable Bearing (roller, sliding, etc.) Movable Bearing (roller, sliding, etc.) Movable Bearing (roller, sliding, etc.) Enclosed/Concealed Bearing Enclosed/Concealed Bearing Enclosed/Concealed Bearing Enclosed/Concealed Bearing Enclosed/Concealed Bearing Enclosed/Concealed Bearing Enclosed/Concealed Bearing Enclosed/Concealed Bearing	4 4 2 3 4 4 2 3 3 4 4 4 2 2 3	1 2 2 1 1 2 2 1 2 2 1 1 2 2 2 2 2	Major repair: repair corrosion, connnectors, restriction, bulging/splitting/tearing, loss of bearing and re-align Major repair: repair corrosion, connnectors, restriction, bulging/splitting/tearing, loss of bearing and re-align Replace unit Minor repair: repair corrosion, connnectors, restriction, loss of bearing and re-align Major repair: repair corrosion, connnectors, restriction, loss of bearing and re-align Major repair: repair corrosion, connnectors, restriction, loss of bearing and re-align Replace unit Minor repair: repair corrosion, connnectors, restriction, loss of bearing and re-align Replace unit Minor repair: repair corrosion, connnectors, restriction, loss of bearing and re-align Major repair: repair corrosion, connnectors, restriction, loss of bearing and re-align Major repair: repair corrosion, connnectors, restriction, loss of bearing and re-align Replace unit Minor repair: repair corrosion, connnectors, restriction, loss of bearing and re-align Replace unit Minor repair: repair corrosion, connnectors, restriction, loss of bearing and re-align Replace unit Minor repair: repair corrosion, connnectors, restriction, loss of bearing and re-align Major repair: repair corrosion, connnectors, restriction, loss of bearing and re-align Major repair: repair corrosion, connnectors,	Major repair Major repair Replace unit Minor repair Major repair Replace unit Minor repair Major repair Major repair Major repair Replace unit Minor repair Replace unit

Table 3.10. Complete list of element actions (Cont'd)

New lement key	New element name		New action		New action short label
етненткеу		key	key	New action long label Minor repair: repair corrosion, connectors,	INEW ACTION SHORE ADDED
				restriction, bulging/splitting/tearing, loss of bearing	
314	Pot Bearing	2	2	and re-align	Minor repair
			_	Major repair: repair corrosion, connnectors,	
				restriction, bulging/splitting/tearing, loss of bearing	
314	Pot Bearing	3	1	and re-align	Major repair
				Major repair: repair corrosion, connnectors,	
				restriction, bulging/splitting/tearing, loss of bearing	
314	Pot Bearing	4	1	and re-align	Major repair
314	Pot Bearing	4	2	Replace unit	Replace unit
				Minor repair: repair corrosion, connectors,	
315	Disk Bearing	2	2	restriction, loss of bearing and re-align	Minor repair
245	Disk Rearing	2		Major repair: repair corrosion, connectors,	Major ropair
315	Disk Bearing	3	1	restriction, loss of bearing and re-align Major repair: repair corrosion, connectors,	Major repair
315	Disk Bearing	4	1	restriction, loss of bearing and re-align	Major repair
315	Disk Bearing	4	2	Replace unit	Replace unit
515	Disk Dearing		2	Minor repair: repair corrosion, connectors,	Replace unit
316	Other Bearing	2	2	restriction, loss of bearing and re-align	Minor repair
010			-	Major repair: repair corrosion, connectors,	inition reput
316	Other Bearing	3	1	restriction, loss of bearing and re-align	Major repair
	-			Major repair: repair corrosion, connectors,	
316	Other Bearing	4	1	restriction, loss of bearing and re-align	Major repair
316	Other Bearing	4	2	Replace unit	Replace unit
	-			Minor repair: repair spalled/delamination, and	-
320	Prestressed Concrete Approach Slab	2	1	cracks	Minor repair
				Major repair: repair spalled/delamination, cracks,	
320	Prestressed Concrete Approach Slab	3	1	and exposed rebar/prestressing strands	Major repair
320	Prestressed Concrete Approach Slab	3	2	Mudjacking	Mudjacking
				Major repair: repair spalled/delamination, cracks,	
320	Prestressed Concrete Approach Slab	4	1	exposed rebar/prestressing strands, and	Major repair and mudjacking
320	Prestressed Concrete Approach Slab	4	2	Mudjacking	Mudjacking
320	Prestressed Concrete Approach Slab	4	3	Replace unit	Replace unit
321	Reinforced Concrete Approach Slab	2	1	Minor repair: repair spalled/delamination, and	Minor repair
				Major repair: repair spalled/delamination, cracks,	
321	Reinforced Concrete Approach Slab	3	1	and exposed rebar	Major repair
321	Reinforced Concrete Approach Slab	3	2	Mudjacking	Mudjacking
	Deinferred Constants Assessed Olah			Major repair: repair spalled/delamination, cracks,	Maine and in and another bins
321	Reinforced Concrete Approach Slab	4	1	exposed rebar, and mudjacking	Major repair and mudjacking
321	Reinforced Concrete Approach Slab	4	2	Mudjacking	Mudjacking
321	Reinforced Concrete Approach Slab	4	3	Replace unit	Replace unit
330	Metal Bridge Railing	2	1	Spot blast	Spot blast
220	Motol Bridge Bailing	2	2	Spot blast and minor repair of corrosion, cracks,	Spot bloct and minor ropair
330	Metal Bridge Railing	2	2	and connectors Spot blast and minor repair of corrosion, cracks,	Spot blast and minor repair
330	Metal Bridge Railing	3	1	and connectors	Spot blast and minor repair
330	motar bridge rtailing			Spot blast and major repair of corrosion, cracks,	opor plast and minor repair
330	Metal Bridge Railing	3	2	connectors, and distortion	Spot blast and major repair
330	motar bridge rtailing			Spot blast and major repair of corrosion, cracks,	opor biast and major repail
330	Metal Bridge Railing	4	1	connectors, and distortion	Spot blast and major repair
330	Metal Bridge Railing	4	2	Replace railing	Replace railing
550	metar bridge realing		~	Minor repair: clean stains, repair cracks, and	copiace raining
331	Reinforced Concrete Bridge Railing	2	2	spall/delamination	Minor repair
331	Training Consists Druge Hailing		2	Major repair: clean stains, repair cracks,	initial repair
331	Reinforced Concrete Bridge Railing	3	1	spall/delamination, and exposed rebar	Major repair
331	Training Consists Druge Hailing	3	· ·	Major repair: clean stains, repair cracks,	major ropan
331	Reinforced Concrete Bridge Railing	4	1	spall/delamination, and exposed rebar	Major repair
331	Reinforced Concrete Bridge Railing	4	2	Replace railing	Replace railing
332	Timber Bridge Railing	1	2	Miscellaneous Maintenance	Miscellaneous Maintenance
002		· ·	£	Minor repair of connectors, decay, checks/shakes,	
332	Timber Bridge Railing	2	2	cracks, splits/delamination and abrasion	Minor repair
	· · · · · · · · · · · · · · · · · · ·			Major repair of connectors, decay, checks/shakes,	
332	Timber Bridge Railing	3	1	cracks, splits/delamination and abrasion	Major repair
				Major repair of connectors, decay, checks/shakes,	
332	Timber Bridge Railing	4	1	cracks, splits/delamination and abrasion	Major repair
332	Timber Bridge Railing	4	2	Replace unit	Replace unit
333	Other Bridge Railing	1	2	Miscellaneous Maintenance	Miscellaneous Maintenance
				Minor repair: clean stains, repair corrosion,	
333	Other Bridge Railing	2	2	connectors, spalled/delamination, and cracks	Minor repair
				Major repair: clean stains, repair corrosion,	
				connectors, spalled/delamination, cracks and	
333	Other Bridge Railing	3	1	exposed rebar	Major repair
				Major repair: clean stains, repair corrosion,	
				connectors, spalled/delamination, cracks and	
333	Other Bridge Railing	4	1	exposed rebar	Major repair
333	Other Bridge Railing	4	2	Replace unit	Replace unit
				Minor repair: clean stains, repair cracks,	
	Masonry Bridge Railing	2	2	splits/spalls, and patch area	Minor repair
334				Major repair algon stains repair areals	
334	Masonry Bridge Railing	3	1	Major repair: clean stains, repair cracks, splits/spalls, patch area, distortion, and realign	Major repair

New element key	New element name		New action key	New action long label	New action short label
action Rey		key	кеу	Major repair: clean stains, repair cracks,	New action short iddel
334	Masonry Bridge Railing	4	1	splits/spalls, patch area, distortion, and realign	Major repair
334	Masonry Bridge Railing	4	2	Replace unit	Replace unit
	Navigational Light System (Movable bridge				
580	control system)	2	2	Minor repair for operation and paint	Minor repair
500	Navigational Light System (Movable bridge			Miner repair for exerction and point	Minerreneir
580	control system) Navigational Light System (Movable bridge	3	1	Minor repair for operation and paint	Minor repair
580	control system)	3	2	Major repair for operation and paint	Major repair
	Navigational Light System (Movable bridge	-			
580	control system)	4	1	Major repair for operation and paint	Major repair
	Navigational Light System (Movable bridge				
580	control system)	4	2	Replace unit	Replace unit
8097	PS Conc Slab (Hybrid)	1	2	Crack sealing	Crack sealing slab
8097	PS Conc Slab (Hybrid)	2	1	Minor repair: clean stains, crack sealing, and repair spalled/delamination	Minor repair slab
0097		2		Major repair: clean stains, crack sealing, repair	Minor repair siab
				spalled/delamination and exposed	
8097	PS Conc Slab (Hybrid)	3	1	rebar/prestressing strands	Major repair slab
				Major repair: clean stains, crack sealing, repair	
				spalled/delamination and exposed	
8097	PS Conc Slab (Hybrid)	4	1	rebar/prestressing strands	Major repair slab
8097	PS Conc Slab (Hybrid) Conc Deck on PC Pane	4	2	Replace slab Crack sealing	Replace slab Crack sealing deck
8098		1	2	Minor repair: clean stains, crack sealing, and repair	Grack searing deck
8098	Conc Deck on PC Pane	2	1	spalled/delamination	Minor repair deck
		-		Major repair: clean stains, crack sealing, repair	
8098	Conc Deck on PC Pane	3	1	spalled/delamination and exposed rebar	Major repair deck
				Major repair: clean stains, crack sealing, repair	
8098	Conc Deck on PC Pane	4	1	spalled/delamination and exposed rebar	Major repair deck
8098	Conc Deck on PC Pane	4	2	Replace deck	Replace deck
8099	PS Conc Slab (Sonovoid)	1	2	Crack sealing Minor repair: clean stains, crack sealing, and repair	Crack sealing slab
8099	PS Conc Slab (Sonovoid)	2	1	spalled/delamination	Minor repair slab
0000				Major repair: clean stains, crack sealing, repair	
				spalled/delamination and exposed	
8099	PS Conc Slab (Sonovoid)	3	1	rebar/prestressing strands	Major repair slab
				Major repair: clean stains, crack sealing, repair	
				spalled/delamination and exposed	
8099	PS Conc Slab (Sonovoid)	4	1	rebar/prestressing strands	Major repair slab
8099	PS Conc Slab (Sonovoid)	4	2	Replace slab Minor repair: clean stains, repair corrosion,	Replace slab
8199	External Post Tensioning Duct	2	2	connectors, spalled/delamination, and cracks	Minor repair
0100		-	~	Major repair: clean stains, repair corrosion,	
				connectors, spalled/delamination, cracks and	
8199	External Post Tensioning Duct	3	1	exposed rebar	Major repair
				Major repair: clean stains, repair corrosion,	
	Enternal Baset Tempionian Durat			connectors, spalled/delamination, cracks and	
8199 8199	External Post Tensioning Duct External Post Tensioning Duct	4	1 2	exposed rebar Replace unit	Major repair Replace unit
8199	External Post Tensioning Duct	4	2	Minor repair: clean, realign, and repair erosion,	Replace unit
8290	Channel	2	2	Thalweg movement, and degradation/aggradation	Minor repair
0200		-	-	Major repair: clean, realign, and repair erosion,	
8290	Channel	3	1	Thalweg movement, and degradation/aggradation	Major repair
				Major repair: clean, realign, and repair erosion,	
8290	Channel	4	1	Thalweg movement, and degradation/aggradation	Major repair
				Major repair/rehab: clean, realign, and repair	
8290	Channel	4	2	erosion, Thalweg movement, and degradation/aggradation	Major repair/rehab
0200			~	Minor repair: clean stains, repair cracks, and	
8298	Pile Jacket	2	2	spall/delamination	Minor repair
				Major repair: clean stains, repair cracks,	
8298	Pile Jacket	3	1	spall/delamination, and exposed rebar	Major repair
8298	Pile Jacket	3	2	Mitigate settlement or scour	Mitigate settlement or scour
0200	Rile Jacket	4	4	Major repair: clean stains, repair cracks, spall/delamination, and exposed repar	Major repair
8298 8298	Pile Jacket Pile Jacket	4	1	spall/delamination, and exposed rebar Mitigate settlement or scour	Major repair Mitigate settlement or scour
8298	Pile Jacket Pile Jacket	4	2	Replace unit	Replace unit
0230		4	3	Minor repair: clean stains, repair cracks, and	nopauo unit
8386	Fender/Dolphin System (Metal)	2	2	spall/delamination	Minor repair
		_	_	Major repair: clean stains, repair cracks,	
				spall/delamination, exposed rebar, and	
8386	Fender/Dolphin System (Metal)	3	1	settlement/scour	Major repair
8386	Fender/Dolphin System (Metal)	3	2	Mitigate settlement or scour	Mitigate settlement or scour
				Major repair: clean stains, repair cracks, spall/delamination, exposed rebar, and	
	Fender/Dolphin System (Motol)		4		Major repair
8386 8386	Fender/Dolphin System (Metal) Fender/Dolphin System (Metal)	4	1	settlement/scour Mitigate settlement or scour	Major repair Mitigate settlement or scour

New ement key	New element name	key	New action key	New action long label	New action short label
8387	Fender/Dolphin System (Prestressed Concrete)	2	2	Minor repair: clean stains, repair cracks, and spalled/delamination	Minor repair
		-	-	Major repair: clean stains, repair cracks,	
	Fender/Dolphin System (Prestressed			spalled/delamination, and exposed	
8387	Concrete)	3	1	rebar/prestressing strands	Major repair
8387	Fender/Dolphin System (Prestressed	3	2	Mitigate settlement or scour	Mitigate settlement or scour
				Major repair: clean stains, repair cracks,	
	Fender/Dolphin System (Prestressed			spalled/delamination, and exposed	
8387	Concrete)	4	1	rebar/prestressing strands	Major repair
8387	Fender/Dolphin System (Prestressed	4	2	Mitigate settlement or scour	Mitigate settlement or scour
8387	Fender/Dolphin System (Prestressed	4	3	Replace unit	Replace unit
8388	Fender/Dolphin System (Reinforced Concrete)	2	2	Minor repair: clean stains, and repair spalled/delamination	Minor repair
0300	rendenzoiphin oystem (rteiniorced ooncrete)	2	2	Major repair: clean stains, repair	Minor repair
				spalled/delamination, and exposed	
8388	Fender/Dolphin System (Reinforced Concrete)	3	1	rebar/prestressing strands	Major repair
8388	Fender/Dolphin System (Reinforced Concrete)	3	2	Mitigate settlement or scour	Mitigate settlement or scour
				Major repair: clean stains, repair	
				spalled/delamination, exposed rebar/prestressing	
8388	Fender/Dolphin System (Reinforced Concrete)	4	1	strands	Major repair
8388	Fender/Dolphin System (Reinforced Concrete)	4	2	Mitigate settlement or scour	Mitigate settlement or scour
8388	Fender/Dolphin System (Reinforced Concrete)	4	3	Replace unit	Replace unit
			-	Minor repair of connectors, decay, checks/shakes,	
8389	Fender/Dolphin System (Timber)	2	1	cracks, splits/delamination, and abrasion	Minor repair
0200	Eandar/Dalphin System (Timber)			Major repair of connectors, decay, checks/shakes,	Major ropair
8389	Fender/Dolphin System (Timber)	3	1	cracks, splits/delamination, and abrasion	Major repair Mitigate settlement or scour
8389	Fender/Dolphin System (Timber)	3	2	Mitigate settlement or scour Major repair of connectors, decay, checks/shakes,	Mitigate settlement or scour
8389	Fender/Dolphin System (Timber)	4	1	cracks, splits/delamination, and abrasion	Major repair
8389	Fender/Dolphin System (Timber)	4	2	Mitigate settlement or scour	Mitigate settlement or scour
8389	Fender/Dolphin System (Timber)	4	3	Replace unit	Replace unit
				Minor repair: clean stains, repair corrosion,	
8390	Fender/Dolphin System (Other material)	2	2	connectors, spalled/delamination, and cracks	Minor repair
		_		Major repair: clean stains, repair corrosion,	
8390	Fender/Dolphin System (Other material)	3	1	connectors, spalled/delamination, cracks, exposed	Major repair
8390	Fender/Dolphin System (Other material)	3	2	Mitigate settlement or scour	Mitigate settlement or scour
				connectors, spalled/delamination, cracks, exposed	
8390	Fender/Dolphin System (Other material)	4	1	rebar, and distortion	Major repair
8390	Fender/Dolphin System (Other material)	4	2	Mitigate settlement or scour	Mitigate settlement or scour
8390	Fender/Dolphin System (Other material)	4	3	Replace unit	Replace unit
				Minor repair: clean stains, repair corrosion,	
8393	Bulkhead/Seawall	2	2	connectors, spalled/delamination, and cracks	Minor repair
	Dull has difference!			connectors, spalled/delamination, cracks, exposed	
8393	Bulkhead/Seawall	3	1	rebar, and distortion	Major repair
8393	Bulkhead/Seawall	3	2	Mitigate settlement or scour	Mitigate settlement or scour
8393	Bulkhead/Seawall	4	1	connectors, spalled/delamination, cracks, exposed rebar, and distortion	Major repair
8393	Bulkhead/Seawall	4	2	Mitigate settlement or scour	Mitigate settlement or scour
8393	Bulkhead/Seawall	4	3	Replace unit	Replace unit
5555	Abutment Slope Protection (Reinforced or	-1	3	Minor repair: clean stains, repair cracks, and	- reprint of string
8394	Plain Concrete)	2	2	spall/delamination	Minor repair
	Abutment Slope Protection (Reinforced or	-	-	Major repair: clean stains, repair cracks,	
8394	Plain Concrete)	3	1	spall/delamination, and exposed rebar	Major repair
	Abutment Slope Protection (Reinforced or				
8394	Plain Concrete)	3	2	Mitigate settlement or scour	Mitigate settlement or scour
	Abutment Slope Protection (Reinforced or			Major repair: clean stains, repair cracks,	
8394	Plain Concrete)	4	1	spall/delamination, and exposed rebar	Major repair
	Abutment Slope Protection (Reinforced or				
8394	Plain Concrete)	4	2	Mitigate settlement or scour	Mitigate settlement or scour
0001	Abutment Slope Protection (Reinforced or		_	Deplese unit	Deplace u="
8394	Plain Concrete)	4	3	Replace unit	Replace unit
0205	Abutment Slope Protection (Timber)	~		Minor repair of connectors, decay, checks/shakes,	Minor ropair
8395	Abutment Slope Protection (Timber)	2	1	cracks, splits/delamination, and abrasion Major repair of connectors, decay, checks/shakes,	Minor repair
8395	Abutment Slope Protection (Timber)	3	1	cracks, splits/delamination, and abrasion	Major repair
8395	Abutment Slope Protection (Timber)	3	2	Mitigate settlement or scour	Mitigate settlement or scour
5555			-	Major repair of connectors, decay, checks/shakes,	syste e statement or ocour
8395	Abutment Slope Protection (Timber)	4	1	cracks, splits/delamination, and abrasion	Major repair
8395	Abutment Slope Protection (Timber)	4	2	Mitigate settlement or scour	Mitigate settlement or scour
8395	Abutment Slope Protection (Timber)	4	3	Replace unit	Replace unit
				Minor repair: clean stains, repair corrosion,	-
	Abutment Slope Protection (Other material)	2	2	connectors, spalled/delamination, and cracks	Minor repair
8396				Major repair: clean stains, repair corrosion,	
8396				connectors, spalled/delamination, cracks, exposed	Major repair
8396	Abutment Slope Protection (Other material)	3	1		
	Abutment Slope Protection (Other material) Abutment Slope Protection (Other material)	3	2	Mitigate settlement or scour	Mitigate settlement or scour
8396 8396	Abutment Slope Protection (Other material)	3	2	Major repair: clean stains, repair corrosion,	
8396					Mitigate settlement or scour Major repair Mitigate settlement or scour

New element key	New element name	key	New actior key	New action long label	New action short label
0007	Matal Drainage Quatem			Minor repair: clean stains, repair cracks,	Minor renair
8397	Metal Drainage System	2	2	connectors, and distortion Major repair: clean stains, repair cracks,	Minor repair
8397	Metal Drainage System	3	1	connectors, and distortion	Major repair
8397	Metal Drainage System	4	1	Major repair: clean stains, repair cracks, connectors, and distortion	Major repair
8397	Metal Drainage System	4	2	Replace unit	Replace unit
	Other Meterial Designers Outleas			Minor repair: clean stains, repair cracks,	
8398	Other Material Drainage System	2	2	spall/delamination, connectors, and distortion Major repair: clean stains, repair cracks,	Minor repair
8398	Other Material Drainage System	3	1	spall/delamination, connectors, and distortion	Major repair
0000	Other Meterial Drainage System			Major repair: clean stains, repair cracks,	Majas maais
8398 8398	Other Material Drainage System Other Material Drainage System	4	1 2	spall/delamination, connectors, and distortion Replace unit	Major repair Replace unit
				Minor repair: clean stains, repair cracks, and	
8474	Wingwall/Retaining Wall (Metal)	2	2	spall/delamination	Minor repair
				Major repair: clean stains, repair cracks, spall/delamination, exposed rebar, and	
8474	Wingwall/Retaining Wall (Metal)	3	1	settlement/scour	Major repair
8474	Wingwall/Retaining Wall (Metal)	3	2	Mitigate settlement or scour	Mitigate settlement or scour
				Major repair: clean stains, repair cracks, spall/delamination, exposed rebar, and	
8474	Wingwall/Retaining Wall (Metal)	4	1	settlement/scour	Major repair
8474	Wingwall/Retaining Wall (Metal)	4	2	Mitigate settlement or scour	Mitigate settlement or scour
8474	Wingwall/Retaining Wall (Metal) Wingwall/Retaining Wall (Reinforced or Plain	4	3	Replace unit Minor repair: clean stains, repair cracks, and	Replace unit
8475	Concrete)	2	2	spall/delamination	Minor repair
0.475	Wingwall/Retaining Wall (Reinforced or Plain	~		Major repair: clean stains, repair cracks,	Major ronoir
8475	Concrete) Wingwall/Retaining Wall (Reinforced or Plain	3	1	spall/delamination, and exposed rebar	Major repair
8475	Concrete)	3	2	Mitigate settlement or scour	Mitigate settlement or scour
0.475	Wingwall/Retaining Wall (Reinforced or Plain			Major repair: clean stains, repair cracks,	Major manir
8475	Concrete) Wingwall/Retaining Wall (Reinforced or Plain	4	1	spall/delamination, and exposed rebar	Major repair
8475	Concrete)	4	2	Mitigate settlement or scour	Mitigate settlement or scour
8475	Wingwall/Retaining Wall (Reinforced or Plain Concrete)	4	3	Replace unit	Replace unit
				Minor repair of connectors, decay, checks/shakes,	
8476	Wingwall/Retaining Wall Timber	2	1	cracks, splits/delamination, and abrasion Major repair of connectors, decay, checks/shakes,	Minor repair
8476	Wingwall/Retaining Wall Timber	3	1	cracks, splits/delamination, and abrasion	Major repair
8476	Wingwall/Retaining Wall Timber	3	2	Mitigate settlement or scour	Mitigate settlement or scour
8476	Wingwall/Retaining Wall Timber	4	1	Major repair of connectors, decay, checks/shakes, cracks, splits/delamination, and abrasion	Major repair
8476	Wingwall/Retaining Wall Timber	4	2	Mitigate settlement or scour	Mitigate settlement or scour
8476	Wingwall/Retaining Wall Timber	4	3	Replace unit	Replace unit
8477	Wingwall/Retaining Wall Other Material	2	2	Minor repair: clean stains, repair corrosion, connectors, spalled/delamination, and cracks	Minor repair
0411	Thing tail total indiana	2	-	Major repair: clean stains, repair corrosion,	
8477	Wingwall/Retaining Wall Other Material	3	1	connectors, spalled/delamination, cracks, exposed	Major repair
8477	Wingwall/Retaining Wall Other Material	3	2	Mitigate settlement or scour connectors, spalled/delamination, cracks, exposed	Mitigate settlement or scour
8477	Wingwall/Retaining Wall Other Material	4	1	rebar, and distortion	Major repair
8477	Wingwall/Retaining Wall Other Material	4	2	Mitigate settlement or scour	Mitigate settlement or scour
8477	Wingwall/Retaining Wall Other Material	4	3	Replace unit Minor repair: clean stains, repair corrosion,	Replace unit
8478	Mechanically Stabilized Earth Wall	2	2	connectors, spalled/delamination, and cracks	Minor repair
				Major repair: clean stains, repair corrosion,	
8478 8478	Mechanically Stabilized Earth Wall Mechanically Stabilized Earth Wall	3	1 2	connectors, spalled/delamination, cracks, exposed Mitigate settlement or scour	Major repair Mitigate settlement or scour
0470		5	-	Major repair: clean stains, repair corrosion,	in agente extrement of sooul
8478	Mechanically Stabilized Earth Wall	4	1	connectors, spalled/delamination, cracks, exposed	Major repair Mitigate settlement or secur
8478 8478	Mechanically Stabilized Earth Wall Mechanically Stabilized Earth Wall	4	2	Mitigate settlement or scour Replace unit	Mitigate settlement or scour Replace unit
8480	Mast Arm Foundation	2	1	Spot blast	Spot blast
8480	Mast Arm Foundation	2	2	Spot blast and minor repair of corrosion, cracks, and connectors	Spot blast and minor repair
				Spot blast and major repair of corrosion, cracks,	
8480	Mast Arm Foundation	3	1	connectors, and distortion	Spot blast and major repair
8480	Mast Arm Foundation	3	2	Mitigate settlement or scour Spot blast and major repair of corrosion, cracks,	Mitigate settlement or scour
8480	Mast Arm Foundation	4	1	connectors, settlement and distortion	Spot blast and major repair
8480	Mast Arm Foundation	4	2	Replace unit	Replace unit
8481	Mast Arm Vertical Member	2	1	Spot blast Spot blast and minor repair of corrosion, cracks,	Spot blast
8481	Mast Arm Vertical Member	2	2	and connectors	Spot blast and minor repair
8481	Mast Arm Vertical Member	3	1	Spot blast and major repair of corrosion, cracks, connectors, and distortion	Spot blast and major repair
8481	Mast Arm Vertical Member	3	2	Mitigate settlement or scour	Mitigate settlement or scour

Table 3.10. Complete list of element actions (Cont'd)

New ement key	New element name	key	New action key	New action long label	New action short labe
				Spot blast and major repair of corrosion, cracks,	.
8481	Mast Arm Vertical Member	4	1	connectors, settlement/scour and distortion	Spot blast and major repair
8481	Mast Arm Vertical Member	4	2	Replace unit	Replace unit
8483	Constate Mast Arm Varias Member	2	2	Minor repair: clean stains, repair cracks,	Minor concir
8483	Concrete Mast Arm Vertical Member	2	2	spall/delamination, and wearing Major repair: clean stains, repair cracks,	Minor repair
8483	Concrete Mast Arm Vertical Member	3	1	spall/delamination, wearing, and exposed rebar	Major repair
8483	Concrete Mast Arm Vertical Member	3	2	Mitigate settlement or scour	Mitigate settlement or scour
0405				Major repair: clean stains, repair cracks,	initigate cottoment of booar
8483	Concrete Mast Arm Vertical Member	4	1	spall/delamination, wearing, and exposed rebar	Major repair
8483	Concrete Mast Arm Vertical Member	4	2	Mitigate settlement or scour	Mitigate settlement or scour
8483	Concrete Mast Arm Vertical Member	4	3	Replace unit	Replace unit
8484	Mast Arm Horizontal Member	2	1	Spot blast	Spot blast
				Spot blast and minor repair of corrosion, cracks,	
8484	Mast Arm Horizontal Member	2	2	and connectors	Spot blast and minor repair
				Spot blast and major repair of corrosion, cracks,	
8484	Mast Arm Horizontal Member	3	1	connectors, and distortion	Spot blast and major repair
8484	Mast Arm Horizontal Member	3	2	Mitigate settlement or scour	Mitigate settlement or scour
				Spot blast and major repair of corrosion, cracks,	
8484	Mast Arm Horizontal Member	4	1	connectors, settlement/scour and distortion	Spot blast and major repair
8484	Mast Arm Horizontal Member	4	2	Replace unit	Replace unit
8487	Overlane Sign Structure Horizontal Member	2	1	Spot blast	Spot blast
		-	-	Spot blast and minor repair of corrosion, cracks,	and block and the state
8487	Overlane Sign Structure Horizontal Member	2	2	and connectors	Spot blast and minor repair
0.407	Overlane Sign Structure Llegisentel Manhar	~		Spot blast and major repair of corrosion, cracks,	Post blast and main and
8487	Overlane Sign Structure Horizontal Member	3	1	connectors, and distortion	Spot blast and major repair
8487	Overlane Sign Structure Horizontal Member	3	2	Mitigate settlement or scour	Mitigate settlement or scour
0407	Overland Sign Structure Herizontal Member		4	Spot blast and major repair of corrosion, cracks,	Shot blact and major repair
8487 8487	Overlane Sign Structure Horizontal Member Overlane Sign Structure Horizontal Member	4	1 2	connectors, settlement/scour and distortion Replace unit	Spot blast and major repair Replace unit
8487	Overlane Sign Structure Honzontal Member	4	2	Spot blast	Spot blast
0400	Overlane Sign Structure vertical Member	2		Spot blast and minor repair of corrosion, cracks,	Spot blast
8488	Overlane Sign Structure Vertical Member	2	2	and connectors	Spot blast and minor repair
0400		2	2	Spot blast and major repair of corrosion, cracks,	oper blact and miller repair
8488	Overlane Sign Structure Vertical Member	3	1	connectors, and distortion	Spot blast and major repair
8488	Overlane Sign Structure Vertical Member	3	2	Mitigate settlement or scour	Mitigate settlement or scour
0400	o fondrio orgin ordiotaro Fondor monisor			Spot blast and major repair of corrosion, cracks,	initigate cottacinent of coour
8488	Overlane Sign Structure Vertical Member	4	1	connectors, settlement/scour and distortion	Spot blast and major repair
8488	Overlane Sign Structure Vertical Member	4	2	Replace unit	Replace unit
8489	Overlane Sign Structure Foundation	2	1	Spot blast	Spot blast
	-			Spot blast and minor repair of corrosion, cracks,	
8489	Overlane Sign Structure Foundation	2	2	and connectors	Spot blast and minor repair
				Spot blast and major repair of corrosion, cracks,	
8489	Overlane Sign Structure Foundation	3	1	connectors, and distortion	Spot blast and major repair
8489	Overlane Sign Structure Foundation	3	2	Mitigate settlement or scour	Mitigate settlement or scour
				Spot blast and major repair of corrosion, cracks,	
8489	Overlane Sign Structure Foundation	4	1	connectors, settlement and distortion	Spot blast and major repair
8489	Overlane Sign Structure Foundation	4	2	Replace unit	Replace unit
	Concrete Overlane Sign Structure Vertical			Minor repair: clean stains, repair cracks,	
8491	Member	2	2	spall/delamination, and wearing	Minor repair
	Concrete Overlane Sign Structure Vertical			Major repair: clean stains, repair cracks,	
8491	Member	3	1	spall/delamination, wearing, and exposed rebar	Major repair
	Concrete Overlane Sign Structure Vertical	-	-		Millionto actiliante i
8491	Member	3	2	Mitigate settlement or scour	Mitigate settlement or scour
0404	Concrete Overlane Sign Structure Vertical			Major repair: clean stains, repair cracks,	Major rongin
8491	Member Concrete Overland Sign Structure Vertical	4	1	spall/delamination, wearing, and exposed rebar	Major repair
0404	Concrete Overlane Sign Structure Vertical Member	4	2	Mitigate settlement or scour	Mitigate settlement or scour
8491	Concrete Overlane Sign Structure Vertical	4	2	mingate settlement of scoul	mingate settlement of scoul
8491	Member	4	3	Replace unit	Replace unit
8491	High Mast Light Poles	4	3	Spot blast	Spot blast
0450	Ingri muat Eight Forea	2	1	Spot blast and minor repair of corrosion, cracks.	opermust
8496	High Mast Light Poles	2	2	and connectors	Spot blast and minor repair
5.00		-	-	Spot blast and major repair of corrosion, cracks,	-,
8496	High Mast Light Poles	3	1	connectors, and distortion	Spot blast and major repair
8496	High Mast Light Poles	3	2	Mitigate settlement or scour	Mitigate settlement or scour
				Spot blast, Spot blast and major repair of corrosion,	
8496	High Mast Light Poles	4	1	cracks, connectors, settlement/scour and distortion	Spot blast and major repair
8496	High Mast Light Poles	4	2	Replace unit	Replace unit
0400	High Mast Light Pole Foundation	2	1	Spot blast	Spot blast
8499				Spot blast and minor repair of corrosion, cracks,	
		2	2	and connectors	Spot blast and minor repair
	High Mast Light Pole Foundation			Spot blast and major repair of corrosion, cracks,	
8499	High Mast Light Pole Foundation			connectors and distortion	Spot blast and major repair
8499 8499 8499	High Mast Light Pole Foundation	3	1	connectors, and distortion	
8499 8499		3	1	Mitigate settlement or scour	Mitigate settlement or scour
8499 8499 8499 8499 8499	High Mast Light Pole Foundation High Mast Light Pole Foundation			Mitigate settlement or scour Spot blast and major repair of corrosion, cracks,	Mitigate settlement or scour
8499 8499 8499 8499 8499	High Mast Light Pole Foundation High Mast Light Pole Foundation High Mast Light Pole Foundation	3	2	Mitigate settlement or scour Spot blast and major repair of corrosion, cracks, connectors, settlement and distortion	Mitigate settlement or scour Spot blast and major repair
8499 8499 8499 8499 8499	High Mast Light Pole Foundation High Mast Light Pole Foundation	3	2	Mitigate settlement or scour Spot blast and major repair of corrosion, cracks,	Mitigate settlement or scour

New			New action		
element key	New element name	key	key	New action long label	New action short label
8510	Wearing Surfaces	3	1	splits/spalls/delaminations, patch area, and potholes	Major repair
				Major repair: clean stains, repair cracks,	
8510	Wearing Surfaces	4	1	splits/spalls/delaminations, patch area, and	Major repair
8510	Wearing Surfaces	4	2	Replace unit	Replace unit
8515	Steel Protective Coating	2	1	Spot blast	Spot blast
8515	Steel Protective Coating	2	2	Polish paint/coating	Polish paint/coating
8515	Steel Protective Coating	3	1	Minor touching of paint/coating	Minor touching of paint/coating
8515	Steel Protective Coating	3	2	Spot blast and reapply partial paint/coating	Spot blast and reapply partial paint/coating
					Spot blast and reapply partial
8515	Steel Protective Coating	4	1	Spot blast and reapply partial paint/coating	paint/coating Spot blast and reapply full
8515	Steel Protective Coating	4	2	Spot blast and reapply full paint/coating Spot blast	paint/coating
8516	Paint on Steel	2	1		Spot blast
8516	Paint on Steel	2	2	Polish paint/coating	Polish paint/coating
8516	Paint on Steel	3	1	Minor touching of paint/coating	Minor touching of paint/coating
					Spot blast and reapply partial
8516	Paint on Steel	3	2	Spot blast and reapply partial paint/coating	paint/coating Spot blast and reapply partial
8516	Paint on Steel	4	1	Spot blast and reapply partial paint/coating	paint/coating Spot blast and reapply full
8516	Paint on Steel	4	2	Spot blast and reapply full paint/coating	paint/coating
8517	Weathering Steel Patina	2	1	Spot blast	Spot blast
8517	Weathering Steel Patina	2	2	Polish paint/coating	Polish paint/coating
8517	Weathering Steel Patina	3	1	Minor touching of paint/coating	Minor touching of paint/coating
0317	Weathening Oteen atina	3	•	Minor touching of paint coating	Spot blast and reapply partial
8517	Weathering Steel Patina	3	2	Spot blast and reapply partial paint/coating	paint/coating
8517	Weathering Steel Patina	4	1	Spot blast and reapply partial paint/coating	Spot blast and reapply partial paint/coating
8517	Weathering Steel Patina	4	2	Spot blast and reapply full paint/coating	Spot blast and reapply full paint/coating
8518	Galvanized or Metalized Steel	2	1	Spot blast	Spot blast
8518	Galvanized or Metalized Steel	2	2	Polish paint/coating	Polish paint/coating
8518	Galvanized of Metalized Steel	3	1	Minor touching of paint/coating	Minor touching of paint/coating
0010	Galvanized of Metalized Steel	3		Minor touching of pairocoating	
8518	Galvanized or Metalized Steel	3	2	Spot blast and reapply partial paint/coating	Spot blast and reapply partial paint/coating
8518	Galvanized or Metalized Steel	4	1	Spot blast and reapply partial paint/coating	Spot blast and reapply partial paint/coating
8518	Galvanized or Metalized Steel	4	2	Spot blast and reapply full paint/coating	Spot blast and reapply full paint/coating
8519	Other Steel Protective Coatings			Spot blast and reapply full paint/coating Clean surface	Clean surface
	Other Steel Protective Coatings	2	1	Polish paint/coating	Polish paint/coating
8519	2	2	2		. 2
8519	Other Steel Protective Coatings	3	1	Minor touching of paint/coating	Minor touching of paint/coating
8519	Other Steel Protective Coatings	3	2	Spot blast and reapply partial paint/coating	Spot blast and reapply partial paint/coating
8519	Other Steel Protective Coatings	4	1	Spot blast and reapply partial paint/coating	Spot blast and reapply partial paint/coating
8519	Other Steel Protective Coatings	4	2	Spot blast and reapply full paint/coating	Spot blast and reapply full paint/coating
8520	Concrete Reinforcing Steel Protective System	2	1	Miscellaneous maintenance	Miscellaneous maintenance
	Concrete Reinforcing Steel Protective System			Minor repair of protective system	
8520		2	2		Minor repair
8520	Concrete Reinforcing Steel Protective System	3	1	Minor repair of protective system	Minor repair
8520	Concrete Reinforcing Steel Protective System	3	2	Major repair of protective system	Major repair
8520	Concrete Reinforcing Steel Protective System	4	1	Major repair of protective system	Major repair
8520	Concrete Reinforcing Steel Protective System	4	2	Replace protective system	Replace system
8521	Concrete Protective Coating	2	1	Clean surface	Clean surface
8521	Concrete Protective Coating	2	2	Minor touching of coating	Minor touching of coating
8521	Concrete Protective Coating	3	1	Minor touching of coating	Minor touching of coating
8521	Concrete Protective Coating	3	2	Spot blast and reapply partial coating	Spot blast and reapply partial coating
					Spot blast and reapply partial
8521 8521	Concrete Protective Coating Concrete Protective Coating	4	1 2	Spot blast and reapply partial coating Spot blast and reapply full coating	coating Spot blast and reapply full coat
8540	Open Gearing	2	2	Minor repair: lubrication, repair misalignment, corrosion, clearance problem, and wear/abrasion	Minor repair
				Major repair: lubrication, repair misalignment,	
8540	Open Gearing	3	1	corrosion, clearance problem, and wear/abrasion Major repair: lubrication, repair misalignment,	Major repair
8540	Open Gearing	4	1	corrosion, clearance problem, and wear/abrasion	Major repair
8540	Open Gearing	4	2	Replace unit	Replace unit
8541	Speed Reducers	2	2	Minor repair: lubrication, repair misalignment, corrosion, clearance problem, and wear/abrasion	Minor repair
				Major repair: lubrication, repair misalignment,	
8541	Speed Reducers	3	1	corrosion, clearance problem, and wear/abrasion Major repair: lubrication, repair misalignment,	Major repair
	1			corrosion, clearance problem, and wear/abrasion	Major repair
8541	Speed Reducers	4	1		
8541 8541	Speed Reducers Speed Reducers	4	1 2	Replace unit	Replace unit

lement key		key	New action key	New action long label	New action short label
8542	Shafts	3	1	Major repair: lubrication, repair misalignment, corrosion, clearance problem, and wear/abrasion	Major repair
8542	Shafts		1	Major repair: lubrication, repair misalignment, corrosion, clearance problem, and wear/abrasion	Major repair
8542	Shafts	4 4	2	Replace unit	Replace unit
0342	Shans	-	2	Minor repair: lubrication, repair misalignment,	Neplace unit
8543	Shaft Bearing/Shaft Couplings	2	2	corrosion, clearance problem, and wear/abrasion	Minor repair
8543	Shaft Bearing/Shaft Couplings	3	1	Major repair: lubrication, repair misalignment, corrosion, clearance problem, and wear/abrasion	Major repair
				Major repair: lubrication, repair misalignment,	
8543	Shaft Bearing/Shaft Couplings	4	1	corrosion, clearance problem, and wear/abrasion	Major repair
8543	Shaft Bearing/Shaft Couplings	4	2	Replace unit Minor repair: lubrication, repair misalignment,	Replace unit
8544	Brakes	2	2	corrosion, clearance problem, and wear/abrasion	Minor repair
8544	Brakes	3	1	Major repair: lubrication, repair misalignment, corrosion, clearance problem, and wear/abrasion	Major repair
				Major repair: lubrication, repair misalignment,	
8544	Brakes	4	1	corrosion, clearance problem, and wear/abrasion	Major repair
8544	Brakes	4	2	Replace unit	Replace unit
8545	Emergency Drive and Back Up Power System	2	2	Minor repair: lubrication, repair misalignment, corrosion, clearance problem, and wear/abrasion	Minor repair
8545	Emergency Drive and Back Up Power System	3	1	Major repair: lubrication, repair misalignment, corrosion, clearance problem, and wear/abrasion	Major repair
0040				Major repair: lubrication, repair misalignment,	major ropan
8545	Emergency Drive and Back Up Power System	4	1	corrosion, clearance problem, and wear/abrasion	Major repair
8545	Emergency Drive and Back Up Power System	4	2	Replace unit	Replace unit
0546	Span Drive Motors	2	~	Minor repair: lubrication, repair misalignment,	Minor ropair
8546	Span Drive Motors	2	2	corrosion, clearance problem, and wear/abrasion Major repair: lubrication, repair misalignment,	Minor repair
8546	Span Drive Motors	3	1	corrosion, clearance problem, and wear/abrasion	Major repair
8546	Span Drive Motors	4	1	Major repair: lubrication, repair misalignment, corrosion, clearance problem, and wear/abrasion	Major repair
8546	Span Drive Motors	4	2	Replace unit	Replace unit
0010			-	Minor repair: lubrication, repair misalignment,	
8547	Hydraulic Power Units	2	2	corrosion, clearance problem, and wear/abrasion	Minor repair
8547	Hydraulic Power Units	3	1	Major repair: lubrication, repair misalignment, corrosion, clearance problem, and wear/abrasion	Major repair
8547	Hydraulic Power Units			Major repair: lubrication, repair misalignment, corrosion, clearance problem, and wear/abrasion	Major repair
8547	Hydraulic Power Units	4	1 2	Replace unit	Replace unit
0.041			2	Minor repair: lubrication, repair misalignment,	rtopidoo dint
8548	Hydraulic Piping Systems	2	2	corrosion, clearance problem, and wear/abrasion	Minor repair
8548	Hydraulic Piping Systems	3	1	Major repair: lubrication, repair misalignment, corrosion, clearance problem, and wear/abrasion	Major repair
				Major repair: lubrication, repair misalignment,	
8548	Hydraulic Piping Systems	4	1	corrosion, clearance problem, and wear/abrasion	Major repair
8548	Hydraulic Piping Systems	4	2	Replace unit	Replace unit
8549	Hydraulic Cylinders/Motors/Rotary Actuators	2	2	Minor repair: lubrication, repair misalignment, corrosion, clearance problem, and wear/abrasion	Minor repair
8549	Hydraulic Cylinders/Motors/Rotary Actuators	3	1	Major repair: lubrication, repair misalignment, corrosion, clearance problem, and wear/abrasion	Major repair
				Major repair: lubrication, repair misalignment,	
8549	Hydraulic Cylinders/Motors/Rotary Actuators	4	1	corrosion, clearance problem, and wear/abrasion	Major repair
8549	Hydraulic Cylinders/Motors/Rotary Actuators	4	2	Replace unit Minor repair: clean, repair corrosion, cracks, and	Replace unit
8550	Hopkins Frame	2	2	connectors	Minor repair
8550	Hopkins Frame	3	1	Major repair: clean, repair corrosion, cracks, and connectors	Major repair
5000				Major repair: clean, repair corrosion, cracks, and	
8550	Hopkins Frame	4	1	connectors	Major repair
8550	Hopkins Frame	4	2	Replace unit	Replace unit
8560	Span Locks/Toe Locks/Heel Stops/Tail Locks	2	2	Minor repair: lubrication, repair misalignment, corrosion, clearance problem, and wear/abrasion	Minor repair
	Span Locks/Too Locks/Hool Staps/Toil Locks			Major repair: lubrication, repair misalignment,	
8560	Span Locks/Toe Locks/Heel Stops/Tail Locks	3	1	corrosion, clearance problem, and wear/abrasion Major repair: lubrication, repair misalignment,	Major repair
8560	Span Locks/Toe Locks/Heel Stops/Tail Locks	4	1	corrosion, clearance problem, and wear/abrasion	Major repair
8560	Span Locks/Toe Locks/Heel Stops/Tail Locks	4	2	Replace unit	Replace unit
8561	Live Load Shoes/Strike Plates/Buffer Cylinders	2	2	Minor repair: lubrication, repair misalignment, corrosion, clearance problem, and wear/abrasion	Minor repair
	Live Load Shoes/Strike Plates/Buffer Cylinders			Major repair: lubrication, repair misalignment,	
8561	Live Load Shoes/Strike Mates/Buffer Cylinders	3	1	corrosion, clearance problem, and wear/abrasion Major repair: lubrication, repair misalignment,	Major repair
8561	Live Load Shoes/Strike Plates/Buffer Cylinders	4	1	corrosion, clearance problem, and wear/abrasion	Major repair
8561	Live Load Shoes/Strike Plates/Buffer Cylinders	4	2	Replace unit	Replace unit
8562	Counterweight Support	2	2	Minor repair: repair corrosion, cracks and connectors	Minor repair & add a protectiv system
		-	-	Major repair: repair corrosion, cracks and	-

New	-	New state	New action	1	
element key	New element name	key	key	New action long label	New action short label
				Major repair: repair corrosion, cracks and	
8562	Counterweight Support	4	1	connectors	Major repair
8562	Counterweight Support	4	2	Replace unit Minor repair: repair corrosion, cracks and	Replace unit
8563	Access Ladder & Platforms	2	2	connectors	Minor repair
0303		2	2	Major repair: repair corrosion, cracks and	Millor repair
8563	Access Ladder & Platforms	3	1	connectors	Major repair
				Major repair: repair corrosion, cracks and	
8563	Access Ladder & Platforms	4	1	connectors	Major repair
8563	Access Ladder & Platforms	4	2	Replace unit	Replace unit
				Minor repair: clean stains, repair cracks,	
8564	Counterweight	2	2	spall/delamination/patch, and exposed rebar	Minor repair
				Major repair: clean stains, repair cracks,	
8564	Counterweight	3	1	spall/delamination/patch, and exposed rebar	Major repair
				Major repair: clean stains, repair cracks,	
8564	Counterweight	4	1	spall/delamination/patch, and exposed rebar	Major repair
8564	Counterweight	4	2	Replace unit	Replace unit
			-	Minor repair: lubrication, repair misalignment,	
8565	Trunnion/Straight and Curved Track	2	2	corrosion, clearance problem, and wear/abrasion	Minor repair
0565	Truppion/Straight and Cupyod Track	2		Major repair: lubrication, repair misalignment,	Major rapair
8565	Trunnion/Straight and Curved Track	3	1	corrosion, clearance problem, and wear/abrasion	Major repair
8565	Trunnion/Straight and Curved Track	4	1	Major repair: lubrication, repair misalignment, corrosion, clearance problem, and wear/abrasion	Major repair
8565	Trunnion/Straight and Curved Track	4	2	Replace unit	Replace unit
6000		4	2	Minor repair: lubrication, repair misalignment,	Replace unit
8570	Transformers & Thyristors	2	2	corrosion, clearance problem, and wear/abrasion	Minor repair
0010	nanaromoro or mynotoro	۷	4	Major repair: lubrication, repair misalignment,	in to reput
8570	Transformers & Thyristors	3	1	corrosion, clearance problem, and wear/abrasion	Major repair
0070	nanonomoro e mynotolo	3	1	Major repair: lubrication, repair misalignment,	ingo ropan
8570	Transformers & Thyristors	4	1	corrosion, clearance problem, and wear/abrasion	Major repair
8570	Transformers & Thyristors	4	2	Replace unit	Replace unit
8571	Submarine Cable	2	2	Minor repair: outer coating and cable	Minor repair
8571	Submarine Cable	3	1	Major repair: outer coating and cable	Major repair
8571	Submarine Cable	4	1	Major repair: outer coating and cable	Major repair
8571	Submarine Cable	4	2	Replace unit	Replace unit
	Conduit & Junction Boxes (Movable bridge				
8572	control system)	2	2	Minor repair: repair corrosion and connectors	Minor repair
	Conduit & Junction Boxes (Movable bridge				
8572	control system)	3	1	Major repair: repair corrosion and connectors	Major repair
	Conduit & Junction Boxes (Movable bridge				
8572	control system)	4	1	Major repair: repair corrosion and connectors	Major repair
	Conduit & Junction Boxes (Movable bridge				
8572	control system)	4	2	Replace unit	Replace unit
				Minor repair: lubrication, repair misalignment,	
8573	Programmable Logic Controllers	2	2	corrosion, clearance problem, and wear/abrasion	Minor repair
				Major repair: lubrication, repair misalignment,	
8573	Programmable Logic Controllers	3	1	corrosion, clearance problem, and wear/abrasion	Major repair
				Major repair: lubrication, repair misalignment,	
8573	Programmable Logic Controllers	4	1	corrosion, clearance problem, and wear/abrasion	Major repair
8573	Programmable Logic Controllers	4	2	Replace unit	Replace unit
			_	Minor repair: lubrication, repair misalignment,	
8574	Control Console	2	2	corrosion, clearance problem, and wear/abrasion	Minor repair
	Carstan Company			Major repair: lubrication, repair misalignment,	
8574	Control Console	3	1	corrosion, clearance problem, and wear/abrasion	Major repair
	Carstan Connects			Major repair: lubrication, repair misalignment,	Main and -
8574	Control Console	4	1	corrosion, clearance problem, and wear/abrasion	Major repair
8574	Control Console	4	2	Replace unit	Replace unit
0500	Navigational Light System (Misc. substructure	_	2	Minor repair for operation and point	Minor ropair
8580	elements)	2	2	Minor repair for operation and paint	Minor repair
0500	Navigational Light System (Misc. substructure elements)	2	4	Minor repair for operation and paint	Minor repair
8580	elements) Navigational Light System (Misc. substructure	3	1	minor repair for operation and paint	Minor repair
0500	elements)	3	2	Major repair for operation and paint	Major repair
8580	elements) Navigational Light System (Misc. substructure	3	2	major repair for operation and paint	major repair
8580	elements)	4	1	Major repair for operation and paint	Major repair
0000	Navigational Light System (Misc. substructure	4	1	major repair for operation and paint	majorrepair
8580	elements)	4	2	Replace unit	Replace unit
8581	Operator Facilities	2	2	Minor repair for operation and paint	Minor repair
8581	Operator Facilities	3	1	Minor repair for operation and paint	Minor repair
8581	Operator Facilities	3	2	Major repair for operation and paint	Major repair
8581	Operator Facilities	4	1	Major repair for operation and paint	Major repair
8581	Operator Facilities	4	2	Replace unit	Replace unit
8582	Lift Bridge Specific Equipment	2	2	Minor repair for operation and paint	Minor repair
8582	Lift Bridge Specific Equipment	3	1	Minor repair for operation and paint	Minor repair
8582	Lift Bridge Specific Equipment	3	2	Major repair for operation and paint	Major repair
8582	Lift Bridge Specific Equipment	4	1	Major repair for operation and paint	Major repair
	Lift Bridge Specific Equipment	4	2	Replace unit	Replace unit
8582				Minor repair for operation and paint	Minor repair
	Swing Bridge Specific Equipment Swing Bridge Specific Equipment	2	2	Minor repair for operation and paint Minor repair for operation and paint	Minor repair Minor repair

New		New state	New action		
element key	New element name	key	key	New action long label	New action short label
8583	Swing Bridge Specific Equipment	4	1	Major repair for operation and paint	Major repair
8583	Swing Bridge Specific Equipment	4	2	Replace unit	Replace unit
8590	Resistance Gates	2	2	Minor repair for operation and paint	Minor repair
8590	Resistance Gates	3	1	Minor repair for operation and paint	Minor repair
8590	Resistance Gates	3	2	Major repair for operation and paint	Major repair
8590	Resistance Gates	4	1	Major repair for operation and paint	Major repair
8590	Resistance Gates	4	2	Replace unit	Replace unit
8591	Warning Gates	2	2	Minor repair for operation and paint	Minor repair
8591	Warning Gates	3	1	Minor repair for operation and paint	Minor repair
8591	Warning Gates	3	2	Major repair for operation and paint	Major repair
8591	Warning Gates	4	1	Major repair for operation and paint	Major repair
8591	Warning Gates	4	2	Replace unit	Replace unit
8592	Traffic Signals	2	2	Minor repair for operation and paint	Minor repair
8592	Traffic Signals	3	1	Minor repair for operation and paint	Minor repair
8592	Traffic Signals	3	2	Major repair for operation and paint	Major repair
8592	Traffic Signals	4	1	Major repair for operation and paint	Major repair
8592	Traffic Signals	4	2	Replace unit	Replace unit
				Minor repair: clean stains, and repair	
9207	Prestressed Concrete Hollow Core Pile	2	2	spalled/delamination	Minor repair
				Major repair: clean stains, repair	
				spalled/delamination, and exposed	
9207	Prestressed Concrete Hollow Core Pile	3	1	rebar/prestressing strands	Major repair
9207	Prestressed Concrete Hollow Core Pile	3	2	Mitigate settlement or scour	Mitigate settlement or scour
				Major repair: clean stains, repair	
				spalled/delamination, exposed rebar/prestressing	
9207	Prestressed Concrete Hollow Core Pile	4	1	strands	Major repair
9207	Prestressed Concrete Hollow Core Pile	4	2	Mitigate settlement or scour	Mitigate settlement or scour
9207	Prestressed Concrete Hollow Core Pile	4	3	Replace unit	Replace unit

Table 3.10. Complete list of element actions (Cont'd)

3.2 Flex Actions

In order to run models in Pontis or BMS, a single action can be defined and mapped to a set of specific actions taken on bridge elements at various element/state/action definitions. These are called Flex Actions. For instance, a flex action for preservation models is defined as a list of maintenance, repair, or rehabilitation (MRR) actions such as those described above in Tables 3.5 to 3.9. As shown in Table 3.11, a flex action "Deck-Clean" is applicable to "Surface clean" actions on the deck and slab elements while for superstructure elements, the Flex Action "Super-Minor repair" covers minor repair actions, including spot blast and cleaning, on many elements such as beams, girders, floor beams, etc. Also the Flex Action "Joint-Minor repair" will be applicable to all the types of joints in the bridge inventory.

3.3 Conclusions

This task described in this section involved the revision of preservation actions for use in the new BMS software for the Florida BMS. Based on the FDOT Bridge Inspection Guide, the research team utilized descriptions of bridge elements, their condition states and various levels and extents of defects, to formulate a set of appropriate feasible preservation actions. An initial list was developed and submitted to the FDOT State Maintenance Office. After a review by FDOT and suggested corrections, the list was revised and finalized for use.

Bridge component/category	Flex Action Long	Flex Action Short
Deck/slab	Surface clean	Deck-Clean
	Miscellaneous Maintenance	Deck-Misc maint
	Minor repair (incl. clean)	Deck-Minor repair
	Major repair	Deck-Major repair
	Major rehab	Deck-Major rehab
	Deck-Overlay	Deck-Overlay
	Deck-Repair wearing surface	Deck-Repair wearing surface
	Replace unit/deck/slab	Deck-Replace
Superstructure	Spot blast	Super-Spot blast
	Miscellaneous Maintenance	Super-Misc maint
	Add a protective system	Super-Protect
	Minor repair (incl. spot blast, clean)	Super-Minor repair
	Major repair (incl. clean or add prot system)	Super-Major repair
	Replace unit	Replace
Joints	Clean	Joint-Clean
	Miscellaneous Maintenance	Joint-Misc maint
	Minor repair (incl. clean)	Joint-Minor repair
	Major repair	Joint-Major repair
	Replace joint	Joint-Replace
Bearings	Clean	Bearing-Clean
	Lubricate	Bearing-Lubricate
	Reset	Bearing-Reset
	Replace	Bearing-Replace
Bridge	Paint general	Bridge-Paint general
	Spot blast	Bridge-Spot blast
	Spot blast and paint	Bridge-Spot blast and paint
	Repair steel general	Bridge-Repair steel general
	Repair steel distortion with heat strengthening	Bridge-Repair steel distortion
	Patch spall/delamination on concrete	Bridge-patch spall/delamination
	Spot blast rebar/prestressing strand on concrete	Bridge-spot blast rebar/prestressing strand
	Seal crack on concrete	Bridge-seal crack
	Place riprap	Bridge-place riprap
	Minor rehab	Bridge-minor rehab
	Major rehab	Bridge-major rehab

Table 3.11. Sample list of flex actions

4. Deterioration model migration

In order to assist agencies in making the transition to the new element inspection process, AASHTO developed a software program called the Visual Element Migrator. The Migrator operates on a database of CoRe Element inspections from Pontis, and attempts to convert them into a form compatible with the 2013 Element Manual for use in future versions of Pontis, which are re-branded as AASHTOWare Bridge Management (BMS). Using the Migrator software, an engineer can design a script to specify how new elements are to be created, based on old elements and other characteristics of each bridge. The Migrator also attempts to translate CoRe Element condition states so they are compatible with the new manual.

The migration process is necessarily inexact because the Pontis database does not contain enough information to identify the new elements and condition states precisely. Analysis of the preliminary Migrator output for Florida bridges showed that the program was not able to identify 27% of the new element types defined in the 2014 FDOT manual and was not able to populate 43% of the condition states. This was after FDOT engineers had made an initial attempt to customize the script to incorporate the FDOT agency-defined elements.

As an example of elements that were not identified, the Migrator was unable to determine whether a bridge deck was reinforced concrete or prestressed, nor whether it consisted of the top flange of girders or was a separate slab component. As an example of unidentified condition states, the migrator had no basis for populating four condition states of expansion joints when only three states are provided in the Pontis data. These are not necessarily shortcomings of the migrator software, but are merely a consequence of the fact that the new inspection process is somewhat more detailed than the old one.

When an element's condition states are redefined, or the number of states is changed, there is, in principle, a probabilistic relationship between the old states and the new ones. For example, if a large group of expansion joints are inspected under both the old and new systems, all four of the new condition states will be populated even though only three states existed under the old system. The AASHTO Migrator program is a deterministic simplification of this transition. However, for the deterioration models, it is necessary to approximate more closely the actual correspondence between old and new since the deterioration models must produce realistic transitions of real inspection data gathered under the new definitions.

4.1 Overview of approach

One way this correspondence could be modeled would be a statistical analysis comparing inspection results of the same set of bridges, performed at the same time, under both systems of elements. This would require a dual inspection, recording two sets of results under different standards for the same observations. Another similar and somewhat more practical approach is to apply the existing deterioration model to a set of recent CoRe Element inspections and compare the result to actual element inspections, two years later, under the new system. Unfortunately for the present study, neither type of data set is available at this time.

The selected approach is based on expert judgment, informed by the substantive definitions of elements and condition states in the old and new manuals. The input and output of the Migrator program were summarized to assist in this process.

To make the application of judgment feasible and consistent, a common denominator was developed to aggregate both manuals into a set of element groups, based on the same element groupings used in earlier FDOT research to develop deterioration models (Sobanjo and Thompson, 2011). The elements within each group have the same number of condition states with the same or very similar definitions and are expected to deteriorate at similar rates.

Using expert judgment, a migration probability matrix was developed for each element group, to relate the 3-5 condition states of the CoRe Elements to the uniform 4 condition states of the new AASHTO manual. This was based primarily on interpretation of the definitions in the FDOT manuals, with assistance from the Migrator data. The Migrator data is assumed to incorporate the previous judgments of the developers of the program and the FDOT engineers who customized it. FDOT provided a summary of the rationale it intended when configuring the Migrator program.

The migration probability matrix was multiplied by the vector of deterioration transition times developed for each element group in the earlier research. This process allocated segments of the lifespan of each element, previously associated with the old CoRe Element definitions, to the new condition states for future use. The result was that all four condition states of each element group were given reasonable estimates of their transition times.

In addition to its use for deterioration modeling, the migration probability matrix will also be useful in future tasks for migrating the action effectiveness and cost models.

4.2. Data preparation

FDOT prepared a test database for AASHTOWare Bridge Management in February 2015 using the then-current version of the software and Migrator. The entire database, except District 1, was covered in the test. FDOT provided a summary of customizations they had made, or intended to make, to the Migrator scripts, and indicated that the software was not yet able to perform all the conversions they needed. However, the result was sufficient for the purposes of this task.

4.2.1 Raw data

Selected tables from the database were provided to the researcher in the form of Microsoft Excel worksheets for analysis. These tables may be summarized as follows:

ELEMDEFS – Element definitions under the 2008 FDOT manual. The table contains 177 element definitions as used in Pontis, which have been the basis of all inspections up to this point. Ten of the element definitions are smart flags, which do not have deterioration models and are not carried over to the 2014 Manual. So a net 167 element definitions participated in the analysis.

PON_ELEMDEFS – Element definitions under the 2014 FDOT manual, containing 225 records. Of these, 47 records are "defects," a type of element which is recorded only under specific circumstances and does not participate in the deterioration model. An additional 9 records were inserted for temporary purposes and are not mentioned in the 2014 FDOT manual, so they were excluded. There is also one roll-up element (515 – Steel protective coating) that is not meant to be recorded in the field, but is meant to gather aggregated data from four sub-elements representing different types of coating systems, for reporting. So a net 168 element definitions participated in the analysis.

INSPEVNT – This table has one record for each visit by an inspection team to each bridge. The entire table, containing 175,891 records going back to 1998, was provided by FDOT. For the present analysis only the most recent inspection on each bridge was needed, leaving 35,489 records.

ELEMINSP – FDOT provided a table of the 193,187 element inspection records associated with the most recent inspections on 33,397 bridges. These were the element data recorded by inspectors in the field.

PON_ELEMINSP – FDOT provided a table of 131,004 element inspection records generated by the Migrator program. Of these, 92,001 records were associated with the most recent inspection of 13,729 bridges that also

had ELEMINSP records. In the AASHTOWare Bridge Management database, the migrated element inspection records in PON_ELEMINSP are associated with the same INSPEVNT records as the original ELEMINSP records, making it reasonably straight-forward to match them. The 21,760 structures which had ELEMINSP records but did not have PON_ELEMINSP records were either in district 1, or failed to migrate for some other reason.

Although the number of element definitions is nearly unchanged between the 2008 and 2014 manuals, there are significant differences. In addition to the differing classification of bridge decks noted earlier, there is the separation of wearing surfaces, coatings, and cathodic protection from substrate elements, and the addition of more prestressed, masonry, and "other material" elements. It should also be noted that only 151 elements were assigned deterioration models in the 2011 deterioration research. The other elements either did not occur in the FDOT inventory, or had only recently been inspected for the first time (e.g., traffic signal mast arms).

4.2.2 Element groups

In the deterioration modeling research reported in Sobanjo and Thompson (2011), the 151 element definitions covered by the research were associated with 69 groups. The elements within each group have the same number of condition states with the same or very similar definitions, and are expected to deteriorate at similar rates. They also had sufficient populations to assure that a statistically valid deterioration model could be generated. Relatively uncommon elements, such as cables, were grouped with more common elements, such as steel girders, to assure a sufficient population.

This same grouping was equally useful for the present research, since it assured that the migration of the deterioration model would be reasonably concise and consistent. Each of the 168 new element definitions was assigned to the same element groups developed in the earlier study. The result at the element level is shown in Table 4.1, and the group level is shown in Table 4.2.

Some of the groups were defined by the existence of protective systems. For example, there was a group for uncoated metal railings (4 condition states) and a separate group for coated metal railings (5 states). As a result, some of the groups did not have any corresponding elements in the new definitions. In general the choice of group was based on interpretation of condition state definitions and examination of the deterioration model, to determine which one would be most applicable based on professional judgment.

Some of the new element definitions, such as mast arms, were not addressed in the 2011 research. These were handled by assigning them to the group whose deterioration model was judged to be most applicable. Protective system elements were associated with new groups of their own, but inherited deterioration models from the old CoRe elements which were judged to be most applicable:

- Deck wearing surfaces were based on a weighted average of concrete decks and concrete slabs, considering that both groups were influenced by the condition of asphalt concrete wearing surfaces.
- Paint on steel and stain on concrete were based on the model for painted steel girders and floor beams.
- Weathering steel patina was based on the model for unpainted steel superstructures and substructures.
- Galvanized and metallized coatings were based on the model for metal culverts.
- Reinforcing steel protective systems (such as cathodic protection) were based on the model for pile jackets with cathodic protection.

4.2.3 Analysis of Migrator results

In addition to the group assignment, Tables 4-1 and 4-2 report the results of the Migration program for each element. It can be seen that 46 of the 168 defined elements (27%) were not produced by any migrator rules. For the individual condition states, 288 of the possible 672 states (43%) were not populated. This is important

because the methods for developing deterioration models from inspection data require that every condition state have a non-zero quantity. Both the linear regression and one-step methods fail if this is not the case (Sobanjo and Thompson, 2011). Only 52 elements (31%) satisfied this criterion.

Clearly, therefore, the Migrator output is not currently suitable for deterioration modeling. This is only a preliminary conclusion, because FDOT has requested improvements in the Migrator program which may enable more complete coverage of the new elements in the future.

4.3. Analysis and results

The remaining analysis work was performed at the level of element groups as in Table 4.2.

4.3.1 Migration probability matrix

It was necessary to find a way to adapt the earlier deterioration model, based on CoRe elements having 3 to 5 condition states, to new elements having a uniform 4 condition states with often different and always more detailed definitions. In the absence of a statistical basis to do this, it was decided to use an expert judgment based process. The first step was to develop a transition probability matrix from CoRe element states to new condition states, based on interpretation of the differences between the old and new definitions.

If the migration probability matrix is well formed, the process should guarantee that all condition states are populated if element inspection data were to be generated using the matrix. However, it is emphasized that the purpose is only to migrate deterioration, action effectiveness, and cost models, not element inspection data.

Table 4.3 reports the migration probability matrix. The four major sets of columns are the four new condition states defined for each new AASHTO element. Within each set are five columns, representing the up to five condition states of old CoRe elements. Some of the element groups have fewer than five old states, in which case any excess states show 100% probability of transition to new state 4. If the definition of a new condition state is found equivalent to a corresponding old state, then a 100% transition probability is shown. Otherwise, a probability of less than 100% is assigned, and the remainder is assigned to one or more other condition states. The sum of each row is 500%, indicating that all five possible CoRe condition states are fully assigned to new states. The footnotes in the table describe in detail the rationale for each decision.

Seventeen of the element groups, representing just 20% of the element inspections, were able to migrate directly across from the old to new definitions without adjustment. In most other cases the definitions did not exactly match. Examples of common issues were:

- The CoRe elements with 5 states which needed to be merged to four.
- The CoRe elements with 3 states which needed to be divided into four.
- Differences in whether structural review is warranted in the worst condition state.
- Differences in whether reinforcing steel is exposed in the second condition state.

Bridge decks were most difficult to interpret since the old definitions are largely based on extent of distress, while the new elements are based on severity.

4.3.2 Transition times and shaping parameters

A way to use the migration probability matrix to estimate a new deterioration model, is to assume that the allocation of transition times among condition states is roughly proportional to the allocation of element quantities. This is not the same thing as saying condition is uniform with age. It says rather than if a change in condition state definitions causes 10% of an element quantity to be reclassified into the next condition state,

that it is reasonable to reclassify 10% of the transition time also. There isn't an easy way to prove or disprove this assumption, without repeating a full-scale study as was done in 2011. It makes intuitive sense, however.

Accepting this assumption, new transition times were computed by multiplying the old vector of transition times (from the 2011 research) by the migration probability matrix. The old and new transition times thus computed are reported in Table 4.4.

There were six element groups where this matrix multiplication resulted in a transition time of zero from state 3 to state 4. When this occurred, the transition time from state 2 to state 3 was arbitrarily divided, with half reassigned to the 3-4 transition. In most cases this occurred with three CoRe element condition states when the model didn't provide clear guidance on the division of old state 3 into new states 3 and 4.

For use in the revised PLAT model, the transition times for unprotected steel elements were further transformed by dividing by the paint protection modifier factors of 1.52 for state 1, 1.35 for state 2, and 1.17 for state 3. The PLAT Element Definitions worksheet also permits additional adjustments based on experience with the use of PLAT. Thus, the latest PLAT template should be consulted for the most up-to-date version of these transition times.

None of the definitional changes had any identifiable impact on the value of the shaping parameter used in the Weibull model for transitions from state 1 to state 2. Lacking a clear reason to change these values, it is recommended that they stay the same as in the 2011 research.

4.3.3 Environment factors

The 2010 FDOT research on deterioration found the following environmental factors:

Low 0.96 Moderate 1.13 Severe 0.93

Because of the new protective system elements there may be changes in the future in how inspectors use the environmental classes, perhaps placing less emphasis on the protective systems and more on marine environment and operational factors. Nonetheless, the environmental factors will likely remain close together. A judgment was made to keep the Severe environment at 0.93 but use the 1.13 factor for Low environment rather than moderate. Moderate was set at the intermediate level of 1.03. This decision can be revisited once field inspection data are obtained under the new inspection process.

4.4 Conclusions

The new transition times in Table 4.4 can be expanded using the correspondences given in Table 4.1 to yield a deterioration model for every element in the 2014 FDOT Manual. The result can be imported directly into the new PON_MOD_DETER table in AASHTOWare Bridge Management once it is ready. An Excel file containing this information was delivered in Task 4 of the study.

The biggest shortcoming with the new models is the fact that the migration probability matrix had to be developed from judgment. Once FDOT completes a year or two of inspections under the new manual, a better approach will be possible. The most recent CoRe element inspection on each bridge can be projected forward two years using the CoRe element deterioration model. Then a migration probability matrix can be computed by comparing the new inspections against the projected estimates, using an algebraic method similar to the one-step method (Sobanjo and Thompson, 2011). In the longer term, after two complete cycles of inspections are completed under the new manual, a new set of deterioration models can be developed as was done in the 2011 study.

Table 4.1. Grouping of new element definitions See Table 4.2 for the names of the groups.

Count Outer of the 1 State 4 State 4 12 Re Concrete Deck A1 324 8694680 257696 371 0 <th></th> <th></th> <th></th> <th colspan="4">Count and quantity of element inspections migrated</th> <th>ted</th>				Count and quantity of element inspections migrated				ted
12 Re Concrete Deck A1 3324 8594600 257596 371 0 13 Pre Concrete Deck A1 0 0 0 0 0 15 Pre Concrete Deck A1 0 0 0 0 0 0 16 Re Concrete Deck A1 10 0 0 0 0 0 29 Steel Deck - Concrift IGrid A4 743 7573 3492 0 <								
13 Pre Concrete Dock A1 0	Element r							State 4
15 Pre Concrete Top Flange A1 0 0 0 0 16 Re Concrop Flange A1 126 7344 18415 1407 0 29 Steel Deck - Conc Fill Grid A4 126 7344 18415 1407 0 30 Steel Deck - Conc Fill Grid A4 32 6763 3402 0 0 31 Timber Deck A5 1009 584802 20011 1957 0 38 Re Concrete Slab A2 1009 584802 20014 483 0 <td< td=""><td></td><td></td><td></td><td></td><td></td><td></td><td></td><td></td></td<>								
16 Re Conc Top Fininger A1 0 0 0 0 28 Steel Deck - Open Grid A4 71 7503 6629 469 0 30 Steel Deck - Othorborpic A4 72 7673 3492 0 0 31 Timber Deck A5 379 9698 20041 1957 0 38 Re Concrete Slab A5 7 334 483 0								
28 Steel Deck: -one, Fill Grid A4 126 7744 184153 1407 0 30 Steel Deck: -one, Fill Grid A4 32 6763 3492 0 0 31 Timber Deck A5 379 9688 20011 1957 0 38 Re Concrete Slab A2 1009 584802 20618 0 0 60 Other Deck A1 0 0 0 0 0 60 Other Deck A1 0 0 0 0 0 101 Steel Cold Box Girder D2 114 3638 12796 249 1 104 Pre Cidd Box Girder D1 0								
29 Steel Deck - Orthotropic A4 71 7503 669 0 30 Steel Deck - Orthotropic A5 329 9693 20041 1957 0 38 Re Concrete Slab A2 1009 584802 20613 0 0 36 Timber Slab A5 77 334 483 0 0 60 Other Deck A1 0 0 0 0 0 610 Steel Clad Box Girder D6 101 62383 11442 476 0 105 Re Clad Box Girder D7 5 142 1305 0 0 106 Oth Clad Box Girder D7 5 142 1305 0 0 0 107 Steel Opn Girder/Beam D2 629 253512 120076 7644 1052 110 Re Conc On Girder/Beam D7 228 67113 1228 3789 3122 111 Timber Open Girder/Beam D1 0 0 0 0 0 0								
30 Steel Deck - orthotropic A4 32 6763 3429 0 0 31 Timber Deck A2 1009 584802 20611 1957 0 36 Timber Slab A2 1009 584802 20618 0		•						
13 Timber Deck A5 329 9698 20041 1957 0 38 Re Concrets Slab A5 7 334 483 0 0 60 Other Deck A1 0 0 0 0 0 610 Other Slab A2 0 0 0 0 0 102 Steel Clsd Sox Girder D7 5 142 1305 0 0 0 105 Re Clsd Box Girder D7 5 142 1305 0 0 0 106 Oth Clsd Web/Box Girder D7 5 142 1305 0 0 0 107 Steel Opn Girder/Beam D2 629 253512 120014 3654 1652 110 Inber Open Girder/Beam D7 228 67113 1228 3789 3122 111 Timber Open Girder/Beam D1 0 0 0 0 0 0 0 0 0 0 0 0 0 0 0 0								
38 Re Concrete Slab A2 1009 584802 20.81 0 0 64 Timber Slab A5 7 334 483 0 0 60 Other Deck A1 0 0 0 0 0 0 101 Felds Box Girder D7 5 142 142 476 0		, i						
154 Timber Slab A5 7 334 483 0 0 60 Other Slab A1 0 0 0 0 0 102 Steel Ctsd Box Girder D6 114 26385 12796 249 1 104 Pre Ctsd Box Girder D7 5 142 1305 0 0 105 Re Ctsd Box Girder D7 5 142 1305 0 0 106 Oth Con Cirder/Beam D2 629 253512 120078 7041 143 107 Steel Opn Girder/Beam D7 228 67113 12288 3789 3122 110 Re Conc Opn Girder/Beam D1 0								
60 Other Deck A1 0 0 0 0 65 Other Slab A2 0 0 0 0 0 102 Steel Cld Box Girder D6 111 62439 1144 476 0 105 Re Cld Box Girder D1 0 0 0 0 0 106 Oth Cld WelyBox Girder D1 0 0 0 0 0 107 Steel Opn Girder/Beam D6 2505 3119874 60113 12288 7813 1228 114 Timber Open Girder/Beam D6 2505 3119874 60194 3674 1012 110 The Open Girder/Beam D1 0								
65 Other Slab A2 0 0 0 0 0 102 Steel Glad Box Girder D6 101 65439 11442 476 0 105 Re Clad Box Girder D7 5 142 1305 0 0 106 Oth Cold Web/Box Girder D1 0 0 0 0 0 107 Steel Opn Girder/Beam D2 629 253512 12078 7041 143 108 Re Conc Opn Conc Girder/Beam D7 228 67113 12288 3789 312 111 Timber Open Girder/Beam D1 0								
102 Steel Cisd Box Girder D6 101 66489 1142 476 0 104 Pre Cisd Box Girder D7 5 142 1305 0 0 105 Re Cisd Box Girder D1 0 0 0 0 0 0 0 106 Oct Cisd Web/Box Girder D1 0								
104 Pre Cled Box Girder D6 101 62439 11442 476 0 105 Re Clsd Box Girder D1 0 0 0 0 107 Steel Opn Girder/Beam D2 629 253512 20078 7041 143 109 Pre Opn Conc Girder/Beam D7 228 67131 12288 3789 312 111 Timber Open Girder/Beam D1 0 </td <td></td> <td></td> <td></td> <td></td> <td></td> <td></td> <td></td> <td></td>								
105 Re Clad Box Girder D7 5 142 1305 0 0 106 Othr Clad Web/Box Girder D1 0 0 0 0 0 107 Steel Opn Girder/Ream D2 629 253512 120078 7041 143 109 Pre Opn Conc Girder/Ream D7 228 67113 1228 3789 3122 111 Timber Open Girder/Ream D1 0 <td></td> <td></td> <td></td> <td></td> <td></td> <td></td> <td></td> <td></td>								
106 Oth Cist Web/Box Girder D1 0 0 0 0 107 Steel Opn Girder/Beam D2 629 253512 120078 7041 143 109 Pre Opn Conc Girder/Beam D7 228 67113 12288 3789 3121 1111 Timber Open Girder/Beam D1 0								
107 Steel Opn Ginder/Beam D2 629 253512 120078 7041 143 109 Pre Opn Conc Girder/Beam D6 2505 3119874 60194 3674 1052 111 Timber Open Girder/Beam D7 228 67113 12288 3789 312 111 Timber Open Girder/Beam D1 0								
100 Pre Opn Conc Girder/Beam D6 2505 3119714 60194 3674 1052 110 Re Conc Opn Girder/Beam D7 228 67113 12288 3789 312 111 Timber Open Girder/Beam D1 0		-		629	253512		7041	143
111 Timber Open Girder/Beam D8 368 80471 1200 508 76 112 Other Open Girder/Beam D1 0 <		•						1052
112 Other Open Girder/Beam D1 0 0 0 0 0 113 Steel Stringer D3 106 43.16 72.27 332.5 91.7 115 Pre Conc Stringer D7 0 0 0 0 0 116 Re Conc Stringer D1 0 0 0 0 0 117 Timber Stringer D1 0 0 0 0 0 0 118 Other Stringer D1 0 0 0 0 0 0 0 120 Steel Tuss D5 70 95.7 43.46 38.8 0 135 Timber Truss D1 0 0 0 0 0 0 141 Stl Arch D5 1 0 0 0 0 0 0 0 142 Other Arch D7 0 0 0 0 0 0 0 0 0 0 0 0 0 0 0 0	110	•	D7	228	67113	12288	3789	312
113 Steel Stringer D3 106 48316 7227 3325 917 115 Prc Conc Stringer D6 0 0 0 0 0 116 Re Conc Stringer D7 0 0 0 0 0 0 118 Other Stringer D1 0 0 0 0 0 0 120 Steel Tuss D5 70 9597 4346 388 0 <td< td=""><td>111</td><td>Timber Open Girder</td><td>D8</td><td>368</td><td>80471</td><td>12040</td><td>508</td><td>76</td></td<>	111	Timber Open Girder	D8	368	80471	12040	508	76
115 Pre Conc Stringer D6 0 0 0 0 116 Re Conc Stringer D7 0 0 0 0 117 Timber Stringer D1 0 0 0 0 118 Other Stringer D1 0 0 0 0 120 Steel Tuss D5 70 9597 4346 388 0 135 Timber Truss D8 0 0 0 0 0 0 136 Other Truss D1 0 0 0 0 0 0 141 Stl Arch D5 1 0 0 0 0 0 142 Other Arch D1 0 0 0 0 0 0 143 Pre Conc Arch D7 0 0 0 0 0 0 144 Re Conc Arch D7 0 0 0 0 0 0 145 Masonry Arch D7 0 0 0	112	Other Open Girder/Beam	D1	0	0	0	0	0
116 Re Conc Stringer D7 0 0 0 0 117 Timber Stringer D1 0 0 0 0 118 Other Stringer D1 0 0 0 0 0 120 Steel Tuss D5 70 9597 4346 388 0 135 Timber Truss D1 0 0 0 0 0 136 Other Truss D1 0 0 0 0 0 141 Stl Arch D5 1 0 0 0 0 0 142 Other Arch D6 0 0 0 0 0 0 143 Pre Conc Arch D7 24 331 334 56 0 144 Re Conc Arch D7 0 0 0 0 0 145 Masony Arch D7 0 0 0 0 0 0 145 Masony Arch D7 6 534 117 0 <td>113</td> <td>Steel Stringer</td> <td>D3</td> <td>106</td> <td>48316</td> <td>7227</td> <td>3325</td> <td>917</td>	113	Steel Stringer	D3	106	48316	7227	3325	917
117 Timber Stringer D8 3 439 0 0 0 118 Other Stringer D1 0 0 0 0 0 0 120 Steel Tuss D5 70 9597 4346 388 0 135 Timber Truss D8 0 0 0 0 0 0 141 Stl Arch D5 1 0 291 61 0 141 Stl Arch D6 0 0 0 0 0 143 Pre Conc Arch D7 24 331 334 56 0 144 Re Conc Arch D7 0 0 0 0 0 0 144 Bte Conc Arch D7 0 0 0 0 0 0 0 147 Stl Main Cables D2 0 0 0 0 0 0 0 152 Steel Floor Beam D2 D7 17781 9721 1031 13 1	115	Pre Conc Stringer	D6	0	0	0	0	0
118 Other Stringer D1 0 0 0 0 120 Steel Tuss D5 70 9597 4346 388 0 135 Timber Truss D1 0 0 0 0 0 136 Other Truss D1 0 0 0 0 0 141 Stl Arch D5 1 0 291 61 0 142 Other Arch D6 0 0 0 0 0 143 Pre Conc Arch D6 0 0 0 0 0 144 Re Conc Arch D7 24 331 334 56 0 145 Masonry Arch D7 0 0 0 0 0 0 0 146 Timber Arch D8 0 0 0 0 0 0 0 0 147 Stl Main Cables D2 0 0 0 0 0 0 0 0 0 0 0	116	Re Conc Stringer	D7	0	0	0	0	0
120 Steel Tuss D5 70 9597 4346 388 0 135 Timber Truss D8 0 0 0 0 0 136 Other Truss D1 0 0 0 0 0 141 Stl Arch D5 1 0 291 61 0 142 Other Arch D1 0 0 0 0 0 143 Re Conc Arch D7 24 331 334 56 0 144 Re Conc Arch D7 0 0 0 0 0 145 Masonry Arch D7 0 0 0 0 0 0 146 Timber Arch D8 0 0 0 0 0 0 0 147 Stt Hi Main Cables D2 0 0 0 0 0 0 0 0 0 0 0 0	117	Timber Stringer	D8	3	439	0	0	0
135 Timber Truss D8 0 0 0 0 136 Other Truss D1 0 0 0 0 141 Stl Arch D5 1 0 291 61 0 142 Other Arch D1 0 0 0 0 0 143 Pre Conc Arch D6 0 0 0 0 0 144 Re Conc Arch D7 24 331 334 56 0 145 Masonry Arch D7 0 0 0 0 0 0 146 Timber Arch D8 0 0 0 0 0 0 148 Sec Steel Cables D2 0 0 0 0 0 0 149 Otr Secondary Cable D1 0		0						
136 Other Truss D1 0 0 0 0 141 Stl Arch D5 1 0 291 61 0 142 Other Arch D1 0 0 0 0 0 143 Pre Conc Arch D7 24 331 334 56 0 144 Re Conc Arch D7 0 0 0 0 0 145 Masonry Arch D7 0 0 0 0 0 146 Timber Arch D8 0 0 0 0 0 148 Sec Steel Cables D2 6 534 117 0 0 148 Sec Steel Cables D2 0 0 0 0 0 154 Prestress Floor Beam D2 175 17781 9721 1031 13 154 Prestress Floor Beam D7 6 1317 29 4 0 155 Re Conc Floor Beam D7 6 1317 29								
141 Stl Arch D5 1 0 291 61 0 142 Other Arch D1 0 0 0 0 0 143 Pre Conc Arch D7 24 331 334 56 0 145 Masonry Arch D7 0 0 0 0 0 146 Timber Arch D8 0 0 0 0 0 147 Stl Main Cables D2 6 534 117 0 0 148 See Steel Cables D2 0 0 0 0 0 149 Otr Secondary Cable D1 0 0 0 0 0 148 See Steel Cables D2 175 17781 9721 1031 133 154 Prestress Floor Beam D7 6 1317 29 4 0 155 Re Conc Floor Beam D1 0 0 0 0 0 0 0 156 Timber Floor Beam D1								
142 Other Arch D1 0 0 0 0 143 Pre Conc Arch D6 0 0 0 0 144 Re Conc Arch D7 24 331 334 56 0 144 Re Conc Arch D7 0 0 0 0 0 0 145 Masonry Arch D7 0 0 0 0 0 0 146 Timber Arch D8 0 0 0 0 0 148 Sec Steel Cables D2 6 534 117 0 0 149 Ot secondary Cable D1 0 0 0 0 0 153 Steel Floor Beam D2 175 17781 9721 1031 13 154 Prestress Floor Beam D7 6 1317 29 4 0 155 Re Conc Floor Beam D1 0 0 0 0 0 155 Re Conc Rolman F1 0 0 0<								
143 Pre Conc Arch D6 0 0 0 0 144 Re Conc Arch D7 24 331 334 56 0 145 Masonry Arch D7 0 0 0 0 0 146 Timber Arch D8 0 0 0 0 0 147 Stl Main Cables D2 6 534 117 0 0 148 Sec Steel Cables D2 0 0 0 0 0 148 Sec Steel Floor Beam D2 175 17781 9721 1031 13 154 Prestress Floor Beam D6 1 4106 0 0 0 155 Re Conc Floor Beam D7 6 1317 29 4 0 155 Re Conc Floor Beam D8 0 0 0 0 0 156 Timber Floor Beam D1 0 0 0 0 0 157 Other Floor Beam D2 4 8								
144 Re Conc Arch D7 24 331 334 56 0 145 Masonry Arch D7 0 0 0 0 0 146 Timber Arch D8 0 0 0 0 0 147 Stl Main Cables D2 6 534 117 0 0 148 Sec Steel Cables D2 0 0 0 0 0 149 Otr Secondary Cable D1 0 0 0 0 0 152 Steel Floor Beam D2 175 17781 9721 1031 13 154 Prestress Floor Beam D7 6 1317 29 4 0 155 Re Conc Floor Beam D7 6 1317 29 4 0 155 Timber Floor Beam D1 0 0 0 0 0 161 Stl Pin Pin/Hah both D2 2 0 0 0 0 203 Other Column F1 0 <td< td=""><td></td><td></td><td></td><td></td><td></td><td></td><td></td><td></td></td<>								
145 Masonry Arch D7 0 0 0 0 146 Timber Arch D8 0 0 0 0 147 Stl Main Cables D2 6 534 117 0 0 148 Sec Steel Cables D2 0 0 0 0 0 149 Otr Secondary Cable D1 0 0 0 0 0 152 Steel Floor Beam D2 175 17781 9721 1031 13 154 Prestress Floor Beam D6 1 4106 0 0 0 155 Re Conc Floor Beam D7 6 1317 29 4 0 155 Timber Floor Beam D1 0 0 0 0 0 161 Stl Pin Pin/Han both D2 4 8 50 6 0 162 Stl Gus Plate D2 0 0 0 0 0 202 Steel Column F3 0 0 0 0 <td></td> <td></td> <td></td> <td></td> <td></td> <td></td> <td></td> <td></td>								
146 Timber Arch D8 0 0 0 0 0 147 Stl Main Cables D2 6 534 117 0 0 148 Sec Steel Cables D2 0 0 0 0 0 149 Otr Secondary Cable D1 0 0 0 0 0 152 Steel Floor Beam D2 175 17781 9721 1031 13 154 Prestress Floor Beam D6 1 4106 0 0 0 155 Re Conc Floor Beam D7 6 1317 29 4 0 156 Timber Floor Beam D1 0 0 0 0 0 156 Timber Jhaboth D2 4 8 50 6 0 161 Stl Pin Pin/Han both D2 4 8 0 0 0 0 202 Steel Column F1 0 0 0 0 0 0 203 Other Column F3 </td <td></td> <td></td> <td></td> <td></td> <td></td> <td></td> <td></td> <td></td>								
147 Stl Main Cables D2 6 534 117 0 0 148 Sec Steel Cables D2 0 0 0 0 0 149 Otr Secondary Cable D1 0 0 0 0 0 154 Prestress Floor Beam D2 175 17781 9721 1031 13 154 Prestress Floor Beam D6 1 4106 0 0 0 155 Re Conc Floor Beam D6 1 4106 0 0 0 155 Re Conc Floor Beam D7 6 1317 29 4 0 156 Timber Floor Beam D7 6 1317 29 4 0 156 Timber Floor Beam D1 0 0 0 0 0 157 Other Floor Beam D1 0 0 0 0 0 162 Stl Gus Plate D2 4 8 50 6 0 202 Steel Column F1 0<		-						
148 Sec Steel Cables D2 0 0 0 0 149 Otr Secondary Cable D1 0 0 0 0 152 Steel Floor Beam D2 175 17781 9721 1031 13 154 Prestress Floor Beam D6 1 4106 0 0 0 155 Re Conc Floor Beam D7 6 1317 29 4 0 156 Timber Floor Beam D7 6 1317 29 4 0 156 Timber Floor Beam D1 0 0 0 0 0 161 Stl Pin Pin/Han both D2 4 8 50 6 0 162 Stl Gus Plate D2 0 0 0 0 0 202 Steel Column F1 0 0 0 0 0 203 Other Column F3 0 0 0 0 0 0 204 Pre Conc Column F3 0 0 <t< td=""><td></td><td></td><td></td><td></td><td></td><td></td><td></td><td></td></t<>								
149 Otr Secondary Cable D1 0 0 0 0 152 Steel Floor Beam D2 175 17781 9721 1031 13 154 Prestress Floor Beam D6 1 4106 0 0 0 155 Re Conc Floor Beam D7 6 1317 29 4 0 155 Re Conc Floor Beam D7 6 1317 29 4 0 156 Timber Floor Beam D8 0 0 0 0 0 157 Other Floor Beam D1 0 0 0 0 0 157 Other Floor Beam D2 4 8 50 6 0 161 Stl Pin Pin/Han both D2 4 8 50 6 0 202 Steel Column F1 0 0 0 0 0 203 Other Column F2 0 0 0 0 0 0 204 Pre Conc Column F3 0								
152 Steel Floor Beam D2 175 17781 9721 1031 13 154 Prestress Floor Beam D6 1 4106 0 0 0 155 Re Conc Floor Beam D7 6 1317 29 4 0 156 Timber Floor Beam D8 0 0 0 0 0 157 Other Floor Beam D1 0 0 0 0 0 161 Stl Fin Pin/Han both D2 4 8 50 6 0 162 Stl Gus Plate D2 0 0 0 0 0 202 Steel Column F1 0 0 0 0 0 203 Other Column F3 0 0 0 0 0 204 Pre Conc Column F3 0 0 0 0 0 205 Re Conc Column F3 0 0 0 0 0 0 205 Re Conc Column F3 289								
154 Prestress Floor Beam D6 1 4106 0 0 0 155 Re Conc Floor Beam D7 6 1317 29 4 0 156 Timber Floor Beam D8 0 0 0 0 0 157 Other Floor Beam D1 0 0 0 0 0 161 Stl Pin Pin/Han both D2 4 8 50 6 0 162 Stl Gus Plate D2 0 0 0 0 0 202 Steel Column F1 0 0 0 0 0 203 Other Column F3 0 0 0 0 0 204 Pre Conc Column F2 0 0 0 0 0 205 Re Conc Column F3 0 0 0 0 0 206 Tim Col or Pile Ext F8 0 0 0 0 0 206 Tim Col or Pier Wall F3 289 11022		-						
155 Re Conc Floor Beam D7 6 1317 29 4 0 156 Timber Floor Beam D8 0 0 0 0 0 157 Other Floor Beam D1 0 0 0 0 0 161 Stl Pin Pin/Han both D2 4 8 50 6 0 162 Stl Gus Plate D2 0 0 0 0 0 202 Steel Column F1 0 0 0 0 0 203 Other Column F3 0 0 0 0 0 204 Pre Conc Column F2 0 0 0 0 0 205 Re Conc Column F3 0 0 0 0 0 206 Tim Col or Pile Ext F8 0 0 0 0 0 206 Tim Col or Pile Ext F8 0 0 0 0 0 208 Timber Trestle F8 0 0 0								
156 Timber Floor Beam D8 0 0 0 0 0 157 Other Floor Beam D1 0 0 0 0 0 161 Stl Pin Pin/Han both D2 4 8 50 6 0 162 Stl Gus Plate D2 0 0 0 0 0 202 Steel Column F1 0 0 0 0 0 203 Other Column F3 0 0 0 0 0 204 Pre Conc Column F2 0 0 0 0 0 205 Re Conc Column F3 0 0 0 0 0 206 Tim Col or Pile Ext F8 0 0 0 0 0 207 Stl Tower F1 0 0 0 0 0 0 208 Timber Trestle F8 0 0 0 0 0 0 210 Re Conc Pier Wall F3 289 110								
157 Other Floor Beam D1 0 0 0 0 0 161 Stl Pin Pin/Han both D2 4 8 50 6 0 162 Stl Gus Plate D2 0 0 0 0 0 202 Steel Column F1 0 0 0 0 0 203 Other Column F3 0 0 0 0 0 204 Pre Conc Column F2 0 0 0 0 0 205 Re Conc Column F3 0 0 0 0 0 206 Tim Col or Pile Ext F8 0 0 0 0 0 206 Timber Trestle F8 0 0 0 0 0 208 Timber Trestle F8 0 0 0 0 0 210 Re Conc Pier Wall F3 289 11022 1221 609 5 211 Other Pier Wall F8 0 0 0								
161 Stl Pin Pin/Han both D2 4 8 50 6 0 162 Stl Gus Plate D2 0 0 0 0 0 202 Steel Column F1 0 0 0 0 0 203 Other Column F3 0 0 0 0 0 204 Pre Conc Column F2 0 0 0 0 0 205 Re Conc Column F3 0 0 0 0 0 206 Tim Col or Pile Ext F8 0 0 0 0 0 207 Stl Tower F1 0 0 0 0 0 208 Timber Trestle F8 0 0 0 0 0 210 Re Conc Pier Wall F3 289 11022 1221 609 5 211 Other Pier Wall F3 0 0 0 0 0 212 Timber Pier Wall F8 0 0 0		Other Floor Beam		0	0	0	0	0
202 Steel Column F1 0 0 0 0 0 203 Other Column F3 0 0 0 0 0 204 Pre Conc Column F2 0 0 0 0 0 205 Re Conc Column F3 0 0 0 0 0 206 Tim Col or Pile Ext F8 0 0 0 0 0 207 Stl Tower F1 0 0 0 0 0 208 Timber Trestle F8 0 0 0 0 0 208 Timber Trestle F3 289 11022 1221 609 5 210 Re Conc Pier Wall F3 0 0 0 0 0 211 Other Pier Wall F3 0 0 0 0 0 212 Timber Pier Wall F8 0 0 0 0 0 213 Masonry Pier Wall F3 0 0 0 <td< td=""><td></td><td>Stl Pin Pin/Han both</td><td></td><td>4</td><td></td><td></td><td></td><td>0</td></td<>		Stl Pin Pin/Han both		4				0
203 Other Column F3 0 0 0 0 0 204 Pre Conc Column F2 0 0 0 0 0 205 Re Conc Column F3 0 0 0 0 0 206 Tim Col or Pile Ext F8 0 0 0 0 0 207 Stl Tower F1 0 0 0 0 0 208 Timber Trestle F8 0 0 0 0 0 210 Re Conc Pier Wall F3 289 11022 1221 609 5 211 Other Pier Wall F3 0 0 0 0 212 Timber Pier Wall F8 0 0 0 0 212 Timber Pier Wall F3 0 0 0 0 0 213 Masonry Pier Wall F3 0 0 0 0 0 215 Re Conc Abutment F5 4613 152386 4071 1066	162	Stl Gus Plate	D2	0	0	0	0	0
204 Pre Conc Column F2 0 0 0 0 0 205 Re Conc Column F3 0 0 0 0 0 0 206 Tim Col or Pile Ext F8 0 0 0 0 0 0 207 Stl Tower F1 0 0 0 0 0 0 208 Timber Trestle F8 0 0 0 0 0 0 210 Re Conc Pier Wall F3 289 11022 1221 609 5 211 Other Pier Wall F3 0 0 0 0 0 212 Timber Pier Wall F8 0 0 0 0 0 212 Timber Pier Wall F8 0 0 0 0 0 213 Masonry Pier Wall F3 0 0 0 0 0 215 Re Conc Abutment F5 4613 152386 4071 1066 4	202	Steel Column	F1	0	0	0	0	0
205 Re Conc Column F3 0 0 0 0 0 206 Tim Col or Pile Ext F8 0 0 0 0 0 207 Stl Tower F1 0 0 0 0 0 208 Timber Trestle F8 0 0 0 0 0 208 Re Conc Pier Wall F3 289 11022 1221 609 5 211 Other Pier Wall F3 0 0 0 0 0 212 Timber Pier Wall F3 0 0 0 0 0 213 Masonry Pier Wall F3 0 0 0 0 0 215 Re Conc Abutment F5 4613 152386 4071 1066 4	203	Other Column	F3	0	0	0	0	0
206 Tim Col or Pile Ext F8 0 0 0 0 0 207 Stl Tower F1 0 0 0 0 0 208 Timber Trestle F8 0 0 0 0 0 210 Re Conc Pier Wall F3 289 11022 1221 609 5 211 Other Pier Wall F3 0 0 0 0 0 212 Timber Pier Wall F3 0 0 0 0 0 213 Masonry Pier Wall F3 0 0 0 0 0 215 Re Conc Abutment F5 4613 152386 4071 1066 4	204	Pre Conc Column	F2	0	0	0	0	0
207 Stl Tower F1 0 0 0 0 0 208 Timber Trestle F8 0 0 0 0 0 210 Re Conc Pier Wall F3 289 11022 1221 609 5 211 Other Pier Wall F3 0 0 0 0 0 212 Timber Pier Wall F8 0 0 0 0 0 213 Masonry Pier Wall F3 0 0 0 0 0 215 Re Conc Abutment F5 4613 152386 4071 1066 4	205	Re Conc Column	F3	0	0	0	0	0
208 Timber Trestle F8 0 0 0 0 0 210 Re Conc Pier Wall F3 289 11022 1221 609 5 211 Other Pier Wall F3 0 0 0 0 0 212 Timber Pier Wall F3 0 0 0 0 0 213 Masonry Pier Wall F3 0 0 0 0 0 215 Re Conc Abutment F5 4613 152386 4071 1066 4	206	Tim Col or Pile Ext	F8	0	0	0	0	0
210 Re Conc Pier Wall F3 289 11022 1221 609 5 211 Other Pier Wall F3 0 0 0 0 0 212 Timber Pier Wall F8 0 0 0 0 0 213 Masonry Pier Wall F3 0 0 0 0 0 215 Re Conc Abutment F5 4613 152386 4071 1066 4	207	Stl Tower		0	0	0	0	0
211 Other Pier Wall F3 0 0 0 0 212 Timber Pier Wall F8 0 0 0 0 213 Masonry Pier Wall F3 0 0 0 0 215 Re Conc Abutment F5 4613 152386 4071 1066 4	208	Timber Trestle		0	0	0	0	
212 Timber Pier Wall F8 0 0 0 0 213 Masonry Pier Wall F3 0 0 0 0 0 215 Re Conc Abutment F5 4613 152386 4071 1066 4								
213 Masonry Pier Wall F3 0 0 0 0 0 215 Re Conc Abutment F5 4613 152386 4071 1066 4								
215 Re Conc Abutment F5 4613 152386 4071 1066 4								
		-						
216 Limber Abutment F8 458 3925 1740 126 26								
	216	limber Abutment	F8	458	3925	1740	126	26

		Count and quantity of element inspections migrated					
				Quantity by co			
	number and name	Group	Count	State 1	State 2	State 3	State 4
217	Masonry Abutment	F5	0	0	0	0	0
218 219	Other Abutments Stl Abutment	F5 F1	32 0	312 0	184 0	33 0	0 0
219	Re Conc Pile Cap/Ftg	FI F7	402	3157	2487	881	2
225	Steel Pile	F1	309	4433	2244	797	376
226	Pre Conc Pile	F2	2002	61866	23021	7656	348
227	Re Conc Pile	F3	2049	28888	5973	3769	120
228	Timber Pile	F8	588	8487	3733	617	140
229	Other Pile	F3	0	0	0	0	0
231	Steel Pier Cap	F1	112	3083	1002	83	5
233	Pre Conc Pier Cap	F2	26	3541	17	4	3
234	Re Conc Pier Cap	F6	3977	370991	18021	2729	68
235 236	Timber Pier Cap Other Pier Cap	F8 F6	443 0	7606 0	1744 0	157 0	46 0
230	Steel Culvert	G2	135	2025	2676	1114	120
240	Re Conc Culvert	G1	1490	50299	68082	17490	388
242	Timber Culvert	G2	0	0	0	0	0
243	Other Culvert	G2	0	0	0	0	0
244	Masonry Culvert	G1	4	88	70	0	0
245	Pre Concrete Culvert	G1	0	0	0	0	0
300	Strip Seal Exp Joint	B1	403	11761	10519	0	378
301	Pourable Joint Seal	B2	3646	171391	60750	0	24740
302	Compressn Joint Seal	B3	678	11006	28203	0	9448
303	Assem Jnt With Seal	B4	173	6454	1715	0	418
304 305	Open Expansion Joint Assem Jnt Wthut Seal	B5 B5	210 0	14265 0	4087 0	0 0	270 0
305	Other Joint	B5 B6	76	2605	700	293	0
310	Elastomeric Bearing	E1	2761	206064	30853	0	276
311	Moveable Bearing	E2	669	18662	6800	0	1461
312	Enclosed Bearing	E2	2	64	0	0	0
313	Fixed Bearing	E2	654	16175	6216	0	608
314	Pot Bearing	E2	166	2199	780	0	9
315	Disk Bearing	E2	5	50	8	0	0
316	Other Bearing	E2	0	0	0	0	0
320 321	Pre Conc Appr Slab	A6 A6	3 4231	140 807968	46 171461	93 23806	0 1182
321	Re Conc Approach Slab Metal Bridge Railing	C2	4231 800	807968	6032	23806	1182
331	Re Conc Bridge Railing	C3	3937	1101503	61180	1552	65
332	Timb Bridge Railing	C4	107	2916	1571	0	73
333	Other Bridge Railing	C5	1310	222234	13699	0	1838
334	Masry Bdge Rling	C3	0	0	0	0	0
510	Wearing Surfaces	P1	1070	416352	10264	0	0
520	Conc Re Prot Sys	P5	87	14406	0	0	0
521	Conc Prot Coating	P2	0	0	0	0	0
8097	PS/RC Hybrid Slab	A3	0	0	0	0	0
8098	Conc Deck on PC Pane	A2	146	115042	273595	0	0
8099 8199	Sonovoid Duct	A3 D6	447 0	144490 0	185667 0	1246 0	0 0
8199	Hollow Core Pile	F2	51	14969	6105	105	0
8290	Channel	H1	4937	2208	2190	525	19
8298	Pile Jacket Bare	11	461	4721	3799	1654	268
8386	Steel Fender/Dolphin System	13	15	655	506	335	223
8387	Prestressed Conc Fender/Dolphin	13	139	12698	1763	1139	34
8388	RC Conc Fender Dolphin System	13	1	3	0	0	0
8389	Timber Fender/Dolphin System	13	50	1160	1000	1239	208
8390	Other Fender/Dolphin System	13	10	768	94	0	0
8393	Other Material Bulkhead/Seawall	13	143	5304	1658	2940	249
8394 8305	RC Conc Abutment Slope Prot	14	1580	956262	34816	5135	160
8395 8396	Timber Abutment Slope Protection Other Abutment Slope Protection	15 16	377 2571	5196 1012956	1524 155818	250 9726	8 4113
8396	Metal Drainage System	10	53	1012956	46	25	4113
8398	Other Material Drainage System	17	237	864	267	121	99
					207		

Table 4.1. Grouping of new element definitions (cont'd)

			Count ar	nd quantity of	element inspe	ections migrat	ed
				Q	uantity by cor	dition state	
Element r	number and name	Group	Count	State 1	State 2	State 3	State 4
8474	Wingwall/Retaining Wall Metal Uncoated	J1	167	2587	1744	1798	85
8475	R/Conc Walls	J2	5106	118003	13676	4784	113
8476	Wingwall/Retaining Wall Timber	J3	467	4808	1336	892	309
8477	Wingwall/Retaining Wall Other Material	J4	156	2941	1506	437	63
8478	Mechanically Stabilized Earth Wall	J5	670	52762	1921	260	9
8480	Mast arm foundation	K1	1449	3512	819	12	2
8481	Vertical mast arm member - metal	K1	1052	1500	1496	32	12
8483	Vertical mast arm member - Concrete	K1	5	9	1	0	0
8484	Horizontal mast arm member - metal	K1	590	950	1135	39	3
8487	Overlane Sign Struct Horiz Member Metal	K1	2541	38227	6683	17	2
8488	Overlane Sign Struct Vert Member Metal	K1	1316	14811	1383	18	0
8489	Overlane Sign Structure Foundation	K1	3695	3766	926	39	3
8491	RC Overlane Sign Vertical	K1	0	0	0	0	0
8496	High Mast Light Poles Metal Coated	K1	1049	756	276	11	6
8499	High Mast Light Pole Foundations	K1	1671	1335	301	32	3
8516	Painted Steel	P2	7832	947006	0	0	0
8517	Weathering Steel	P3	434	87490	0	0	0
8518	Galvanized Steel	P4	2041	189358	0	0	0
8519	Other Steel Coating	P4	0	0	0	0	0
8540	Open Gearing	L1	57	151	190	6	0
8541	Speed Reducers	L1	50	114	39	1	0
8542	Shafts	L1	57	445	53	0	0
8543	Shaft Bearings and Shaft Couplings	L1	57	856	217	8	0
8544	Brakes	L2	54	201	32	17	0
8545	Emergency Drive and Back Up Power System	L3	62	62	20	5	1
8546	Span Drive Motors	L3	45	127	8	2	0
8547	Hydraulic Power Units	L4	32	33	35	2	0
8548	, Hydraulic Piping System	L5	32	43	20	2	0
8549	Hydraulic Cylinders/Motors/Rotary Actuators	L4	27	120	18	14	4
8550	Hopkins Frame	L6	12	14	6	3	0
8560	Span Locks/Toe Locks/Heel Stops/Tail Locks	L7	70	25	105	27	2
8561	Live Load Shoes/Strike Plates/Buffer Cylinders	L8	71	162	145	1	0
8562	Counterweight Support	L6	72	172	58	30	0
8563	Access Ladder & Platforms	L6	162	1236	174	67	2
8564	Counterweight	L9	73	103	23	16	0
8565	Trunnion/Straight and Curved Track	L9	70	165	109	14	0
8570	Transformers & Thyristors	M1	57	108	1	0	0
8571	Submarine Cable	M2	65	212	11	2	0
8572	Conduit & Junction Boxes	L5	161	145	49	12	0
8573	Programmable Logic Controllers	M1	43	41	6	3	0
8574	Control Console	M3	63	50	13	6	0
8580	Navigational Light System	M4	253	296	56	11	0
8581	Operator Facilities	M5	60	56	5	2	0
8582	Lift Bridge Specific Equipment	M6	8	0	7	1	0
8583	Swing Bridge Specific Equipment	M6	3	0	2	0	0
8590	Resistance Barriers	M7	15	20	7	0	0
8591	Warning Gates	M7	70	162	, 91	0	0
8591	Traffic Signal	M8	70	134	10	0	0
0332		110	70	104	10	1	0

Table 4.2. Element groups and migrated conditions

	Count and percent by state of element inspections migrated									
			ercent by con							
Element group	Count	State 1	State 2	State 3	State 4					
A1- Concrete deck	3324	97.12	2.88	0.00	0.00					
A2- Concrete slab	1155	70.40	29.60	0.00	0.00					
A3- Prestressed concrete slab	447	43.60	56.02	0.38	0.00					
A4- Steel deck	229	41.54	54.85	3.60	0.00					
A5- Timber deck/slab	336 4234	30.86 80.43	63.12 17.07	6.02 2.38	0.00 0.12					
A6- Approach slabs B1- Strip Seal expansion joint	4234	80.43 51.91	46.43	2.38	1.67					
B2- Pourable joint seal	3646	66.72	23.65	0.00	9.63					
B3- Compression joint seal	678	22.62	57.96	0.00	19.42					
B4- Assembly joint/seal	173	75.16	19.97	0.00	4.87					
B5- Open expansion joint	210	76.60	21.95	0.00	1.45					
B6- Other expansion joint	76	72.40	19.46	8.13	0.00					
C1- Uncoated metal rail	0									
C2- Coated metal rail	800	93.06	6.79	0.13	0.02					
C3- Reinforced concrete railing	3937	94.61	5.25	0.13	0.01					
C4- Timber railing	107	63.94	34.45	0.00	1.61					
C5- Other railing	1310	93.47	5.76	0.00	0.77					
D1- Unpainted steel super/substructure	0									
D2- Painted girder/floorbeam/cable/p&h	928	67.08	31.07	1.81	0.03					
D3- Painted steel stringer	106	80.82	12.09	5.56	1.53					
D4- Painted steel truss bottom	0	65.26	24 50	2.00	0.00					
D5- Painted steel truss/arch top	71 2607	65.36	31.58	3.06	0.00					
D6- Prestressed concrete superstr		97.65 79.18	2.20	0.13 4.42	0.03					
D7- Reinforced concrete superstructure D8- Timber superstructure	263 371	79.18 86.50	16.04 12.87	4.42 0.54	0.36 0.08					
E1- Elastomeric bearings	2761	86.88	13.01	0.04	0.08					
E2- Metal bearings	1496	70.05	26.03	0.00	3.92					
F1- Painted steel substructure	421	62.52	20.05	7.32	3.17					
F2- Prestressed column/pile/cap	2079	68.33	24.77	6.60	0.30					
F3- Reinforced concrete column/pile	2338	77.33	13.94	8.48	0.24					
F5- Reinforced concrete abutment	4645	96.61	2.69	0.70	0.00					
F6- Reinforced concrete cap	3977	94.69	4.60	0.70	0.02					
F7- Pile cap/footing	402	48.37	38.10	13.50	0.03					
F8- Timber substructure	1489	70.62	25.46	3.18	0.75					
G1- Reinforced concrete culverts	1494	36.94	49.96	12.82	0.28					
G2- Metal and other culverts	135	34.12	45.08	18.77	2.03					
H1- Channel	4937	44.68	44.31	10.62	0.38					
I1- Pile jacket w/o cathodic protection	461	45.21	36.38	15.84	2.57					
I2- Pile jacket with cathodic protection	0	64 99	15 50	17.00						
I3- Fender/dolphin/bulkhead/seawall	358	64.39	15.70	17.68	2.23					
I4- Reinforced conc slope protectionI5- Timber slope protection	1580 377	95.97 74.46	3.49 21.84	0.52 3.58	0.02 0.12					
I6- Other (incl asphalt) slope protection	2571	85.65	13.18	0.82	0.12					
I7- Drainage system - other materials	290	62.91	19.28	9.00	8.81					
I7- Drainage system - metal	290	62.91	19.28	9.00	8.81					
J1- Uncoated metal wall	167	41.63	28.07	28.93	1.37					
J2- Reinforced concrete wall	5106	86.40	10.01	3.50	0.08					
J3- Timber wall	467	65.45	18.19	12.15	4.21					
J4- Other (incl masonry) wall	156	59.44	30.45	8.84	1.27					
J5- Mechanically stabilized earth wall	670	96.01	3.50	0.47	0.02					
K1- Sign structures/hi-mast light poles	13368	83.04	16.67	0.26	0.04					
K1- Sign str/hi-mast light poles (coated)	928	67.08	31.07	1.81	0.03					
L1- Moveable bridge mechanical	221	75.29	23.99	0.72	0.00					
L2- Moveable bridge brakes	54	80.40	12.80	6.80	0.00					
L3- Moveable bridge motors	107	84.00	12.44	3.11	0.44					
L4- Moveable bridge hydraulic power	59	67.70	23.45	7.08	1.77					
L5- Moveable bridge pipe and conduit	193	69.37	25.46	5.17	0.00					
L6- Moveable bridge structure	246	80.70	13.51	5.68	0.11					
L7- Moveable bridge locks	70	15.72	66.04	16.98	1.26					
L8- Moveable bridge live load items	71	52.60	47.08	0.32	0.00					

Table 4.2. Element groups and migrated conditions (cont'd)

	Count and percent by state of element inspections migrated									
		Р	ercent by con	dition state						
Element group	Count	State 1	State 2	State 3	State 4					
L9- Moveable bridge cw/trunion/track	143	62.33	30.70	6.98	0.00					
M1- Moveable bridge electronics	100	93.71	4.40	1.89	0.00					
M2- Moveable bridge submarine cable	65	94.22	4.89	0.89	0.00					
M3- Moveable bridge control console	63	72.46	18.84	8.70	0.00					
M4- Moveable bridge navigational lights	253	81.54	15.43	3.03	0.00					
M5- Moveable bridge operator facilities	60	88.89	7.94	3.17	0.00					
M6- Moveable bridge misc equipment	11	9.09	81.82	9.09	0.00					
M7- Moveable bridge barriers/gates	85	65.00	35.00	0.00	0.00					
M8- Moveable bridge traffic signals	70	92.41	6.90	0.69	0.00					
P1- Deck wearing surface	1070	97.59	2.41	0.00	0.00					
P2- Paint on steel or stain on concrete	9250	100.00	0.00	0.00	0.00					
P3- Weathering steel patina	434	100.00	0.00	0.00	0.00					
P4- Galvanized / metalized /other	2041	100.00	0.00	0.00	0.00					
P5- Reinforcing steel protective system	87	100.00	0.00	0.00	0.00					

Table 4.3. Migration probability matrix

		Probab	oility to st	ate 1			Probab	lity to st	tate 2			Probabi	lity to s	tate 3			Probab	ility to s	tate 4		Foot
Element type name			From 3 F																		
A1- Concrete deck	100%	0%	0%	0%	0%	0%	80%	30%	0%	0%	0%	20%	70%	70%	0%	0%	0%	0%	30%	100%	
A2- Concrete slab	100%	0%	0%	0%	0%	0%	80%	60%	20%	0%	0%	20%	40%	70%	50%	0%	0%	0%	10%	50%	
A3- Prestressed concrete slab	100%	0%	0%	0%	0%	0%	80%	60%	20%	0%	0%	20%	40%	70%	50%	0%	0%	0%	10%	50%	
A4- Steel deck	100%	100%	0%	0%	0%	0%	0%	100%	0%	0%	0%	0%	0%	100%	0%	0%	0%	0%	0%	100%	
A5- Timber deck/slab	100%	0%	0%	0%	0%	0%	60%	0%	0%	0%	0%	40%	70%	0%	0%	0%	0%	30%	100%	100%	3
A6- Approach slabs	100%	0%	0%	0%	0%	0%	100%	0%	0%	0%	0%	0%	100%	60%	0%	0%	0%	0%	40%	100%	4
B1- Strip Seal expansion joint	100%	0%	0%	0%	0%	0%	50%	0%	0%	0%	0%	50%	30%	0%	0%	0%	0%	70%	100%	100%	5
B2- Pourable joint seal	100%	0%	0%	0%	0%	0%	50%	0%	0%	0%	0%	50%	30%	0%	0%	0%	0%	70%	100%	100%	5
B3- Compression joint seal	100%	0%	0%	0%	0%	0%	50%	0%	0%	0%	0%	50%	30%	0%	0%	0%	0%	70%	100%	100%	5
B4- Assembly joint/seal	100%	0%	0%	0%	0%	0%	50%	0%	0%	0%	0%	50%	30%	0%	0%	0%	0%	70%	100%	100%	5
B5- Open expansion joint	100%	0%	0%	0%	0%	0%	50%	0%	0%	0%	0%	50%	30%	0%	0%	0%	0%	70%	100%	100%	5
B6- Other expansion joint	100%	0%	0%	0%	0%	0%	50%	0%	0%	0%	0%	50%	30%	0%	0%	0%	0%	70%	100%	100%	5
C1- Uncoated metal rail	100%	0%	0%	0%	0%	0%	100%	0%	0%	0%	0%	0%	100%	0%	0%	0%	0%	0%	100%	100%	6
C2- Coated metal rail	100%	0%	0%	0%	0%	0%	100%	0%	0%	0%	0%	0%	100%	0%	0%	0%	0%	0%	100%	100%	6
C3- Reinforced concrete railing	100%	0%	0%	0%	0%	0%	100%	0%	0%	0%	0%	0%	100%	0%	0%	0%	0%	0%	100%	100%	6
C4- Timber railing	100%	0%	0%	0%	0%	0%	100%	0%	0%	0%	0%	0%	50%	0%	0%	0%	0%	50%	100%	100%	7
C5- Other railing	100%	0%	0%	0%	0%	0%	50%	0%	0%	0%	0%	50%	30%	0%	0%	0%	0%	70%	100%	100%	5
D1- Unpainted steel super/substructure	100%	0%	0%	0%	0%	0%	100%	0%	0%	0%	0%	0%	100%	0%	0%	0%	0%	0%	100%	100%	6
D2- Painted girder/floorbeam/cable/p&h	100%	50%	0%	0%	0%	0%	50%	100%	50%	0%	0%	0%	0%	50%	0%	0%	0%	0%	0%	100%	8
D3- Painted steel stringer	100%	50%	0%	0%	0%	0%	50%	100%	50%	0%	0%	0%	0%	50%	0%	0%	0%	0%	0%	100%	8
D4- Painted steel truss bottom	100%	50%	0%	0%	0%	0%	50%	100%	50%	0%	0%	0%	0%	50%	0%	0%	0%	0%	0%	100%	8
D5- Painted steel truss/arch top	100%	50%	0%	0%	0%	0%	50%	100%	50%	0%	0%	0%	0%	50%	0%	0%	0%	0%	0%	100%	8
D6- Prestressed concrete superstr	100%	0%	0%	0%	0%	0%	100%	20%	0%	0%	0%	0%	80%	0%	0%	0%	0%	0%	100%	100%	8
D7- Reinforced concrete superstructure	100%	0%	0%	0%	0%	0%	100%	30%	0%	0%	0%	0%	70%	0%	0%	0%	0%	0%	100%	100%	9
D8- Timber superstructure	100%	0%	0%	0%	0%	0%	100%	0%	0%	0%	0%	0%	60%	0%	0%	0%	0%	40%	100%	100%	10
E1- Elastomeric bearings	100%	0%	0%	0%	0%	0%	50%	0%	0%	0%	0%	50%	0%	0%	0%	0%	0%	100%	100%	100%	12
E2- Metal bearings	100%	0%	0%	0%	0%	0%	50%	0%	0%	0%	0%	50%	0%	0%	0%	0%	0%	100%	100%	100%	13
F1- Painted steel substructure	100%	50%	0%	0%	0%	0%	50%	100%	50%	0%	0%	0%	0%	50%	0%	0%	0%	0%	0%	100%	13
F2- Prestressed column/pile/cap	100%	0%	0%	0%	0%	0%	100%	20%	0%	0%	0%	0%	80%	0%	0%	0%	0%	0%	100%	100%	8
F3- Reinforced concrete column/pile	100%	0%	0%	0%	0%	0%	100%	30%	0%	0%	0%	0%	70%	0%	0%	0%	0%	0%	100%	100%	11
F5- Reinforced concrete abutment	100%	0%	0%	0%	0%	0%	100%	30%	0%	0%	0%	0%	70%	0%	0%	0%	0%	0%	100%	100%	10
F6- Reinforced concrete cap	100%	0%	0%	0%	0%	0%	100%	30%	0%	0%	0%	0%	70%	0%	0%	0%	0%	0%	100%	100%	10
F7- Pile cap/footing	100%	0%	0%	0%	0%	0%	100%	30%	0%	0%	0%	0%	70%	0%	0%	0%	0%	0%	100%	100%	10
F8- Timber substructure	100%	0%	0%	0%	0%	0%	100%	0%	0%	0%	0%	0%	60%	0%	0%	0%	0%	40%	100%	100%	10
G1- Reinforced concrete culverts	100%	0%	0%	0%	0%	0%	100%	0%	0%	0%	0%	0%	100%	50%	0%	0%	0%	0%	50%	100%	12
G2- Metal and other culverts	100%	0%	0%	0%	0%	0%	100%	0%	0%	0%	0%	0%	100%	50%	0%	0%	0%	0%	50%	100%	14
H1- Channel	100%	0%	0%	0%	0%	0%	100%	0%	0%	0%	0%	0%	100%	0%	0%	0%	0%	0%	100%	100%	14
I1- Pile jacket w/o cathodic protection	100%	0%	0%	0%	0%	0%	100%	0%	0%	0%	0%	0%	100%	0%	0%	0%	0%	0%	100%	100%	6
I2- Pile jacket with cathodic protection	100%	0%	0%	0%	0%	0%	100%	0%	0%	0%	0%	0%	100%	0%	0%	0%	0%	0%	100%	100%	15
I3- Fender/dolphin/bulkhead/seawall	100%	0%	0%	0%	0%	0%	100%	0%	0%	0%	0%	0%	100%	0%	0%	0%	0%	0%	100%	100%	15
I4- Reinforced conc slope protection	100%	0%	0%	0%	0%	0%	100%	30%	0%	0%	0%	0%	70%	0%	0%	0%	0%	0%	100%	100%	6
I5- Timber slope protection	100%	0%	0%	0%	0%	0%	100%	0%	0%	0%	0%	0%	60%	0%	0%	0%	0%	40%	100%	100%	10

Table 4.3. Migration probability matrix (cont'd)

		Probabili	ity to s	tate 1			Probabi	ility to st	ate 2			Probab	lity to st	ate 3			Probabi	lity to s	tate 4		Foo
Element type name	From 1	From 2 Fr	rom 3	From 4 F	rom 5	From 1	From 2	From 3 F	rom 4 F	rom 5	From 1 F	rom 2	From 3 F	rom 4 F	rom 5	From 1	From 2 F	rom 3	From 4	From 5	not
16- Other (incl asphalt) slope protection	100%	0%	0%	0%	0%	0%	100%	0%	0%	0%	0%	0%	100%	0%	0%	0%	0%	0%	100%	100%	12
I7- Drainage system - other materials	100%	0%	0%	0%	0%	0%	100%	0%	0%	0%	0%	0%	100%	0%	0%	0%	0%	0%	100%	100%	6
17- Drainage system - metal	100%	50%	0%	0%	0%	0%	50%	100%	50%	0%	0%	0%	0%	50%	0%	0%	0%	0%	0%	100%	6
J1- Uncoated metal wall	100%	0%	0%	0%	0%	0%	100%	0%	0%	0%	0%	0%	100%	0%	0%	0%	0%	0%	100%	100%	8
J2- Reinforced concrete wall	100%	0%	0%	0%	0%	0%	100%	30%	0%	0%	0%	0%	70%	0%	0%	0%	0%	0%	100%	100%	6
J3- Timber wall	100%	0%	0%	0%	0%	0%	100%	0%	0%	0%	0%	0%	60%	0%	0%	0%	0%	40%	100%	100%	10
J4- Other (incl masonry) wall	100%	0%	0%	0%	0%	0%	100%	0%	0%	0%	0%	0%	100%	0%	0%	0%	0%	0%	100%	100%	12
J5- Mechanically stabilized earth wall	100%	0%	0%	0%	0%	0%	100%	0%	0%	0%	0%	0%	100%	50%	0%	0%	0%	0%	50%	100%	6
K1- Sign structures/hi-mast light poles	100%	0%	0%	0%	0%	0%	100%	0%	0%	0%	0%	0%	100%	0%	0%	0%	0%	0%	100%	100%	16
K1- Sign str/hi-mast light poles (coated)	100%	50%	0%	0%	0%	0%	50%	100%	50%	0%	0%	0%	0%	50%	0%	0%	0%	0%	0%	100%	6
L1- Moveable bridge mechanical	100%	0%	0%	0%	0%	0%	100%	0%	0%	0%	0%	0%	100%	0%	0%	0%	0%	0%	100%	100%	6
L2- Moveable bridge brakes	100%	0%	0%	0%	0%	0%	100%	0%	0%	0%	0%	0%	100%	0%	0%	0%	0%	0%	100%	100%	6
L3- Moveable bridge motors	100%	0%	0%	0%	0%	0%	100%	0%	0%	0%	0%	0%	100%	0%	0%	0%	0%	0%	100%	100%	6
L4- Moveable bridge hydraulic power	100%	0%	0%	0%	0%	0%	100%	0%	0%	0%	0%	0%	100%	0%	0%	0%	0%	0%	100%	100%	6
L5- Moveable bridge pipe and conduit	100%	0%	0%	0%	0%	0%	100%	0%	0%	0%	0%	0%	100%	50%	0%	0%	0%	0%	50%	100%	7
L6- Moveable bridge structure	100%	50%	0%	0%	0%	0%	50%	100%	50%	0%	0%	0%	0%	50%	0%	0%	0%	0%	0%	100%	8
L7- Moveable bridge locks	100%	0%	0%	0%	0%	0%	100%	0%	0%	0%	0%	0%	100%	0%	0%	0%	0%	0%	100%	100%	6
L8- Moveable bridge live load items	100%	0%	0%	0%	0%	0%	100%	0%	0%	0%	0%	0%	100%	50%	0%	0%	0%	0%	50%	100%	7
L9- Moveable bridge cw/trunion/track	100%	0%	0%	0%	0%	0%	100%	0%	0%	0%	0%	0%	100%	0%	0%	0%	0%	0%	100%	100%	6
M1- Moveable bridge electronics	100%	0%	0%	0%	0%	0%	100%	0%	0%	0%	0%	0%	100%	50%	0%	0%	0%	0%	50%	100%	7
M2- Moveable bridge submarine cable	100%	0%	0%	0%	0%	0%	100%	0%	0%	0%	0%	0%	100%	50%	0%	0%	0%	0%	50%	100%	7
M3- Moveable bridge control console	100%	0%	0%	0%	0%	0%	100%	0%	0%	0%	0%	0%	100%	50%	0%	0%	0%	0%	50%	100%	7
M4- Moveable bridge navigational lights	100%	0%	0%	0%	0%	0%	50%	0%	0%	0%	0%	50%	100%	0%	0%	0%	0%	0%	100%	100%	17
M5- Moveable bridge operator facilities	100%	0%	0%	0%	0%	0%	50%	0%	0%	0%	0%	50%	100%	0%	0%	0%	0%	0%	100%	100%	17
M6- Moveable bridge misc equipment	100%	0%	0%	0%	0%	0%	50%	0%	0%	0%	0%	50%	100%	0%	0%	0%	0%	0%	100%	100%	17
M7- Moveable bridge barriers/gates	100%	0%	0%	0%	0%	0%	50%	0%	0%	0%	0%	50%	100%	0%	0%	0%	0%	0%	100%	100%	17
M8- Moveable bridge traffic signals	100%	0%	0%	0%	0%	0%	50%	0%	0%	0%	0%	50%	100%	0%	0%	0%	0%	0%	100%	100%	17
P1- Deck wearing surface	50%	20%	0%	0%	0%	40%	70%	50%	20%	0%	10%	10%	50%	60%	10%	0%	0%	0%	20%	90%	18
P2- Paint on steel or stain on concrete	100%	0%	0%	0%	0%	0%	100%	0%	0%	0%	0%	0%	50%	0%	0%	0%	0%	50%	100%	100%	19
P3- Weathering steel patina	100%	0%	0%	0%	0%	0%	100%	50%	0%	0%	0%	0%	50%	0%	0%	0%	0%	0%	100%	100%	20
P4- Galvanized / metalized /other	100%	0%	0%	0%	0%	0%	100%	50%	0%	0%	0%	0%	50%	0%	0%	0%	0%	0%	100%	100%	21
P5- Reinforcing steel protective system	100%	0%	0%	0%	0%	0%	100%	0%	0%	0%	0%	0%	100%	0%	0%	0%	0%	0%	100%	100%	22

Footnotes:

These footnotes describe the rationale for the assigned probabilities, based on the definitions of element condition states (FDOT, 2008 and 2014).

- 1. (Concrete decks and slabs) The definitions have changed from extent-based to severity-based, so there is little correspondence except for state 1. State 4 warrants a structural review, which is seen as less common on bridge decks than the old condition state 5.
- 2. (Steel decks) The old states 1 and 2 both clearly fit within the new state 1, and the old state 5 clearly fits the new state 4. The remaining two states also have a reasonable correspondence with each other.
- 3. (Timber decks and slabs) The old state 4 requires that serviceability be affected, but the new state 4 only warrants structural review, a lower standard. So a portion of the old state 3 is also allowed to be in new state 4. State 1 is a more direct match.

Final Report

- 4. (Approach slabs) Old condition states 1, 2, and 3 seem to correspond reasonably well with the new ones, though the old language is not very precise. Old state 4 is more permissive than the new one, since it doesn't warrant structural review; so only a portion of old state 4 was assigned to the new state 4, the rest to new state 3.
- 5. (Expansion joints) Condition state 1 is essentially the same in both the old and new language. The severity range of distresses covered by the remaining two CoRe element states appear to be evenly spread over the remaining three new states. New state 4 includes conditions more severe than those described in old state 3.
- 6. (Various elements, mostly FDOT custom) Condition state language appears to be equivalent between the old and new elements.
- 7. (Various movable bridge elements) Condition state 1 is essentially the same in both the old and new language. Old condition state 3 contributes to both states 3 and 4 in the new system, and state 2 is roughly unchanged. In these cases there was no basis for splitting the transition time between states 3 and 4, so they were arbitrarily split evenly.
- 8. (Most steel elements) Part of old state 2 is included in the new state 1. Old condition state 5 is essentially the same as new condition state 4. The severity range of distresses covered by the remaining three CoRe element states appear to be evenly split between the remaining two new states.
- 9. (Prestressed concrete superstructures) Mostly the old and new condition states are equivalent. One difference is that old state 3 has no deterioration of the prestress system, while new state 3 has section loss in the prestressing (that doesn't warrant review).
- 10. (Various reinforced concrete elements) Mostly the old and new condition states are equivalent. One difference is that old condition state 2 does not allow exposed reinforcing while new state 2 does. Therefore a part of state 3 is moved to state 2.
- 11. (Prestressed substructure elements) Mostly the old and new condition states are equivalent. One difference is that old state 3 has no deterioration of the prestress system, while new state 3 has section loss in the prestressing (that doesn't warrant review).
- 12. (Various timber elements) The old and new condition states are roughly equivalent, with the exception that old state 4 asserts that serviceability is affected, while new state 4 only warrants a review. Therefore part of old state 3 must be allocated to new state 4.
- 13. (Bearings) Old condition state 1 agrees with new state 1. Old state 3 agrees with new state 4. Old state 2 appears to be divided between new states 2 and 3.
- 14. (Culverts) The old and new condition states are roughly equivalent except for old state 4, which is much broader than new state 4 (which warrants structural review).
- 15. (Pile jackets) It is difficult to relate the old and new condition states because the old language is quite vague. But they appear roughly equivalent.
- 16. (Mechanically stabilized earth walls) The old and new language focus on different distresses, making them difficult to compare. There is little reason to believe they aren't equivalent, with the exception of the new state 4, which is much broader than the old state 4.
- 17. (Various movable bridge elements) States 1 and 3 are roughly equivalent between old and new. Old state 2 is divided between new states 2 and 3.
- 18. (Deck wearing surface) Relied mainly on old elements 13 and 39, belonging to element types A1 and A2, which are the most common elements having wearing surfaces. The condition state language for these elements mainly describes the wearing surface. However, there is very little correspondence between the old and new language since the old language is purely extent-based and the new language is purely severity-based.
- 19. (Paint on steel or stain on concrete) Relied mainly on painted steel superstructure elements of type D2. State 1 is equivalent between the old and new language. Old state 2 remains in new state 2. Old state 3 feeds into both new states 3 and 4. Old states 4 and 5 are included in new state 4.
- 20. (Weathering steel patina) Relied mainly on unpainted steel super/substructure of type D1. States 1 and 2 remain in the same condition. Old state 3 is divided between new states 2 and 3. State 4 remains in state 4.
- 21. (Galvanized / metalized /other) Relied mainly on metal culverts of type G2. States 1 and 2 remain in the same condition. Old state 3 is divided between new states 2 and 3. State 4 remains in state 4.
- 22. (Reinforcing steel protective system) The old condition state language did not address cathodic protection system condition directly, but in terms of evident corrosion the states roughly correspond to old element 299 in element type 124.

Table 4.4. New deterioration model

Transition times between condition states (years)

	Based on	2008 FDOT	Element N	/lanual	Shape	New 2014 FDOT Manual				
Element type name	1-2	2-3	3-4	4-5	(beta)	1-2	2-3	3-4		
A1- Concrete deck	6	47	36	23	1.3	6	48	51		
A2- Concrete slab	4	45	14	15	1.3	4	47	25		
A3- Prestressed concrete slab	5	72	21	39	1.3	5	79	50		
A4- Steel deck	3	2	11	11	1.1	5	11	11		
A5- Timber deck/slab	5	12	15	0	1.9	5	7	15		
A6- Approach slabs	12	25	28	0	1.0	12	25	28		
B1- Strip Seal expansion joint	13	45	0	0	1.0	13	23	23		
B2- Pourable joint seal	10	8	0	0	1.0	10	4	4		
B3- Compression joint seal	6	11	0	0	1.4	6	5	5		
B4- Assembly joint/seal	14	14	0	0	1.4	14	7	7		
B5- Open expansion joint	18	30	0	0	1.4	18	15	15		
B6- Other expansion joint	19	60	0	0	1.4	19	30	30		
C1- Uncoated metal rail	74	5	0	0	1.1	74	3	3		
C2- Coated metal rail	18	10	4	2	1.8	18	10	4		
C3- Reinforced concrete railing	68	24	38	0	2.0	68	24	38		
C4- Timber railing	12	9	0	0	1.9	12	4	4		
C5- Other railing	37	16	0	0	2.5	37	8	8		
D1- Unpainted steel super/substructure	13	9	13	0	1.1	13	9	13		
D2- Painted girder/floorbeam/cable/p&h	10	8	8	57	1.8	14	40	28		
D3- Painted steel stringer	10	17	5	275	1.8	19	150	137		
D4- Painted steel truss bottom	13	5	13	7	1.8	15	19	3		
D5- Painted steel truss/arch top	7	5	11	152	1.8	10	90	76		
D6- Prestressed concrete superstr	293	13	14	0	2.0	293	16	11		
D7- Reinforced concrete superstructure	32	9	21	0	2.0	32	16	15		
D8- Timber superstructure	41	27	6	0	1.9	41	27	3		
E1- Elastomeric bearings	96	242	0	0	1.9	96	121	121		
E2- Metal bearings	14	48	0	0	1.9	14	24	24		
F1- Painted steel substructure	8	7	2	5	1.8	12	9	2		
F2- Prestressed column/pile/cap	16	24	77	0	2.0	16	40	62		
F3- Reinforced concrete column/pile	41	10	120	0 0	2.0 2.0	41 87	46	84		
F5- Reinforced concrete abutment F6- Reinforced concrete cap	87 145	15 9	496 199	0	2.0	87 145	164 68	347 139		
F7- Pile cap/footing	145	9 14	79	0	2.0	145	38	55		
F8- Timber substructure	24	14	5	0	3.5	24	58 18	3		
G1- Reinforced concrete culverts	24	37	138	0	2.0	24 7	37	138		
G2- Metal and other culverts	8	29	34	0	1.1	8	29	34		
H1- Channel	8 9	29 17	26	0	1.1	° 9	29 17	26		
I1- Pile jacket w/o cathodic protection	13	17	18	0	2.0	13	17	18		
I2- Pile jacket with cathodic protection	19	56	43	0	2.0	19	56	43		
I3- Fender/dolphin/bulkhead/seawall	11	9	27	0	2.0	11	9	27		
I4- Reinforced conc slope protection	56	12	15	0	2.0	56	16	10		
I5- Timber slope protection	62	17	136	õ	3.5	62	17	82		
I6- Other (incl asphalt) slope protection	35	13	9	0	2.5	35	13	9		
I7- Drainage system - other materials	8	2	3	0	1.1	8	2	3		
I7- Drainage system - metal	6	3	1	2	1.1	8	3	1		
J1- Uncoated metal wall	9	6	71	0	1.1	9	6	71		
J2- Reinforced concrete wall	50	11	66	0	2.0	50	31	46		
J3- Timber wall	24	9	14	0	3.5	24	9	8		
J4- Other (incl masonry) wall	10	18	19	0	2.5	10	18	19		
J5- Mechanically stabilized earth wall	76	10	17	0	1.6	76	10	17		
K1- Sign structures/hi-mast light poles	15	18	7	0	1.0	15	18	7		
K1- Sign str/hi-mast light poles (coated)	10	8	8	57	1.0	14	40	28		
L1- Moveable bridge mechanical	12	34	12	0	1.6	12	34	12		
L2- Moveable bridge brakes	5	7	6	0	1.1	5	7	6		
L3- Moveable bridge motors	9	7	10	0	1.6	9	7	10		
L4- Moveable bridge hydraulic power	8	15	13	0 0	1.1	8	15	13		
L5- Moveable bridge pipe and conduit	6	28	0	0 0	1.6	6	14	14		

Table 4.4. New deterioration model (cont'd)

	Based on 2008 FDOT Element Manual			lanual	Shape	New 201	4 FDOT Ma	anual
Element type name	1-2	2-3	3-4	4-5	(beta)	1-2	2-3	3-4
L7- Moveable bridge locks	4	6	15	0	1.1	4	6	15
L8- Moveable bridge live load items	6	22	0	0	1.6	6	11	11
L9- Moveable bridge cw/trunion/track	13	14	81	0	1.6	13	14	81
M1- Moveable bridge electronics	38	20	0	0	3.0	38	10	10
M2- Moveable bridge submarine cable	10	7	0	0	3.0	10	3	3
M3- Moveable bridge control console	9	17	0	0	3.0	9	8	8
M4- Moveable bridge navigational lights	9	9	0	0	3.0	9	5	5
M5- Moveable bridge operator facilities	14	37	0	0	1.1	14	19	19
M6- Moveable bridge misc equipment	1	10	0	0	1.1	1	5	5
M7- Moveable bridge barriers/gates	10	20	0	0	1.6	10	10	10
M8- Moveable bridge traffic signals	30	6	0	0	3.0	30	3	3
P1- Deck wearing surface	6	47	35	23	1.3	12	57	36
P2- Paint on steel or stain on concrete	10	8	8	57	1.8	10	8	4
P3- Weathering steel patina	13	9	13	0	1.1	13	15	7
P4- Galvanized / metalized /other	8	29	34	0	1.1	8	46	17
P5- Reinforcing steel protective system	19	56	43	0	2.0	19	56	43

5. Action effectiveness model

In research completed in 2010, a 14 year history of FDOT element inspections was analyzed to compute typical transition probabilities describing the change in bridge element condition between successive inspections when a preservation action was taken, for use in Pontis. AASHTOWare Bridge Management uses the same types of effectiveness models and a similar structure of transition probabilities as Pontis, but relies on a considerably revised bridge element inspection manual. Comparing the 2015 manual with the manual used in 2010, the following differences affect the research:

- In 2015, every element has four condition states defined for it, ranging from State 1 (new or nearly new, with no notable defects) to State 4 (defects so significant that a structural review is warranted). In 2010 elements could have anywhere from 3 to 5 condition states.
- In 2015, protective systems such as deck wearing systems, steel coatings, and cathodic protection equipment are defined as separate elements, each having four possible condition states. In 2010, these systems were integral with the underlying elements and not assessed separately.
- In 2015, the definitions of condition states are much more detailed than in 2010, considering multiple possible defects. The 2010 language typically considered only one or two primary defects.
- The 2015 manual changes the criteria for the worst-defined condition state, in most cases requiring a structural review to be warranted in order to assign a condition state 4. The 2010 practice was more permissive, in most cases saying that a structural review *may* be warranted.
- Other changes occurred in condition state language, such as whether exposed reinforcing steel necessitates a condition state 3 assessment in concrete elements.

Because of these differences, it is not accurate to use the 2010 action effectiveness models in AASHTOWare BMS with the new element data. However, FDOT does not yet have enough element inspection data under the new manual to re-estimate the models. Therefore it is necessary to transform the 2010 models to be compatible with 2015 inspections, taking into account the differences in the inspection process. This same concern arose in Task 4 for bridge element deterioration models, and a methodology was developed there to migrate the 2010 models. A similar methodology will be used here to migrate the effectiveness models. The process consists of the following steps:

- 1. For each of the 895 preservation actions defined in Task 3, assign an action subcategory in the same manner as has been done in previous FDOT research starting in 1999. It was necessary to define a few new action subcategories because of new preservation actions that were not considered previously in Pontis.
- 2. Assign the 2010 effectiveness models, which were developed at the action subcategory level, to the Task 3 preservation actions. For new action subcategories, it was necessary to develop effectiveness models using expert judgment, either by re-using the model from an existing action subcategory, or by populating the new model entirely from judgment guided by the 2010 models.
- 3. Convert the assigned 2010 action effectiveness models, which follow the 2010 condition state language, to make them compatible with the 2015 language. This involves application of the migration probability matrix developed under Task 4.

4. Refine the new models as needed to ensure that they satisfy modeling requirements of the AASHTOWare Bridge Management Software.

Ultimately, after implementation of AASHTOWare BMS 5.2.2, the new models will be imported into the pon_mod_action table of the BMS database by FDOT personnel for production use.

5.1 Assignment of action subcategories

In the original 1999 research to develop action cost and effectiveness models for Pontis, a set of action categories and subcategories were created to facilitate the analysis. These were defined carefully to be compatible with Pontis and with FDOT maintenance and contract management systems. The action categories were Replace, Rehab, Repair, and Maintain.

The subcategories further classified actions according to the material, element type, or problem that they were intended to address. Thus, for example, 101 was Replace Deck, 301 was Repair Deck, and 302 was Repair Steel Elements. Within each subcategory, actions are assumed to have similar cost and effectiveness. This same classification system has been used in subsequent research for several purposes including the organization of parts of the Project Level Analysis Tool, because it simplifies usage of the Pontis models to have a more compact way of describing groups of similar actions.

For the current research, the action subcategory system continues to be useful for its original purposes, as well as for associating preservation actions with the new AASHTOWare BMS actions (previously known as "flex actions"). Because of new element definitions in the 2015 manual, and new BMS capabilities, a number of changes are required in the action subcategory scheme to maintain compatibility with BMS and to take advantage of the new functionality. Table 5.1 shows the revised matrix. The significant changes are as follows:

- The 200-series action category previously called "Rehab" is now called "Major Repairs," and the 300 series is "Minor Repairs." The term "Rehab" is now used in the flex action definitions to denote projects that include major components such as functional improvements, risk mitigations, or replacement or major repair of elements.
- The 400-series action category was never used in Pontis analysis and still is not used in BMS. So it has been deleted from the numbering scheme.
- The 2015 element manual adds a significant number of elements composed of "Other" materials (i.e. not steel, concrete, timber, masonry, or stabilized earth). Although these are not used very much yet in the FDOT inventory, they were added to the action subcategory scheme to accommodate innovative new materials that may be used in the future, such as fiber-reinforced polymers.
- A new set of action subcategories 109, 209, and 309 were created for actions focused on wearing surface elements. Action subcategory 201 in the old system included replacement of the deck overlay, but now this action is separated into subcategory 109.
- Since coatings were added as separate elements, their actions were assigned to a new set of action subcategories 119, 219, and 319. Old action subcategory 102, used for paint system replacement, was changed to 119.
- All of the steel elements have an action "spot blast" which is also a part of coating system actions. These were assigned the action subcategory 319 so they would be grouped with coating work in the calculation of project costs.

- New action subcategories were added for actions that are focused on new defects that • previously were treated as smart flags. These include 247 (mitigate settlement or scour) and 248 (repair distortion).
- A few additional action subcategories were added within the existing scheme for new types of actions created under Task 3. These include minor repairs of timber, MSE, and masonry elements; and channels and drainage systems.

			Action Catego	ory		
			100-Replace	200-Major	300-Minor	
		Object		repair	repair	
Materials	1	Deck	101	201	301	Fo
	2	Steel/metal		202	302	1
	3	Concrete		203	303	2
	4	Timber		204	304	3
	5	Masonry		205	305	4
	6	MSE		206	306	5.
	7	Other material		207	307	
	9	Wearingsurface	109	209	309	
Hi-Maint	10	Other element				
	11	Joint	111	211	311	
	12	Joint seal	112			
	13	Bearing (incl p/h)	113	213	313	
	14	Railing	114			
	19	Coatings	119	219	319	
Drainage	21	Slope prot	121	221		
	22	Channel		222	322	
	23	Drain sys	123	223	323	
Machinery	31	Machinery (1)	131	231	331	
	32	Cath prot	132	232	332	
Major	41	Beam	141			
	42	Truss/arch/box	142			
	43	Cable	143	243		
	44	Substrelem (exccap)	144 (2)			
	45	Culvert	145			
	46	Apprslab	146	246 (3)		
	47	Settlement/scour		247 (4)		
	48	Distortion		248 (5)		
Appurtenances	51	Pole/sign	151			

Table 5.1. Action categories and subcategories

tes

- elec, hydraulic, and mech elements
- fenders, dolphins, and pile jackets
- jacking
- gate settlement or scour
- straightening and repair of distortion

White cells represent valid sub-categories; numbers in parentheses refer to footnotes

Since the action subcategory scheme is meant to be a simplified tool, it does not attempt to make fine distinctions in element types that are unlikely to be discernable in maintenance data sources. As a result, certain relatively uncommon elements are grouped with more common ones for convenience. For example:

- Concrete-filled steel decks, slabs, the top flange of concrete girders, and approach slabs are all grouped with regular concrete decks for repair actions.
- Movable bridge counterweights are grouped with concrete structural elements. •
- Movable bridge counterweight supports and Hopkins frames are grouped with steel structural • elements.
- Gusset plates are grouped with steel bearings since they are counted as eaches.

• Post-tensioning ducts are grouped with concrete girders.

Many of these assumptions are the same as those made in earlier versions of the scheme used with Pontis.

Every preservation action defined in Task 3 was assigned to one of the action subcategories in Table 5.1. As a final step, it was verified that no two preservation actions have the same combination of element number, condition state (skey), and action subcategory. This fact is helpful in simplifying database queries and minimizing the possibility of ambiguous action selections (where two actions have the same cost and effectiveness).

5.2 Augmentation and assignment of the 2010 model

Table 5.2 is extracted from the action effectiveness model developed in the 2010 research using element inspection data and maintenance work accomplishment records. The action subcategories listed in the table are limited to the ones that are still applicable for the 2015 elements. The 2010 research had variations on some of the models based on the number of condition states, but in the current study, all elements have four condition states.

		Probability of eac	ch condition state	e after action		
Action s	subcategory	1	2	3	4	5
201	Rehab deck/replace overlay	43.8777	56.1223	0.0000	0.0000	0.0000
202	Rehab steel	57.8200	38.1454	4.0346	0.0000	0.0000
203	Rehab concrete	45.8536	45.5504	8.5174	0.0786	0.0000
204	Rehab timber	33.9553	59.4861	6.5586	0.0000	0.0000
205	Rehab masonry	100.0000	0.0000	0.0000	0.0000	0.0000
206	Rehab MSE	94.5840	0.0000	5.4160	0.0000	0.0000
211	Rehab joint	88.5697	11.3062	0.1241	0.0000	0.0000
213	Rehab bearing	68.5993	31.4007	0.0000	0.0000	0.0000
221	Rehab slope protection	72.9296	26.9754	0.0950	0.0000	0.0000
222	Rehab channel	98.7013	0.0000	1.2987	0.0000	0.0000
223	Rehab drainage system	57.8200	38.1454	4.0346	0.0000	0.0000
231	Rehab machinery	93.5297	6.4703	0.0000	0.0000	0.0000
243	Rehab cable	57.8200	38.1454	4.0346	0.0000	0.0000
246	Mudjacking	95.7931	4.2069	0.0000	0.0000	0.0000
301	Repair deck and substrate	89.7056	9.7301	0.5643	0.0000	0.0000
302	Spot paint	41.9576	57.7780	0.2644	0.0000	0.0000
303	Clean rebar and patch	84.0889	0.5200	15.3911	0.0000	0.0000
311	Repair joint	62.3554	37.6446	0.0000	0.0000	0.0000
331	Repair/lubricate machinery	92.9449	7.0551	0.0000	0.0000	0.0000

Table 5.2. Action effectiveness models from the 2010 research

Since the action subcategory scheme has expanded, it is necessary to augment the model to incorporate the new elements. Table 5.3 shows the result of the decisions that were made. The rows in this table are the new action subcategories as listed in Table 5.1. The table indicates the number of actions included and the corresponding 2010 action subcategory used as the source of the action effectiveness model. If it was not appropriate to re-use one of the 2010 models, the table shows a model based on expert judgment, consistent with the 2010 models. This was needed for minor repair actions that are not as aggressive or effective as the major repairs considered in the 2010 models.

In all cases of 100-series element replacement actions, the resulting condition was assumed to be 100 percent in state 1.

5.3 Conversion of the 2010 models to 2015 condition states

The model shown in Table 5.3 still uses the system of up to 5 condition states that existed in 2010. It is necessary to convert it to fit the new 2015 definitions. This was done using the same method as in Task 4, by means of the migration probability matrix developed in that task. Migration probabilities vary by the same element grouping system used in developing deterioration models, which is orthogonal to the action subcategory scheme. Therefore the matrix multiplication must take place at the preservation action level. Since there are 895 preservation actions, the result is not tabulated in this report, but may be viewed in the delivered Excel file. An example result for one element is shown in the upper part of Table 5.4.

				Probability of each condition state after action					
Action s	ubcategory	Action count	Source	1	2	3	4	5	
201	Major deck repairs	28	201	43.8777	56.1223	0.0000	0.0000	0.0000	
202	Major steel repairs	43	202	57.8200	38.1454	4.0346	0.0000	0.0000	
203	Major concrete repairs	74	203	45.8536	45.5504	8.5174	0.0786	0.0000	
204	Major timber repairs	34	204	33.9553	59.4861	6.5586	0.0000	0.0000	
205	Major masonry repairs	10	205	100.0000	0.0000	0.0000	0.0000	0.0000	
206	Major MSE wall repairs	2	206	94.5840	0.0000	5.4160	0.0000	0.0000	
207	Major repairs - other material	32	202	57.8200	38.1454	4.0346	0.0000	0.0000	
209	Major wearing surface repairs	2	201	43.8777	56.1223	0.0000	0.0000	0.0000	
211	Major joint repairs	12	211	88.5697	11.3062	0.1241	0.0000	0.0000	
213	Major bearing repairs	16	213	68.5993	31.4007	0.0000	0.0000	0.0000	
219	Zone or spot coating	16	302	41.9576	57.7780	0.2644	0.0000	0.0000	
221	Major slope protection repairs	4	221	72.9296	26.9754	0.0950	0.0000	0.0000	
222	Major channel repairs	2	222	98.7013	0.0000	1.2987	0.0000	0.0000	
223	Major drainage system repairs	4	223	57.8200	38.1454	4.0346	0.0000	0.0000	
231	Major machinery repairs	52	231	93.5297	6.4703	0.0000	0.0000	0.0000	
232	Major cathodic protection repairs	2	231	93.5297	6.4703	0.0000	0.0000	0.0000	
243	Major cable repairs	6	243	57.8200	38.1454	4.0346	0.0000	0.0000	
246	Mudjacking of slabs	4	246	95.7931	4.2069	0.0000	0.0000	0.0000	
247	Mitigation of settlement or scour	97	203	45.8536	45.5504	8.5174	0.0786	0.0000	
248	Repair of distortion	32	202	57.8200	38.1454	4.0346	0.0000	0.0000	
301	Repair of bridge deck	21	301	89.7056	9.7301	0.5643	0.0000	0.0000	
302	Repair of steel	43	302	41.9576	57.7780	0.2644	0.0000	0.0000	
303	Repair of concrete	46	303	84.0889	0.5200	15.3911	0.0000	0.0000	
304	Repair of timber	18	Judgment	17.0000	83.0000	0.0000	0.0000	0.0000	
305	Repair of masonry	5	Judgment	50.0000	50.0000	0.0000	0.0000	0.0000	
306	Repair of MSE wall	1	Judgment	70.0000	30.0000	0.0000	0.0000	0.0000	
307	Repair of other materials	17	303	84.0889	0.5200	15.3911	0.0000	0.0000	
309	Repair of wearing surface	1	301	89.7056	9.7301	0.5643	0.0000	0.0000	
311	Repair of joints	9	311	62.3554	37.6446	0.0000	0.0000	0.0000	
313	Repair of bearings	9	Judgment	40.0000	60.0000	0.0000	0.0000	0.0000	
319	Surface restoration of coating	44	302	41.9576	57.7780	0.2644	0.0000	0.0000	
322	Repair of channel	2	Judgment	50.0000	50.0000	0.0000	0.0000	0.0000	
323	Repair of drainage system	2	331	92.9449	7.0551	0.0000	0.0000	0.0000	
331	Repair of machinery	33	331	92.9449	7.0551	0.0000	0.0000	0.0000	
332	Repair of cathodic protection	2	331	92.9449	7.0551	0.0000	0.0000	0.0000	

Table 5.3. Action effectiveness models from the 2010 research, augmented for new elements

5.4 Final adjustments

It was noted that the migrated models in some cases allowed conditions to get worse than the condition state where they started. This is a consequence of the migration probability matrix, which tends to distribute parts of an old condition state into multiple new states, some worse than the original state. This is a small discrepancy, affecting an unweighted average of 1.6% of the transitions, but was significant enough to need correction.

To make the correction, any fraction of an element found to be in a worse state than where it started, was moved to the starting state. As a result, the adjusted model does not allow an action to cause conditions to get worse. Table 5.4 shows an example (yellow highlighted cells) of the adjustment and the final model. The BMS and PLAT models do consider deterioration after an action is taken, so it is still possible for a treated element to be in worse condition in the next inspection after an action.

Consideration was given to a further adjustment that would prohibit condition state 4 after an action, given that structural review is usually required. It was decided not to make adjustments for this, because it is possible that emergency, stop-gap, or partial repairs might be made in advance of a structural review being completed. This is especially true for scour mitigation, for timber bridges having low traffic volume, and for elements not on the primary load path such as wearing surfaces, coatings, and expansion joints.

			Р	robability of each	condition state aft	er action	
Initial state		Action	Subcategory	State 1	State 2	State 3	State 4
Migrated 2015 mod	del after a	application of the migra	tion probability matrix				
2	1	Minor repair	301	89.7056	7.9534	2.3411	0.0000
3	1	Major repair	201	43.8777	44.8979	11.2245	0.0000
4	1	Major repair	201	43.8777	44.8979	11.2245	0.0000
4	2	Replace deck	101	100.0000	0.0000	0.0000	0.0000
Final model after a	djustmen	t for unexpected deteri	oration				
2	1	Minor repair	301	89.7056	10.2944	0.0000	0.0000
3	1	Major repair	201	43.8777	44.8979	11.2245	0.0000
4	1	Major repair	201	43.8777	44.8979	11.2245	0.0000
4	2	Replace deck	101	100.0000	0.0000	0.0000	0.0000
Note: No actions w	vere defir	ned for condition state	1				

Table 5.4. Example of final adjustment of the model (Element 12 – Reinforced Concrete Deck)

5.5 Conclusions

The final recommended models were delivered in an Excel file under Task 5, and are in a form that can be imported into BMS and PLAT when ready. Since the models are very consistent with the 2010 research, they should be suitable for FDOT production use in the interim period until the Department has sufficient inspections under the 2015 element manual to enable a new statistical analysis.

6. Migration of cost models

A major challenge in implementing BMS is the reliance on historical cost data based on the old Pontis definitions of the element, condition states and actions. There was a need to correlate data from historical element records to the desired information for the new BMS list of elements. One of the tasks on this research project is to update the costs of preservation actions as defined in Section 3 of this report for the condition states for each new BMS element. These updated costs will therefore depend on results from pertinent previous BMS studies at FDOT. Two approaches were used to accomplish this task. The first approach was to adopt and slightly modify Action Subcategory (actsub) definitions used in the two previous bridge cost studies for FDOT BMS (Sobanjo and Thompson, 2001, 2010). Then the newly defined set of BMS element-state-actions, from section 3 were matched to the most appropriate actsub number. Each actsub had costs estimated from the previous studies. With this matching, actsub costs can be further refined by bridge element type to get more specific values. The second approach involves matching the new BMS element-state-action cost records. In other words, for the latter method, costs of an element from the old records at a condition state and action, were matched to the most comparable new BMS element and the appropriate state and action.

6.1 Matching to Action Subcategories

Sobanjo and Thompson (2001 and 2010) applied the concept of Action subcategories in extracting and refining historical costs of bridge preservation actions to be used in Pontis. As shown in Figure 6.1, a matrix is used to cross reference the action category with the materials or type of element.). The revised definitions of action subcategories were shown earlier in Table 5.1. As mentioned earlier, the first approach was to match the new BMS element state-action list to the appropriate Action subcategory. All preservation actions listed as major repairs, mitigation of scour, and repair distortion are considered as significant repairs and classified as a rehab (actsub 2XX) action while minor repairs are classified as repairs (actsub 3XX). Maintenance actions (actsub 4XX) were assigned also based on element type, e.g., Spot blast on steel elements, and actions on signs and poles, except for coatings, pins, plates, hanger, etc., where the maintenance actions are assigned based on material as 402; Concrete protective coatings are assigned actsub 403. A sample of the BMS element state actions as assigned is shown in Table 6.1.

Number of bridges where each action subcategory is feasible (2001 inventory) Footnotes are in parentheses

			Action Catego	ory		
		Object	100-Replace	200-Rehab	300-Repair	400-Maint
Materials	0	Other material				4714 (1)
	1	Deck	8675	7727 (2)	3863 (3)	8675 (4)
	2	Steel/coat (incl metal)	1275 (5)	5539	3900 (6)	3062 (7)
	3	Concrete		10824	8759 (8)	10838 (9)
	4	Timber		1258		1225
	5	Masonry		3034		7210
	6	MSE		146		146
Hi-Maint	10	Other element				
	11	Joint	3773	5654	3094	7929
	12	Joint seal	7544			
	13	Bearing (incl p/h)	6879	6878		6878
	14	Railing	9122			
Drainage	21	Slope prot	7132	3786		
	22	Channel		8259		8259
	23	Drain sys	3969	24		3969
Machinery	31	Machinery	201 (10)	201 (10)	154 (10,11)	201 (10)
	32	Cath prot	4474			
Major	41	Beam	8598			
-	42	Truss/arch/box	234			
	43	Cable	41	41		
	44	Substr elem (exc cap)	11286 (12)			
	45	Culvert	2076			
	46	Appr slab	7260	7260 (13)		7260
Appurtenances	51	Pole/sign	180			

Footnotes

- 1. Wash structure
- 2. Rehab deck and replace overlay
- 3. Repair deck and substrate
- 4. Repair potholes
- 5. Replace paint system
- 6. Spot paint
- 7. Restore top coat
- 8. Clean rebar and patch
- 9. Patch minor spalls
- 10. Includes electrical, hydraulic, and mechanical elements
- 11. Repair and lubricate
- 12. Includes fenders, dolphins, and pile jackets
- 13. Mudjacking

Figure 6.1 Original Action Subcategory definitions for bridge preservation actions (Sobanjo and Thompson, 2001)

New	New ElemName	New skey	New	New actions	New actshort	asubca
		,	akey	New actiong		
12	RC Concrete Deck	1	2	Crack sealing	Crack sealing	40
12	RC Concrete Deck	2	1	Minor repair: clean stains, crack sealing, and repair spalled/delamination	Minor repair	30
12	RC Concrete Deck	3	1	Major repair: clean stains, crack sealing, repair spalled/delamination and exposed rebar	Major repair	20
12	RC Concrete Deck	4	1	Major repair: clean stains, crack sealing, repair spalled/delamination and exposed rebar	Major repair	20
12	RC Concrete Deck	4	2	Replace deck	Replace deck	10
13	PSC Concrete Deck	1	2	Crack sealing	Crack sealing	40
13	PSC Concrete Deck	2	1	Minor repair: clean stains, crack sealing, and repair spalled/delamination	Minor repair	30
13	PSC Concrete Deck	Major repa spalled/de		Major repair: clean stains, crack sealing, repairspalled/delamination and exposed1rebar/prestressing strandsMajor repair		
13	PSC Concrete Deck	4	1	Major repair: clean stains, crack sealing, repair spalled/delamination and exposed rebar/prestressing strands	Major repair deck	20
13	PSC Concrete Deck	4	2	Replace deck	Replace deck	10
15	PSC Concrete Top Flange	1	2	Crack sealing	Crack sealing	4
15	PSC Concrete Top Flange	2	1	Minor repair: clean stains, crack sealing, and repair spalled/delamination	Minor repair	3
15	PSC Concrete Top Flange	3	1	Major repair: clean stains, crack sealing, repair spalled/delamination and exposed rebar/prestressing strands	Major repair	20
15	PSC Concrete Top Flange	4	1	Major repair: clean stains, crack sealing, repair spalled/delamination and exposed rebar/prestressing strands	Major repair	2
15	PSC Concrete Top Flange	4	2	Major repair and rehab of flange	Major repair and rehab of flange	2
16	RC Concrete Top Flange	1	2	Crack sealing	Crack sealing	4
16	RC Concrete Top Flange	2	1	Minor repair: clean stains, crack sealing, and repair spalled/delamination	Minor repair	3
16	RC Concrete Top Flange	3	1	Major repair: clean stains, crack sealing, repair spalled/delamination and exposed rebar	Major repair	2
16	RC Concrete Top Flange	4	1	Major repair: clean stains, crack sealing, repair spalled/delamination and exposed rebar	Major repair	2
16	RC Concrete Top Flange	4	2	Major repair and rehab of flange	Major repair and rehab of flange	20

Table 6.1. Matching New BMS listing of element state actions with action subcategories

New		New	New			
Elemkey	New ElemName	skey	akey	New actiong	New actshort	asubca
28	Steel Deck/Open Grid	2	1	Spot blast	Spot blast deck	40
28	Steel Deck/Open Grid	2	2	Minor repair of corrosion, cracks, and connectors	Minor repair deck	30 ⁻
28	Steel Deck/Open Grid	3	1	Spot blast and minor repair of corrosion and connectors	Spot blast and minor repair deck	30 ⁻
28	Steel Deck/Open Grid	3	2	Spot blast and major repair of corrosion and connectors	Spot blast and major repair deck	20 ⁻
28	Steel Deck/Open Grid	4	1	Spot blast and major repair of corrosion and connectors	Spot blast and major repair deck	20 ⁻
28	Steel Deck/Open Grid	4	2	Replace deck	Replace deck	10 [.]
29	Steel Deck/Conc Grid	2	1	Spot blast	Spot blast deck	401
29	Steel Deck/Conc Grid	2	2	Minor repair of concrete filling, corrosion, cracks, and connectors	Minor repair deck	30-
29	Steel Deck/Conc Grid	3	1	Spot blast and minor repair of concrete filling, corrosion, cracks, and connectors	Spot blast and minor repair deck	30 [,]
29	Steel Deck/Conc Grid	3	2	Spot blast and major repair of concrete filling, corrosion, cracks, and connectors	Spot blast and major repair deck	20 ⁷
29	Steel Deck/Conc Grid	4	1	Spot blast and major repair of concrete filling, corrosion, cracks, and connectors	Spot blast and major repair deck	201
29	Steel Deck/Conc Grid	4	2	Replace deck	Replace deck	10 ⁻
30	Corrug/Orthotpc Deck	2	1	Spot blast	Spot blast deck	40
30	Corrug/Orthotpc Deck	2	2	Minor repair of corrosion, cracks, and connectors	Minor repair deck	30 [,]
30	Corrug/Orthotpc Deck	3	1	Spot blast and minor repair of corrosion and connectors	Spot blast and minor repair deck	30 [.]
30	Corrug/Orthotpc Deck	3	2	Spot blast and major repair of corrosion and connectors	Spot blast and major repair deck	20
30	Corrug/Orthotpc Deck	4	1	Spot blast and major repair of corrosion and connectors	Spot blast and major repair deck	20'
30	Corrug/Orthotpc Deck	4	2	Replace deck	Replace deck	10'

Table 6.1. Matching New BMS listing of element state actions with action subcategories (Cont'd)

New		New	New			
Elemkey	New ElemName	skey	akey	New actiong	New actshort	asubca
				Minor repair of connectors, decay,		
				checks/shakes, cracks, splits/delamination and		
31	Timber Deck	2	1	abrasion	Minor repair deck	30
				Major repair of connectors, decay,		
	T D			checks/shakes, cracks, splits/delamination and	Majar ranajr daalr	2
31	Timber Deck	3	1	abrasion	Major repair deck	20
				Major repair of connectors, decay, checks/shakes, cracks, splits/delamination and		
31	Timber Deck	4	1	abrasion	Major repair deck	20
-						
31	Timber Deck	4	2	Replace deck	Replace deck	1(
38	Reinforced Concrete Slab	1	2	Crack sealing	Crack sealing	40
				Minor repair: clean stains, crack sealing, and		
38	Reinforced Concrete Slab	2	1	repair spalled/delamination	Minor repair	40
				Major repair: clean stains, crack sealing, repair		
38	Reinforced Concrete Slab	3	1	spalled/delamination and exposed rebar	Major repair	2
				Major repair: clean stains, crack sealing, repair		
38	Reinforced Concrete Slab	4	1	spalled/delamination and exposed rebar	Major repair	2
38	Reinforced Concrete Slab	4	2	Replace slab	Replace slab	1(
				Minor repair of connectors, decay,		
				checks/shakes, cracks, splits/delamination and		
54	Timber Slab	2	1	abrasion	Minor repair slab	30
				Major repair of connectors, decay,		
				checks/shakes, cracks, splits/delamination and		
54	Timber Slab	3	1	abrasion	Major repair slab	20
				Major repair of connectors, decay,		
				checks/shakes, cracks, splits/delamination and		
54	Timber Slab	4	1	abrasion	Major repair slab	2
54	Timber Slab	4	2	Replace slab	Replace slab	10
				Minor repair: clean stains, repair corrosion,		
60	Other Deck	2	2	connectors, and spalled/delamination	Minor repair deck	3
				Major repair: clean stains, repair corrosion,		
				connectors, spalled/delamination and exposed		
60	Other Deck	3	1	rebar/prestressing strands	Major repair deck	2
				Major repair: clean stains, repair corrosion,		
				connectors, spalled/delamination and exposed		
60	Other Deck	4	1	rebar/prestressing strands	Major repair deck	20
60	Other Deck	4	2	Replace deck	Replace deck	1

Table 6.1. Matching New BMS listing of element state actions with action subcategories (Cont'd)

New		New	New	Neurodana	Navyastalasut	
Elemkey	New ElemName	skey	akey	New actiong	New actshort	asubca
65	Other Slab	2	2	Minor repair: clean stains, repair corrosion, connectors, and spalled/delamination	Minor repair slab	30
65	Other Slab	3	1	Major repair: clean stains, repair corrosion, connectors, spalled/delamination and exposed rebar/prestressing strands	Major repair slab	20
65	Other Slab	4	1	Major repair: clean stains, repair corrosion, connectors, spalled/delamination and exposed rebar/prestressing strands	Major repair slab	20
65	Other Slab	4	2	Replace slab	Replace slab	10 ⁻
98	Concrete Deck on Precast Deck Panels	1	2	Crack sealing	Crack sealing deck	401
98	Concrete Deck on Precast Deck Panels	2	1	Minor repair: clean stains, crack sealing, and repair spalled/delamination	Minor repair	30
98	Concrete Deck on Precast Deck Panels	3	1	Major repair: clean stains, crack sealing, repair spalled/delamination and exposed rebar	Major repair deck	20'
98	Concrete Deck on Precast Deck Panels	4	1	Major repair: clean stains, crack sealing, repair spalled/delamination and exposed rebar	Major repair deck	20'
98	Concrete Deck on Precast Deck Panels	4	2	Replace deck panels	Replace deck panels	10 ⁻
99	Prestressed Concrete Slab (Sonovoid)	1	2	Crack sealing	Crack sealing	40
99	Prestressed Concrete Slab (Sonovoid)	2	1	Minor repair: clean stains, crack sealing, and repair spalled/delamination	Minor repair	30 [,]
99	Prestressed Concrete Slab (Sonovoid)	3	1	Major repair: clean stains, crack sealing, repair spalled/delamination and exposed rebar/prestressing strands	Major repair	20'
				Major repair: clean stains, crack sealing, repair spalled/delamination and exposed		
99	Prestressed Concrete Slab (Sonovoid)	4	1	rebar/prestressing strands	Major repair	201
99	Prestressed Concrete Slab (Sonovoid)	4	2	Replace slab	Replace slab	10

Table 6.1. Matching New BMS listing of element state actions with action subcategories (Cont'd)

New Elemkey	New ElemName	New skey	New akey	New actiong	New actshort	asubcat
102	Steel Closed Web/Box Girder	2	1	Spot blast	Spot blast	442
102	Steel Closed Web/Box Girder	2	2	Spot blast and major repair of corrosion, cracks, and connectors	Spot blast and minor repair	342
102	Steel Closed Web/Box Girder	3	1	Spot blast and minor repair of corrosion, cracks, and connectors	Spot blast and minor repair	342
102	Steel Closed Web/Box Girder	3	2	Spot blast and major repair of corrosion, cracks, and connectors	Spot blast and major repair	242
102	Steel Closed Web/Box Girder	3	3	Repair distortion	Repair distortion	242
102	Steel Closed Web/Box Girder	4	1	Spot blast and major repair of corrosion, cracks, and connectors	Spot blast and major repair	242
102	Steel Closed Web/Box Girder	4	2	Repair distortion	Repair distortion	242
102	Steel Closed Web/Box Girder	4	3	Replace unit	Replace unit	142
104	Prestressed Concrete Closed Web/Box Girder	1	1	Crack sealing	Crack sealing	442
104	Prestressed Concrete Closed Web/Box Girder	2	2	Minor repair: clean stains, and repair spalled/delamination	Minor repair	342
104	Prestressed Concrete Closed Web/Box Girder	3	1	Major repair: clean stains, repair spalled/delamination and exposed rebar/prestressing strands	Major repair	242
104	Prestressed Concrete Closed Web/Box Girder	4	1	Major repair: clean stains, repair spalled/delamination and exposed rebar/prestressing strands	Major repair	242
104	Prestressed Concrete Closed Web/Box Girder	4	2	Replace unit	Replace unit	142
105	Reinforced Concrete Closed Web/Box Girder	1	1	Crack sealing	Crack sealing	442
105	Reinforced Concrete Closed Web/Box Girder	2	2	Minor repair: clean stains, and repair spalled/delamination	Minor repair	342
105	Reinforced Concrete Closed Web/Box Girder	3	1	Major repair: clean stains, repair spalled/delamination and exposed rebar	Major repair	242
105	Reinforced Concrete Closed Web/Box Girder	4	1	Major repair: clean stains, repair spalled/delamination and exposed rebar	Major repair	242
105	Reinforced Concrete Closed Web/Box Girder	4	2	Replace unit	Replace unit	142

6.2 Matching to specific element state actions

The second approach involved attempting to match new BMS element state actions directly to the specific historical costs. In order to make efficient use of the historical records, an element conversion table was first developed to match the old Pontis element key (ID) to the new BMS element key, based primarily on the descriptions of the element in both tables (Table 6.2). There were several direct matches (same element key and description), with many element pairs having almost the same descriptions, and some cases where assumptions had to be made to assign the old element to the closest element in the new list. For example, old element no. 106, Unpnt Stl Opn Girder, is matched to new element no. 107, Steel Opn Girder, as these two descriptions appear close in meaning. Many cases also have just a basic difference in the numbering, e.g., old element no. 98, Conc Deck on PC Pane, is the same as the new element no. 8098, Conc Deck on PC Pane. Some elements in the old list have no apparent match in the new list, for example, old element no. 13 Unp Conc Deck/AC Ovl , is actually composed of two elements in the new BMS list: bare deck and the protective system. In this case, the bare deck element is chosen as the closest one in the new list (12, RC Concrete Deck).

The next step taken was to utilize the revised action subcategories (Table 5.1) and assign each number appropriately to element state actions in the new BMS list. The research team was informed that FDOT does not currently collect bridge cost information on element maintenance, repair, and replacement (MR&R). Thus the latest most recent cost data available was that from the 2010 BMS study. In order to make use of these data, the conversion table (convert) described above was employed, to modify the 2009 cost data table (cost2009), providing equivalent and matching elements. The overall data relationship is roughly shown in Figure 6.2. A sample of the resulting list of matched new element state actions and costs is shown in Table 6.3. It should be noted that the number of condition states is now four for all elements in the BMS while it ranged from three to five states for the old Pontis elements. Thus each element condition state has to be carefully considered in the Old Pontis list before assigning the corresponding actions in the new BMS equivalent states. It was observed that in elements from the old Pontis with five states, the actions in state 5 (worst state) translated in most of the cases to actions in state four of the new list (worst state). The new BMS actions list has very few actions in state 1, thus many of the old element state actions in state 1 may not be useful in the BMS list. Some unique actions have also been defined for the new BMS, such as "repair distortion" on steel elements and "mitigate scour" in substructure elements; these actions have no matches in the old Pontis list.

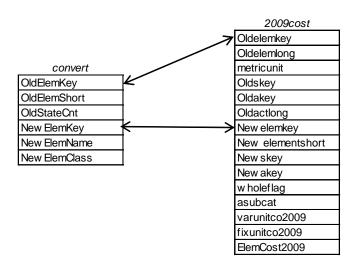


Figure 6.2. Data relationship diagram to derive BMS element state actions

These matched old historical costs are from 2009 and had to be converted to the 2015 costs. This was done using the inflation factors published by FDOT (2015b). The latest year available on the inflation factors list is 2013, (Table 6.4) which is listed same as the factor for 2009 (1.0). Thus the 2009 costs can be assumed to same for the current study. Looking at the two approaches described above, the first approach will identify actsubs for the all element actions, with a need to assign the actsubs to specific elements. The second approach will yield costs for the specific elements. Due to its direct results on the costs for the specific elements, the second approach was adopted and implemented in obtaining the necessary costs.

7		-			
Old			MatchNew		
elemkey	Oldelemshort	Cnt	ElemKey		ElemClass#
12	Bare Concrete Deck	5	12	RC Concrete Deck	NBE
13	Unp Conc Deck/AC Ovl	5	12	RC Concrete Deck	NBE
28	Steel Deck/Open Grid	5	28	Steel Deck/Open Grid	NBE
29	Steel Deck/Conc Grid	5	29	Steel Deck/Conc Grid	NBE
30	Corrug/Orthotpc Deck	5	30	Corrug/Orthotpc Deck	NBE
31	Timber Deck	4	31	Timber Deck	NBE
32	Timber Deck/AC Ovly	4	31	Timber Deck	NBE
38	Bare Concrete Slab	5	38	RC Concrete Slab	NBE
39	Unp Conc Slab/AC Ovl	5	38	RC Concrete Slab	NBE
54	Timber Slab	4	54	Timber Slab	NBE
55	Timber Slab/AC Ovly	4		Timber Slab	NBE
98	Conc Deck on PC Pane	5		Conc Deck on PC Pane	ADE
99	PS Conc Slab	5		PS Conc Slab (Sonovoid)	ADE
101	Unpnt Stl Box Girder	4		Stl Box Girder	NBE
101	Paint Stl Box Girder	5		Stl Box Girder	NBE
102	P/S Conc Box Girder	4		PSC Box Girder	NBE
		4		RC Box Girder	NBE
105	R/Conc Box Girder				
106	Unpnt Stl Opn Girder	4		Steel Opn Girder	NBE
107	Paint Stl Opn Girder	5		Steel Opn Girder	NBE
109	P/S Conc Open Girder	4		PSC Open Girder	NBE
110	R/Conc Open Girder	4		RC Open Girder	NBE
111	Timber Open Girder	4		Timber Open Girder	NBE
112	Unpnt Stl Stringer	4		Other Open Girder	NBE
113	Paint Stl Stringer	5		Steel Stringer	NBE
115	P/S Conc Stringer	4		PSC Stringer	NBE
116	R/Conc Stringer	4		RC Stringer	NBE
117	Timber Stringer	4	117	Timber Stringer	NBE
120	U/Stl Thru Truss/Bot	4	120	Steel Truss	NBE
121	P/Stl Thru Truss/Bot	5	120	Steel Truss	NBE
125	U/Stl Thru Truss/Top	4	120	Steel Truss	NBE
126	P/Stl Thru Truss/Top	5	120	Steel Truss	NBE
130	Unpnt Stl Deck Truss	4	120	Steel Truss	NBE
131	Paint Stl Deck Truss	5	120	Steel Truss	NBE
135	Timber Truss/Arch	4	135	Timber Truss	NBE
140	Unpnt Stl Arch	4	141	Steel Arch	NBE
141	Paint Stl Arch	5	141	Steel Arch	NBE
143	P/S Conc Arch	4	143	PSC Arch	NBE
144	R/Conc Arch	4		RCArch	NBE
145	Other Arch	4		Other Arch	NBE
146	Misc Cable Uncoated	4		Steel Main Cables	NBE
147	Misc Cable Coated	5		Steel Main Cables	NBE
151	Unpnt Stl Floor Beam	4		Steel Floor Beam	NBE
152	Paint Stl Floor Beam	5		Steel Floor Beam	NBE
152	P/S Conc Floor Beam	4		PSC Floor Beam	NBE
155	R/Conc Floor Beam	4		RC Floor Beam	NBE
155	Timber Floor Beam	4		Timber Floor Beam	NBE
160	Unpnt Stl Pin/Hanger	4		Steel Pin / Pin and Hanger	NBE
	Paint Stl Pin/Hanger	-			
161	, , , , , , , , , , , , , , , , , , ,	5		Steel Pin / Pin and Hanger	NBE
201	Unpnt Stl Column	4		Steel Column	NBE
202	Paint Stl Column	5	-	Steel Column	NBE
204	P/S Conc Column	4		PSC Column	NBE
205	R/Conc Column	4		RC Column	NBE
206	Timber Column	4		Timber Column	NBE
207	P/S Conc Holl Pile	4		Steel Tow er	NBE
210	R/Conc Pier Wall	4		RC Pier Wall	NBE
211	Other Mtl Pier Wall	4	211	Other Pier Wall	NBE

Table 6.2. Matching Old Pontis elements to new BMS list of elements

Old			MatchNew		(,
elemkey	Oldelemshort	Cnt	ElemKey	ElemName	ElemClass#
215	R/Conc Abutment	4	215	RC Abutment	NBE
216	Timber Abutment	4	216	Timber Abutment	NBE
217	Other Mtl Abutment	4	217	Masonry Abutment	NBE
220	R/C Sub Pile Cap/Ftg	4	220	RC Pile Cap/Ftg	NBE
230	Unpnt Stl Cap	4	231	Steel Pier Cap	NBE
231	Paint Stl Cap	5	231	Steel Pier Cap	NBE
233	P/S Conc Cap	4	233	PSC Cap	NBE
234	R/Conc Cap	4	234	RC Cap	NBE
235	Timber Cap	4	235	Timber Cap	NBE
240	Metal Culvert	4	240	Steel Culvert	NBE
241	Concrete Culvert	4	241	RC Culvert	NBE
242	Timber Culvert	4	242	Timber Culvert	NBE
243	Misc Culvert	4	243	Other Culvert	NBE
290	Channel	4	8290	Channel	ADE
298	Pile Jacket Bare	4	8298	Pile Jacket Bare	ADE
299	Pile Jacket/Cath Pro	4	8299	Pile Jacket/Cath Pro	ADE
300	Strip Seal Exp Joint	3	300	Strip Seal Expansion Joint	BME
301	Pourable Joint Seal	3		Pourable Joint Seal	BME
302	Compressn Joint Seal	3		Compression Joint Seal	BME
303	Assembly Joint/Seal	3		Assembly Joint With Seal	BME
304	Open Expansion Joint	3		Open Expansion Joint	BME
310	Elastomeric Bearing	3		Elastomeric Bearing	NBE
311	Moveable Bearing	3		Moveable Bearing	NBE
312	Enclosed Bearing	3		Enclosed Bearing	NBE
313	Fixed Bearing	3		Fixed Bearing	NBE
314	Pot Bearing	3		Pot Bearing	NBE
315	Disk Bearing	3		Disk Bearing	NBE
320	P/S Conc Appr Slab	4		PSC Approach Slab	BME
321	R/Conc Approach Slab	4		RC Approach Slab	BME
330	Metal Rail Uncoated	4		Metal Bridge Railing	NBE
331	Conc Bridge Railing	4		RC Bridge Railing	NBE
332	Timb Bridge Railing	3		Timber Bridge Railing	NBE
333	Other Bridge Railing	3		Other Bridge Railing	NBE
333	Metal Rail Coated			0 0	
-		5 3	330	Metal Bridge Railing	NBE
356 357	Steel Fatigue SmFlag Pack Rust Smart Flag	3 4			
	Deck Cracking SmFlag	4			
358	Soffit Smart Flag				
359	Some Smart Flag Settlement SmFlag	5 3			
360	Ŭ	3			
361	Scour Smart Flag				
362	Traf Impact SmFlag	3			
363	Section Loss SmFlag	4			
369	Sub.Sect Loss SmFlag	4			
370	Alert Smart Flag	4		E 1 (B 1 1 1 1	4.55
386	Fender/Dolphin Uncoa	4		Fender/Dolphin Uncoa	ADE
387	P/S Fender/Dolphin	4		P/S Fender/Dolphin	ADE
388	R/Conc Fender/Dolphi	4		R/Conc Fender/Dolphi	ADE
389	Timber Fender/Dolphi	4		Timber Fender/Dolphi	ADE
390	Other Fender/Dolphin	4		Other Fender/Dolphin	ADE
393	Blkhd Sew I Metal Unc	4		Blkhd Sew I Any Mater	ADE
394	R/Conc Abut Slope Pr	4		R/Conc Abut Slope Pr	ADE
395	Timber Abut Slope Pr	4		Timber Abut Slope Pr	ADE
396	Other Abut Slope Pro	4		Other Abut Slope Pro	ADE
397	Drain. Syst Metal	5		Drain. Syst Metal	ADE
398	Drain. Syst Other	4	8398	Drain. Syst Other	ADE
399	Other Xpansion Joint	3	8399	Other Xpansion Joint	ADE

Table 6.2. Matching Old Pontis elements to new BMS list of elements (Cont'd)

Old elemkey	Oldelemshort	OldState Cnt	MatchNew ElemKey	ElemName	ElemClass
474	Walls Uncoated	4	8474	Walls Uncoated	ADE
475	R/Conc Walls	4	8475	R/Conc Walls	ADE
476	Timber Walls	4	8476	Timber Walls	ADE
477	Other Walls	4	8477	Other Walls	ADE
478	MSE Walls	4	8478	MSE Walls	ADE
480	Mast Arm Found	4	8480	Mast Arm Found	ADE
481	Paint Mast Arm Vert	5	8481	Paint Mast Arm Vert	ADE
482	Galvan Mast Arm Vert	5	8482	Galvan Mast Arm Vert	ADE
483	Other Mast Arm Vert	4	8483	RC Mast Arm Vert	ADE
484	Paint Mast Arm Horzn	5		Paint Mast Arm Horzn	ADE
485	Galvan Mast Arm Horz	5		Galvan Mast Arm Horz	ADE
486	Other Mast Arm Horzn	4		Other Mast Arm Horzn	ADE
487	Sign Member Horiz	5		Sign Member Horiz	ADE
488	Sign Member Vertical	5		Sign Member Vertical	ADE
489	Sign Foundation	4		Sign Foundation	ADE
495	Uncoat High Mast L.	4		Uncoat High Mast L.	ADE
496	Painted High Mast L.	5		High Mast Light Pole	ADE
497	Galvan. High Mast L.	5		Galvan. High Mast L.	ADE
498	Other High Mast L.P.	4		Other High Mast L.P.	ADE
499	H. M. L. P. Found.	4		H. M. L. P. Found.	ADE
540	Open Gearing	4		Open Gearing	ADE
540	Speed Reducers	4		Speed Reducers	ADE
541	•	4		Shafts	ADE
	Shafts	4			
543	Shaft Brgs and Coupl	-		Shaft Brgs and Coupl	ADE
544	Brakes	4		Brakes	ADE
545	Emergency Drive	4		Emergency Drive	ADE
546	Span Drive Motors	4		Span Drive Motors	ADE
547	Hydraulic Pow er Unit	4		Hydraulic Pow er Unit	ADE
548	Hydraulic Piping Sys	3		Hydraulic Piping Sys	ADE
549	Hydraulic Cylinders	4		Hydraulic Cylinders	ADE
550	Hopkins Frame	5		Hopkins Frame	ADE
560	Locks	4		Locks	ADE
561	Live Load Shoes	3		Live Load Shoes	ADE
562	Counterw eight Suppor	5	8562	Counterw eight Suppor	ADE
563	Acc Ladd & Plat	5	8563	Acc Ladd & Plat	ADE
564	Counterw eight	4	8564	Counterw eight	ADE
565	Trun/Str and Cur Trk	4	8565	Trun/Str and Cur Trk	ADE
570	Transformers	3	8570	Transformers	ADE
571	Submarine Cable	3	8571	Submarine Cable	ADE
572	Conduit & Junc. Box	3	8572	Conduit & Junc. Box	ADE
573	PLCs	3	8573	PLCs	ADE
574	Control Console	3		Control Console	ADE
580	Navigational Lights	3		Navigational Lights	ADE
581	Operator Facilities	3		Operator Facilities	ADE
582	Lift Bridge Spec. Eq	3		Lift Bridge Spec. Eq	ADE
583	Sw ing Bridge Spec. E	3		Sw ing Bridge Spec. E	ADE
590	Resistance Barriers	3		Resistance Barriers	ADE
591	Warning Gates	3		Warning Gates	ADE
592	Traffic Signals	3		Traffic Signals	ADE

Table 6.2. Matching Old Pontis elements to new BMS list of elements (Cont'd)

Oldelemkey	Oldelemlong	metricunit	Oldskey	Oldakey	Oldactiong	New elemkey	New elementshort	New skey	New akey	asubcat	varunitco2009	fixunitco2009	ElemCost2009
12	Concrete Deck - Bare	sq.m.	5	2	Replace deck	12	RC Concrete Deck	4	2	101	579.66	144.91	724.57
28	Steel Deck - Open Grid	sq.m.	5	2	Replace unit	28	Steel Deck/Open Grid	4	2	101	676.26	169.07	845.33
29	Steel Deck - Concrete Filled Grid	sq.m.	5	2	Replace unit	29	Steel Deck/Conc Grid	4	2	101	772.86	193.21	966.0
30	Steel Deck - Corrugated/Orthotropic/Etc.	sq.m.	5	2	Replace unit	30	Corrug/Orthotpc Deck	4	2	101	31196.53	7799.13	38995.66
31	Timber Deck - Bare	sq.m.	3	2	Replace deck	31	Timber Deck	4	2	101	193.22	48.30	241.52
31	Timber Deck - Bare	sq.m.	4	1	Replace deck	31	Timber Deck	4	2	101	193.22	48.30	241.5
38	Concrete Slab - Bare	sq.m.	5	2	Replace deck	38	RC Concrete Slab	4	2	101	579.66	144.91	724.5
54	Timber Slab	sq.m.	4	1	Replace deck	54	Timber Slab	4	2	101	19.33	4.83	24.16
12	Concrete Deck - Bare	sq.m.	5	1	Repair spalled areas	12	RC Concrete Deck	3	1	132	4679.51	1169.88	5849.39
38	Concrete Slab - Bare	sq.m.	5	1	Repair spalled areas	38	RC Concrete Slab	4	1	132	3431.52	857.88	4289.40
107	Painted Steel Open Girder/Beam	m.	5	2	Replace unit	107	Steel Opn Girder	4	3	141	6088.05	1522.01	7610.07
109	P/S Conc Open Girder/Beam	m.	4	2	Replace unit	109	PSC Open Girder	4	2	141	2502.86	625.71	3128.5
110	Reinforced Conc Open Girder/Beam	m.	4	2	Replace unit	110	RC Open Girder	4	2	141	2502.86	625.71	3128.5
111	Timber Open Girder/Beam	m.	4	2	Replace unit	111	Timber Open Girder	4	2	141	1014.67	253.67	1268.33
112	Unpainted Steel Stringer	m.	4	2	Replace unit	112	Other Open Girder	4	2	141	1420.54	355.14	1775.68
113	Painted Steel Stringer	m.	5	2	Replace unit	113	Steel Stringer	4	3	141	1420.54	355.14	1775.68
116	Reinforced Conc Stringer	m.	4	2	Replace unit	116	RC Stringer	4	2	141	1826.41	456.60	2283.02
117	Timber Stringer	m.	4	2	Replace unit	117	Timber Stringer	4	2	141	771.14	192.79	963.93
152	Painted Steel Floor Beam	m.	5	2	Replace unit	152	Steel Floor Beam	4	3	141	3111.67	777.92	3889.59
154	P/S Conc Floor Beam	m.	4	2	Replace unit	154	PSC Floor Beam	4	2	141	1826.41	456.60	2283.0
102	Painted Steel Closed Web/Box Girder	m.	5	2	Replace unit	102	Stl Box Girder	4	2	142	8489.01	2122.25	10611.2
104	P/S Conc Closed Web/Box Girder	m.	4	2	Replace unit	104	PSC Box Girder	4	2	142	16978.02	4244.51	21222.53
105	Reinforced Concrete Closed Webs/Box Girder	m.	4	2	Replace unit	105	RC Box Girder	4	2	142	3452.19	863.05	4315.24
120	Unpainted Steel Bottom Chord Thru Truss	m.	4	2	Replace unit	120	Steel Truss	4	3	142	4527.47	1131.87	5659.33
135	Timber Truss/Arch	m.	4	2	Replace unit	135	Timber Truss	4	2	142	4527.47	1131.87	5659.33
141	Painted Steel Arch	m.	5	2	Replace unit	141	Steel Arch	4	3	142	5093.41	1273.35	6366.76
143	P/S Conc Arch	m.	4	2	Replace unit	143	PSC Arch	4	2	142	990.39	247.60	1237.9
144	Reinforced Conc Arch	m.	4	2	Replace unit	144	RC Arch	4	2	142	9620.88	2405.22	12026.10
147	Cable - Coated (not embedded in concrete)	ea.	5	2	Replace unit	147	Steel Main Cables	4	2	143	275981.27	68995.32	344976.59
102	Painted Steel Closed Web/Box Girder	m.	5	1	Major rehab unit	102	Stl Box Girder	3	2	202	119844.86	29961.22	149806.08
107	Painted Steel Open Girder/Beam	m.	5	1	Major rehab unit	107	Steel Opn Girder	4	1	202	35953.46	8988.37	44941.83
112	Unpainted Steel Stringer	m.	4	1	Rehab unit	112	Other Open Girder	4	1	202	23968.98	5992.24	29961.22
113	Painted Steel Stringer	m.	5	1	Major rehab unit	113	Steel Stringer	4	1	202	23968.98	5992.24	29961.22
120	Unpainted Steel Bottom Chord Thru Truss	m.	4	1	Rehab unit	120	Steel Truss	4	1	202	179767.30	44941.83	224709.13
141	Painted Steel Arch	m.	5	1	Major rehab unit	141	Steel Arch	4	1	202	149806.09	37451.52	187257.6
152	Painted Steel Floor Beam	m.	5	1	Major rehab unit	152	Steel Floor Beam	4	1	202	23968.98	5992.24	29961.22
28	Steel Deck - Open Grid	sq.m.	3	2	Rehab connectors	28	Steel Deck/Open Grid	3	1	202	176.96	44.24	221.20
28	Steel Deck - Open Grid	sq.m.	4	2	Rehab connectors	28	Steel Deck/Open Grid	3	2	202	294.92	73.73	368.6
28	Steel Deck - Open Grid	sq.m.	5	1	Rehab connectors+rep	28	Steel Deck/Open Grid	4	1	202	393.22	98.30	491.52
29	Steel Deck - Concrete Filled Grid	sq.m.	3	2	Rehab connectors+con	29	Steel Deck/Conc Grid	3	2	202	212.33	53.08	265.4
29	Steel Deck - Concrete Filled Grid	sq.m.	4	2	Rehab connectors+con	29	Steel Deck/Conc Grid	4	1	202	353.89	88.47	442.30
29	Steel Deck - Concrete Filled Grid	sq.m.	5	1	Rehab connectors+con	29	Steel Deck/Conc Grid	4	1	202	471.85	117.96	589.82
30	Steel Deck - Corrugated/Orthotropic/Etc.	sq.m.	5	1	Rehab/replace paint	30	Corrug/Orthotpc Deck	4	1	202	21162.50	5290.63	26453.13
104	P/S Conc Closed Web/Box Girder	m.	4	1	Rehab unit	104	PSC Box Girder	3	1	203	2829.66	707.42	3537.08
105	Reinforced Concrete Closed Webs/Box Girder	m.	4	1	Rehab unit	105	RC Box Girder	3	1	203	2829.66	707.42	3537.08
109	P/S Conc Open Girder/Beam	m.	4	1	Rehab unit	109	PSC Open Girder	4	1	203	2829.66	707.42	3537.0
110	Reinforced Conc Open Girder/Beam	m.	4	1	Rehab unit	110	RC Open Girder	4	1	203	2829.66	707.42	3537.0
116	Reinforced Conc Stringer	m.	4	1	Rehab unit	116	RC Stringer	4	1	203	2829.66	707.42	3537.0
143	P/S Conc Arch	m.	4	1	Rehab unit	143	PSC Arch	4	1	203	2829.66	707.42	3537.0
144	Reinforced Conc Arch	m.	4	1	Rehab unit	144	RC Arch	4	1	203	2829.66	707.42	3537.08
154	P/S Conc Floor Beam	m.	4	1	Rehab unit	154	PSC Floor Beam	4	1	203	2829.66	707.42	3537.08

Oldelemkey	Oldelemlong	metricunit	Oldskey	Oldakey	Oldactiong	New elemkey	New elementshort	New skey	New akey	asubcat	varunitco2009	fixunitco2009	ElemCost2009
111	Timber Open Girder/Beam	m.	3	1	Rehab unit	111	Timber Open Girder	4	1	204	509.35	127.34	636.6
117	Timber Stringer	m.	3	1	Rehab unit	117	Timber Stringer	4	1	204	384.83	96.21	481.0
135	Timber Truss/Arch	m.	3	1	Rehab unit	135	Timber Truss	4	1	204	2376.92	594.23	2971.1
31	Timber Deck - Bare	sq.m.	2	1	Rehab and/or protect	31	Timber Deck	2	1	204	115.94	28.98	144.9
31	Timber Deck - Bare	sq.m.	3	1	Rehab deck	31	Timber Deck	3	1	204	0.00	0.00	0.0
147	Cable - Coated (not embedded in concrete)	ea.	5	1	Rehab unit and repla	147	Steel Main Cables	3	1	243	206985.95	51746.49	258732.4
31	Timber Deck - Bare	sq.m.	4	2	Repair	31	Timber Deck	4	1	301	43833.62	10958.41	54792.03
54	Timber Slab	sq.m.	4	2	Repair	54	Timber Slab	3	1	301	5731.95	1432.99	7164.94
102	Painted Steel Closed Web/Box Girder	m.	3	1	Spot blast, clean &	102	Stl Box Girder	2	2	302	25167.42	6291.86	31459.2
107	Painted Steel Open Girder/Beam	m.	4	1	Spot blast, clean &	107	Steel Opn Girder	2	2	302	467.40	116.85	584.2
113	Painted Steel Stringer	m.	3	1	Spot blast, clean &	113	Steel Stringer	2	2	302	299.61	74.90	374.5
141	Painted Steel Arch	m.	3	1	Spot blast, clean &	141	Steel Arch	2	2	302	3775.11	943.78	4718.8
152	Painted Steel Floor Beam	m.	4	1	Spot blast, clean &	152	Steel Floor Beam	2	2	302	485.37	121.34	606.7
28	Steel Deck - Open Grid	sq.m.	4	1	Spot blast, clean an	28	Steel Deck/Open Grid	2	1	302	196.60	49.15	245.7
29	Steel Deck - Concrete Filled Grid	sq.m.	4	1	Spot blast, clean an	29	Steel Deck/Conc Grid	2	2	302	235.93	58.98	294.9
30	Steel Deck - Corrugated/Orthotropic/Etc.	sq.m.	4	1	Spot blast,clean,pai	30	Corrug/Orthotpc Deck	3	1	302	846.58	211.65	1058.23
104	P/S Conc Closed Web/Box Girder	m.	3	1	Clean steel & patch	104	PSC Box Girder	2	2	303	3236.73	809.18	4045.9
105	Reinforced Concrete Closed Webs/Box Girder	m.	3	1	Clean rebar & patch,	105	RC Box Girder	2	2	303	3236.73	809.18	4045.9
109	P/S Conc Open Girder/Beam	m.	3	1	Clean steel & patch,	109	PSC Open Girder	2	2	303	647.35	161.84	809.1
110	Reinforced Conc Open Girder/Beam	m.	3	1	Clean rebar & patch,	110	RC Open Girder	2	2	303	647.35	161.84	809.1
116	Reinforced Conc Stringer	m.	3	1	Clean rebar & patch,	116	RC Stringer	2	2	303	647.35	161.84	809.1
143	P/S Conc Arch	m.	3	1	Clean steel & patch,	143	PSC Arch	2	2	303	647.35		809.1
144	Reinforced Conc Arch	m.	3	1	Clean rebar & patch,	144	RC Arch	2	2	303	647.35		809.1
154	P/S Conc Floor Beam	m.	3	1	Clean steel and patc	154	PSC Floor Beam	2	2	303	647.35	161.84	809.1
102	Painted Steel Closed Web/Box Girder	m.	2	1	Surface clean	102	Stl Box Girder	2	1	400	91.70		114.6
107	Painted Steel Open Girder/Beam	m.	1	1	Surface clean	107	Steel Opn Girder	2	1	400	91.70		114.6
152	Painted Steel Floor Beam	m.	2	1	Surface clean	152	Steel Floor Beam	2	1	400	91.70	22.93	114.6
28	Steel Deck - Open Grid	sq.m.	2	1	Surface clean	28	Steel Deck/Open Grid	2	1	400	15.65		19.5
29	Steel Deck - Concrete Filled Grid	sq.m.	2	1	Surface clean	29	Steel Deck/Conc Grid	2	1	400	15.65		19.5
12	Concrete Deck - Bare	sq.m.	2	1	Repair spalled/delam	12	RC Concrete Deck	2	1	401	14.12		17.6
12	Concrete Deck - Bare	sq.m.	3	1	Repair spalled areas	12	RC Concrete Deck	3	1	401	28.24		35.2
12	Concrete Deck - Bare	sq.m.	4	1	Repair spalled areas	12	RC Concrete Deck	4	1	401	56.47		70.5
30	Steel Deck - Corrugated/Orthotropic/Etc.	sq.m.	2	1	Seal cracks and/or r	30	Corrug/Orthotpc Deck	2	1	401	30.38		37.9
38	Concrete Slab - Bare	sq.m.	2	1	Repair spalled/delam	38	RC Concrete Slab	2	1	401	14.12		17.6
38	Concrete Slab - Bare	sq.m.	3	1	Repair spalled areas	38	RC Concrete Slab	3	1	401	28.24		35.2
147	Cable - Coated (not embedded in concrete)	ea.	2	1	Clean & Restore Coat	147	Steel Main Cables	2	1	402	13697.60		17122.0
28	Steel Deck - Open Grid	sq.m.	3	1	Surface clean+restor	28	Steel Deck/Open Grid	2	2	402	19.67		24.5
29	Steel Deck - Concrete Filled Grid	sq.m.	3	1	Surface clean+restor	29	Steel Deck/Conc Grid	3	1	402	19.67		24.5
30	Steel Deck - Corrugated/Orthotropic/Etc.	sq.m.	3	1	Surface clean+restor	30	Corrug/Orthotpc Deck	2	2	402	634.84		793.5
104	P/S Conc Closed Web/Box Girder	m.	2	. 1	Seal cracks minor pa	104	PSC Box Girder	2	1	403	226.38		282.9
105	Reinforced Concrete Closed Webs/Box Girder	m.	2	1	Seal cracks minor pa	105	RC Box Girder	1	1	403	254.68		318.3
109	P/S Conc Open Girder/Beam	m.	2	1	Seal cracks minor pa	109	PSC Open Girder	1	1	403	254.68		318.3
110	Reinforced Conc Open Girder/Beam	m.	2	1	Seal cracks minor pa	100	RC Open Girder	2	1	403	254.68		318.3
116	Reinforced Conc Stringer	m.	2	1	Seal cracks minor pa	116	RC Stringer	1	1	403	254.68		318.3
143	P/S Conc Arch	m.	2	1	Seal cracks minor pa	143	PSC Arch	1	1	403	254.68		318.3
143	Reinforced Conc Arch	m.	2	1	Seal cracks minor pa	143	RC Arch	1	1	403	254.68		318.3
154	P/S Conc Floor Beam	m.	2		Seal cracks minor pa	154	PSC Floor Beam	2	1	403	254.68		318.3

Fiscal Year	PDC* Multiplier
1987	2.22
1988	2.20
1989	2.15
1990	2.08
1991	2.01
1992	2.01
1993	2.02
1994	1.99
1995	1.94
1996	1.88
1997	1.82
1998	1.78
1999	1.80
2000	1.75
2001	1.63
2002	1.62
2003	1.66
2004	1.63
2005	1.50
2006	1.33
2007	1.20
2008	1.14
2009	1.00
2010	1.08
2011	1.03
2012	1.01
2013	1.00

Table 6.4. Prior Year Construction Cost Inflation Factors (FDOT, 2015b)

*PDC stands for Present Day Cost

6.3 Estimating costs of new unique element state actions

As mentioned earlier, the implementation of BMS has generated some new unique element state actions, which were not available in the old Pontis database. Two examples of such actions are "Repair distortion" and "Mitigate settlement or scour." The following subsections describes the efforts and results in estimating the costs of these two actions.

6.3.1 Cost of "Repair Distortion"

There are rare documented literatures on cost estimates for steel repair on bridges by heatstraightening. The two most relevant sources of such information obtained were the FDOT's document from the Basis of Estimates (FDOT, 2015c) and an Iowa's report on in-house cost for repair by heatstraightening on a steel bridge (TranSafety, 1997). The FDOT document describes a Pay Item 460-85 "Structural steel repair" with unit of LB or KG and "intended on rehabilitation for in-place heatstraightening, with the quantity based on the weight of steel components to be repaired."

Based on the specific pay item 460-95, FDOT historical bid unit costs were reviewed and three records were identified where steel repairs (heat-straightening) were done using this pay item. The summary of

the costs are shown in Table 6.5. The results, though with limited data, shows an average cost of \$61.17/LB to do such steel repairs.

	No. of	Weighted	Total	Total	Unit			
Item	Conts	Average	Amount	Quantity	Meas	Obs?	Description	BidYear
0460 95	2	\$66.88	\$5,350.00	80.000	LB	Ν	STRUCTURAL STEEL REPAIR	2013
0460 95	2	\$113.64	\$37,500.00	330.000	LB	Ν	STRUCTURAL STEEL REPAIR	2012
0460 95	1	\$3.00	\$30,381.30	10,127.100	LB	Ν	STRUCTURAL STEEL REPAIR	2010
	Mean	\$61.17						

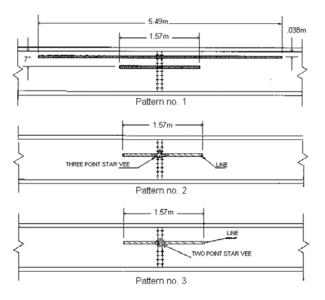
Table 6.5. Historical costs of heat-straightening repairs on Florida bridges (FDOT, 2015c)

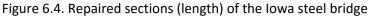
The lowa report describes the efforts by the lowa Department of Transportation (IDOT) in training its own personnel to do heat-straightening repairs on steel bridges, with an example bridge used to illustrate the costs in terms of both the In-house costs and the cost to do it by contract. More details on the methodology mentioned in the Iowa report are shown in Avent and Brakke (1996). The bridge repaired was the IA 130 overpass over I-80 near Davenport, where one girder was hit by a vehicle at the bottom flange, and repaired using heat-straightening. Figure 6.3 shows the damage and repaired sections while Figure 2 illustrates the specific areas and length of the steel girder that was repaired. The report provided the detailed costs as summarized in Table 6.6. Using the length of 5.49 m as shown in Figure 6.4, the average of the in-house and contract costs were estimated per unit length and converted to cost per linear feet of the bridge steel girder. Finally location and time factors were utilized to adjust the cost estimate to Florida costs for 2015. There are various sources of information for cost comparison between cities in the United States, including the Consumer Price Index (CPI). The most relevant source found and related to transportation cost was the report on the work done by Anderson et al. (2015) on estimating, on a national scale, the cost for construction of transit facilities. Based on an industryaccepted reference (R.S. Means Construction Cost Data), Anderson et al. (2015) listed city indexes for some established regions in the U.S., including the index for some specific cities: Des Moines, Iowa (93.7) and three cities from Florida: Jacksonville (85.0), Pensacola (84.8), and Tampa (91.1), resulting in an average of 87.0 for the Florida's cities. According to FDOT's cost index, the cost in 2015 is 1.9 times the cost in 1997 (Table 6.4 shown earlier: 1.82 for 2013 most recent available, but used 1.9 for 2015). The revised costs show an estimate of \$1,510.45 or \$1,600 per LF to do steel repair by heatstraightening.





Figure 6.3. Damaged bridge steel girder before and after repair





By contract:	\$20,000
In-house:	
Equipment purchase:	\$5,320
Equipment rental:	\$735
Cost of technical guidance, the training course, on-site assistance, and travel	
and expenses	\$4,800
Total	\$10,855
Length of repair (m)	5.49
Length of repair (ft)	18.01
Cost/LF (In-house)	\$602.66
Cost/LF (Contract)	\$1,110.38
Average Cost/LF	\$856.52
	<i>ФА БАО 15</i>
Revised Cost/LF (Florida, 2015)	\$1,510.45
Approx: USE/LF	\$1,600.00

Table 6.6. Cost estimate from Iowa report for heat-straightening repairs

6.3.2 Cost of "Mitigate Settlement or Scour"

Based on a relevant prior study for FDOT BMS costs (Sobanjo and Thompson, 2010), data were available for costs related to scour mitigation and repairs: total project costs for riprap projects; and bid unit costs for pay items. The latter were available for pay items measured by SF (e.g., "0530 78 RIPRAP (ARTICULATING BLOCK)," "0547 70 RIPRAP FABRIC-FORMED CONCRETE (8" FILTER POINTS)," and "0547 70 2 RIPRAP FABRIC-FORMED CONCRETE (10" FILTER POINTS)") and items measured by CY ("0530 1 RIPRAP (SAND-CEMENT)"). Estimated cost for the two pay item categories (SF and CY) were \$17.20/SY and \$1,015.14/CY respectively. Using the total costs of eight riprap projects as indicated in Sobanjo and Thompson (2010), the project costs were estimated relative to the deck area, bridge length, and number of main spans. The average values were respectively, \$39.28/SF, \$1,708.66/LF, and \$46,825.06/Span

(Table 6.7). The cost per span was used to estimate a cost per length of abutment/pierwidth (per LF), assuming each abutment has same width as the bridge. Then, assuming four columns per abutment/pier, an average cost estimate was derived for each column as \$9,430.96/EA. The cost for columns and abutment elements were assigned directly to the BMS list of element state actions. Trestles, Caps/Footings, Culverts, and Walls were assumed to be similar to abutments and measured by LF. Piles and Poles, both measured by EA were assumed to be similar to Columns. For the elements needing "Mitigate settlement or scour" actions, and measured by SF, e.g., Abutment Slope Protection, the project cost per deck area were used to estimate the costs instead of the bid unit price of riprap. Due to unit incompatibility, costs could not be estimated for the Steel tower elements. The list of recommended costs for the "Mitigate settlement or scour" actions are shown in Table 6.8, along with some of the assumptions.

				MAIN	CostPer	CostPerDeck	CostPer	CostPer	CostPerAbutment	CostPer
BridgeNo	TypeWork	LetYear	ProjCost2009	SPANS	LengthLF	AreaSF	Span	Abutment/Pier	/PierPerWidthLF	Column
130082	RIPRAP	2005	425,166.22	5	\$2,837.03	\$27.71	\$85,033.24	\$70,861.04	\$692.17	\$17,715.26
160026	RIPRAP	2005	113,348.64	2	\$2,454.02	\$69.91	\$56,674.32	\$37,782.88	\$1,076.76	\$9,445.72
500082	RIPRAP	2005	465,048.40	6	\$807.58	\$18.92	\$77,508.07	\$66,435.49	\$1,554.47	\$16,608.87
030076	RIPRAP	2008	192,634.23	8	\$1,595.92	\$48.67	\$24,079.28	\$21,403.80	\$652.75	\$5,350.95
030082	RIPRAP	2008	27,452.70	4	\$480.05	\$14.45	\$6,863.18	\$5,490.54	\$165.43	\$1,372.64
030099	RIPRAP	2008	34,763.22	4	\$598.79	\$17.65	\$8,690.81	\$6,952.64	\$205.14	\$1,738.16
170037	RIPRAP	2008	129,425.59	3	\$2,391.46	\$55.81	\$43,141.86	\$32,356.40	\$754.42	\$8,089.10
920011	RIPRAP	2007	363,048.45	5	\$2,504.42	\$61.09	\$72,609.69	\$60,508.07	\$1,476.16	\$15,127.02
				Means:	\$1,708.66	\$39.28	\$46,825.06	\$37,723.86	\$822.16	\$9,430.96

Table 6.7. Estimates from FDOT Riprap project costs

Table 6.8. Recommended costs for "Mitigate settlement or scour"

New					0 10015 (0)		
Elemkey 202	NewElemName Steel Column	Newskey 3	Newakey 4	Newactiong Mitigate cottlement or coour	Cost 2015 (\$) \$9.430.96	Units EA	Comments
202	Steel Column	4	4	Mitigate settlement or scour Mitigate settlement or scour	\$9,430.96	EA	
202	Other Material Column	3	3	Mitigate settlement or scour	\$9,430.96	EA	
203	Other Material Column	4	3	Mitigate settlement or scour	\$9,430.96	EA	
204	Prestressed Concrete Column	3	2	Mitigate settlement or scour	\$9,430.96	EA	
204	Prestressed Concrete Column	4	2	Mitigate settlement or scour	\$9,430.96	EA	
205	Reinforced Concrete Column	3	2	Mitigate settlement or scour	\$9,430.96	EA	
205	Reinforced Concrete Column	4	2	Mitigate settlement or scour	\$9,430.96	EA	
206	Timber Column	3	2	Mitigate settlement or scour	\$9,430.96	EA	
206	Timber Column	4	2	Mitigate settlement or scour	\$9,430.96	EA	less metiles with (LEssen EA)
207 207	Steel Tower Steel Tower	3	4	Mitigate settlement or scour Mitigate settlement or scour		FT FT	Incompatible unit (LF vs. EA) Incompatible unit (LF vs. EA)
207	Timber Trestle	3	2	Mitigate settlement or scour	822.16	FT	Trestle assumed similar to abutment/truss
208	Timber Trestle	4	2	Mitigate settlement or scour	822.16	FT	Trestle assumed similar to abutment/truss
210	Reinforced Concrete Pier Wall	3	2	Mitigate settlement or scour	822.16	FT	
210	Reinforced Concrete Pier Wall	4	2	Mitigate settlement or scour	822.16	FT	
211	Other Material Pier Wall	3	3	Mitigate settlement or scour	822.16	FT	
211	Other Material Pier Wall	4	3	Mitigate settlement or scour	822.16	FT	
213	Masonry Pier Wall	3	2	Mitigate settlement or scour	822.16	FT	
213	Masonry Pier Wall	4	2	Mitigate settlement or scour	822.16	FT FT	
215 215	Reinforced Concrete Abutment Reinforced Concrete Abutment	4	2	Mitigate settlement or scour Mitigate settlement or scour	822.16 822.16	FT	
215	Timber Abutment	3	2	Mitigate settlement or scour	822.16	FT	
216	Timber Abutment	4	2	Mitigate settlement or scour	822.16	FT	
217	Masonry Abutment	3	2	Mitigate settlement or scour	822.16	FT	
217	Masonry Abutment	4	2	Mitigate settlement or scour	822.16	FT	
218	Other Material Abutment	3	3	Mitigate settlement or scour	822.16	FT	
218	Other Material Abutment	4	3	Mitigate settlement or scour	822.16	FT	
219	Steel Abutment	3	4	Mitigate settlement or scour	822.16	FT	
219	Steel Abutment	4	3	Mitigate settlement or scour	822.16	FT	
220	Reinforced Concrete Pile Cap/Footing	3	2	Mitigate settlement or scour	822.16	FT	Cap/Footing assumed similar to abutmen
220	Reinforced Concrete Pile Cap/Footing	4	2	Mitigate settlement or scour	822.16	FT	Cap/Footing assumed similar to abutmen
225 225	Steel Pile Steel Pile	3	4	Mitigate settlement or scour Mitigate settlement or scour	\$9,430.96 \$9,430.96	EA EA	Assumed cost for column
225	Prestressed Concrete Pile	3	2	Mitigate settlement or scour	\$9,430.96	EA	Assumed cost for column Assumed cost for column
226	Prestressed Concrete Pile	4	2	Mitigate settlement or scour	\$9,430.96	EA	Assumed cost for column
227	Reinforced Concrete Pile	3	2	Mitigate settlement or scour	\$9,430.96	EA	Assumed cost for column
227	Reinforced Concrete Pile	4	2	Mitigate settlement or scour	\$9,430.96	EA	Assumed cost for column
228	Timber Pile	3	2	Mitigate settlement or scour	\$9,430.96	EA	Assumed cost for column
228	Timber Pile	4	2	Mitigate settlement or scour	\$9,430.96	EA	Assumed cost for column
229	Other Material Pile	3	3	Mitigate settlement or scour	\$9,430.96	EA	Assumed cost for column
229	Other Material Pile	4	3	Mitigate settlement or scour	\$9,430.96	EA	Assumed cost for column
240	Steel Culvert	3	2	Mitigate settlement or scour	822.16	FT	Culvert assumed similar to abutment (LF)
240	Steel Culvert	4	2	Mitigate settlement or scour	822.16	FT	Culvert assumed similar to abutment (LF)
241 241	Reinforced Concrete Culvert Reinforced Concrete Culvert	3	2	Mitigate settlement or scour	822.16 822.16	FT FT	Culvert assumed similar to abutment (LF) Culvert assumed similar to abutment (LF)
241	Timber Culvert	3	2	Mitigate settlement or scour Mitigate settlement or scour	822.16	FT	Culvert assumed similar to abutment (LF)
242	Timber Culvert	4	2	Mitigate settlement or scour	822.16	FT	Culvert assumed similar to abutment (LF)
243	Other Culvert	3	2	Mitigate settlement or scour	822.16	FT	Culvert assumed similar to abutment (LF)
243	Other Culvert	4	2	Mitigate settlement or scour	822.16	FT	Culvert assumed similar to abutment (LF)
244	Masonry Culvert	3	2	Mitigate settlement or scour	822.16	FT	Culvert assumed similar to abutment (LF)
245	Prestressed Concrete Culvert	3	2	Mitigate settlement or scour	822.16	FT	Culvert assumed similar to abutment (LF)
245	Prestressed Concrete Culvert	4	2	Mitigate settlement or scour	822.16	FT	Culvert assumed similar to abutment (LF)
8298	Pile Jacket	3	2	Mitigate settlement or scour	\$9,430.96	EA	Assumed cost for column
8298	Pile Jacket	4	2	Mitigate settlement or scour	\$9,430.96	EA	Assumed cost for column
8386	Fender/Dolphin System (Metal)	3	2	Mitigate settlement or scour	822.16	FT	Assume cost for abutment
8386 8387	Fender/Dolphin System (Metal) Fender/Dolphin System (Prestressed Concrete)	4	2	Mitigate settlement or scour Mitigate settlement or scour	822.16 822.16	FT FT	Assume cost for abutment Assume cost for abutment
8387	Fender/Dolphin System (Prestressed Concrete)	4	2	Mitigate settlement or scour	822.16	FT	Assume cost for abutment
8388	Fender/Dolphin System (Reinforced Concrete)	3	2	Mitigate settlement or scour	822.16	FT	Assume cost for abutment
8388	Fender/Dolphin System (Reinforced Concrete)	4	2	Mitigate settlement or scour	822.16	FT	Assume cost for abutment
8389	Fender/Dolphin System (Timber)	3	2	Mitigate settlement or scour	822.16	FT	Assume cost for abutment
8389	Fender/Dolphin System (Timber)	4	2	Mitigate settlement or scour	822.16	FT	Assume cost for abutment
8390	Fender/Dolphin System (Other material)	3	2	Mitigate settlement or scour	822.16	FT	Assume cost for abutment
8390	Fender/Dolphin System (Other material)	4	2	Mitigate settlement or scour	822.16	FT	Assume cost for abutment
8393	Bulkhead/Seawall	3	2	Mitigate settlement or scour	822.16	FT	Assume cost for abutment
8393	Bulkhead/Seawall	4	2	Mitigate settlement or scour	822.16	FT	Assume cost for abutment
8394	Abutment Slope Protection (Reinforced or Plain Concrete) Abutment Slope Protection (Reinforced or Plain Concrete)	3	2	Mitigate settlement or scour	39.28	SF SF	Assumed project cost/SF for Riprap
8394 8395	Abutment Slope Protection (Reinforced or Plain Concrete) Abutment Slope Protection (Timber)	4	2	Mitigate settlement or scour Mitigate settlement or scour	39.28 39.28	SF	Assumed project cost/SF for Riprap Assumed project cost/SF for Riprap
8395	Abutment Slope Protection (Timber)	4	2	Mitigate settlement or scour	39.28	SF	Assumed project cost/SF for Riprap
8396	Abutment Slope Protection (Other material)	3	2	Mitigate settlement or scour		SF	Assumed project cost/SF for Riprap
8396	Abutment Slope Protection (Other material)	4	2	Mitigate settlement or scour	39.28	SF	Assumed project cost/SF for Riprap
8474	Wingwall/Retaining Wall (Metal)	3	2	Mitigate settlement or scour	822.16	FT	Assume cost for abutment
8474	Wingwall/Retaining Wall (Metal)	4	2	Mitigate settlement or scour		FT	Assume cost for abutment
8475	Wingwall/Retaining Wall (Reinforced or Plain Concrete)	3	2	Mitigate settlement or scour	822.16	FT	Assume cost for abutment
8475	Wingwall/Retaining Wall (Reinforced or Plain Concrete)	4	2	Mitigate settlement or scour	822.16	FT	Assume cost for abutment
8476	Wingwall/Retaining Wall Timber	3	2	Mitigate settlement or scour	822.16	FT	Assume cost for abutment
8476	Wingwall/Retaining Wall Timber	4	2	Mitigate settlement or scour	822.16	FT	Assume cost for abutment
	Wingwall/Retaining Wall Other Material	3	2	Mitigate settlement or scour	822.16	FT	Assume cost for abutment
8477							
8477 8477 8478	Wingwall/Retaining Wall Other Material Mechanically Stabilized Earth Wall	4	2	Mitigate settlement or scour Mitigate settlement or scour	822.16 822.16	FT FT	Assume cost for abutment Assume cost for abutment

New							
	NewElemName	Newskey	Newakey	Newactlong	Cost 2015 (\$)	Units	Comments
8480	Mast Arm Foundation	3	2	Mitigate settlement or scour	\$9,430.96	EA	Assumed cost for column
8481	Mast Arm Vertical Member	3	2	Mitigate settlement or scour	\$9,430.96	EA	Assumed cost for column
8483	Concrete Mast Arm Vertical Member	3	2	Mitigate settlement or scour	\$9,430.96	EA	Assumed cost for column
8483	Concrete Mast Arm Vertical Member	4	2	Mitigate settlement or scour	\$9,430.96	EA	Assumed cost for column
8484	Mast Arm Horizontal Member	3	2	Mitigate settlement or scour	\$9,430.96	EA	Assumed cost for column
8487	Overlane Sign Structure Horizontal Member	3	2	Mitigate settlement or scour		FT	
8488	Overlane Sign Structure Vertical Member	3	2	Mitigate settlement or scour	\$9,430.96	FT	Assumed cost for column
8489	Overlane Sign Structure Foundation	3	2	Mitigate settlement or scour	\$9,430.96	EA	Assumed cost for column
8491	Concrete Overlane Sign Structure Vertical Member	3	2	Mitigate settlement or scour		FT	
8491	Concrete Overlane Sign Structure Vertical Member	4	2	Mitigate settlement or scour		FT	
8496	High Mast Light Poles	3	2	Mitigate settlement or scour	\$9,430.96	EA	Assumed cost for column
8499	High Mast Light Pole Foundation	3	2	Mitigate settlement or scour	\$9,430.96	EA	Assumed cost for column
9207	Prestressed Concrete Hollow Core Pile	3	2	Mitigate settlement or scour	\$9,430.96	EA	Assumed cost for column
9207	Prestressed Concrete Hollow Core Pile	4	2	Mitigate settlement or scour	\$9,430.96	EA	Assumed cost for column

Table 6.8. Recommended costs for mitigation of settlement and scour repairs (Cont'd)

6.4 Compiling final costs for element state actions

There was an initial list of 915 element-state-actions, but 62 were removed because though they were in the old Pontis BMS, they are not needed in the new BMS (Table 6.9). For 255 of the 915 actions, no historical data were directly available, so some assumptions had to be made on the similarity between these elements and corresponding elements which had historical costs. For instance, for new elements such as "PSC Concrete Decks," the estimated costs for new element "RC decks" were assumed. This appears reasonable as data to use until FDOT can collect historical cost data on this new element. Another major assumption was that for cases of similar actions being performed at different condition states (typically states 3 and 4) on the same element, the same costs were assumed for both states; these costs may have to be factored to give a higher cost to the action at the worse state.

For the new elements beginning with "Other" the costs were assumed to be that of the most common element in the type of new elements. For example, cost for an action on "Other Material Truss" was assumed to be that of the corresponding cost for BMS element "Steel Truss." For new elements such as "Steel Gusset Plate," the costs were assumed to be same as the estimated costs for new element "Steel Pin & Hanger Assembly." Due to geometrical similarities, new element "Timber Trestles" was assumed to be similar to "Timber Trusses," which had estimated costs available. For new element "Wearing Surfaces," the costs of minor repairs were assumed to be same as the corresponding costs for the new BMS element "RC Deck." The costs for the new element "Steel Pile" were assumed to be the same as those of new BMS element "Steel Column" (same units EA), but the same could not be done for new element "Steel Tower" (LF) because of the difference in the units of measure.

For a few of the elements, some "loose" assumptions were made, such as the following: cost for actions on BMS element "Secondary Steel Cable" being 2/3 of corresponding available cost on the BMS element "Main Steel Cable"; cost of major repairs on "Wearing Surfaces" were assumed to be 1/2 of major repairs' cost on "RC decks." There are also cases like the "Mast Arm Vertical Member" (EA units) where costs were assumed to be the same as available costs for "Overlane Sign Structure Vertical Member" (LF units), but there is a need convert the cost from LF to EA units. The complete list of element state actions and the costs are shown in Table 6.10, along with the assumptions.

6.5 Conclusions

One of the major tasks in this study is to provide preservation unit costs and other cost parameters necessary to run the BMS software for FDOT. Efforts have been described in this section on extracting historical costs from results of previous BMS research projects at FDOT. An assignment mechanism was developed to match new BMS element to old Pontis elements, in order to make use of these historical

cost records. The list of feasible actions from Table 3.10 was matched to corresponding element state action data from the historical costs. The concept of action subcategory, utilized in the previous FDOT BMS studies was also applied in assigning costs.

Table 6.9. List of element state actions omitted from the BMS

38 98 99	RC Concrete Deck PSC Concrete Deck PSC Concrete Top Flange RC Concrete Top Flange	1	2	Crack sealing
15 16 28 29 30 38 98 99	PSC Concrete Top Flange RC Concrete Top Flange	1	-	
16 28 29 30 38 98 99	RC Concrete Top Flange		2	Crack sealing
28 29 30 38 98 99		1	2	Crack sealing
29 30 38 98 99		1	2	Crack sealing
30 38 98 99	Steel Deck/Open Grid	2	1	Spot blast deck
38 98 99	Steel Deck/Conc Grid	2	1	Spot blast deck
38 98 99	Corrug/Orthotpc Deck	2	1	Spot blast deck
99	Reinforced Concrete Slab	1	2	Crack sealing
99	Concrete Deck on Precast Deck Panels	1	2	Crack sealing deck
	Prestressed Concrete Slab (Sonovoid)	1	2	Crack sealing
102	Steel Closed Web/Box Girder	2	1	Spot blast
104	Prestressed Concrete Closed Web/Box Girder	1	1	Crack sealing
105	Reinforced Concrete Closed Web/Box Girder	1	1	Crack sealing
107	Steel Open Girder/Beam	2	1	Spot blast
109	Prestressed Open Girder/Beam	1	1	Crack sealing
110	Reinforced Concrete Open Girder/Beam	1	1	Crack sealing
113	Steel Stringer	2	1	Spot blast
	Prestressed Concrete Stringer	1	1	Crack sealing
115		1	1	
116	Reinforced Concrete Stringer Steel Truss	2	1	Crack sealing Spot bloct
				Spot blast
141	Steel Arch Prestressed Concrete Arch	2	1	Spot blast
143		1	1	Crack sealing
	Reinforced Concrete Arch	1	1	Crack sealing
147	Steel Main Cables	2	1	Spot blast
148	Secondary Steel Cables	2	1	Spot blast
152	Steel Floor Beam	2	1	Spot blast
154	Prestressed Concrete Floor Beam	1	1	Crack sealing
155	Reinforced Concrete Floor Beam	1	1	Clean
155	Reinforced Concrete Floor Beam	1	2	Miscellaneous Maintenance
161	Steel Pin and Pin & Hanger Assembly or Both	2	1	Spot blast
162	Steel Gusset Plate	2	1	Spot blast
202	Steel Column	2	1	Spot blast
203	Other Material Column	2	1	Spot blast
207	Steel Tower	2	1	Spot blast
211	Other Material Pier Wall	2	1	Spot blast
218	Other Material Abutment	2	1	Spot blast
219	Steel Abutment	2	1	Spot blast
225	Steel Pile	2	1	Spot blast
229	Other Material Pile	2	1	Spot blast
231	Steel Pier Cap	2	1	Spot blast
240	Steel Culvert	2	1	Spot blast
330	Metal Bridge Railing	2	1	Spot blast
332	Timber Bridge Railing	1	2	Miscellaneous Maintenance
	Other Bridge Railing	1	2	Miscellaneous Maintenance
097	PS Conc Slab (Hybrid)	1	2	Crack sealing slab
098	Conc Deck on PC Pane	1	2	Crack sealing deck
099	PS Conc Slab (Sonovoid)	1	2	Crack sealing slab
		•	-	
298	Pile Jacket	2	2	Minor repair
480	Mast Arm Foundation	2	1	Spot blast
480	Mast Arm Vertical Member	2	1	Spot blast
484	Mast Arm Horizontal Member	2	1	Spot blast
404 487	Overlane Sign Structure Horizontal Member	2	1	Spot blast
488	Overlane Sign Structure Portical Member	2	1	Spot blast
		2	1	
	Overlane Sign Structure Foundation			Spot blast
496	High Mast Light Poles	2	1	Spot blast
499	High Mast Light Pole Foundation	2	1	Spot blast
515	Steel Protective Coating	2	1	Spot blast
515	Steel Protective Coating	2	2	Polish paint/coating
515	Steel Protective Coating	3	1	Minor touching of paint/coating
				Spot blast and reapply partial
515	Steel Protective Coating	3	2	paint/coating
				Spot blast and reapply partial
515	Steel Protective Coating	4	1	paint/coating Spot blast and reapply full paint/c

New	New Element News	New	New action	New action about to bot	Cost 2015	I la !t-	Commente
-	New Element Name	state key	key	New action short label	(\$)	Units	Comments
12	RC Concrete Deck	1	2	Crack sealing	4.02	SF	Not needed in BrM
	RC Concrete Deck	2	1	Minor repair	1.82 543.43	SF SF	
	RC Concrete Deck RC Concrete Deck	3	1	Major repair	543.43	SF	
	RC Concrete Deck	4	2	Major repair	67.31	SF	
	PSC Concrete Deck	4	2	Replace deck Crack sealing	07.31	SF	Not needed in BrM
	PSC Concrete Deck	2	2		1.82	SF	Assumed same as RC deck
	PSC Concrete Deck	2	1	Minor repair	543.43	SF	Assumed same as RC deck
	PSC Concrete Deck	4	1	Major repair Major repair dock	543.43	SF	Assumed same as RC deck
	PSC Concrete Deck	4	2	Major repair deck Replace deck	67.31	SF	PSC same as RC
	PSC Concrete Top Flange	4	2	Crack sealing	1.82	SF	Not needed in BrM
	PSC Concrete Top Flange	2	1	Minor repair	1.82	SF	Assumed same as RC deck
	PSC Concrete Top Flange	3	1	Major repair	543.43	SF	Assumed same as RC deck
	PSC Concrete Top Flange	4	1	Major repair	543.43	SF	Assumed same as RC deck
	PSC Concrete Top Flange	4	2	Major repair and rehab of flange	543.43	SF	Assumed same as RC deck
	RC Concrete Top Flange	4	2	Crack sealing	1.82	SF	Not needed in BrM
	RC Concrete Top Flange	2	1	Minor repair	1.82	SF	Assumed same as RC deck
	RC Concrete Top Flange	3	1	Major repair	543.43	SF	Assumed same as RC deck
	RC Concrete Top Flange	4	1	Major repair	543.43	SF	Assumed same as RC deck
	RC Concrete Top Flange	4	2	Major repair and rehab of flange	543.43	SF	Assumed same as RC deck
	Steel Deck/Open Grid	2	2	Spot blast deck	22.83	SF	Not needed in BrM
	Steel Deck/Open Grid	2	2	Minor repair deck	22.83	SF	
	Steel Deck/Open Grid	2	2	Spot blast and minor repair deck	2.28	SF	
	Steel Deck/Open Grid	3	2	Spot blast and major repair deck	34.25	SF	
28	Steel Deck/Open Grid	4	1	Spot blast and major repair deck	45.66	SF	
28	Steel Deck/Open Grid	4	2	Replace deck	78.53	SF	
20	Steel Deck/Conc Grid	2	1	Spot blast deck	2.02	SF	Not needed in BrM
29	Steel Deck/Conc Grid	2	2	Minor repair deck	27.40	SF	Not needed in Brivi
	Steel Deck/Conc Grid	3	1	Spot blast and minor repair deck	2.28	SF	
	Steel Deck/Conc Grid	3	2	Spot blast and major repair deck	24.66	SF	
29	Steel Deck/Conc Grid	4	1	Spot blast and major repair deck	54.80	SF	
	Steel Deck/Conc Grid	4	2	Replace deck	89.75	SF	
30	Corrug/Orthotpc Deck	2	1	Spot blast deck	3.92	SF	Not needed in BrM
30	Corrug/Orthotpc Deck	2	2	Minor repair deck	73.72	SF	
30	Corrug/Orthotpc Deck	3	- 1	Spot blast and minor repair deck	98.31	SF	
30	Corrug/Orthotpc Deck	3	2	Spot blast and major repair deck	54.80	SF	Assumed same as steel deck/open grid
30	Corrug/Orthotpc Deck	4	1	Spot blast and major repair deck	2,457.58	SF	ribbanned banne do eleber debit open grid
30	Corrug/Orthotpc Deck	4	2	Replace deck	3,622.81	SF	
31	Timber Deck	2	1	Minor repair deck	5,655.94	SF	
31	Timber Deck	3	1	Major repair deck	13.46	SF	
31	Timber Deck	4	1	Major repair deck	13.46	SF	Same as state 3 repair
31	Timber Deck	4	2	Replace deck	22.44	SF	
	Reinforced Concrete Slab	4	2	Crack sealing	22.44	SF	Not needed in BrM
	Reinforced Concrete Slab	2	1	Minor repair	1.82	SF	
	Reinforced Concrete Slab	3	1	Major repair	398.50	SF	Same as RC slab repair in state 4
	Reinforced Concrete Slab	4	1	Major repair	398.50	SF	
	Reinforced Concrete Slab	4	2	Replace slab	67.31		
	Timber Slab	2	1	Minor repair slab	739.60	SF	Same as state 3 repair
54	Timber Slab	3	1	Major repair slab	739.60	SF	
54	Timber Slab	4	1	Major repair slab	1.35	SF	Based on timber slab rehab (old) cost data
54	Timber Slab	4	2	Replace slab	2.24	SF	Constant and the constant
	Other Deck	2	2	Minor repair deck	1.82	SF	Assumed same as RC deck
	Other Deck	3	- 1	Major repair deck	543.43	SF	Assumed same as RC deck
	Other Deck	4	1	Major repair deck	543.43	SF	Assumed same as RC deck
	Other Deck	4	2	Replace deck	67.31	SF	Other same as RC
	Other Slab	2	2	Minor repair slab	1.82	SF	Assumed same as RC slab
	Other Slab	3	1	Major repair slab	398.50	SF	Assumed same as RC slab
	Other Slab	4	1	Major repair slab	398.50	SF	Assumed same as RC slab
65	Other Slab	4	2	Replace slab	67.31	SF	Other same as RC
	Concrete Deck on Precast Deck Panels	1	2	Crack sealing deck	001	SF	Not needed in BrM
	Concrete Deck on Precast Deck Panels	2	1	Minor repair	1.82	SF	Assumed same as RC deck
98		-					
98 98	Concrete Deck on Precast Deck Panels	3	1	Maior repair deck	543.43	SF	Assumed same as RC deck
	Concrete Deck on Precast Deck Panels Concrete Deck on Precast Deck Panels	3	1	Major repair deck Major repair deck	543.43 543.43	SF	Assumed same as RC deck Assumed same as RC deck

Table 6.10. Complete listing of costs for BMS element state actions

	0.10. complete listing					\	,
New Elemkev	New Element Name	New state key	New action key	New action short label	Cost 2015 (\$)	Units	Comments
99	Prestressed Concrete Slab (Sonovoid)	1	2	Crack sealing	(*)	SF	Not needed in BrM
99	Prestressed Concrete Slab (Sonovoid)	2	1	Minor repair	1.82	SF	Assumed same as RC slab
99	Prestressed Concrete Slab (Sonovoid)	3	1	Major repair	398.50	SF	Assumed same as RC slab
99	Prestressed Concrete Slab (Sonovoid)	4	1	Major repair	398.50	SF	Assumed same as RC slab
99	Prestressed Concrete Slab (Sonovoid)	4	2	Replace slab	67.31	SF	Assumed same as RC
102	Steel Closed Web/Box Girder	2	1	Spot blast	38.82	FT	Not needed in BrM
102	Steel Closed Web/Box Girder	2	2	Spot blast and minor repair	9,588.79	FT	Same as repair in state 3
102	Steel Closed Web/Box Girder	3	1	Spot blast and minor repair	9,588.79	FT	
102	Steel Closed Web/Box Girder	3	2	Spot blast and major repair	45,660.89	FT	
102	Steel Closed Web/Box Girder	3	3	Repair distortion	1,600.00	FT	
102	Steel Closed Web/Box Girder	4	1	Spot blast and major repair	45,660.89	FT	
102	Steel Closed Web/Box Girder	4	2	Repair distortion	1.600.00	FT	
102	Steel Closed Web/Box Girder	4	3	Replace unit	3,234.31	FT	
102	Prestressed Concrete Closed Web/Box	7	3	Neplace unit	3,234.31		
104	Girder	1	1	Crack sealing		FT	Not needed in BrM
404	Prestressed Concrete Closed Web/Box	2	2	Minne en ein	4 370 33	FT	
104	Girder Prestressea Concrete Closea Web/Box	2	2	Minor repair	1,370.22	FI	
104	Girder	3	1	Major repair	1,078.10	FT	Same as repair in state 4
101	Prestressed Concrete Closed Web/Box				1 070 40		
104	Girder Prestressed Concrete Closed Web/Box	4	1	Major repair	1,078.10	FT	
104	Girder	4	2	Replace unit	6,468.63	FT	
105	Reinforced Concrete Closed Web/Box Girder	1	1	Crack sealing	97.03	FT	Not needed in BrM
105	Reinforced Concrete Closed Web/Box Girder	2	2	Minor repair	1,370.22	FT	
105	Reinforced Concrete Closed Web/Box Girder	3	1	Major repair	1,078.10	FT	Same as repair in state 4
105	Reinforced Concrete Closed Web/Box Girder	4	1	Major repair	1,078.10	FT	
105	Reinforced Concrete Closed Web/Box Girder	4	2	Replace unit	1,315.29	FT	
							Assumed same as Prestressed concrete
106	Other Material Closed Web/Box Girder	2	2	Minor repair	1,370.22	FT	web/box girder
106	Other Material Closed Web/Box Girder	3	1	Major repair	1,078.10	FT	Same as repair in state 4
106	Other Material Closed Web/Box Girder	4	1	Major repair	1,078.10	FT	Assumed same as Reinforced Concrete Closed Web/Box Girder
106	Other Material Closed Web/Box Girder	4	2	Replace unit	1,315.29	FT	Assumed same as RC closed web/box girder
107	Steel Open Girder/Beam	2	1	Spot blast	38.82	FT	Not needed in BrM
107	Steel Open Girder/Beam	2	2	Spot blast and minor repair	155.25	FT	Not needed in Drivi
107	Steel Open Girder/Beam	3	1	Spot blast and minor repair	155.25	FT	Same as repair in state 2
107	Steel Open Girder/Beam	3	2	Spot blast and major repair	13,698.27	FT	
107	Steel Open Girder/Beam	3	3	Repair distortion	1,600.00	FT	
107	Steel Open Girder/Beam	4	1	Spot blast and major repair	13,698.27	FT	
107	Steel Open Girder/Beam	4	2	Repair distortion	1,600.00	FT	
107	Steel Open Girder/Beam	4	3	-	2,577.28	FT	
107	Prestressed Open Girder/Beam	4	1	Replace unit Crack sealing	97.03	FT	Not needed in BrM
109	Prestressed Open Girder/Beam	2	2	Minor repair	274.04	FT	Not needed in brivi
				-			Orana an ana sinin atata d
109	Prestressed Open Girder/Beam	3	1	Major repair	1,078.10	FT	Same as repair in state 4
109	Prestressed Open Girder/Beam	4	1	Major repair	1,078.10	FT	
109	Prestressed Open Girder/Beam	4	2	Replace unit	1,059.54	FT	Not needed in DrM
110	Reinforced Concrete Open Girder/Beam	1	1	Crack sealing	274.04	FT	Not needed in BrM
110	Reinforced Concrete Open Girder/Beam	2	2	Minor repair	274.04	FT	Come co repair in state 1
110	Reinforced Concrete Open Girder/Beam	3	1	Major repair	1,078.10	FT	Same as repair in state 4
110	Reinforced Concrete Open Girder/Beam	4	1	Major repair	1,078.10	FT	
110	Reinforced Concrete Open Girder/Beam	4	2	Replace unit	1,059.54	FT	
111	Timber Open Girder/Beam	2	1	Minor repair	53.91	FT	misc. maint. from old cost data
111	Timber Open Girder/Beam	3	1	Major repair	194.06	FT	Same as repair in state 4
111	Timber Open Girder/Beam	4	1	Major repair	194.06	FT	
111	Timber Open Girder/Beam	4	2	Replace unit	429.54	FT	Accumed come on House of Come
112	Other Material Open Girder/Beam	2	2	Minor repair	274.04	FT	Assumed same as Reinforced Concrete Open Girder/Beam
	-			-			Assumed same as Reinforced Concrete Open
112	Other Material Open Girder/Beam	3	1	Major repair	1,078.10	FT	Girder/Beam
112	Other Material Open Girder/Beam	4	1	Major repair	1,078.10	FT	Assumed same as Reinforced Concrete Open Girder/Beam
112	Other Material Open Girder/Beam	4	2	Replace unit	601.36	FT	
112	Steel Stringer	2	1	Spot blast	001.30	FT	Not needed in BrM
					444.45		
113	Steel Stringer	2	2	Spot blast and minor repair	114.15	FT	Same as repair in state 3
113	Steel Stringer	3	1	Spot blast and minor repair	114.15	FT	
113	Steel Stringer	3	2	Spot blast and major repair	9,132.18	FT	Same as steel repair in state 4
113	Steel Stringer	3	3	Repair distortion	1,600.00	FT	
113	Steel Stringer	4	1	Spot blast and major repair	9,132.18	FT	

113 Stee 113 Stee 115 Pres 115 Pres 115 Pres 115 Pres 115 Pres 115 Pres 116 Rein 116 Rein 116 Rein 116 Rein 117 Timt 117 Timt 117 Timt 118 Othe 118 Othe 120 Stee 120 Stee 120 Stee 120 Stee 135 Timt 135 Timt 135 Timt 136 Othe 136 Othe 136 Othe	ew Element Name eel Stringer eel Stringer estressed Concrete Stringer einforced Stringer einfor	state key 4 1 2 3 4 1 2 3 4 1 2 3 4 2 3 4 2 3 4 2 3 4 2 3 4 2 3 4 2 3 4 2 3 4 2 3 3 3 3 3 3 3	New action key 2 3 3 1 2 1 2 1 2 1 1 2 1 1 2 1 1 2 2 1 1 2 1 1 2 1 2 1 1 2 1 2 1 1 2 1 1 2 1 1 2 1 1 2 1 1 2 1 1 2 1 1 2 1 1 2 1 1 2 1 1 2 1 1 2 1 1 1 2 1 1 1 2 1 1 1 2 1 1 1 2 1 1 1 1 2 1 1 1 1 2 1 1 1 1 2 1 1 1 1 2 1 1 1 1 2 1 1 1 1 1 2 1 1 1 1 1 2 1 1 1 1 1 1 1 1 2 1	New action short label Repair distortion Replace unit Crack sealing Minor repair Major repair Major repair Replace unit Crack sealing Minor repair Major repair Major repair Replace unit Minor repair Major repair Replace unit Minor repair Replace unit Minor repair Replace unit Spot blast and minor repair Spot blast and minor repair	Cost 2015 (\$) 1,600.00 601.36 274.04 1,078.10 1,078.10 709.89 97.03 274.04 1,078.10 1,078.10 1,078.10 146.62 326.45 274.04 1,078.10 1,077.10 1,077.		Comments Not needed in BrM Assume same as RC Stringer Assumed same as RC stringer Assumed same as RC stringer Assumed 2/3 of Prestressed open girder/beam Not needed in BrM Same as repair in state 4 misc. maint. from old cost data Same as repair in state 4 Assumed same as RC stringer
113 Stee 113 Stee 115 Pres 115 Pres 115 Pres 115 Pres 115 Pres 115 Pres 116 Rein 116 Rein 116 Rein 116 Rein 117 Timt 117 Timt 117 Timt 118 Othe 118 Othe 120 Stee 120 Stee 120 Stee 120 Stee 135 Timt 135 Timt 135 Timt 136 Othe 136 Othe 136 Othe	eel Stringer eel Stringer eel Stringer estressed Concrete Stringer einforced Concrete Stringer ember Stringer mber Stringer mber Stringer ther Material Stringer ther Material Stringer eel Truss eel Trus	4 4 1 2 3 4 4 4 1 2 3 4 4 4 2 3 4 4 4 2 3 3 4 4 4 2 2 3 3 3 3	2 3 1 2 1 1 2 1 2 1 2 1 1 2 1 1 2 2 1 1 2 1 2 1 2 1	Repair distortion Replace unit Crack sealing Minor repair Major repair Replace unit Crack sealing Minor repair Major repair Major repair Replace unit Minor repair Major repair Major repair Major repair Major repair Replace unit Minor repair Replace unit Minor repair Replace unit Spot blast Spot blast Spot blast	1,600.00 601.36 274.04 1,078.10 709.89 97.03 274.04 1,078.10 1,078.10 773.18 53.91 146.62 326.45 274.04 1,078.10 1,078.10 1,078.10	FT FT	Not needed in BrM Assume same as RC Stringer Assumed same as RC stringer Assumed same as RC stringer Assumed 2/3 of Prestressed open girder/beam Not needed in BrM Same as repair in state 4 misc. maint. from old cost data Same as repair in state 4 Assumed same as RC stringer Assumed same as RC stringer Assumed same as RC stringer
113 Stee 115 Pres 115 Pres 115 Pres 115 Pres 115 Pres 115 Pres 116 Rein 116 Rein 116 Rein 116 Rein 117 Timt 117 Timt 117 Timt 117 Timt 118 Othe 118 Othe 118 Othe 120 Stee 120 Stee 120 Stee 120 Stee 120 Stee 135 Timt 135 Timt 135 Timt 136 Othe 136 Othe	eel Stringer estressed Concrete Stringer einforced Concrete Stringer mber Stringer mber Stringer mber Stringer ther Material Stringer ther Material Stringer eel Truss	4 1 2 3 4 4 1 2 3 4 4 2 3 4 4 2 3 4 4 2 3 3 4 4 2 3 3 3 3 3 3	3 1 2 1 1 2 1 1 2 1 1 1 2 1 1 1 2 1 1 1 2 1 1 1 2 1 1 1 2 1 1 1 2 1 1 1 2 2 1 1 1 2 2 1 1 1 2 2 1 1 1 2 2 1 1 1 2 2 1 1 1 2 2 1 1 1 2 2 1 1 1 2 2 1 1 1 2 2 1 1 2 1 2 1 1 2 1 1 2 1 2 1 1 2 1 1 2 1 1 2 1 1 2 1 1 2 1 1 1 2 1 1 2 1 1 1 2 1 1 1 1 1 1 1 1 1 1 1 1 1	Replace unit Crack sealing Minor repair Major repair Replace unit Crack sealing Minor repair Major repair Major repair Replace unit Minor repair Major repair Major repair Replace unit Minor repair Replace unit Minor repair Replace unit Minor repair Replace unit Spot blast Spot blast	601.36 274.04 1,078.10 709.99 97.03 274.04 1,078.10 1,078.10 773.18 53.91 146.62 326.45 274.04 1,078.10 1,078.10 1,078.10 773.18	FT FT FT FT FT FT FT FT FT FT FT FT FT F	Assume same as RC Stringer Assumed same as RC stringer Assumed same as RC stringer Assumed 2/3 of Prestressed open girder/beam Not needed in BrM Same as repair in state 4 nisc. maint. from old cost data Same as repair in state 4 Assumed same as RC stringer Assumed same as RC stringer Assumed same as RC stringer
115 Pres 116 Rein 116 Rein 116 Rein 117 Timt 117 Timt 117 Timt 118 Othe 118 Othe 118 Othe 120 Stee 135 Timt 135 Timt 135 Timt 136 Othe	estressed Concrete Stringer estressed Concrete Stringer estressed Concrete Stringer estressed Concrete Stringer estressed Concrete Stringer einforced Concrete Stringer einforced Concrete Stringer einforced Concrete Stringer einforced Concrete Stringer einforced Concrete Stringer einforced Concrete Stringer mber Stringer mber Stringer mber Stringer mber Stringer ther Material Stringer ther Material Stringer ther Material Stringer eel Truss eel Truss eel Truss eel Truss eel Truss eel Truss	1 2 3 4 4 1 2 3 4 4 2 3 4 4 2 3 3 4 4 4 2 2 3 3 3 3	1 2 1 2 1 2 1 2 1 1 2 1 1 2 2 1 1 2 2 1 1 2 2 1 1 2 2 1 1 2 1 1 2 1 2 1 1 2 1 1 2 1 1 2 1 1 2 1 1 2 1 1 2 2 1 1 1 2 2 1 1 1 2 2 1 1 1 2 2 1 1 1 2 2 1 1 1 2 2 2 1 1 1 2 2 2 1 1 1 2 2 2 1 1 1 2 2 2 1 1 1 2 2 2 1 1 1 2 2 2 1 1 1 2 2 2 1 1 1 2 2 1 1 1 2 2 1 1 1 2 2 1 1 1 2 2 1 1 1 2 2 1 1 1 2 2 1 1 1 2 2 1 1 1 1 1 1 1 1 1 1 1 1 1	Crack sealing Minor repair Major repair Replace unit Crack sealing Minor repair Major repair Major repair Replace unit Minor repair Major repair Replace unit Minor repair Replace unit Minor repair Replace unit Minor repair Replace unit Spot blast Spot blast	274.04 1,078.10 1,078.10 709.89 97.03 274.04 1,078.10 1,078.10 773.18 53.91 146.62 146.62 326.45 274.04 1,078.10 1,078.10 1,078.10 1,078.10	FT FT FT FT FT FT FT FT FT FT FT FT FT F	Assume same as RC Stringer Assumed same as RC stringer Assumed same as RC stringer Assumed 2/3 of Prestressed open girder/beam Not needed in BrM Same as repair in state 4 nisc. maint. from old cost data Same as repair in state 4 Assumed same as RC stringer Assumed same as RC stringer Assumed same as RC stringer
115 Pres 115 Pres 115 Pres 115 Pres 115 Pres 115 Pres 116 Rein 116 Rein 116 Rein 116 Rein 116 Rein 117 Timt 117 Timt 117 Timt 118 Othe 118 Othe 120 Stee 120 Stee 120 Stee 120 Stee 120 Stee 135 Timt 135 Timt 136 Othe 136 Othe	estressed Concrete Stringer estressed Concrete Stringer estressed Concrete Stringer estressed Concrete Stringer estressed Concrete Stringer einforced Concrete Stringer einforced Concrete Stringer einforced Concrete Stringer einforced Concrete Stringer einforced Concrete Stringer einforced Concrete Stringer mber Stringer mber Stringer mber Stringer mber Stringer ther Material Stringer ther Material Stringer ther Material Stringer eel Truss eel Truss eel Truss eel Truss eel Truss eel Truss	1 2 3 4 4 1 2 3 4 4 2 3 4 4 2 3 3 4 4 4 2 2 3 3 3 3	1 2 1 2 1 2 1 2 1 1 2 1 1 2 2 1 1 2 2 1 1 2 2 1 1 2 2 1 1 2 1 1 2 1 2 1 1 2 1 1 2 1 1 2 1 1 2 1 1 2 1 1 2 2 1 1 1 2 2 1 1 1 2 2 1 1 1 2 2 1 1 1 2 2 1 1 1 2 2 2 1 1 1 2 2 2 1 1 1 2 2 2 1 1 1 2 2 2 1 1 1 2 2 2 1 1 1 2 2 2 1 1 1 2 2 2 1 1 1 2 2 1 1 1 2 2 1 1 1 2 2 1 1 1 2 2 1 1 1 2 2 1 1 1 2 2 1 1 1 2 2 1 1 1 1 1 1 1 1 1 1 1 1 1	Crack sealing Minor repair Major repair Replace unit Crack sealing Minor repair Major repair Major repair Replace unit Minor repair Major repair Replace unit Minor repair Replace unit Minor repair Replace unit Minor repair Replace unit Spot blast Spot blast	1,078.10 1,078.10 709.89 97.03 274.04 1,078.10 1,078.10 773.18 53.91 146.62 326.45 274.04 1,078.10 1,078.10 773.18	FT FT FT FT FT FT FT FT FT FT FT FT FT F	Assume same as RC Stringer Assumed same as RC stringer Assumed same as RC stringer Assumed 2/3 of Prestressed open girder/beam Not needed in BrM Same as repair in state 4 nisc. maint. from old cost data Same as repair in state 4 Assumed same as RC stringer Assumed same as RC stringer Assumed same as RC stringer
115 Pres 115 Pres 115 Pres 115 Pres 116 Rein 116 Rein 116 Rein 116 Rein 116 Rein 117 Timt 117 Timt 117 Timt 118 Other 118 Other 118 Other 120 Stee 135 Timt 135 Timt 135 Timt 136 Other	estressed Concrete Stringer estressed Concrete Stringer estressed Concrete Stringer estressed Concrete Stringer einforced Concrete Stringer einforced Concrete Stringer einforced Concrete Stringer einforced Concrete Stringer einforced Concrete Stringer mber Stringer mber Stringer mber Stringer mber Stringer ther Material Stringer ther Material Stringer ther Material Stringer ther Material Stringer eel Truss eel Truss eel Truss eel Truss eel Truss eel Truss	2 3 4 1 2 3 4 4 2 3 3 4 4 4 2 3 3 4 4 4 2 3 3 3 3	2 1 2 1 2 1 2 1 1 2 1 1 2 2 1 1 2 2 1 1 1 2 1 1 1 2 2 1 1 1 2 1 1 1 2 1 1 1 1 2 2 1 1 1 1 1 1 1 1 1 1 1 1 1	Minor repair Major repair Replace unit Crack sealing Minor repair Major repair Major repair Replace unit Minor repair Major repair Major repair Replace unit Minor repair Replace unit Major repair Replace unit Major repair Replace unit Spot blast	1,078.10 1,078.10 709.89 97.03 274.04 1,078.10 1,078.10 773.18 53.91 146.62 326.45 274.04 1,078.10 1,078.10 773.18	FT FT	Assume same as RC Stringer Assumed same as RC stringer Assumed same as RC stringer Assumed 2/3 of Prestressed open girder/beam Not needed in BrM Same as repair in state 4 nisc. maint. from old cost data Same as repair in state 4 Assumed same as RC stringer Assumed same as RC stringer Assumed same as RC stringer
115 Pres 115 Pres 115 Pres 115 Pres 116 Rein 116 Rein 116 Rein 116 Rein 117 Timt 117 Timt 117 Timt 118 Othe 118 Othe 118 Othe 120 Stee 120 Stee 120 Stee 120 Stee 120 Stee 130 Stee 135 Timt 135 Timt 135 Timt 136 Othe	estressed Concrete Stringer estressed Concrete Stringer estressed Concrete Stringer einforced Concrete Stringer einforced Concrete Stringer einforced Concrete Stringer einforced Concrete Stringer mber Stringer mber Stringer mber Stringer mber Stringer ther Material Stringer ther Material Stringer ther Material Stringer ell Truss eel Truss eel Truss eel Truss eel Truss eel Truss eel Truss eel Truss	3 4 1 2 3 4 4 2 3 4 4 2 3 4 4 2 2 3 4 4 4 2 2 3 3 3 3	1 1 2 1 2 1 1 2 1 1 2 2 1 1 2 2 1 1 1 2 2 1 1 1 2 2 1 1 1 2 2 1 1 1 2 2 1 1 1 2 2 1 1 1 2 2 1 1 1 2 2 1 1 1 2 2 1 1 1 2 2 1 1 1 2 2 1 1 1 2 2 1 1 1 2 2 1 1 1 2 2 1 1 1 2 2 1 1 1 2 2 1 1 1 2 2 1 1 1 2 2 1 1 2 1 1 2 2 1 1 2 1 1 2 2 1 1 2 1 1 2 1 1 2 1 1 2 1 1 2 1 1 2 1 1 2 1 1 2 1 1 2 1 1 1 2 1 1 2 1 1 1 2 1 1 1 1 2 1 1 1 1 1 2 1 1 1 1 1 1 1 1 1 1 1 1 1	Major repair Major repair Replace unit Crack sealing Minor repair Major repair Major repair Replace unit Minor repair Major repair Replace unit Minor repair Major repair Major repair Replace unit Major repair Spot blast	1,078.10 1,078.10 709.89 97.03 274.04 1,078.10 1,078.10 773.18 53.91 146.62 326.45 274.04 1,078.10 1,078.10 773.18	FT FT	Assumed same as RC stringer Assumed same as RC stringer Assumed 2/3 of Prestressed open girder/beam Not needed in BrM Same as repair in state 4 misc. maint. from old cost data Same as repair in state 4 Assumed same as RC stringer Assumed same as RC stringer Assumed same as RC stringer
115 Pres 115 Pres 116 Rein 116 Rein 116 Rein 116 Rein 116 Rein 117 Timt 117 Timt 117 Timt 117 Timt 118 Othe 118 Othe 118 Othe 120 Stee 120 Stee 120 Stee 120 Stee 120 Stee 130 Stee 135 Timt 135 Timt 135 Timt 136 Othe	estressed Concrete Stringer estressed Concrete Stringer einforced Concrete Stringer einforced Concrete Stringer einforced Concrete Stringer einforced Concrete Stringer mber Stringer mber Stringer mber Stringer mber Stringer ther Material Stringer ther Material Stringer ther Material Stringer ell Truss eel Truss	4 4 1 2 3 4 4 2 3 4 4 2 3 4 4 2 3 4 4 2 3 3 3 3 3	1 2 1 1 2 1 1 2 1 1 2 2 1 1 2 1 2 1 2 1	Major repair Replace unit Crack sealing Minor repair Major repair Major repair Replace unit Minor repair Major repair Replace unit Major repair Major repair Major repair Replace unit Spot blast	1,078.10 709.89 97.03 274.04 1,078.10 773.18 53.91 146.62 326.45 274.04 1,078.10 1,078.10 773.18	FT FT FT FT FT FT FT FT FT FT FT FT	Assumed same as RC stringer Assumed 2/3 of Prestressed open girder/beam Not needed in BrM Same as repair in state 4 misc. maint, from old cost data Same as repair in state 4 Assumed same as RC stringer Assumed same as RC stringer Assumed same as RC stringer
115 Press 116 Rein 116 Rein 116 Rein 116 Rein 116 Rein 117 Timt 117 Timt 117 Timt 117 Timt 118 Othe 118 Othe 118 Othe 120 Stee 120 Stee 120 Stee 120 Stee 120 Stee 130 Stee 135 Timt 135 Timt 135 Timt 136 Othe	estressed Concrete Stringer einforced Concrete Stringer einforced Concrete Stringer einforced Concrete Stringer einforced Concrete Stringer einforced Concrete Stringer mber Stringer mber Stringer mber Stringer mber Stringer ther Material Stringer ther Material Stringer ther Material Stringer eller Material Stringer eel Truss eel Truss eel Truss eel Truss eel Truss eel Truss eel Truss eel Truss eel Truss eel Truss	4 1 2 3 4 4 2 3 4 4 4 2 2 3 4 4 4 2 2 2 3 3 3 3	2 1 2 1 1 2 1 1 2 2 1 1 2 1 2 1 2 1	Replace unit Crack sealing Minor repair Major repair Replace unit Minor repair Major repair Major repair Replace unit Minor repair Major repair Replace unit Spot blast	709.89 97.03 274.04 1,078.10 1,078.10 773.18 53.91 146.62 326.45 274.04 1,078.10 1,078.10 773.18	FT FT FT FT FT FT FT FT FT FT FT FT	Assumed 2/3 of Prestressed open girder/beam Not needed in BrM Same as repair in state 4 misc. maint. from old cost data Same as repair in state 4 Assumed same as RC stringer Assumed same as RC stringer Assumed same as RC stringer
115 Press 116 Rein 116 Rein 116 Rein 116 Rein 116 Rein 117 Timt 117 Timt 117 Timt 117 Timt 118 Othe 118 Othe 118 Othe 120 Stee 120 Stee 120 Stee 120 Stee 120 Stee 130 Stee 135 Timt 135 Timt 135 Timt 136 Othe	estressed Concrete Stringer einforced Concrete Stringer einforced Concrete Stringer einforced Concrete Stringer einforced Concrete Stringer einforced Concrete Stringer mber Stringer mber Stringer mber Stringer mber Stringer ther Material Stringer ther Material Stringer ther Material Stringer eller Material Stringer eel Truss eel Truss eel Truss eel Truss eel Truss eel Truss eel Truss eel Truss eel Truss eel Truss	4 1 2 3 4 4 2 3 4 4 4 2 2 3 4 4 4 2 2 2 3 3 3 3	2 1 2 1 1 2 1 1 2 2 1 1 2 1 2 1 2 1	Replace unit Crack sealing Minor repair Major repair Replace unit Minor repair Major repair Major repair Replace unit Minor repair Major repair Replace unit Spot blast	709.89 97.03 274.04 1,078.10 1,078.10 773.18 53.91 146.62 326.45 274.04 1,078.10 1,078.10 773.18	FT FT FT FT FT FT FT FT FT FT FT FT	Assumed 2/3 of Prestressed open girder/beam Not needed in BrM Same as repair in state 4 misc. maint. from old cost data Same as repair in state 4 Assumed same as RC stringer Assumed same as RC stringer Assumed same as RC stringer
116 Rein 116 Rein 116 Rein 116 Rein 116 Rein 117 Timit 117 Timit 117 Timit 117 Timit 117 Timit 118 Other 118 Other 120 Steer 135 Timit 135 Timit 135 Timit 136 Other 136 Other	einforced Concrete Stringer einforced Concrete Stringer einforced Concrete Stringer einforced Concrete Stringer einforced Concrete Stringer mber Stringer mber Stringer mber Stringer ther Material Stringer ther Material Stringer ther Material Stringer el Truss eel Truss eel Truss eel Truss eel Truss eel Truss eel Truss eel Truss eel Truss eel Truss	1 2 3 4 4 2 3 4 4 4 2 2 3 4 4 4 2 2 2 3 3 3 3	1 2 1 2 1 1 2 1 2 2 1 1 2 1 2 1 2 1	Crack sealing Minor repair Major repair Replace unit Minor repair Major repair Major repair Replace unit Minor repair Major repair Major repair Replace unit Spot blast Spot blast	97.03 274.04 1,078.10 1,078.10 773.18 53.91 146.62 326.45 274.04 1,078.10 1,078.10 773.18	FT	Not needed in BrM Same as repair in state 4 misc. maint. from old cost data Same as repair in state 4 Assumed same as RC stringer Assumed same as RC stringer Assumed same as RC stringer
116 Rein 116 Rein 116 Rein 117 Timit 117 Timit 117 Timit 117 Timit 117 Timit 117 Timit 118 Other 118 Other 120 Steer 135 Timit 135 Timit 135 Timit 136 Other	einforced Concrete Stringer einforced Concrete Stringer einforced Concrete Stringer mber Stringer mber Stringer mber Stringer mber Stringer ther Material Stringer ther Material Stringer ther Material Stringer el Truss eel Truss eel Truss eel Truss eel Truss eel Truss eel Truss eel Truss eel Truss eel Truss	2 3 4 2 3 4 4 2 3 4 4 2 2 2 3 3 3 3 3	2 1 1 2 1 1 2 2 1 1 2 1 2 1 2 1	Minor repair Major repair Replace unit Minor repair Major repair Major repair Replace unit Minor repair Major repair Major repair Replace unit Spot blast Spot blast and minor repair	274.04 1,078.10 773.18 53.91 146.62 326.45 274.04 1,078.10 1,078.10 773.18	FT FT FT FT FT FT FT FT FT FT FT	Same as repair in state 4 misc. maint. from old cost data Same as repair in state 4 Assumed same as RC stringer Assumed same as RC stringer Assumed same as RC stringer
116 Rein 116 Rein 116 Rein 117 Timit 117 Timit 117 Timit 117 Timit 117 Timit 118 Othe 118 Othe 118 Othe 118 Othe 120 Stee 120 Stee 120 Stee 120 Stee 120 Stee 135 Timit 135 Timit 135 Timit 136 Othe 136 Othe	einforced Concrete Stringer einforced Concrete Stringer mber Stringer mber Stringer mber Stringer mber Stringer ther Material Stringer ther Material Stringer el Truss eel Truss eel Truss eel Truss eel Truss eel Truss eel Truss eel Truss eel Truss	3 4 2 3 4 4 2 2 3 4 4 4 2 2 2 3 3 3 3 3	1 1 2 1 1 2 2 1 1 2 1 2 1 2 1 2 1 2 1 1 2 1 1 1 2 1 1 1 2 1 1 1 2 1 1 1 2 1 1 1 2 1 1 1 1 2 1 1 1 1 2 1 1 1 2 1 1 1 2 1 1 1 2 1 1 1 2 1 1 1 2 1 1 1 2 1 1 1 2 1 1 1 2 1 1 1 2 1 1 1 2 1 1 1 1 2 1 1 1 1 2 1 1 1 1 1 2 1 1 1 1 1 2 1 1 1 1 1 1 1 1 1 1 1 1 1	Major repair Major repair Replace unit Minor repair Major repair Replace unit Minor repair Minor repair Major repair Major repair Replace unit Spot blast Spot blast	1,078.10 1,078.10 773.18 53.91 146.62 326.45 274.04 1,078.10 1,078.10 773.18	FT FT FT FT FT FT FT FT FT FT	misc. maint. from old cost data Same as repair in state 4 Assumed same as RC stringer Assumed same as RC stringer Assumed same as RC stringer
116 Rein 116 Rein 117 Timit 117 Timit 117 Timit 117 Timit 117 Timit 117 Timit 118 Othe 118 Othe 118 Othe 120 Stee 120 Stee 120 Stee 120 Stee 120 Stee 135 Timit 135 Timit 135 Timit 136 Othe 136 Othe	einforced Concrete Stringer einforced Concrete Stringer mber Stringer mber Stringer mber Stringer ther Material Stringer ther Material Stringer ther Material Stringer eel Truss eel Truss eel Truss eel Truss eel Truss eel Truss eel Truss eel Truss eel Truss	4 4 2 3 4 4 2 3 4 4 4 2 2 3 3 3 3	1 2 1 1 2 2 1 1 2 1 2 1 2 1 2 1	Major repair Replace unit Minor repair Major repair Replace unit Minor repair Major repair Major repair Replace unit Spot blast Spot blast	1,078.10 773.18 53.91 146.62 326.45 274.04 1,078.10 1,078.10 773.18	FT FT FT FT FT FT FT FT FT	misc. maint. from old cost data Same as repair in state 4 Assumed same as RC stringer Assumed same as RC stringer Assumed same as RC stringer
116 Rein 116 Rein 117 Timit 117 Timit 117 Timit 117 Timit 117 Timit 117 Timit 118 Othe 118 Othe 118 Othe 120 Stee 120 Stee 120 Stee 120 Stee 120 Stee 135 Timit 135 Timit 135 Timit 136 Othe 136 Othe	einforced Concrete Stringer einforced Concrete Stringer mber Stringer mber Stringer mber Stringer ther Material Stringer ther Material Stringer ther Material Stringer eel Truss eel Truss eel Truss eel Truss eel Truss eel Truss eel Truss eel Truss eel Truss	4 4 2 3 4 4 2 3 4 4 4 2 2 3 3 3 3	1 2 1 1 2 2 1 1 2 1 2 1 2 1 2 1	Major repair Replace unit Minor repair Major repair Replace unit Minor repair Major repair Major repair Replace unit Spot blast Spot blast	1,078.10 773.18 53.91 146.62 326.45 274.04 1,078.10 1,078.10 773.18	FT FT FT FT FT FT FT FT FT	misc. maint. from old cost data Same as repair in state 4 Assumed same as RC stringer Assumed same as RC stringer Assumed same as RC stringer
116 Rein 117 Timit 117 Timit 117 Timit 117 Timit 117 Timit 118 Othe 118 Othe 118 Othe 118 Othe 118 Othe 120 Stee 120 Stee 120 Stee 120 Stee 120 Stee 120 Stee 135 Timit 135 Timit 135 Timit 136 Othe 136 Othe	einforced Concrete Stringer mber Stringer mber Stringer mber Stringer mber Stringer ther Material Stringer ther Material Stringer ther Material Stringer ther Material Stringer eel Truss eel Truss eel Truss eel Truss eel Truss eel Truss eel Truss eel Truss eel Truss	4 2 3 4 4 2 3 4 4 2 2 2 3 3 3 3	2 1 1 2 2 1 1 2 1 2 1 2 1	Replace unit Minor repair Major repair Major repair Replace unit Minor repair Major repair Major repair Replace unit Spot blast Spot blast and minor repair	773.18 53.91 146.62 326.45 274.04 1,078.10 1,078.10 773.18	FT FT FT FT FT FT FT FT	Same as repair in state 4 Assumed same as RC stringer Assumed same as RC stringer Assumed same as RC stringer
117 Timk 117 Timk 117 Timk 117 Timk 118 Othe 118 Othe 118 Othe 118 Othe 118 Othe 119 Stee 120 Stee 135 Timk 135 Timk 135 Timk 136 Othe 136 Othe	mber Stringer mber Stringer mber Stringer mber Stringer mber Material Stringer ther Material Stringer ther Material Stringer ther Material Stringer ell Truss eel Truss	2 3 4 2 3 4 4 2 2 2 3 3 3 3	1 1 2 2 1 1 2 1 2 1 2 1	Minor repair Major repair Major repair Replace unit Minor repair Major repair Major repair Replace unit Spot blast Spot blast	53.91 146.62 326.45 274.04 1,078.10 1,078.10 773.18	FT FT FT FT FT FT FT	Same as repair in state 4 Assumed same as RC stringer Assumed same as RC stringer Assumed same as RC stringer
117 Timb 117 Timb 117 Timb 118 Othe 120 Stee 135 Timt 135 Timt 135 Timt 136 Othe	mber Stringer mber Stringer mber Stringer ther Material Stringer ther Material Stringer ther Material Stringer ther Material Stringer eel Truss eel Truss eel Truss eel Truss eel Truss eel Truss eel Truss	3 4 2 3 4 4 2 2 2 3 3 3 3 3	1 2 2 1 1 2 1 2 1 2 1	Major repair Major repair Replace unit Minor repair Major repair Major repair Replace unit Spot blast Spot blast	146.62 146.62 326.45 274.04 1,078.10 1,078.10 773.18	FT FT FT FT FT FT	Same as repair in state 4 Assumed same as RC stringer Assumed same as RC stringer Assumed same as RC stringer
117 Timit 117 Timit 118 Othe 118 Othe 118 Othe 118 Othe 118 Othe 118 Othe 120 Stee 135 Timt 135 Timt 136 Othe 136 Othe	mber Stringer mber Stringer ther Material Stringer ther Material Stringer ther Material Stringer ther Material Stringer eel Truss	4 4 2 3 4 4 2 2 3 3 3 3 3	1 2 1 1 2 1 2 1 2 1	Major repair Major repair Replace unit Minor repair Major repair Major repair Replace unit Spot blast Spot blast	146.62 326.45 274.04 1,078.10 1,078.10 773.18	FT FT FT FT FT	Assumed same as RC stringer Assumed same as RC stringer Assumed same as RC stringer
117 Timit 117 Timit 118 Othe 118 Othe 118 Othe 118 Othe 118 Othe 118 Othe 120 Stee 135 Timt 135 Timt 136 Othe 136 Othe	mber Stringer mber Stringer ther Material Stringer ther Material Stringer ther Material Stringer ther Material Stringer eel Truss	4 4 2 3 4 4 2 2 3 3 3 3 3	1 2 1 1 2 1 2 1 2 1	Major repair Replace unit Minor repair Major repair Major repair Replace unit Spot blast Spot blast	146.62 326.45 274.04 1,078.10 1,078.10 773.18	FT FT FT FT FT	Assumed same as RC stringer Assumed same as RC stringer Assumed same as RC stringer
117 Timit 118 Othe 118 Othe 118 Othe 118 Othe 118 Othe 118 Othe 120 Stee 135 Timt 135 Timt 135 Timt 136 Othe 136 Othe	mber Stringer ther Material Stringer ther Material Stringer ther Material Stringer ther Material Stringer eel Truss	4 2 3 4 4 2 2 3 3 3 3 3	2 2 1 2 1 2 1 2 1	Replace unit Minor repair Major repair Major repair Replace unit Spot blast Spot blast and minor repair	326.45 274.04 1,078.10 1,078.10 773.18	FT FT FT FT FT	Assumed same as RC stringer Assumed same as RC stringer
118 Othe 118 Othe 118 Othe 118 Othe 120 Stee 135 Timt 135 Timt 135 Timt 136 Othe 136 Othe	ther Material Stringer ther Material Stringer ther Material Stringer ther Material Stringer eel Truss	2 3 4 2 2 3 3 3 3	2 1 2 1 2 1 2 1	Minor repair Major repair Major repair Replace unit Spot blast Spot blast and minor repair	274.04 1,078.10 1,078.10 773.18	FT FT FT FT	Assumed same as RC stringer Assumed same as RC stringer
118 Othe 118 Othe 118 Othe 120 Stee 135 Timt 135 Timt 135 Timt 136 Othe	ther Material Stringer ther Material Stringer ell Truss eel Truss	3 4 2 2 3 3 3 3	1 1 2 1 2 1	Major repair Major repair Replace unit Spot blast Spot blast and minor repair	1,078.10 1,078.10 773.18	FT FT FT	Assumed same as RC stringer Assumed same as RC stringer
118 Othe 118 Othe 118 Othe 120 Stee 135 Timt 135 Timt 135 Timt 136 Othe	ther Material Stringer ther Material Stringer ell Truss eel Truss	3 4 2 2 3 3 3 3	1 1 2 1 2 1	Major repair Major repair Replace unit Spot blast Spot blast and minor repair	1,078.10 1,078.10 773.18	FT FT FT	Assumed same as RC stringer Assumed same as RC stringer
118 Othe 118 Othe 120 Stee 135 Timt 135 Timt 135 Timt 136 Othe	ther Material Stringer ther Material Stringer eel Truss	4 4 2 2 3 3 3 3	1 2 1 2 1	Major repair Replace unit Spot blast Spot blast and minor repair	1,078.10 773.18	FT FT	Assumed same as RC stringer
118 Othe 120 Stee 135 Timt 135 Timt 136 Othe 136 Othe	ther Material Stringer eel Truss eel Truss eel Truss eel Truss eel Truss eel Truss eel Truss eel Truss	4 2 3 3 3 3	2 1 2 1	Replace unit Spot blast Spot blast and minor repair	773.18	FT	-
120 Stee 135 Timt 135 Timt 136 Othe 136 Othe 136 Othe	eel Truss eel Truss eel Truss eel Truss eel Truss eel Truss eel Truss eel Truss	2 2 3 3 3	1 2 1	Spot blast Spot blast and minor repair			Assumed same as RC stringer
120 Stee 135 Timt 135 Timt 135 Timt 136 Othe 136 Othe	eel Truss eel Truss eel Truss eel Truss eel Truss eel Truss eel Truss	2 3 3 3	2	Spot blast and minor repair		FT	-
120 Stee 135 Timt 135 Timt 135 Timt 136 Othe 136 Othe	eel Truss eel Truss eel Truss eel Truss eel Truss eel Truss eel Truss	2 3 3 3	2	Spot blast and minor repair	404 10		Not needed in BrM
120 Stee 135 Timt 135 Timt 135 Timt 136 Othe 136 Othe	eel Truss eel Truss eel Truss eel Truss eel Truss	3 3 3	1		1 404.10		
120 Stee 120 Stee 120 Stee 120 Stee 120 Stee 120 Stee 135 Timt 135 Timt 135 Timt 136 Othe 136 Othe	eel Truss eel Truss eel Truss eel Truss	3		Snot blast and minor ropair		FT	Same as state 3
120 Stee 120 Stee 120 Stee 120 Stee 135 Timt 135 Timt 135 Timt 135 Timt 136 Othe 136 Othe	eel Truss eel Truss eel Truss	3	2	opor biascand minor repair	404.10	FT	
120 Stee 120 Stee 120 Stee 135 Timt 135 Timt 135 Timt 135 Timt 136 Othe 136 Othe 136 Othe	eel Truss eel Truss			Spot blast and major repair	68,491.34	FT	
120 Stee 120 Stee 120 Stee 135 Timt 135 Timt 135 Timt 135 Timt 136 Othe 136 Othe 136 Othe	eel Truss eel Truss		3	Repair distortion	1,600.00	FT	
120 Stee 120 Stee 135 Timt 135 Timt 135 Timt 135 Timt 135 Timt 135 Timt 136 Othe 136 Othe	eel Truss				-		
120 Stee 135 Timb 135 Timb 135 Timb 135 Timb 135 Timb 136 Othe 136 Othe		4	1	Spot blast and major repair	68,491.34	FT	
135 Timb 135 Timb 135 Timb 135 Timb 135 Timb 135 Timb 136 Othe 136 Othe	eel Truss	4	2	Repair distortion	1,600.00	FT	
135 Timb 135 Timb 135 Timb 135 Timb 135 Timb 135 Timb 136 Othe 136 Othe		4	3	Replace unit	1,724.97	FT	
135 Timt 135 Timt 135 Timt 135 Timt 136 Othe 136 Othe					-	FT	misc. maint. from old cost data
135 Timit 135 Timit 136 Other 136 Other	mber Truss	2	1	Minor repair	53.91		
135 Timt 136 Othe 136 Othe	mber Truss	3	1	Major repair	905.61	FT	Same as repair in state 4
136 Othe 136 Othe	mber Truss	4	1	Major repair	905.61	FT	
136 Othe 136 Othe	mber Truss	4	2	Replace unit	1,724.97	FT	
136 Othe							A survey of a series of a start to use
	ther Material Truss	2	2	Minor repair	404.10	FT	Assumed same as steel truss
102	ther Material Truss	3	1	Major repair	68,491.34	FT	Assumed same as steel truss
136 Othe	ther Material Truss	4	1	Major repair	68,491.34	FT	Assumed same as steel truss
	ther Material Truss	4	2	Replace unit	1,724.97	FT	Assumed same as steel truss
					1,724.57		
141 Stee	eel Arch	2	1	Spot blast		FT	Not needed in BrM
141 Stee	eel Arch	2	2	Spot blast and minor repair	1,438.32	FT	Same as repair in state 3
141 Stee	eel Arch	3	1	Spot blast and minor repair	1,438.32	FT	
	eel Arch	3	2	Spot blast and major repair	57,076.12		
					-		
141 Stee	eel Arch	3	3	Repair distortion	1,600.00	FT	
141 Stee	eel Arch	4	1	Spot blast and major repair	57,076.12	FT	
141 Stee	eel Arch	4	2	Repair distortion	1,600.00	FT	
		4	3				
	eel Arch			Replace unit	1,940.59	FT	
142 Othe	ther Material Arch	2	2	Minor repair	1,438.32	FT	Assumed same as steel arch
142 Othe	ther Material Arch	3	1	Major repair	57,076.12	FT	Assumed same as steel arch
	ther Material Arch	4	1	Major repair	57,076.12		Same as repair in state 3
	ther Material Arch	4	2	Replace unit	1,940.59		Assumed same as steel arch
143 Pres	estressed Concrete Arch	1	1	Crack sealing	97.03	FT	Not needed in BrM
143 Pres	estressed Concrete Arch	2	2	Minor repair	274.04	FT	
		3	1		1,078.10		Same as repair in state 4
	restressed Concrete Arch			Major repair	-		Same as repair in state 4
	restressed Concrete Arch	4	1	Major repair	1,078.10	FT	
143 Pres	restressed Concrete Arch	4	2	Replace unit	377.34	FT	
144 Rein	einforced Concrete Arch	1	1	Crack sealing	97.03	FT	Not needed in BrM
			2				
	einforced Concrete Arch	2		Minor repair	274.04		
144 Rein	einforced Concrete Arch	3	1	Major repair	1,078.10	FT	Same as repair in state 4
144 Rein	einforced Concrete Arch	4	1	Major repair	1,078.10	FT	
	einforced Concrete Arch	4	2	Replace unit	3,665.55		
145 Mas	asonry Arch	2	2	Minor repair	274.04	FT	Assumed same as RC arch
145 Mas	asonry Arch	3	1	Major repair	1,078.10	FT	Assumed same as RC arch
	asonry Arch	4	1	Major repair	1,078.10	FT	Assumed same as RC arch
145 Mas	asonry Arch	4	2	Replace unit	3,665.55	FT	Assumed same as RC arch
146 Timb	mber Arch	2	1	Minor repair	53.91	FT	same as timber truss
146 Timb	Inder Arch	3	1	Major repair	53.91	FT	Same as repair in state 2

New		New	New action		Cost 2015	•	,
	New Element Name	state key	key	New action short label	(\$)	Units	Comments
146	Timber Arch	4	1	Major repair	905.61	FT	
146	Timber Arch	4	2	Replace unit	3,665.55	FT	Assumed same as RC arch
147	Steel Main Cables	2	1	Spot blast	11,414.67	FT	Not needed in BrM
147	Steel Main Cables	2	2	Spot blast and minor repair	17,122.00	FT	
147	Steel Main Cables	3	1	Spot blast and minor repair	17,122.00	FT	
147	Steel Main Cables	3	2	Spot blast and major repair	258,732.44	FT	Assumerd same as state 4
147	Steel Main Cables	4	1	Spot blast and major repair	258,732.44	FT	
147	Steel Main Cables	4	2	Replace unit	344,976.59	FT	
148	Secondary Steel Cables	2	1	Spot blast		FT	Not needed in BrM
148	Secondary Steel Cables	2	2	Spot blast and minor repair	11,471.74	FT	Assumed 2/3 of steel main cables
148	Secondary Steel Cables	3	1	Spot blast and minor repair	11,471.74	FT	Assumed 2/3 of steel main cables
148	Secondary Steel Cables	3	2	Spot blast and major repair	173,350.74	FT	Assumed 2/3 of steel main cables
148	Secondary Steel Cables	4	1	Spot blast and major repair	173,350.74	FT	Assumed 2/3 of steel main cables
148	Secondary Steel Cables	4	2	Replace unit	231,134.32	FT	Assumed 2/3 of steel main cables
	Other Material Secondary Cable	2	2	Minor repair	11,471.74	FT	Assumed 2/3 of steel main cables
149	Other Material Secondary Cable	3	1	Major repair	173,350.74	FT	Assumed 2/3 of steel main cables
149	Other Material Secondary Cable	4	1	Major repair	173,350.74	FT	Assumed 2/3 of steel main cables
149	Other Material Secondary Cable	4	2	Replace unit	231,134.32	FT	Assumed 2/3 of steel main cables
	Steel Floor Beam	2	1	Spot blast	38.82	FT	Not needed in BrM
152	Steel Floor Beam	2	2	Spot blast and minor repair	184.93	FT	Same as state 3
152	Steel Floor Beam	3	- 2	Spot blast and minor repair	184.93	FT	
152		3			184.93 9,132.18		
152	Steel Floor Beam Steel Floor Beam	3	2	Spot blast and major repair		FT	
				Repair distortion	1,600.00		
152	Steel Floor Beam	4	1	Spot blast and major repair	9,132.18	FT	
152	Steel Floor Beam	4	2	Repair distortion	1,600.00	FT	
	Steel Floor Beam	4	3	Replace unit	1,317.27	FT	
	Prestressed Concrete Floor Beam	1	1	Crack sealing		FT	Not needed in BrM
	Prestressed Concrete Floor Beam	2	2	Minor repair	274.04	FT	
154	Prestressed Concrete Floor Beam	3	1	Major repair	1,078.10	FT	Same as repair in state 4
	Prestressed Concrete Floor Beam	4	1	Major repair	1,078.10	FT	
154	Prestressed Concrete Floor Beam	4	2	Replace unit	773.18	FT	
155	Reinforced Concrete Floor Beam	1	1	Clean		FT	Not needed in BrM
155	Reinforced Concrete Floor Beam	1	2	Miscellaneous Maintenance		FT	Not needed in BrM
155	Reinforced Concrete Floor Beam	2	2	Minor repair	274.04	FT	Assume same as Prestressed Floor beam
155	Reinforced Concrete Floor Beam	3	1	Major repair	1,078.10	FT	Assume same as Prestressed Floor beam
155	Reinforced Concrete Floor Beam	3	2	Major rehab	1,078.10	FT	Same as repair in state 4
155	Reinforced Concrete Floor Beam	4	1	Major rehab	1,078.10	FT	
155	Reinforced Concrete Floor Beam	4	2	Replace unit	773.18	FT	
156	Timber Floor Beam	2	1	Minor repair	53.91	FT	
156	Timber Floor Beam	3	1	Major repair	215.62	FT	Same as repair in state 4
156	Timber Floor Beam	4	1	Major repair	215.62	FT	
156	Timber Floor Beam	4	2	Replace unit	326.45	FT	
157	Other Material Floor Beam	2	2	Minor repair	274.04	FT	Assume same as RC Floor beam
157	Other Material Floor Beam	3	1	Major repair	274.04	FT	Assume same as RC Floor beam
157	Other Material Floor Beam	4	1	Major repair	274.04	FT	Assume same as RC Floor beam
157	Other Material Floor Beam	4	2	Replace unit	773.18	FT	Assumed same as RC floor beam
	Steel Pin and Pin & Hanger Assembly or Both	2	1	Spot blast		EA	Not needed in BrM
161	Steel Pin and Pin & Hanger Assembly or Both	2	2	Spot blast and minor repair	259.34	EA	same as state 3
	Steel Pin and Pin & Hanger Assembly or Both	3	1	Spot blast and minor repair	259.34		
	Steel Pin and Pin & Hanger Assembly or Both	3	2	Spot blast and major repair	171,220.00		
161	Steel Pin and Pin & Hanger Assembly or Both	4	1	Spot blast and major repair	171,220.00		
161	Steel Pin and Pin & Hanger Assembly or Both	4	2	Replace unit	2,136,972.25	EA	
	Steel Gusset Plate	2	1	Spot blast	2,100,012.20	EA	Not needed in BrM
162	Steel Gusset Plate	2	2	Spot blast and minor repair	259.34	EA	assembly
162	Steel Gusset Plate	3	1	Spot blast and minor repair	259.34	EA	assembly
	Steel Gusset Plate	3	2	Spot blast and major repair	171,220.00		
102	Steel Gusset Plate	3	2			EA	assembly
160	Gleer Gussel Fiale			Repair distortion	1,240.00		accombly
			1	Spot blast and major repair	171,220.00	EA	assembly
162	Steel Gusset Plate	4		Densis distantion:			
162 162	Steel Gusset Plate Steel Gusset Plate	4	2	Repair distortion	1,240.00	EA	
162 162 162	Steel Gusset Plate Steel Gusset Plate Steel Gusset Plate	4	2 3	Replace unit	1,240.00 2,136,972.25	EA	assembly
162 162 162 202	Steel Gusset Plate Steel Gusset Plate Steel Gusset Plate Steel Column	4 4 2	2 3 1	Replace unit Spot blast	2,136,972.25	EA EA	Not needed in BrM
162 162 162 202 202	Steel Gusset Plate Steel Gusset Plate Steel Gusset Plate Steel Column Steel Column	4 4 2 2	2 3 1 2	Replace unit Spot blast Spot blast and minor repair	2,136,972.25 57.07	EA EA EA	
162 162 202 202 202 202	Steel Gusset Plate Steel Gusset Plate Steel Gusset Plate Steel Column	4 4 2	2 3 1	Replace unit Spot blast	2,136,972.25	EA EA	Not needed in BrM

New		New	New action		Cost 2015		
Elemkey	New Element Name	state key	key	New action short label	(\$)	Units	Comments
202	Steel Column	3	3	Repair distortion	24,000.00	EA	
202	Steel Column	3	4	Mitigate settlement or scour	9,430.96	EA	
202	Steel Column	4	1	Spot blast and major repair	2,282.93	EA	
202	Steel Column	4	2	Repair distortion	24,000.00	EA	
202	Steel Column	4	3	Mitigate settlement or scour	9,430.96	EA	
202	Steel Column	4	4	Replace unit	43,122.08	EA	
203	Other Material Column	2	1	Spot blast		EA	Not needed in BrM
203	Other Material Column	2	2	Spot blast and minor repair	2,282.93	EA	Same as state 3
203	Other Material Column	3	1	Spot blast and major repair	2,282.93	EA	Assumed same as steel column
203	Other Material Column	3	2	Repair distortion	24,000.00	EA	
203	Other Material Column	3	3	Mitigate settlement or scour	9,430.96	EA	
203	Other Material Column	4	1	Spot blast and major repair	2,282.93	EA	Assumed same as steel column
203	Other Material Column	4	2	Repair distortion	24,000.00	EA	
203	Other Material Column	4	3	Mitigate settlement or scour	9,430.96	EA	
203	Other Material Column	4	4	Replace unit	43,122.08	EA	Assumed same as RC column
204	Prestressed Concrete Column	2	2	Minor repair	685.07	EA	
204	Prestressed Concrete Column	3	1	Major repair	10,780.52	EA	Same as repair in state 4
204	Prestressed Concrete Column	3	2		-	EA	Game as repair in state 4
204		4	2	Mitigate settlement or scour Major repair	9,430.96	EA	
	Prestressed Concrete Column				10,780.52		
204	Prestressed Concrete Column	4	2	Mitigate settlement or scour	9,430.96	EA	
204	Prestressed Concrete Column	4	3	Replace unit	43,122.08	EA	
205	Reinforced Concrete Column	2	2	Minor repair	685.07	EA	-
205	Reinforced Concrete Column	3	1	Major repair	10,780.52	EA	Same as repair in state 4
205	Reinforced Concrete Column	3	2	Mitigate settlement or scour	9,430.96	EA	
205	Reinforced Concrete Column	4	1	Major repair	10,780.52	EA	
205	Reinforced Concrete Column	4	2	Mitigate settlement or scour	9,430.96	EA	
205	Reinforced Concrete Column	4	3	Replace unit	43,122.08	EA	
206	Timber Column	2	1	Minor repair	215.62	EA	
206	Timber Column	3	1	Major repair	1,293.67	EA	Same as repair in state 4
206	Timber Column	3	2	Mitigate settlement or scour	9,430.96	EA	
206	Timber Column	4	1	Major repair	1,293.67	EA	
206	Timber Column	4	2	Mitigate settlement or scour	9,430.96	EA	
206	Timber Column	4	3	Replace unit	2,156.10	EA	
207	Steel Tower	2	1	Spot blast		FT	Not needed in BrM
							Cannot be assumed same as column; differe
207	Steel Tower	2	2	Spot blast and minor repair		FT	units
207	Steel Tower	3	1	Spot blast and minor repair		FT	Cannot be assumed same as column; differe units
201		, , , , , , , , , , , , , , , , , , ,		opot blast and minor repair			Cannot be assumed same as column; differe
207	Steel Tower	3	2	Spot blast and major repair		FT	units
207	Steel Tower	3	3	Repair distortion	1,600.00	FT	
007	Other L Tarran			• • • • • • • • • • • • • • • • • • •			Cannot be assumed same as column; differe
207	Steel Tower	3	4	Mitigate settlement or scour		FT	units Cannot be assumed same as column; differe
207	Steel Tower	4	1	Spot blast and major repair		FT	units
207	Steel Tower	4	2	Repair distortion	1,600.00	FT	
		-			.,		Cannot be assumed same as column; differe
207	Steel Tower	4	3	Mitigate settlement or scour	0.00	FT	units
207	Steel Tower	4	4	Replace unit	43,122.08	FT	
208	Timber Trestle	2	1	Minor repair	53.91	FT	Similar to timber truss
208	Timber Trestle	3	1	Major repair	905.61	FT	Assume same as timber truss
208	Timber Trestle	3	2	Mitigate settlement or scour		FT	
208	Timber Trestle	4	1	Major repair	905.61	FT	Assume same as timber truss
208	Timber Trestle	4	2	Mitigate settlement or scour	822.16	FT	
208	Timber Trestle	4	3	Replace unit	1,724.97	FT	Assumed same as timber truss
210	Reinforced Concrete Pier Wall	2	2	Minor repair	479.58	FT	
210	Reinforced Concrete Pier Wall	3	1	Major repair	1,078.10	FT	Same as repair in state 4
210	Reinforced Concrete Pier Wall	3	2	Mitigate settlement or scour	822.16	FT	came as repair in state 4
210	Reinforced Concrete Pier Wall	4	1	-	1,078.10	FT	
				Major repair			
210	Reinforced Concrete Pier Wall	4	2	Mitigate settlement or scour	822.16	FT	
210	Reinforced Concrete Pier Wall	4	3	Replace unit	6,468.63	FT	
211	Other Material Pier Wall	2	1	Spot blast		FT	Not needed in BrM
211	Other Material Pier Wall	2	2	Spot blast and minor repair	479.58	FT	Assumed same as RC Pier wall
211	Other Material Pier Wall	3	1	Spot blast and major repair	479.58	FT	Assumed same as RC Pier wall
		0	2	Repair distortion	1,600.00	FT	
211	Other Material Pier Wall	3	2		.,		
	Other Material Pier Wall Other Material Pier Wall	3	3	Mitigate settlement or scour	822.16	FT	

Table 6.10. Complete listing of costs for BMS element state actions (Cont'd)

Table	0.10. Complete listing	01 00.	515 101 1	bivis ciciliciti state	actions		it u)
New Elemkey	New Element Name	New state key	New action key	New action short label	Cost 2015 (\$)		Comments
211	Other Material Pier Wall	4	2	Repair distortion	1,600.00	FT	
211	Other Material Pier Wall	4	3	Mitigate settlement or scour	822.16	FT	
211	Other Material Pier Wall	4	4	Replace unit	6,468.63	FT	
212	Timber Pier Wall	2	1	Minor repair	53.91	FT	Assumed same as Timber abutment
212	Timber Pier Wall	2	2	Minor repair & add a protective system	53.91	FT	Assumed same as Timber abutment
212	Timber Pier Wall	3	1	Major repair	797.80	FT	Assumed same as Timber abutment
212	Timber Pier Wall	3	2	Major repair & add a protective system	797.80	FT	Assumed same as Timber abutment
212	Timber Pier Wall	4	1	Major repair		FT	Assumed same as Timber abutment
212	Timber Pier Wall	4	2	Replace unit	1,336.85	FT	Assumed same as Timber abutment
		2	2		1,000.00	FT	Assumed same as imper abutment
213	Masonry Pier Wall	2	2	Minor repair		FI	Assume same as repair on masonry
213	Masonry Pier Wall	3	1	Major repair	1,056.54	FT	abutment/LF
213	Masonry Pier Wall	3	2	Mitigate settlement or scour	822.16	FT	
	-			_			Assume same as repair on masonry
	Masonry Pier Wall	4	1	Major repair	1,056.54	FT	abutment/LF
213	Masonry Pier Wall	4	2	Mitigate settlement or scour	822.16	FT	
213	Masonry Pier Wall	4	3	Replace unit	6,468.63	FT	Assumed same as RC pier wall
215	Reinforced Concrete Abutment	2	2	Minor repair	205.53	FT	
215	Reinforced Concrete Abutment	3	1	Major repair		FT	
215	Reinforced Concrete Abutment	3	2	Mitigate settlement or scour	822.16	FT	
215	Reinforced Concrete Abutment	4	1	Major repair	1,078.10	FT	
215	Reinforced Concrete Abutment	4	2	Mitigate settlement or scour	822.16	FT	
215	Reinforced Concrete Abutment	4	3	Replace unit	1,768.09	FT	
215	Timber Abutment	2	1	Minor repair	53.91	FT	
210		3					Como os rensis in state 4
	Timber Abutment		1	Major repair	797.80	FT	Same as repair in state 4
216	Timber Abutment	3	2	Mitigate settlement or scour	822.16	FT	
216	Timber Abutment	4	1	Major repair	797.80	FT	
216	Timber Abutment	4	2	Mitigate settlement or scour	822.16		
216	Timber Abutment	4	3	Replace unit	1,336.85	FT	
217	Masonry Abutment	2	2	Minor repair		FT	
217	Masonry Abutment	3	1	Major repair	1,056.54	FT	Same as repair in state 4
217	Masonry Abutment	3	2	Mitigate settlement or scour	822.16	FT	
217	Masonry Abutment	4	1	Major repair	1,056.54	FT	
217	Masonry Abutment	4	2	Mitigate settlement or scour	822.16	FT	
217	Masonry Abutment	4	3	Replace unit	1,768.09	FT	
218	Other Material Abutment	2	1	Spot blast	.,		Not needed in BrM
218	Other Material Abutment	2	2	Spot blast and minor repair		FT	
					205.52		Assumed some as DC Abutment
218	Other Material Abutment	3	1	Spot blast and major repair	205.53	FT	Assumed same as RC Abutment
218	Other Material Abutment	3	2	Repair distortion	1,600.00	FT	
218	Other Material Abutment	3	3	Mitigate settlement or scour	822.16	FT	
218	Other Material Abutment	4	1	Spot blast and major repair	205.53	FT	Assumed same as RC Abutment
218	Other Material Abutment	4	2	Repair distortion	1,600.00	FT	
218	Other Material Abutment	4	3	Mitigate settlement or scour	822.16	FT	
218	Other Material Abutment	4	4	Replace unit	1,768.09	FT	Assumed same as RC abutment
219	Steel Abutment	2	1	Spot blast		FT	Not needed in BrM
219	Steel Abutment	2	2	Spot blast and minor repair		FT	
219	Steel Abutment	3	1	Spot blast and minor repair		FT	
219	Steel Abutment	3	2	Spot blast and major repair		FT	
	Steel Abutment	3	3	Repair distortion	1,600.00	FT	
	Steel Abutment	3	4	Mitigate settlement or scour	822.16		
	Steel Abutment	4	4	Spot blast and major repair	JEE. 10	FT	
					1 000 000		
219	Steel Abutment	4	2	Repair distortion	1,600.00	FT	
219	Steel Abutment	4	3	Mitigate settlement or scour	822.16		
219	Steel Abutment	4	4	Replace unit		FT	
220	Reinforced Concrete Pile Cap/Footing	2	2	Minor repair	685.07	FT	
220	Reinforced Concrete Pile Cap/Footing	3	1	Major repair	10,780.52	FT	Same as repair in state 4
220	Reinforced Concrete Pile Cap/Footing	3	2	Mitigate settlement or scour		FT	
220	Reinforced Concrete Pile Cap/Footing	4	1	Major repair	10,780.52	FT	
220	Reinforced Concrete Pile Cap/Footing	4	2	Mitigate settlement or scour	822.16	FT	
	Reinforced Concrete Pile Cap/Footing	4	3	Replace unit	215,610.38		
225	Steel Pile	2	1	Spot blast			Not needed in BrM
225	Steel Pile	2	2	Spot blast and minor repair	57.07	EA	Assume same as steel column
	Steel Pile	3	1	Spot blast and minor repair	57.07	EA	Assume same as steel column
225		3		oper place and minor repair	51.01	-	source dame as steer column
225			2	Spot blast and major repair	2 202 02	F۵	Assume same as steel column
225 225 225	Steel Pile Steel Pile	3	2	Spot blast and major repair Repair distortion	2,282.93 24,000.00	EA EA	Assume same as steel column

Table 6.10. Complete listing of costs for BMS element state actions (Cont'd)

Table 6.10. Complete listing of costs for BMS element state actions (Cont'd)
--

ement Name	state key	key	New action short label	(\$)	Units	Comments
)	3	4	Mitigate settlement or scour	9,430.96	EA	
)	4	1	Spot blast and major repair	2,282.93	EA	Assume same as steel column
)	4	2	Repair distortion	24,000.00	EA	
)	4	3	Mitigate settlement or scour	9,430.96	EA	
)	4	4	Replace unit	43,122.08	EA	Assumed same as steel column
ed Concrete Pile	2	2	Minor repair		EA	
ed Concrete Pile	3	1	Major repair	685.07	EA	
ed Concrete Pile	3	2	Mitigate settlement or scour	9,430.96	EA	
ed Concrete Pile	4	1	Major repair	685.07	EA	
ed Concrete Pile	4	2	Mitigate settlement or scour	9,430.96	EA	
ed Concrete Pile	4	3	Replace unit	43,122.08		Assumed same as prestressed concrete column
ed Concrete Pile	2	2	Minor repair		EA	
ed Concrete Pile	3	1	Major repair	685.07	EA	
ed Concrete Pile	3	2	Mitigate settlement or scour	9,430.96	EA	
ed Concrete Pile	4	1	Major repair	685.07	EA	
ed Concrete Pile	4	2	Mitigate settlement or scour	9,430.96	EA	
ed Concrete Pile	4	3	Replace unit	43,122.08	EA	Assumed same as RC column
ile	2	1	Minor repair	215.62	EA	same as timber column
ile	3	1	Major repair	1,293.67	EA	Same as repair in state 4
ile	3	2	Mitigate settlement or scour	9,430.96	EA	
ile	4	1	Major repair	1,293.67	EA	Same as timber column
ile	4	2	Mitigate settlement or scour	9,430.96	EA	
ile	4	3	Replace unit	2,156.10	EA	Assumed same as timber column
terial Pile	2	1	Spot blast		EA	Not needed in BrM
terial Pile	2	2	Spot blast and minor repair	685.07	EA	Assumed same as RC column
terial Pile	3	1	Spot blast and major repair	10,780.52	EA	Assumed same as RC column
terial Pile	3	2	Repair distortion	24,000.00	EA	
terial Pile	3	3	Mitigate settlement or scour	9,430.96	EA	
terial Pile	4	1	Spot blast and major repair	10,780.52	EA	Assumed same as RC column
terial Pile	4	2	Repair distortion	24,000.00	EA	
terial Pile	4	3	Mitigate settlement or scour	9,430.96	EA	
terial Pile	4	4	Replace unit	43,122.08	EA	Assumed same as RC column
r Cap	2	1	Spot blast		FT	Not needed in BrM
r Cap	2	2	Spot blast and minor repair	198.63	FT	Same as state 3
r Cap	3	1	Spot blast and minor repair	198.63	FT	
r Cap	3	2	Spot blast and major repair	2,283.05	FT	
r Cap	3	3	Repair distortion	1,600.00	FT	
r Cap	4	1	Spot blast and major repair	2,283.05	FT	
r Cap	4	2	Repair distortion	1,600.00	FT	
r Cap	4	3	Replace unit	1,317.27	FT	
ed Concrete Pier Cap	2	2	Minor repair	274.04	FT	
ed Concrete Pier Cap	3	1	Major repair	1,078.10	FT	
ed Concrete Pier Cap	4	1	Major repair	1,078.10	FT	
ed Concrete Pier Cap	4	2	Replace unit	1,317.27	FT	
ed Concrete Pier Cap	2	2	Minor repair	274.04	FT	
ed Concrete Pier Cap	3	1	Major repair	1,078.10	FT	
ed Concrete Pier Cap	4	1	Major repair	1,078.10		
ed Concrete Pier Cap	4	2	Replace unit	1,317.27	FT	
ier Cap	2	1	Minor repair	53.91	FT	
ier Cap	3	1	Major repair	194.06	FT	Same as repair in state 4
ier Cap	4	1	Major repair	194.06	FT	
ier Cap	4	2	Replace unit	429.54	FT	
terial Pier Cap	2	1	Minor repair	274.04		Assumed same as RC pier cap
terial Pier Cap	3	1	Major repair	274.04	FT	Assumed same as RC pier cap
terial Pier Cap	4	1	Major repair	1,078.10	FT	Assumed same as RC pier cap
terial Pier Cap	4	2	Replace unit	1,317.27	FT	Assumed same as RC pier cap
vert	2	1	Spot blast	.,	FT	Not needed in BrM
vert	2	2	Spot blast and minor repair	57.08	FT	
vert	3	1	Spot blast and minor repair	57.08	FT	Same as state 3
vert	3	2		822.16		
				-		
			-			
vert vert vert vert		3 4 4 4 4	4 1 4 2	4 1 Spot blast and major repair 4 2 Mitigate settlement or scour	4 1 Spot blast and major repair 3,424.57 4 2 Mitigate settlement or scour 822.16	4 1 Spot blast and major repair 3,424.57 FT 4 2 Mitigate settlement or scour 822.16 FT

New			New action		Cost 2015		_
,	New Element Name	state key	key	New action short label	(\$)	Units	Comments
241	Reinforced Concrete Culvert	2	2	Minor repair	55.04	FT	
241	Reinforced Concrete Culvert	3	1	Major repair	1,342.92	FT	
241	Reinforced Concrete Culvert	3	2	Mitigate settlement or scour	822.16	FT	
241	Reinforced Concrete Culvert	4	1	Major repair	2,003.37	FT	
241	Reinforced Concrete Culvert	4	2	Mitigate settlement or scour	822.16	FT	
241	Reinforced Concrete Culvert	4	3	Replace unit	1,585.09	FT	
242	Timber Culvert	2	1	Minor repair	55.04	FT	
242	Timber Culvert	3	1	Major repair	1,497.02	FT	Same as repair in state 4
242	Timber Culvert	3	2	Mitigate settlement or scour	822.16	FT	
242	Timber Culvert	4	1	Major repair	1,497.02	FT	
242	Timber Culvert	4	2	Mitigate settlement or scour	822.16	FT	
242	Timber Culvert	4	3	Replace unit	5,944.07	FT	
243	Other Culvert	2	2	Minor repair	55.04	FT	
243	Other Culvert	3	- 1	Major repair	1,342.92	FT	Assumed same as RC culvert
243	Other Culvert	3	2		822.16		noouniou ounio uo noo ounon
				Mitigate settlement or scour			Assumed assure as DO subject
243	Other Culvert	4	1	Major repair	2,003.37	FT	Assumed same as RC culvert
243	Other Culvert	4	2	Mitigate settlement or scour	822.16	FT	
243	Other Culvert	4	3	Replace unit	5,944.07	FT	
244	Masonry Culvert	2	2	Minor repair	55.04	FT	
244	Masonry Culvert	3	1	Major repair	1,056.54	FT	Assume same as repair on masonry abutment/LF
244	Masonry Culvert	3	2	Mitigate settlement or scour	822.16	FT	
2.17	international destate	,	4	and some of sources	022.10		Assume same as repair on masonry
244	Masonry Culvert	4	1	Major repair	1,056.54	FT	abutment/LF
244	Masonry Culvert	4	2	Replace unit	1,585.09	FT	Assumed same as RC culvert
245	Prestressed Concrete Culvert	2	2	Minor repair	55.04	FT	Assume same as Prestressed Culvert
245	Prestressed Concrete Culvert	3	1	Major repair	1,342.92	FT	Assumed same as RC culvert
245	Prestressed Concrete Culvert	3	2	Mitigate settlement or scour	822.16	FT	
245	Prestressed Concrete Culvert	4	1	Major repair	2,003.37	FT	Assumed same as RC culvert
245	Prestressed Concrete Culvert	4	2	Mitigate settlement or scour	822.16		
245	Prestressed Concrete Culvert	4	3	Replace unit	1,585.09	FT	Assumed same as RC culvert
300	Strip Seal Expansion Joint	2	2	Minor repair	146.95	FT	Assumed same as no edivert
300		3	2		239.68	FT	
	Strip Seal Expansion Joint	4	1	Major repair			Come es in state 2
300	Strip Seal Expansion Joint			Major repair	239.68	FT	Same as in state 3
300	Strip Seal Expansion Joint	4	2	Replace joint	89.46		
301	Pourable Joint Seal	2	2	Minor repair	64.82	FT	
301	Pourable Joint Seal	3	2	Major repair	95.26		Same as in state 4
301	Pourable Joint Seal	4	1	Major repair	95.26		
301	Pourable Joint Seal	4	2	Replace joint	89.46	FT	
302	Compression Joint Seal	2	2	Minor repair	72.27	FT	
302	Compression Joint Seal	3	2	Major repair	202.88	FT	
302	Compression Joint Seal	4	1	Major repair	202.88	FT	
302	Compression Joint Seal	4	2	Replace joint	111.46	FT	
303	Assembly Joint with Seal	2	2	Minor repair	7.33	FT	
303	Assembly Joint with Seal	3	2	Major repair	244.58	FT	
303	Assembly Joint with Seal	4	1	Major repair	244.58	FT	
303	Assembly Joint with Seal	4	2	Replace joint	307.98		
304	Open Expansion Joint	2	2	Minor repair	7.33		
304	Open Expansion Joint	3	2	Major repair	231.71	FT	
304	Open Expansion Joint	4	1	Major repair	231.71	FT	Same as in state 3
304	Open Expansion Joint	4	2		2231.71		
304		4	2	Replace joint		FT	
	Assembly Joint without Seal			Minor repair	7.33		
305	Assembly Joint without Seal	3	2	Major repair	231.71	FT	
305	Assembly Joint without Seal	4	1	Major repair	231.71	FT	
305	Assembly Joint without Seal	4	2	Replace joint	222.92	FT	Assumed same as open expansion joint
306	Other Joint	2	2	Minor repair	146.95	FT	
306	Other Joint	3	2	Major repair	239.68	FT	Assumed same as Strip Seal Expansion Joint
306	Other Joint	4	1	Major repair	239.68	FT	Assumed same as Strip Seal Expansion Joint
306	Other Joint	4	2	Replace joint	222.92	FT	Assumed same as open expansion joint
310	Elastomeric Bearing	2	2	Minor repair	65.72	EA	
310	Elastomeric Bearing	3	1	Major repair	2,005.17	EA	Assumed same as state 4
310	Elastomeric Bearing	4	1	Major repair	2,005.17	EA	
310	Elastomeric Bearing	4	2	Replace unit	11,261.85	EA	
311	Movable Bearing (roller, sliding, etc.)	2	2	Minor repair	215.62	EA	
				· ·		EA	

132

New	New Element Name	New state key	New action	New action short label	Cost 2015	Units	Comments
311	Movable Bearing (roller, sliding, etc.)	4	key 1	Major repair	(\$) 1,940.49	EA	Comments
311	Movable Bearing (roller, sliding, etc.)	4	2	Replace unit	11,261.85	EA	
312	Enclosed/Concealed Bearing	2	2	Minor repair	215.62	EA	
312	Enclosed/Concealed Bearing	3	1	Major repair	7.977.58	EA	
312	Enclosed/Concealed Bearing	4	1	Major repair	7,977.58	EA	
312	Enclosed/Concealed Bearing	4	2	Replace unit	11,261.85	EA	
312	Fixed Bearing	2	2	Minor repair	215.62	EA	
		3		-	2,889.18	EA	
313	Fixed Bearing	4	1	Major repair	2,889.18	EA	
313	Fixed Bearing	4	2	Major repair	2,009.10	EA	
313	Fixed Bearing	4	2	Replace unit Minor repair	-	EA	
314	Pot Bearing	2	1	Major repair	215.62 3,234.16	EA	Assumed same as state 4
314	Pot Bearing	4	1		3,234.16	EA	Assumed same as state 4
314	Pot Bearing	4	2	Major repair		EA	
	Pot Bearing			Replace unit	38,465.56		
315	Disk Bearing	2	2	Minor repair	194.04	EA	Accuracy designs an electric d
315	Disk Bearing	3	1	Major repair	323.42	EA	Assumed same as state 4
315	Disk Bearing	4	1	Major repair	323.42	EA	
315	Disk Bearing	4	2	Replace unit	6,410.95	EA	
316	Other Bearing	2	2	Minor repair	65.72	EA	
316	Other Bearing	3	1	Major repair	2,005.17	EA	Assumed same as elastomeric bearing
316	Other Bearing	4	1	Major repair	2,005.17	EA	Assumed same as elastomeric bearing
316	Other Bearing	4	2	Replace unit	11,261.85	EA	Assumed same as elastomeric bearing
320	Prestressed Concrete Approach Slab	2	1	Minor repair	13.77	SF	
320	Prestressed Concrete Approach Slab	3	1	Major repair	398.50	SF	Different from mudjacking (old cost data)
320	Prestressed Concrete Approach Slab	3	2	Mudjacking	13,461.44	SF	Same as in state 4
320	Prestressed Concrete Approach Slab	4	1	Major repair	398.50	SF	
320	Prestressed Concrete Approach Slab	4	2	Mudjacking	13,461.44	SF	
320	Prestressed Concrete Approach Slab	4	3	Replace unit	29,166.44	SF	
321	Reinforced Concrete Approach Slab	2	1	Minor repair	13.77	SF	
321	Reinforced Concrete Approach Slab	3	1	Major repair	398.50	SF	
321	Reinforced Concrete Approach Slab	3	2	Mudjacking	13,461.44	SF	Same as in state 4
321	Reinforced Concrete Approach Slab	4	1	Major repair	398.50	SF	
321	Reinforced Concrete Approach Slab	4	2	Mudjacking	13,461.44	SF	
321	Reinforced Concrete Approach Slab	4	3	Replace unit	29,166.44	SF	
330	Metal Bridge Railing	2	1	Spot blast		FT	Not needed in BrM
330	Metal Bridge Railing	2	2	Spot blast and minor repair	66.21	FT	Same as state 3
330	Metal Bridge Railing	3	1	Spot blast and minor repair	66.21	FT	
330	Metal Bridge Railing	3	2	Spot blast and major repair	294.51	FT	
330	Metal Bridge Railing	4	1	Spot blast and major repair	294.51	FT	
330	Metal Bridge Railing	4	2	Replace railing	370.32	FT	
331	Reinforced Concrete Bridge Railing	2	2	Minor repair	100.97	FT	
331	Reinforced Concrete Bridge Railing	3	1	Major repair	1,121.84	FT	Same as repair in state 4
331	Reinforced Concrete Bridge Railing	4	1	Major repair	1,121.84	FT	
331	Reinforced Concrete Bridge Railing	4	2	Replace railing	264.51	FT	
332	Timber Bridge Railing	1	2	Miscellaneous Maintenance		FT	Not needed in BrM
332	Timber Bridge Railing	2	2	Minor repair	56.10	FT	
332	Timber Bridge Railing	3	1	Major repair	44.87	FT	
332	Timber Bridge Railing	4	1	Major repair	44.87	FT	
332	Timber Bridge Railing	4	2	Replace unit	177.22	FT	
333	Other Bridge Railing	1	2	Miscellaneous Maintenance		FT	Not needed in BrM
333	Other Bridge Railing	2	2	Minor repair	100.97	FT	
333	Other Bridge Railing	3	1	Major repair	1,121.84	FT	Assumed same as RC railing
333	Other Bridge Railing	4	1	Major repair	1,121.84	FT	Assumed same as RC railing
333	Other Bridge Railing	4	2	Replace unit	317.40	FT	
334	Masonry Bridge Railing	2	2	Minor repair		FT	
334	Masonry Bridge Railing	3	1	Major repair	1,056.54	FT	Assume same as repair on masonry abutment/LF Assume same as repair on masonry
334	Masonry Bridge Railing	4	1	Major repair	1,056.54	FT	abutment/LF
334	Masonry Bridge Railing	4	2	Replace unit	264.51	FT	Assumed same as RC bridge railing
8097	PS Conc Slab (Hybrid)	1	2	Crack sealing slab		SF	Not needed in BrM
8097	PS Conc Slab (Hybrid)	2	1	Minor repair slab	1.82	SF	Assumed same as RC slab
8097	PS Conc Slab (Hybrid)	3	1	Major repair slab	398.50	SF	Assumed same as RC slab
8097	PS Conc Slab (Hybrid)	4	1	Major repair slab	398.50	SF	Assumed same as RC slab
		4	2				
8097	PS Conc Slab (Hybrid)	4	2	Replace slab	67.31	SF	Assumed same as RC

	New Element Name	New state key	New action key	New action short label	Cost 2015 (\$)	Units	G
		state key	kev	New action short label			
8098 0		4	-		(*)		Comments
0000	Conc Deck on PC Pane	1	2	Crack sealing deck	1.00	SF	Not needed in BrM
	Conc Deck on PC Pane	2	1	Minor repair deck	1.82	SF	Assumed same as RC deck
	Conc Deck on PC Pane	3	1	Major repair deck	543.43	SF	Assumed same as RC deck
	Conc Deck on PC Pane	4	1	Major repair deck	543.43	SF	Assumed same as RC deck
8098	Conc Deck on PC Pane	4	2	Replace deck	67.31	SF	
8099 F	PS Conc Slab (Sonovoid)	1	2	Crack sealing slab		SF	Not needed in BrM
8099 F	PS Conc Slab (Sonovoid)	2	1	Minor repair slab	1.82	SF	Assumed same as RC slab
8099 F	PS Conc Slab (Sonovoid)	3	1	Major repair slab	398.50	SF	Assumed same as RC slab
8099 F	PS Conc Slab (Sonovoid)	4	1	Major repair slab	398.50	SF	Assumed same as RC slab
8099 F	PS Conc Slab (Sonovoid)	4	2	Replace slab	69.56	SF	
8199 E	External Post Tensioning Duct	2	2	Minor repair		FT	
8199 E	External Post Tensioning Duct	3	1	Major repair		FT	
8199 E	External Post Tensioning Duct	4	1	Major repair		FT	
8199 E	External Post Tensioning Duct	4	2	Replace unit		FT	
	Channel	2	2	Minor repair	2,107.32	EA	
	Channel	3	1	Major repair	2,107.32	EA	
	Channel	4	1	Major repair	210,732.30	EA	
		4			-	EA	
	Channel Bile Jacket	4	2	Major repair/rehab	632,196.92	EA	Not peoded in PrM
	Pile Jacket			Minor repair	040.00		Not needed in BrM
	Pile Jacket	3	1	Major repair	646.83	EA	
	Pile Jacket	3	2	Mitigate settlement or scour	9,430.96	EA	
	Pile Jacket	4	1	Major repair	456.59	EA	
	Pile Jacket	4	2	Mitigate settlement or scour	9,430.96	EA	
8298 F	Pile Jacket	4	3	Replace unit	1,078.05	EA	
8386 F	Fender/Dolphin System (Metal)	2	2	Minor repair	79.91	FT	
8386 F	Fender/Dolphin System (Metal)	3	1	Major repair		FT	
8386 F	Fender/Dolphin System (Metal)	3	2	Mitigate settlement or scour	822.16	FT	
8386 F	Fender/Dolphin System (Metal)	4	1	Major repair		FT	
8386 F	Fender/Dolphin System (Metal)	4	2	Mitigate settlement or scour	822.16	FT	
8386 F	Fender/Dolphin System (Metal)	4	3	Replace unit	517.49	FT	
	Fender/Dolphin System (Prestressed						
	Concrete)	2	2	Minor repair	97.03	FT	
	Fender/Dolphin System (Prestressed Concrete)	3	1	Major repair	1,078.10	FT	Same as repair in state 4
	Fender/Dolphin System (Prestressed						
	Concrete)	3	2	Mitigate settlement or scour	822.16	FT	
	Fender/Dolphin System (Prestressed Concrete)	4	1	Major repair	1,078.10	FT	
	Fender/Dolphin System (Prestressed	-			1,070.10		
	Concrete)	4	2	Mitigate settlement or scour	822.16	FT	
	Fender/Dolphin System (Prestressed		2	Deplese wit	547.40		
	Concrete) Fender/Doiphin System (Reinforced	4	3	Replace unit	517.49	FT	
	Concrete)	2	2	Minor repair	53.91	FT	
	Fender/Dolphin System (Reinforced						
	Concrete)	3	1	Major repair	1,078.10	FT	Same as repair in state 4
	Fender/Dolphin System (Reinforced Concrete)	3	2	Mitigate settlement or scour	822.16	FT	
	Fender/Dolphin System (Reinforced	-	_				
	Concrete)	4	1	Major repair	1,078.10	FT	
	Fender/Dolphin System (Reinforced Concrete)	4	2	Mitigate settlement or scour	822.16	FT	
	Fender/Dolphin System (Reinforced	-	-	and gate obtaining or boddi	022.10		
	Concrete)	4	3	Replace unit	517.49	FT	
8389 F	Fender/Dolphin System (Timber)	2	1	Minor repair	53.91	FT	
8389 F	Fender/Dolphin System (Timber)	3	1	Major repair		FT	
8389 F	Fender/Dolphin System (Timber)	3	2	Mitigate settlement or scour	822.16	FT	
	Fender/Dolphin System (Timber)	4	1	Major repair		FT	
	Fender/Dolphin System (Timber)	4	2	Mitigate settlement or scour	822.16	FT	
	Fender/Dolphin System (Timber)	4	3	Replace unit	517.49	FT	
	Fender/Dolphin System (Other material)	2	2	Minor repair	510	FT	
	Fender/Dolphin System (Other material)	3	1	Major repair		FT	
	Fender/Dolphin System (Other material)	3	2	Mitigate settlement or scour	822.16	FT	
		4	1		022.10	FT	
	Fender/Dolphin System (Other material)			Major repair Mitigate settlement or secur	000.40	FT	
	Fender/Dolphin System (Other material)	4	2	Mitigate settlement or scour	822.16		
	Fender/Dolphin System (Other material)	4	3	Replace unit	517.49	FT	
	Bulkhead/Seawall	2	2	Minor repair	329.59	FT	
8393 E	Bulkhead/Seawall	3	1	Major repair		FT	
						ET.	1
8393 E	Bulkhead/Seawall Bulkhead/Seawall	3	2	Mitigate settlement or scour Major repair	822.16	FT	

Table 6.10. Complete listing of costs for BMS element state actions (Cont'd)

8478 Mechanically Stabilized Earth Wall

4

3

Replace unit

789.17 FT

	0.10. Complete listing					(00)	
New	New Element Name		New action		Cost 2015	Unite	Commente
		state key	key	New action short label	(\$)		Comments
8393	Bulkhead/Seawall	4	2	Mitigate settlement or scour	822.16	FT	
8393	Bulkhead/Seawall Abutment Slope Protection (Reinforced or	4	3	Replace unit	65.79	FT	
8394	Plain Concrete)	2	2	Minor repair	5.39	SF	
	Abutment Slope Protection (Reinforced or						
8394	Plain Concrete)	3	1	Major repair	118.60	SF	
8394	Abutment Slope Protection (Reinforced or Plain Concrete)	3	2	Mitigate settlement or scour	39.28	SF	
	Abutment Slope Protection (Reinforced or						
8394	Plain Concrete)	4	1	Major repair	118.60	SF	
8394	Abutment Slope Protection (Reinforced or Plain Concrete)	4	2	Mitigate settlement or scour	39.28	SF	
	Abutment Slope Protection (Reinforced or		-				
8394	Plain Concrete)	4	3	Replace unit	136.41	SF	
8395	Abutment Slope Protection (Timber)	2	1	Minor repair	5.39	SF	
8395	Abutment Slope Protection (Timber)	3	1	Major repair	57.08	SF	
8395	Abutment Slope Protection (Timber)	3	2	Mitigate settlement or scour	39.28	SF	
8395	Abutment Slope Protection (Timber)	4	1	Major repair	57.08	SF	
8395	Abutment Slope Protection (Timber)	4	2	Mitigate settlement or scour	39.28	SF	
8395	Abutment Slope Protection (Timber)	4	3	Replace unit	170.51	SF	
8396	Abutment Slope Protection (Other material)	2	2	Minor repair		SF	
8396	Abutment Slope Protection (Other material)	3	1	Major repair		SF	
8396	Abutment Slope Protection (Other material)	3	2	Mitigate settlement or scour	39.28	SF	
8396	Abutment Slope Protection (Other material)	4	1	Major repair		SF	
8396	Abutment Slope Protection (Other material)	4	2	Mitigate settlement or scour	39.28	SF	
8396	Abutment Slope Protection (Other material)	4	3	Replace unit	119.37	SF	
8397	Metal Drainage System	2	2	Minor repair	1,141.47	EA	
8397	Metal Drainage System	3	1	Major repair	1,293.67	EA	
8397	Metal Drainage System	4	1	Major repair	1,293.67	EA	
8397	Metal Drainage System	4	2	Replace unit	1,768.00	EA	
8398	Other Material Drainage System	2	2	Minor repair	1,141.47	EA	assume same as metal drainage system
8398	Other Material Drainage System	3	1	Major repair	1,293.67	EA	assume same as metal drainage system
8398	Other Material Drainage System	4	1	Major repair	1,293.67	EA	sam as state 3
8398	Other Material Drainage System	4	2	Replace unit	1,768.00	EA	
8474	Wingwall/Retaining Wall (Metal)	2	2		57.08	FT	
8474		3	1	Minor repair	273.97	FT	Same as repair in state 4
	Wingwall/Retaining Wall (Metal)			Major repair	822.16		Same as repair in state 4
8474	Wingwall/Retaining Wall (Metal)	3	2	Mitigate settlement or scour		FT	
8474	Wingwall/Retaining Wall (Metal)	4	1	Major repair	273.97	FT	
8474	Wingwall/Retaining Wall (Metal)	4	2	Mitigate settlement or scour	822.16	FT	
8474	Wingwall/Retaining Wall (Metal) Wingwall/Retaining Wall (Reinforced or Plain	4	3	Replace unit	131.53	FT	
8475	Concrete)	2	2	Minor repair	86.25	FT	
	Wingwall/Retaining Wall (Reinforced or Plain						
8475	Concrete)	3	1	Major repair	797.80	FT	Same as repair in state 4
8475	Vvingwaii/Retaining vvali (Reinforced or Plain Concrete)	3	2	Mitigate settlement or scour	822.16	FT	
	Wingwall/Retaining Wall (Reinforced or Plain						
8475	Concrete)	4	1	Major repair	797.80	FT	
8475	Wingwall/Retaining Wall (Reinforced or Plain Concrete)	4	2	Mitigate settlement or scour	822.16	FT	
0.00	wingwaii/Retaining waii (Reinforced or Plain	-	-	and gotte some non of soour			
8475	Concrete)	4	3	Replace unit	1,315.29	FT	
8476	Wingwall/Retaining Wall Timber	2	1	Minor repair	53.91	FT	
8476	Wingwall/Retaining Wall Timber	3	1	Major repair	388.12	FT	Same as repair in state 4
8476	Wingwall/Retaining Wall Timber	3	2	Mitigate settlement or scour	822.16	FT	
8476	Wingwall/Retaining Wall Timber	4	1	Major repair	388.12	FT	
8476	Wingwall/Retaining Wall Timber	4	2	Mitigate settlement or scour	822.16	FT	
8476	Wingwall/Retaining Wall Timber	4	3	Replace unit	657.65	FT	
8477	Wingwall/Retaining Wall Other Material	2	2	Minor repair	86.25	FT	Assumed same as RC wingwall/retining wall
8477	Wingwall/Retaining Wall Other Material	3	1	Major repair	797.80	FT	Assumed same as RC wingwall/retining wall
8477	Wingwall/Retaining Wall Other Material	3	2	Mitigate settlement or scour	822.16	FT	
8477	Wingwall/Retaining Wall Other Material	4	1	Major repair	797.80	FT	Assumed same as RC wingwall/retining wall
8477	Wingwall/Retaining Wall Other Material	4	2	Mitigate settlement or scour	822.16	FT	
8477	Wingwall/Retaining Wall Other Material	4	3	Replace unit	1,315.29	FT	
8478	Mechanically Stabilized Earth Wall	2	2	Minor repair	1,010.20	FT	
8478	Mechanically Stabilized Earth Wall	3	1	Major repair	646.86	FT	Same as repair in state 4
							oanie as repair in state 4
8478	Mechanically Stabilized Earth Wall	3	2	Mitigate settlement or scour	822.16	FT	
8478	Mechanically Stabilized Earth Wall	4	1	Major repair	646.86	FT	
	Mechanically Stabilized Earth Wall	4	2	Mitigate settlement or scour	822.16	FT	
8478	Mechanically Stabilized Earth Wall	1 4	1 2	Replace unit	789 17	FT	1

Table 6.10. Complete listing of costs for BMS element state actions (Cont'd)

New			New action		Cost 2015		· • · ·
	New Element Name	state key	key	New action short label	(\$)	Units	Comments
8480	Mast Arm Foundation	2	1	Spot blast		EA	Not needed in BrM
8480	Mast Arm Foundation	2	2	Spot blast and minor repair		EA	
							Assume same as High Mast Light Pole
8480	Mast Arm Foundation	3	1	Spot blast and major repair	2,156.10	EA	Foundation
8480	Mast Arm Foundation	3	2	Mitigate settlement or scour	9,430.96	EA	
8480	Mast Arm Foundation	4	1	Spot blast and major repair	2,156.10	EA	Assume same as High Mast Light Pole Foundation
8480	Mast Arm Foundation	4	2	Replace unit	222,292.26	EA	Assumed same as High mast light pole foundation
8481	Mast Arm Vertical Member	2	1	Spot blast		EA	Not needed in BrM
8481	Mast Arm Vertical Member	2	2	Spot blast and minor repair		EA	
8481	Mast Arm Vertical Member	3	1	Spot blast and major repair	232.87	EA	Unit not same as comparable items.
8481	Mast Arm Vertical Member	3	2	Mitigate settlement or scour	9,430.96	EA	
8481	Mast Arm Vertical Member	4	1	Spot blast and major repair	232.87	EA	Unit not same as comparable items.
8481	Mast Arm Vertical Member	4	2	Replace unit		EA	
8483	Concrete Mast Arm Vertical Member	2	2	Minor repair		EA	
8483	Concrete Mast Arm Vertical Member	3	1	Major repair		EA	
8483	Concrete Mast Arm Vertical Member	3	2	Mitigate settlement or scour	9,430.96	EA	
8483	Concrete Mast Arm Vertical Member	4	1	Major repair		EA	
8483	Concrete Mast Arm Vertical Member	4	2	Mitigate settlement or scour	9,430.96	EA	
8483	Concrete Mast Arm Vertical Member	4	3	Replace unit	-	EA	
8484	Mast Arm Horizontal Member	2	1	Spot blast		EA	Not needed in BrM
8484	Mast Arm Horizontal Member	2	2	Spot blast and minor repair		EA	
8484	Mast Arm Horizontal Member	3	1	Spot blast and major repair		EA	Unit not same as comparable items.
8484	Mast Arm Horizontal Member	3	2	Mitigate settlement or scour	9,430.96	EA	
8484	Mast Arm Horizontal Member	4	1	Spot blast and major repair	232.87	EA	Unit not same as comparable items.
							Could assume same as Overlane Sign
							Structure Horizontal Member but need to
8484	Mast Arm Horizontal Member	4	2	Replace unit		EA	convert from LF to EA
8487	Overlane Sign Structure Horizontal Member	2	1	Spot blast		FT	Not needed in BrM
8487	Overlane Sign Structure Horizontal Member	2	2	Spot blast and minor repair		FT	
8487	Overlane Sign Structure Horizontal Member	3	1	Spot blast and major repair	232.87	FT	Same as repair in state 4
8487	Overlane Sign Structure Horizontal Member	3	2	Mitigate settlement or scour		FT	
8487	Overlane Sign Structure Horizontal Member	4	1	Spot blast and major repair	232.87	FT	
8487	Overlane Sign Structure Horizontal Member	4	2	Replace unit	23,341.75		
8488	Overlane Sign Structure Vertical Member	2	1	Spot blast		FT	Not needed in BrM
8488	Overlane Sign Structure Vertical Member	2	2	Spot blast and minor repair		FT	
8488	Overlane Sign Structure Vertical Member	3	1	Spot blast and major repair	232.87	FT	Same as repair in state 4
8488	Overlane Sign Structure Vertical Member	3	2	Mitigate settlement or scour	9,430.96		
8488	Overlane Sign Structure Vertical Member	4	1	Spot blast and major repair	232.87	FT	
8488	Overlane Sign Structure Vertical Member	4	2	Replace unit	23,341.75		
8489	Overlane Sign Structure Foundation	2	1	Spot blast		EA	Not needed in BrM
8489	Overlane Sign Structure Foundation	2	2	Spot blast and minor repair		EA	
8489	Overlane Sign Structure Foundation	3	1	Spot blast and major repair	232.87	FT	Same as repair in state 4
8489	Overlane Sign Structure Foundation	3	2	Mitigate settlement or scour	9,430.96	EA	
8489	Overlane Sign Structure Foundation	4	1	Spot blast and major repair	2,156.10		
8489	Overlane Sign Structure Foundation	4	2	Replace unit	991.81	EA	
8491	Concrete Overlane Sign Structure Vertical Member	2	2	Minor repair		FT	
8491	Concrete Overlane Sign Structure Vertical Member	3	1	Major repair		FT	
8491	Concrete Overlane Sign Structure Vertical Member	3	2	Mitigate settlement or scour		FT	
8491	Concrete Overlane Sign Structure Vertical Member Concrete Overlane Sign Structure Vertical	4	1	Major repair		FT	
8491	Concrete Overlane Sign Structure Vertical Member Concrete Overlane Sign Structure Vertical	4	2	Mitigate settlement or scour		FT	
8491	Member	4	3	Replace unit		FT	
8496	High Mast Light Poles	2	1	Spot blast		EA	Not needed in BrM
8496	High Mast Light Poles	2	2	Spot blast and minor repair	13,697.60	EA	
8496	High Mast Light Poles	3	1	Spot blast and major repair	13,697.60		Same as state 4
8496	High Mast Light Poles	3	2	Mitigate settlement or scour	9,430.96		
8496	High Mast Light Poles	4	1	Spot blast and major repair	13,697.60		
8496	High Mast Light Poles	4	2	Replace unit	1,111,460.44	EA	
8499	High Mast Light Pole Foundation	2	1	Spot blast		EA	Not needed in BrM
8499	High Mast Light Pole Foundation	2	2	Spot blast and minor repair		EA	
	Libels March I John Date Devendation	3	1	Spot blast and major repair	2,156.10	EA	Same as repair in state 4
8499	High Mast Light Pole Foundation						

Table 6.10. Complete listing of costs for BMS ele	lement state actions (Cont'd)
---	-------------------------------

New Elemkey	New Element Name	New state key	New action key	New action short label	Cost 2015 (\$)	Units	Comments
8499	High Mast Light Pole Foundation	4	1	Spot blast and major repair	2,156.10	EA	
8499	High Mast Light Pole Foundation	4	2	Replace unit	222,292.26	EA	
8510	Wearing Surfaces	2	2	Minor repair	1.82	SF	Assumed same as minor repairs on RC decl
8510	Wearing Surfaces	3	1	Major repair	271.71	SF	Assumed same as half of major repairs on R deck
8510	Wearing Surfaces	4	1	Major repair	271.71	SF	Assumed same as nair or major repairs on F deck
8510	Wearing Surfaces	4	2	Replace unit	543.43	SF	Assumed same as major repairs on RC dec
8515	Steel Protective Coating	2	1	Spot blast		SF	Not needed in BrM
8515	Steel Protective Coating	2	2	Polish paint/coating		SF	Not needed in BrM
8515	Steel Protective Coating	3	1	Minor touching of paint/coating		SF	Not needed in BrM
8515	Steel Protective Coating	3	2	Spot blast and reapply partial paint/coating		SF	Not needed in BrM
8515	Steel Protective Coating	4	1	Spot blast and reapply partial paint/coating		SF	Not needed in BrM
8515	Steel Protective Coating	4	2	Spot blast and reapply full paint/coating		SF	Not needed in BrM
8516	Paint on Steel	2	1	Spot blast		SF	Need paint items from old cost data are for various units (LF, Sq. m., decks, ea, etc.)
8516	Paint on Steel	2	2	Polish paint/coating		SF	Need paint items from old cost data are for various units (LF, Sq. m., decks, ea, etc.)
8516	Paint on Steel	3	1	Minor touching of paint/coating		SF	Paint from old cost data are for various units (LF, Sq. m., decks, ea, etc.)
8516	Paint on Steel	3	2	Spot blast and reapply partial paint/coating		SF	Need paint items from old cost data are for various units (LF, Sq. m., decks, ea, etc.)
8516	Paint on Steel	4	1	Spot blast and reapply partial paint/coating		SF	Need paint items from old cost data are for various units (LF, Sq. m., decks, ea, etc.)
8516	Paint on Steel	4	2	Spot blast and reapply full paint/coating	2,457.58	SF	rehab/repaice paint from old cost data are to steel deck (only item based of SF)
8517	Weathering Steel Patina	2	1	Spot blast		SF	
8517	Weathering Steel Patina	2	2	Polish paint/coating		SF	
8517	Weathering Steel Patina	3	1	Minor touching of paint/coating Spot blast and reapply partial		SF	
8517	Weathering Steel Patina	3	2	paint/coating Spot blast and reapply partial		SF	
8517	Weathering Steel Patina	4	1	paint/coating		SF	Need paint items from old cost data are for
8517	Weathering Steel Patina	4	2	Spot blast and reapply full paint/coating		SF	various units (LF, Sq. m., decks, ea, etc.)
8518	Galvanized or Metalized Steel	2	1	Spot blast		SF	
8518	Galvanized or Metalized Steel	2	2	Polish paint/coating		SF	
8518	Galvanized or Metalized Steel	3	1	Minor touching of paint/coating		SF	
8518	Galvanized or Metalized Steel	3	2	Spot blast and reapply partial paint/coating Spot blast and reapply partial		SF	
8518	Galvanized or Metalized Steel	4	1	paint/coating		SF	
8518	Galvanized or Metalized Steel	4	2	Spot blast and reapply full paint/coating		SF	
8519	Other Steel Protective Coatings	2	1	Clean surface		SF	
8519	Other Steel Protective Coatings	2	2	Polish paint/coating		SF	
8519	Other Steel Protective Coatings	3	1	Minor touching of paint/coating		SF	
8519	Other Steel Protective Coatings	3	2	Spot blast and reapply partial paint/coating		SF	
8519	Other Steel Protective Coatings	4	1	Spot blast and reapply partial paint/coating		SF	
8519	Other Steel Protective Coatings	4	2	Spot blast and reapply full paint/coating		SF	
8520	Concrete Reinforcing Steel Protective System	2	1	Miscellaneous maintenance		SF	
8520	Concrete Reinforcing Steel Protective System	2	2	Minor repair		SF	
8520	Concrete Reinforcing Steel Protective System	3	1	Minor repair		SF	
8520	Concrete Reinforcing Steel Protective System	3	2	Major repair		SF	
8520	Concrete Reinforcing Steel Protective System	4	1	Major repair		SF	
8520	Concrete Reinforcing Steel Protective System	4	2	Replace system		SF	
8521	Concrete Protective Coating	2	1	Clean surface		SF	
8521	Concrete Protective Coating	2	2	Minor touching of coating		SF	
8521	Concrete Protective Coating	3	1	Minor touching of coating		SF	
8521	Concrete Protective Coating	3	2	Spot blast and reapply partial coating		SF	
8521	Concrete Protective Coating	4	1	Spot blast and reapply partial coating		SF	
8521	Concrete Protective Coating	4	2	Spot blast and reapply full coating		SF	
8540	Open Gearing	2	2	Minor repair	12,117.31	EA	
8540	Open Gearing	3	1	Major repair	24,363.97	EA	Same as repair in state 4
8540	Open Gearing	4	1	Major repair	24,363.97		
8540	Open Gearing	4	2	Replace unit	61,448.96		
8541	Speed Reducers	2	2	Minor repair	17,507.57	EA	
8541	Speed Reducers	3	1	Major repair	35,144.50	EA	Same as repair in state 4
8541	Speed Reducers	4	1	Major repair	35,144.50	EA	

Final Report
Table 6.10. Complete listing of costs for BMS element state actions (Cont'd)

	New Element Name	New state key	New action key	New action short label	Cost 2015 (\$)	Units	Comments
8541	Speed Reducers	4	2	Replace unit	84,088.04		
8542	Shafts	2	2	Minor repair	905.57	EA	
8542	Shafts	3	1	Major repair	1,940.49		Same as repair in state 4
8542	Shafts	4	1	Major repair	1,940.49	EA	
8542	Shafts	4	2	Replace unit	6,252.70		
8543	Shaft Bearing/Shaft Couplings	2	2	Minor repair	711.52	EA	
8543	Shaft Bearing/Shaft Couplings	3	1	Major repair	1,509.27	EA	Same as repair in state 4
8543	Shaft Bearing/Shaft Couplings	4	1	Major repair	1,509.27	EA	
8543	Shaft Bearing/Shaft Couplings	4	2	Replace unit	1,617.07	EA	
8544	Brakes	2	2	Minor repair	970.25	EA	
8544	Brakes	3	1	Major repair	1,940.49	EA	
8544	Brakes	4	1	Major repair	5,821.48	EA	
8544	Brakes	4	2	Replace unit	2,112.97	EA	
8545	Emergency Drive and Back Up Power System	2	2	Minor repair	991.81	EA	
8545	Emergency Drive and Back Up Power System	3	1	Major repair	4,096.59	EA	Same as repair in state 4
8545	Emergency Drive and Back Up Power System	4	1	Major repair	4,096.59		
8545	Emergency Drive and Back Up Power System	4	2	Replace unit	9,702.47	EA	
8546		2	2	-	-	EA	
	Span Drive Motors			Minor repair Major repair	1,530.83		Samo as ropair is state 4
8546	Span Drive Motors	3	1	Major repair	6,252.70	EA	Same as repair in state 4
8546	Span Drive Motors	4	1	Major repair	6,252.70	EA	
8546	Span Drive Motors	4	2	Replace unit	14,445.90	EA	
8547	Hydraulic Power Units	2	2	Minor repair	2,953.87	EA	
8547	Hydraulic Power Units	3	1	Major repair	11,858.58	EA	Same as repair in state 4
8547	Hydraulic Power Units	4	1	Major repair	11,858.58	EA	
8547	Hydraulic Power Units	4	2	Replace unit	89,478.30	EA	
8548	Hydraulic Piping Systems	2	2	Minor repair	711.52	EA	
8548	Hydraulic Piping Systems	3	1	Major repair	3,018.54	EA	Same as repair in state 4
8548	Hydraulic Piping Systems	4	1	Major repair	3,018.54	EA	
8548	Hydraulic Piping Systems	4	2	Replace unit	6,899.53	EA	
8549	Hydraulic Cylinders/Motors/Rotary Actuators	2	2	Minor repair	1,617.07	EA	
8549	Hydraulic Cylinders/Motors/Rotary Actuators	3	1	-	6,468.31	EA	Samo as ropair in state 4
				Major repair	-		Same as repair in state 4
8549	Hydraulic Cylinders/Motors/Rotary Actuators	4	1	Major repair	6,468.31	EA	
8549	Hydraulic Cylinders/Motors/Rotary Actuators	4	2	Replace unit	19,404.93	EA	
8550	Hopkins Frame	2	2	Minor repair	3,018.54		
8550	Hopkins Frame	3	1	Major repair	19,404.93	EA	Same as repair in state 4
8550	Hopkins Frame	4	1	Major repair	12,074.18	EA	
8550	Hopkins Frame	4	2	Replace unit	75,463.62	EA	
8560	Span Locks/Toe Locks/Heel Stops/Tail Locks	2	2	Minor repair	2,953.87	EA	
8560	Span Locks/Toe Locks/Heel Stops/Tail Locks	3	1	Major repair		EA	
8560	Span Locks/Toe Locks/Heel Stops/Tail Locks	4	1	Major repair		EA	
8560	Span Locks/Toe Locks/Heel Stops/Tail Locks	4	2	Replace unit	6,037.10	EA	
	Live Load Shoes/Strike Plates/Buffer						
8561	Cylinders Live Load Shoes/Strike Plates/Buffer	2	2	Minor repair	3,234.16	EA	
8561	Cylinders	3	1	Major repair	6,468.31	EA	
8561	Live Load Shoes/Strike Plates/Buffer Cylinders	4	1	Major repair	6,468.31	EA	
8561	Live Load Shoes/Strike Plates/Buffer Cylinders	4	2	Replace unit	15,092.72	EA	
8562	Counterweight Support	2	2	Minor repair & add a protective system	862.44	EA	
8562	Counterweight Support	3	1	Major repair	3,449.76	EA	Same as state 4
8562	Counterweight Support	4	1	Major repair	3,449.76		
8562	Counterweight Support	4	2	Replace unit	6,468.31	EA	
8563	Access Ladder & Platforms	2	2	Minor repair	970.25		
8563		3	1		3,880.99		Same as state 4
	Access Ladder & Platforms			Major repair	-		Game as state 4
8563	Access Ladder & Platforms	4	1	Major repair	3,880.99		
8563	Access Ladder & Platforms	4	2	Replace unit	6,252.70		
8564	Counterweight	2	2	Minor repair		EA	
8564	Counterweight	3	1	Major repair	9,702.47	EA	Same as state 4
8564	Counterweight	4	1	Major repair	9,702.47	EA	
	Counterweight	4	2	Replace unit	19,404.93	EA	
8564		2	2	Minor repair	1,401.47	EA	
	Trunnion/Straight and Curved Track	-	-				
8564	Trunnion/Straight and Curved Track Trunnion/Straight and Curved Track	3	1	Major repair	2,802.94	EA	Same as state 4
8564 8565	-			Major repair Major repair	2,802.94 2,802.94		Same as state 4
8564 8565 8565	Trunnion/Straight and Curved Track	3	1			EA	Same as state 4

	0.10. Complete listing					Com	
New	New Flowert News		New action	New estimation shout label	Cost 2015	Unite	Commente
	New Element Name	state key	key	New action short label	(\$)	Units	Comments
8570	Transformers & Thyristors	3	1	Major repair	646.83	EA	Same as state 4
8570	Transformers & Thyristors	4	1	Major repair	646.83	EA	
8570	Transformers & Thyristors	4	2	Replace unit	3,234.16	EA	
8571	Submarine Cable	2	2	Minor repair	625.28	EA	
8571	Submarine Cable	3	1	Major repair	2,479.52	EA	
8571	Submarine Cable	4	1	Major repair	4,959.04	EA	
8571	Submarine Cable	4	2	Replace unit	23,285.92	EA	
8572	Conduit & Junction Boxes (Movable bridge	0	2	Miner repair	245.62	EA	
0372	control system) Conduit & Junction Boxes (Movable bridge	2	2	Minor repair	215.62	EA	
8572	control system)	3	1	Major repair	3,557.57	EA	Same as state 4
8572	Conduit & Junction Boxes (Movable bridge control system)	4	1	Major repair	3,557.57	EA	
8572	Conduit & Junction Boxes (Movable bridge control system)	4	2	Replace unit	1,293.67	EA	
8573	Programmable Logic Controllers	2	2	Minor repair	13,648.13	EA	
8573	Programmable Logic Controllers	3	1	Major repair	54,549.42	EA	Same as state 4
8573	Programmable Logic Controllers	4	1	Major repair	54,549.42	EA	
8573	Programmable Logic Controllers	4	2	Replace unit	87,106.58	EA	
8574	Control Console	2	2	Minor repair	10,953.01	EA	
8574	Control Console	3	1	Major repair	43,768.90	EA	Same as state 4
8574	Control Console	4	1	Major repair	43,768.90	EA	
8574	Control Console	4	2	Replace unit	66,623.60	EA	
00/4	Navigational Light System (Misc. substructure	4	2	Replace unit	00,023.00	EA	
8580	elements) Navigational Light System (Misc. substructure	2	2	Minor repair	1,056.50	EA	
8580	elements) Navigational Light System (Misc. substructure	3	1	Minor repair	1,056.50	EA	same as state2
8580	elements) Navigational Light System (Misc. substructure	3	2	Major repair	66,623.60	EA	Same as state 4
8580	elements) Navigational Light System (Misc. substructure	4	1	Major repair	1,056.50	EA	
8580	elements)	4	2	Replace unit	1,056.50	EA	
8581	Operator Facilities	2	2	Minor repair	4,678.74	EA	
8581	Operator Facilities	3	1	Minor repair	4,678.74	EA	same as state2
8581	Operator Facilities	3	2	Major repair	66,623.60	EA	Same as state 4
8581	Operator Facilities	4	1	Major repair	4,678.74	EA	
8581	Operator Facilities	4	2	Replace unit	4,678.74	EA	
8582	Lift Bridge Specific Equipment	2	2	Minor repair	13,475.65	EA	
8582	Lift Bridge Specific Equipment	3	1	Minor repair	13,475.65	EA	same as state2
8582		3	2	-		EA	Same as state 4
	Lift Bridge Specific Equipment			Major repair	66,623.60		Sallie as state 4
8582	Lift Bridge Specific Equipment	4	1	Major repair	13,475.65	EA	
8582	Lift Bridge Specific Equipment	4	2	Replace unit	13,475.65	EA	
8583	Swing Bridge Specific Equipment	2	2	Minor repair	13,475.65	EA	
8583	Swing Bridge Specific Equipment	3	1	Minor repair	13,475.65	EA	same as state2
8583	Swing Bridge Specific Equipment	3	2	Major repair	66,623.60	EA	Same as state 4
8583	Swing Bridge Specific Equipment	4	1	Major repair	13,475.65	EA	
8583	Swing Bridge Specific Equipment	4	2	Replace unit	13,475.65	EA	
8590	Resistance Gates	2	2	Minor repair	280.29	EA	
8590	Resistance Gates	3	1	Minor repair	280.29	EA	same as state2
8590	Resistance Gates	3	2	Major repair	66,623.60	EA	Same as state 4
8590	Resistance Gates	4	1	Major repair	280.29	EA	
8590	Resistance Gates	4	2	Replace unit	280.29	EA	
8591	Warning Gates	2	2	Minor repair	711.52	EA	
8591	Warning Gates	3	1	Minor repair	711.52	EA	same as state2
8591	Warning Gates	3	2	Major repair	66,623.60	EA	Same as state 4
8591	Warning Gates	4	1	Major repair	711.52	EA	
8591	Warning Gates	4	2	Replace unit	711.52	EA	
	-						
8592	Traffic Signals	2	2	Minor repair	625.28	EA	anna ar atata2
8592	Traffic Signals	3	1	Minor repair	625.28	EA	same as state2
8592	Traffic Signals	3	2	Major repair	66,623.60	EA	Same as state 4
8592	Traffic Signals	4	1	Major repair	625.28	EA	
8592	Traffic Signals	4	2	Replace unit	625.28	EA	
9207	Prestressed Concrete Hollow Core Pile	2	2	Minor repair		EA	
9207	Prestressed Concrete Hollow Core Pile	3	1	Major repair	685.07	EA	
9207	Prestressed Concrete Hollow Core Pile	3	2	Mitigate settlement or scour	9,430.96	EA	
9207	Prestressed Concrete Hollow Core Pile	4	1	Major repair		EA	
9207	Prestressed Concrete Hollow Core Pile	4	2	Mitigate settlement or scour	9,430.96	EA	
L		l		1	-		1

Table 6.10. Complete listing of costs for BMS element state actions (Cont'd)

Elemkey	NewElemName	Newskey	Newakey	Newactshort	Cost 2015 (\$)	Units	Comments
12	RC Concrete Deck	1	2	Crack sealing		SF	Not needed in BrM
12	RC Concrete Deck	2	1	Minor repair	1.82	SF	
12		2		Wintor repair	1.02	ər	
12	RC Concrete Deck	3	1	Major repair	543.43	SF	
10	DC Concerts Deals			Maine and in	540 40		
12 12	RC Concrete Deck RC Concrete Deck	4	1 2	Major repair Replace deck	543.43 67.31	SF SF	
13	PSC Concrete Deck	1	2	Crack sealing	01.01	SF	Not needed in BrM
13	PSC Concrete Deck	2	1	Minor repair	1.82	SF	Assumed same as RC deck
13	PSC Concrete Deck	3	1	Major repair	543.43	SF	Assumed same as RC deck
13	PSC Concrete Deck	4	1	Major repair deck	543.43	SF	Assumed same as RC deck
13	PSC Concrete Deck	4	2	Replace deck	67.31	SF	PSC same as RC
15	PSC Concrete Top Flange	1	2	Crack sealing	1.82	SF	Not needed in BrM
15	PSC Concrete Top Flange	2	1	Minor repair	1.82	SF	Assumed same as RC deck
15	PSC Concrete Top Hange	2	-	Millor repair	1.02	31	Assumed same as NC deck
15	PSC Concrete Top Flange	3	1	Major repair	543.43	SF	Assumed same as RC deck
15	PSC Concrete Top Flange	4	1	Major repair	543.43	SF	Assumed same as RC deck
15	PSC Concrete Top Flange	4	2	Major repair and rehab of flange	543.43	SF	Assumed same as RC deck
16	RC Concrete Top Flange	1	2	Crack sealing	1.82	SF	Not needed in BrM
16	RC Concrete Top Flange	2	1	Minor repair	1.82	SF	Assumed same as RC deck
10	ne controlo rop riungo	-		inner ropun	1.02	51	needing come of the dock
16	RC Concrete Top Flange	3	1	Major repair	543.43	SF	Assumed same as RC deck
	DO Converto Teo Flance			Maiaaaaaia	540 40		Annual come of DC doub
16 16	RC Concrete Top Flange RC Concrete Top Flange	4	1 2	Major repair Major repair and rehab of flange	543.43 543.43	SF SF	Assumed same as RC deck Assumed same as RC deck
28	Steel Deck/Open Grid	2	1	Spot blast deck	22.83	SF	Not needed in BrM
28	Steel Deck/Open Grid	2	2	Minor repair deck	2.28	SF	
28	Steel Deck/Open Grid	3	1	Spot blast and minor repair deck	20.55	SF	
20					20.00	5	
28	Steel Deck/Open Grid	3	2	Spot blast and major repair deck	34.25	SF	
28 28	Steel Deck/Open Grid Steel Deck/Open Grid	4	1 2	Spot blast and major repair deck Replace deck	45.66	SF SF	
29	Steel Deck/Conc Grid	2	1	Spot blast deck	2.02	SF	Not needed in BrM
29	Steel Deck/Conc Grid	2	2	Minor repair deck	27.40	SF	
29	Steel Deck/Conc Grid	3	1	Spot blast and minor repair deck	2.28	SF	
23					2.20	51	
29	Steel Deck/Conc Grid	3	2	Spot blast and major repair deck	24.66	SF	
20	Steel Deck/Conc Grid			Spot bloot and major repair deak	54.00	C.F.	
29 29	Steel Deck/Conc Grid	4	1 2	Spot blast and major repair deck Replace deck	54.80 89.75	SF SF	
30	Corrug/Orthotpc Deck	2	1	Spot blast deck	3.92	SF	Not needed in BrM
		-	-				
30	Corrug/Orthotpc Deck	2	2	Minor repair deck	73.72	SF	
30	Corrug/Orthotpc Deck	3	1	Spot blast and minor repair deck	98.31	SF	
30	Corrug/Orthotpc Deck	3	2	Spot blast and major repair deck	54.80	SF	Assumed same as steel deck/open gri
20	Corrug/Orthotpc Deck	4	4	Spot blast and major repair deck	2 457 50	e =	
30 30	Corrug/Orthotpc Deck	4	1 2	Replace deck	2,457.58 3,622.81	SF SF	
	· · · · · · · · · · · · · · · · · · ·	· ·	-		0,022.01	<u>.</u>	
		-					
31	Timber Deck	2	1	Minor repair deck	5,655.94	SF	
31	Timber Deck	3	1	Major repair deck	13.46	SF	
31	Timber Deck	4	1	Major repair deck	13.46	SF	Same as state 3 repair
31	Timber Deck	4	2	Replace deck	22.44	SF	came as state o repair
38	Reinforced Concrete Slab	1	2	Crack sealing		SF	Not needed in BrM
	Delaformed Querrate Que'	-		~			
38	Reinforced Concrete Slab	2	1	Minor repair	1.82	SF	
38	Reinforced Concrete Slab	3	1	Major repair	398.50	SF	Same as RC slab repair in state 4
		-		* • • • • • •			· · · · · · · · · · · · · · · · · · ·
38	Reinforced Concrete Slab	4	1	Major repair	398.50	SF	
38	Reinforced Concrete Slab	4	2	Replace slab	67.31	SF	
	Timber Slab	2	1	Minor repair slab	739.60	SF	Same as state 3 repair

7. Migration of preservation benefits and optimization results

In research completed in 2010, a 14 year history of FDOT element inspections was analyzed to develop models of bridge element deterioration and the effectiveness of preservation actions (Sobanjo and Thompson, 2011). Unit costs of these actions were also updated, to account for inflation. These new models were incorporated into an analysis using the Pontis network optimization and a user cost model, in order to determine the total social cost of bridge element failure. Using all of these results in the Pontis network optimization, an estimate of discounted long-term unit cost (LTC) was developed, suitable for the computation of project benefits.

For each element at the network level, Pontis computes LTC for a do-nothing case and for each possible preservation action. The do-nothing case entails zero cost and zero benefit in the year of analysis, followed by taking whatever action is optimal in the following year. The benefit of a preservation action is the LTC of do-nothing minus the LTC of the action. It is therefore the maximum possible savings in life cycle social cost if the action is taken in the analysis year rather than postponing work for one year. For any given element and condition state, the optimal action is the one with the highest benefit. If the benefit of every action is less than or equal to zero, then do-nothing is the optimal action.

FDOT's Project Level Analysis Tool (PLAT) uses the optimal action determined in this way, to compute project-level initial cost and life cycle cost. This result is used, along with risk mitigation and functional improvement costs, in the determination of project benefit. Project benefit divided by project cost (B/C ratio) is used as the prioritization criterion in PLAT and in the Network Analysis Tool (NAT).

7.1. Analysis process and results

Because of changes in the FDOT bridge inspection manual as a result of BMS implementation, the 2010 long-term cost models cannot be used directly in the revised PLAT. Comparing the 2015 manual with the manual used in 2010, the following differences affect the research:

- In 2015, every element has four condition states defined for it, ranging from State 1 (new or nearly new, with no notable defects) to State 4 (defects so significant that a structural review is warranted). In 2010 elements could have anywhere from 3 to 5 condition states.
- In 2015, protective systems such as deck wearing systems, steel coatings, and cathodic protection equipment are defined as separate elements, each having four possible condition states. In 2010, these systems were integral with the underlying elements and not assessed separately.
- In 2015, the definitions of condition states are much more detailed than in 2010, considering multiple possible defects. The 2010 language typically considered only one or two primary defects.
- The 2015 manual changes the criteria for the worst-defined condition state, in most cases requiring a structural review to be warranted in order to assign a condition state 4. The 2010 practice was more permissive, in most cases saying that a structural review *may* be warranted.
- Other changes occurred in condition state language, such as whether exposed reinforcing steel necessitates a condition state 3 assessment in concrete elements.
- Because of the level of detail of defect assessment, more types of preservation actions can be identified, requiring more action subcategories. These were defined in Tasks 3 and 5 of the present study.

- Costs developed for the 2010 research were based on 2009 dollars. They need to be updated now to 2015 dollars. Task 6 found that the inflation factor from 2009 to 2015 is 1.0, so no conversion was necessary.
- All quantities in the 2015 manual are expressed in US Customary units, so costs must be converted from the 2010 metric units.

Because of these differences, it is necessary to transform the 2010 models to be compatible with 2015 inspections, taking into account the differences in the inspection process. This same concern arose in Task 4 for bridge element deterioration models, and a methodology was developed there to migrate the 2010 models. A similar methodology will be used here to migrate the long-term cost models. The process consists of the following steps:

- Using the data from the final 2010 Pontis actmodls table, prepare a data set of long-term cost results produced by the Pontis network optimization. For all costs denominated in meters or square meters, convert to feet and square feet, respectively. Each of the 4275 cost values is identified with element, environment, state, action, and action subcategory according to the 2010 system. Do-nothing is included in this data set. Environments 2, 3, and 4 were used, since these are the three environment categories that are allowed in FDOT element inspections.
- Prepare a data set of 2015 preservation actions, which includes the 985 do-something actions from Task 5 and 676 do-nothing actions (169 element definitions × 4 condition states). These are identified with element, state, action, and action subcategory under the new 2015 system developed in Task 5.
- 3. For each 2015 action, determine whether there is a unique match to a 2010 action having the same element and action subcategory. If so, use the long-term cost in US Customary units from that corresponding 2010 action.
- 4. If a 2015 action has more than one 2010 matching action by element and action subcategory, choose the correspondence with the most similar condition state. Note that condition state numbers in some cases have shifted.
- 5. If a 2015 action has no 2010 actions with the same element and action subcategory, find another action, possibly from a different element, whose costs should be reasonably similar and have the same units of measure. The 2015 action list has a considerable number of elements and actions which do not exactly match the 2010 list.
- 6. Once all of the 2015 actions have valid values for LTC, subtract each do-something LTC from the do-nothing LTC for the same element and condition state. This is the preservation benefit. The benefit of all do-nothing actions is zero.
- 7. For each element and condition state, the action with highest benefit is flagged as optimal.

Table 7.1 shows the results of the analysis, for elements in environment category 3 (Moderate). This table is reproduced from the pon_elemedefs worksheet in the Excel file delivered under Task 7, where the intermediate results may also be found, along with environments 2 and 4 (Low and Severe, respectively). The detailed correspondence table between 2010 actions and 2015 actions is in the pon_mod_action worksheet. Table 7.2 reproduces, from Task 5, the revised system of action subcategories used in the center columns of Table 7.1 to present the optimal actions by condition state.

7.2. Conclusions

Every element has a recommended do-something action in condition state 4. This action is usually element replacement, except for large elements and substructure elements that are very expensive to replace, where major repairs were found to be optimal. About half of the elements have optimal corrective actions in state 3 and/or 2. Long-term benefits were affected by the environment category, usually (but not always) providing higher benefits for elements in more severe environments. In no cases did the difference in benefits affect the choice of action, however.

Since the models are very consistent with the 2010 research, they should be suitable for FDOT production use in the interim period until the Department has sufficient inspections under the 2015 element manual to enable a new statistical analysis. In the initial testing using the revised PLAT model, some judgment-based modifications were found to be necessary to the life cycle costs for wearing surfaces, deck substrates, and coatings, which were not separately modeled under the CoRe element system.

Table 7.1. Results for elements in the Moderate environment

Element		Ontimal	oction by	conditio	n state		Ronofit in (nor unit_	
Element ID Name	Units	Optimal a	2	<u>conditio</u> 3	n state 4	1	Benefit in \$	s per unit	4
12 Re Concrete Deck	sq feet	0	0	0	101	0.00	0.00	0.00	2.82
13 Pre Concrete Deck	sq feet	0	0	0	101	0.00	0.00	0.00	2.82
15 Pre Concrete Top Flange	sq feet	0	0	0	203	0.00	0.00	0.00	2.82
16 Re Conc Top Flange	sq feet	0	0	0	203	0.00	0.00	0.00	2.82
28 Steel Deck - Open Grid	sq feet	0	0	0	202	0.00	0.00	0.00	0.10
29 Steel Deck - Conc Fill Grid	sq feet	0	0	0	101	0.00	0.00	0.00	2.82
30 Steel Deck - Orthotropic	sq feet	0	0	0	101	0.00	0.00	0.00	2.82
31 Timber Deck	sq feet	0	0	0	101	0.00	0.00	0.00	0.16
38 Re Concrete Slab	sq feet	0	0	0	101	0.00	0.00	0.00	1.95
54 Timber Slab	sq feet	0	0	0	204	0.00	0.00	0.00	0.72
60 Other Deck	sq feet	0	0	0	101	0.00	0.00	0.00	2.82
65 Other Slab	sq feet	0	0	0	101	0.00	0.00	0.00	0.16
102 Steel Clsd Box Gird	feet	0	0	0	142	0.00	0.00	0.00	5.38
104 Pre Clsd Box Girder	feet	0	0	203	203	0.00	0.00	1.94	1.94
105 Re Clsd Box Girder	feet	0	0	203	203	0.00	0.00	1.48	1.48
106 Othr Clsd Web/Box Girder	feet	0	0	207	207	0.00	0.00	1.48	1.48
107 Steel Opn Girder/Beam	feet	0	0	302	141	0.00	0.00	12.71	4.34
109 Pre Opn Conc Girder/Beam	feet	0	303	0	141	0.00	14.02	0.00	1.86
110 Re Conc Opn Girder/Beam	feet	0	303	0	141	0.00	3.32	0.00	1.44
111 Timber Open Girder	feet feet	0 0	0 0	0 0	204 141	0.00 0.00	0.00 0.00	0.00 0.00	0.41 4.34
112 Other Open Girder/Beam 113 Steel Stringer	feet	0	0	0	141	0.00	0.00	0.00	4.34
115 Pre Conc Stringer	feet	0	0	0	141	0.00	0.00	0.00	0.61
116 Re Conc Stringer	feet	0	0	0	141	0.00	0.00	0.00	0.61
117 Timber Stringer	feet	0	0	0	204	0.00	0.00	0.00	0.01
118 Other Stringer	feet	0	0	0	141	0.00	0.00	0.00	1.11
120 Steel Tuss	feet	0	319	302	142	0.00	24.51	1017.85	1.40
135 Timber Truss	feet	0	0	0	204	0.00	0.00	0.00	0.83
136 Other Truss	feet	0	0	0	142	0.00	0.00	0.00	1.40
141 Stl Arch	feet	0	0	0	142	0.00	0.00	0.00	2.76
142 Other Arch	feet	0	307	207	207	0.00	6.11	1.62	1.62
143 Pre Conc Arch	feet	0	0	0	142	0.00	0.00	0.00	0.28
144 Re Conc Arch	feet	0	303	203	203	0.00	6.11	1.62	1.62
145 Masonry Arch	feet	0	305	205	205	0.00	6.11	40.38	40.38
146 Timber Arch	feet	0	0	0	204	0.00	0.00	0.00	0.83
147 Stl Main Cables	feet	0	0	0	143	0.00	0.00	0.00	1.11
148 Sec Steel Cables	each	0	0	0	143	0.00	0.00	0.00	1.11
149 Otr Secondary Cable	each	0	0	0	143	0.00	0.00	0.00	1.11
152 Steel Floor Beam	feet	0	0	302	141	0.00	0.00	0.67	2.32
154 Prestress Floor Beam	feet	0	303	0	141	0.00	3.72	0.00	0.58
155 Re Conc Floor Beam	feet	0	0	303	141	0.00	0.00	368.49	0.95
156 Timber Floor Beam	feet	0	0	0	204	0.00	0.00	0.00	0.20
157 Other Floor Beam	feet	0	0	0	141	0.00	0.00	0.00	2.32
161 Stl Pin Pin/Han both	each	0	319	311	211	0.00	43.28	43.28	2.01
162 Stl Gus Plate	each	0 0	319	313	213	0.00	43.28	43.28	2.01
202 Steel Column	each	0	0 307	302 207	202 207	0.00 0.00	0.00 10.90	237.87 17.39	4.86 17.39
203 Other Column 204 Pre Conc Column	each each	0	303	207	207	0.00	36.62	27.97	27.97
205 Re Conc Column	each	0	303	203	203	0.00	10.90	17.39	17.39
206 Tim Col or Pile Ext	each	0	0	203	203	0.00	0.00	0.00	6.62
207 Stl Tower	feet	0	0	302	204	0.00	0.00	237.87	4.86
208 Timber Trestle	feet	0	0	0	202	0.00	0.00	0.00	0.83
210 Re Conc Pier Wall	feet	0	0	203	203	0.00	0.00	1.42	1.42
211 Other Pier Wall	feet	0	0	207	207	0.00	0.00	5.62	5.62
212 Timber Pier Wall	feet	0	0	0	204	0.00	0.00	0.00	1.85
213 Masonry Pier Wall	feet	0	0	205	205	0.00	0.00	1.42	1.42
215 Re Conc Abutment	feet	0	0	203	203	0.00	0.00	1.19	1.19
216 Timber Abutment	feet	0	0	0	204	0.00	0.00	0.00	1.85
217 Masonry Abutment	feet	0	0	205	205	0.00	0.00	1.02	1.02
218 Other Abutments	feet	0	0	207	207	0.00	0.00	28.16	28.16

Table 7.1. Results for elements in the Moderate environment (cont'd)

Differential Optimal action systemation within the part of the	Element		Optimal a	ction by	conditio	n state		Benefit in S	s per unit	
212 Start Abutment feet 0 0 0.00 0.00 21.02 11.83.1 22 Store Conc Pile each 0 0.03 20.2 0.00 0.00 27.87 4.86 22 Stere Conc Pile each 0 0.03 20.3 0.00 0.		Units								4
225 Exper Conc. Pile each 0 0 303 203 0.00 0.00 36.62 27.97 27.97 227 Re Conc. Pile each 0 303 203 0.00 10.90 17.33 17.39 227 Ruber Pile each 0 303 203 0.00 10.90 7.87.85 7.87.85 223 Struber Pile each 0 0.00 204 0.00 0.00 1.13.2 1.13.2 234 Re Conc. Piler Cap feet 0 0.00 0.00 0.00 1.32 1.3.2 235 other Piler Cap feet 0 0.00 0.00 0.00 0.00 0.00 0.00 0.00 0.00 0.00 0.00 0.00 0.00 1.32 1.32 235 other Piler Cap feet 0 0 0.45 0.00 0.00 0.00 0.00 0.00 0.00 0.00 0.00 0.00 0.00 0.00 0.00 1.13 2.43 Rot Concertex Cubert feet 0 0 0.11 0.00 0.00 0.00 0.00 <td></td> <td></td> <td>0</td> <td></td> <td></td> <td></td> <td>0.00</td> <td></td> <td></td> <td></td>			0				0.00			
222 Pre Conc Pile each 0 033 203 0.00 36.2 27.97 27.97 223 Thmber Pile each 0 0.00 204 0.00 0.00 0.00 6.2 223 Other Pile each 0 0.32 244 0.00 0.00 1.02 7.887.85 233 Steel Pier Cap feet 0 0.23 203 0.00 0.00 1.32 1.32 234 Fic Conc Pier Cap feet 0 0.23 203 0.00			0	303		203				
222 Relation Pile each 0 303 203 200 0.00 17.39 17.39 223 Timber Pile each 0 319 248 248 0.00 10.00 16.02 232 Streib Pier Cap feet 0 0.23 203 0.00 0.00 11.32 13.23 234 Re Conc Pier Cap feet 0 0.23 203 0.00 0.00 1.32 13.23 234 Re Conc Pier Cap feet 0 0.00 203 0.00 0.00 0.00 3.13 235 Other Pier Cap feet 0 0.00 145 0.00 0.00 0.00 3.23 240 Steed Culvert feet 0 0 0 145 0.00 0.00 0.00 2.01 243 Other Culvert feet 0 0 0 145 0.00	225 Steel Pile	each	0	0	302	202	0.00	0.00	237.87	4.86
223 Other Pile each 0	226 Pre Conc Pile	each	0	303	203		0.00	36.62	27.97	27.97
222 Other Pile each 0 319 248 248 0.00 10.00 10.00 10.01 787.85 7887.85 231 Steel Piler Cap feet 0 0.203 203 0.00 0.00 1.32 1.32 234 Pe Conc Pier Cap feet 0 0.203 203 0.00 0.00 1.32 1.32 236 Other Piler Cap feet 0 0.07 207 0.00 0.00 0.00 3.01 236 Other Piler Cap feet 0 0 1.45 0.00 0.	227 Re Conc Pile	each	0	303	203	203	0.00	10.90	17.39	17.39
231 Stee Orier Cap feet 0 0 302 141 0.00 0.00 11.027 1.68 233 Pre Conc. Pier Cap feet 0 0 203 203 0.00 0.00 1.37 1.37 235 Timber Pier Cap feet 0 0 207 0.00 1.01 2.41 Masony Culvert feet 0 0 1.11 0.00 0.00 0.00 0.01 1.00 0.00 0.01 0.00 0.01 1.01 0.00 0.01 0.00 0.01 0.00 0.00 0.01 0.00 0.01 0.00 0.00 0.00 0.00 0.00 0.00 0.00 0.00 0.00 0.00 0.00 0.00 0.00 0.00 <td>228 Timber Pile</td> <td>each</td> <td>0</td> <td>0</td> <td>0</td> <td>204</td> <td>0.00</td> <td>0.00</td> <td>0.00</td> <td>6.62</td>	228 Timber Pile	each	0	0	0	204	0.00	0.00	0.00	6.62
23 Pre Conc Pier Cap feet 0 0 203 203 0.00 0.00 1.32 1.32 23 Ab Conc Nier Cap feet 0 0 203 203 0.00 0	229 Other Pile	each	0	319	248	248	0.00	10.90	7887.85	7887.85
224 Re Conc Pier Cap feet 0 0 203 200 0.00 1.37 1.37 235 Timber Pier Cap feet 0 0 207 0.00 0.00 1.37 240 Steel Culvert feet 0 0 1.45 0.00 0.00 2.01 242 Timber Culvert feet 0 0 1.45 0.00 0.00 2.01 242 Timber Culvert feet 0 0 0.00 0.00 0.00 2.01 244 Misanny Culvert feet 0 0 0.00 0.00 0.00 0.00 2.01 300 Strip Seal Exp Joint feet 0 0 1.11 0.00 0.00 0.04 4.44 304 Sasem Int With Seal feet 0 2.11 1.11 0.00 0.00 2.57 0.43 304 Sasem Int With Seal feet 0 2.11 2.11 0.00 0.00 1.75 3.13 0.00 0.00 1.75 3.36	•									
235 Gther Pier Cap feet 0 0 0 0.00 0.00 0.00 0.00 0.00 3.37 246 Other Pier Cap feet 0 0 0 145 0.00 0.00 0.00 0.00 0.00 0.01 242 Timber Culvert feet 0 0 0 145 0.00 0.00 0.00 2.57 243 Under Culvert feet 0 0 0 145 0.00 0.00 0.00 2.01 244 Masonry Culvert feet 0 0 111 0.00 0.00 0.00 0.04 300 Strip Sear Joint feet 0 0 111 0.00 0.00 0.04 304 Open Expansion Loint feet 0 0 111 0.00 0.00 0.57 0.57 304 Open Expansion Loint feet 0 0 111 0.00 0.00 0.57 0.57 310 Moreable Bearing each 0 2131 213 0.00 0.05 7.57 314 Moreable Bearing each <	•									
236 Other Pier Cap feet 0 0 207 207 0.00 0.00 737.28 1.37 240 Steel Culvert feet 0 0 145 0.00 0.00 0.00 2.01 242 Timber Culvert feet 0 0 145 0.00 0.00 0.00 2.01 243 Other Culvert feet 0 0 2.05 0.00 0.00 0.00 2.01 244 Masonry Culvert feet 0 0 1.11 0.00 0.00 0.00 2.01 300 Strip Seal Exploint feet 0 0 1.11 0.00 0.00 0.04 0.43 304 Sasem Int Seal feet 0 0 1.11 0.00 0.00 0.57 0.57 304 Open Expansion Joint feet 0 0 2.11 2.11 0.00 0.00 2.57 0.44 304 Sasem Interibe Rearing each 0 2.13 2.13 0.00 0.00 <t< td=""><td>·</td><td></td><td></td><td></td><td></td><td></td><td></td><td></td><td></td><td></td></t<>	·									
240 Steel Culvert feet 0 0 0 145 0.00 0.00 0.00 0.00 2.01 242 Timber Culvert feet 0 0 0 145 0.00										
241 Theor Culvert feet 0 0 0 145 0.00 0.00 0.00 25.75 243 Other Culvert feet 0 0 0.25 0.00 0.00 0.00 0.00 337.40 244 Shree Concrete Culvert feet 0 0 0.11 0.00 1.01 1.00 0.00 0.00 0.00 1.76 1.76 1.76 1.76 1.76 1.76 1.76 1.76 <td>•</td> <td></td> <td></td> <td></td> <td></td> <td></td> <td></td> <td></td> <td></td> <td></td>	•									
243 Other Culvert feet 0 0 0 145 0.00 0.00 126 243 Other Culvert feet 0 0 0.275 0.00 0.00 0.00 337.40 244 Masony Culvert feet 0 0 0 111 0.00 0.01 1.00 0.00 0.00 0.057 0.57 0.057 0.057 0.057 0.01 1.21 1.00 0.00 0.57 0.57 0.00 1.00 1.00 0.00 1.76 <										
243 Other Culvert feet 0 0 0 207 0.00 0.00 1.16 244 Spre Concrete Culvert feet 0 0 0.14 0.00 0.00 0.00 337.40 300 Strip Seal Exp Joint feet 0 0 0.111 0.00 0.00 0.00 0.00 301 Strip Seal Exp Joint feet 0 0 0.111 0.00 0.00 0.00 0.04 302 Compress Joint Seal feet 0 0 1.11 0.00 0.00 0.57 304 Open Expansion Joint feet 0 0 2.11 1.11 0.00 0.00 5.77 305 Other Joint feet 0 0 2.11 2.11 0.00 0.00 5.77 310 Elastomeric Bearing each 0 0 2.13 2.13 0.00 0.00 1.76 1.76 311 Moveable Bearing each 0 0 2.13 2.13 0.00 0.00 3.57 314 Oto Bearing each 0 0 2.13 2.10										
244 Masony Culvert feet 0 0 0 205 0.00 0.00 337.40 245 Pre Concrete Culvert feet 0 0 0 111 0.00 0.00 0.00 2.01 300 Strip Seal Exp Joint feet 0 0 0 111 0.00 0.07 0.57 0.57 0.51 1.00 0.00 0.57 0.57 0.51 1.00 0.00 0.00 1.01 1.01 0.00 0.00 1.62 1.06.2 1.06.2 1.06.2 1.06.2 1.06.2 1.06.2 1.06.2 1.06.2 1.06.2 1.06.2 1.06.2 1.06.2 1.06.2 1.06.2 1.06.2 1.06.2 1.06.2										
245 Pre Concrete Culvert feet 0 0 0 145 0.00 0.00 0.00 2.01 300 Strip Seal Exp Joint feet 0 0 0 111 0.00 0.00 0.00 0.04 301 Poursble Joint Seal feet 0 0 111 0.00 0.00 0.00 0.04 303 Assem IN With Seal feet 0 0 111 1.00 0.00 0.07 0.57 304 Open Expansion Joint feet 0 0 211 211 0.00 0.00 0.57 0.57 306 Other Joint feet 0 0 213 213 0.00 0.00 1.06 1.06 312 Exclosed Bearing each 0 0 213 213 0.00 0.00 3.00 3.00 3.00 3.00 3.00 3.00 3.00 3.00 3.00 3.00 3.00 3.00 3.00 3.00 3.00 3.00 3.00 3.00			-							
300 Strip Seal Exp Joint feet 0 0 0 111 0.00 0.00 0.44 301 Pourable Joint Seal feet 0 0 111 0.00 0.00 0.48 303 Assem Jnt With Seal feet 0 0 111 0.00 0.00 0.57 304 Open Expansion Joint feet 0 0 211 211 0.00 0.00 0.57 306 Other Joint feet 0 0 213 213 0.00 0.00 1.76 1.76 311 Moveable Bearing each 0 0 213 213 0.00 0.00 1.02 1.06 312 Enclosed Bearing each 0 0 213 213 0.00 0.00 3.03 3.90										
301 Pounsble Joint Seal feet 0 0 0 111 0.00 0.00 0.00 0.03 302 Compressn Joint Seal feet 0 0 121 10.00 0.00 0.00 0.53 304 Assem Jnt With Seal feet 0 0 121 111 0.00 0.00 0.57 0.57 305 Assem Jnt With Seal feet 0 0 211 211 0.00 0.00 0.57 0.57 310 Elastomeric Bearing each 0 0 213 213 0.00 0.00 1.62 10.62 311 Moveable Bearing each 0 0 213 213 0.00 0.00 3.07 3.57 314 Port Bearing each 0 0 213 213 0.00 0.00 3.90 3.90 315 Disk Bearing each 0 0 213 213 0.00 0.00 540.54 316 Other Bearing each 0 0 <td></td>										
302 Compressn Joint Seal feet 0 0 0 111 0.00 0.00 0.54 303 Assem Jnt With Seal feet 0 0 111 11 0.00 0.00 0.57 0.57 305 Oben Expansion Joint feet 0 0 211 211 0.00 0.00 0.57 0.57 305 Other Joint feet 0 0 213 213 0.00 0.00 1.76 1.76 311 Movable Bearing each 0 0 213 213 0.00 0.00 3.57 3.57 312 Enclosed Bearing each 0 0 213 213 0.00 0.00 3.57 3.57 314 Port Bearing each 0 0 213 213 0.00 0.00 3.59 3.90 316 Other Bearing each 0 0 213 213 0.00 0.00 540.54 321 Re Conc Approlab sq feet 0 0 214 0.00 0.00 544.54 540.54 332 Timb Bridge Railing <td></td>										
333 Assem ntr With Seal feet 0 0 112 211 0.00 0.00 0.57 0.57 304 Open Expansion Joint feet 0 0 211 111 0.00 0.00 92.25 0.44 305 Assem Int With Seal feet 0 0 211 211 0.00 0.00 0.57 0.57 306 Other Joint feet 0 0 213 213 0.00 0.00 1.76 1.76 311 Indoveable Bearing each 0 0 213 213 0.00 0.00 3.01 3.02 315 Disk Bearing each 0 0 213 213 0.00 0.00 3.03 3.90 320 Pre Conc Appr Slab sq feet 0 0 213 213 0.00 0.00 540.54 540.54 331 Rec Conc Appr Slab sq feet 0 0 0.01 2.00 0.00 540.54 540.54 331 Re Conc Appr Slab sq feet 0 0 0.21 0.00 0.00 0.00 0.00 0										
304 Open Expansion Joint feet 0 0 211 111 0.00 0.00 92.25 0.44 305 Assem Jnt Wthut Seal feet 0 0 211 211 0.00 0.00 0.57 0.57 310 Elastomeric Bearing each 0 0 213 213 0.00 0.00 1.76 1.76 311 Moreable Bearing each 0 0 213 213 0.00 0.00 3.73 3.57 314 Port Bearing each 0 0 213 213 0.00 0.00 3.39 3.90 316 Other Bearing each 0 0 213 213 0.00 0.00 3.59 3.90 316 Other Bearing each 0 0 213 213 0.00 0.00 540.54 540.54 310 Attal Bridge Railing feet 0 0 201 201 0.00 0.00 6.46 64.46 33 Other Bridge Railing feet 0 0 0 219 0.00 0.00 0.00 <td< td=""><td>•</td><td></td><td></td><td></td><td></td><td></td><td></td><td></td><td></td><td></td></td<>	•									
305 Assem_Int Withut Seal feet 0 0 211 211 0.00 0.00 0.57 0.57 306 Other Joint feet 0 0 213 213 0.00 0.00 0.57 0.57 310 Elastomeric Bearing each 0 0 213 213 0.00 0.00 1.66 312 Enclosed Bearing each 0 0 213 213 0.00 0.00 3.57 3.57 314 Pot Bearing each 0 0 213 213 0.00 0.00 3.50 3.50 315 Disk Bearing each 0 0 213 213 0.00 0.00 5.40										
366 Other Joint feet 0 0 211 211 0.00 0.00 1.76 1.76 310 Elastomeric Bearing each 0 0 213 213 0.00 0.00 1.76 1.76 312 Enclosed Bearing each 0 0 213 213 0.00 0.00 3.01 2.01 312 Fixed Bearing each 0 0 213 213 0.00 0.00 3.57 3.57 314 Pot Bearing each 0 0 213 213 0.00 0.00 3.50 3.90 316 Other Bearing each 0 0 213 213 0.00 0.00 540.54 320 Pre Conc ApproAch Slab sq feet 0 0 201 201 0.00 0.00 540.54 330 Metal Bridge Railing feet 0 0 201 201 0.00 0.00 0.00 1.23 333 Other Bridge Railing feet 0 0 <td>· · ·</td> <td></td> <td></td> <td></td> <td></td> <td></td> <td></td> <td></td> <td></td> <td></td>	· · ·									
310 Elastomeric Bearing each 0 0 213 213 0.00 0.00 1.76 1.76 311 Moveable Bearing each 0 0 213 213 0.00 0.00 1.062 312 Enclosed Bearing each 0 0 213 213 0.00 0.00 3.57 3.57 314 Pot Bearing each 0 0 213 213 0.00 0.00 3.90 3.90 315 Disk Bearing each 0 0 213 213 0.00 0.00 540.54 540.54 320 Pre Conc Approach Slab sq feet 0 0 201 201 0.00 0.00 540.54 540.54 330 Metal Bridge Railing feet 0 0 201 201 0.00 0.00 0.02 233 233 214 0.00 0.00 0.00 0.02 233 233 234 300 0.00 0.00 1.34 330 330 330 330 330 330 330 330 330 333 3316 </td <td></td> <td></td> <td>-</td> <td></td> <td></td> <td></td> <td></td> <td></td> <td></td> <td></td>			-							
311 Moveable Bearing each 0 0 213 213 0.00 0.00 2.01 2.01 312 Enclosed Bearing each 0 0 213 213 0.00 0.00 10.62 10.62 313 Fixed Bearing each 0 0 213 213 0.00 0.00 3.57 3.57 314 Pot Bearing each 0 0 213 213 0.00 0.00 3.90 3.90 315 Otch Bearing each 0 0 213 213 0.00 0.00 540.54 540.54 320 Pre Conc Approach Slab sq feet 0 0 201 201 0.00 0.00 540.54 540.54 330 Metal Bridge Railing feet 0 0 0 114 0.00										
312 Enclosed Bearing each 0 0 213 213 0.00 0.00 10.62 10.62 313 Fixed Bearing each 0 0 213 213 0.00 0.00 3.57 3.57 314 Pot Bearing each 0 0 213 213 0.00 0.00 3.90 3.90 315 Other Bearing each 0 0 213 213 0.00 0.00 540.54 540.54 320 Pre Conc Appr Slab sq feet 0 0 201 201 0.00 0.00 540.54 540.54 330 Metal Bridge Railing feet 0 0 214 0.00 0.00 64.46 64.46 333 Other Bridge Railing feet 0 0 205 0.00 0.00 0.01 123.42 344 Masry Bdge Rling feet 0 0 0 207 0.00 0.00 0.00 123.42 310 Wearing Surfaces sq feet 0 0 0 109 0.00 0.00 123.42 310 Wearing	0									
314 Pot Bearing each 0 0 213 213 0.00 0.00 3.90 3.90 315 Disk Bearing each 0 0 213 213 0.00 0.00 0.53 0.53 316 Other Bearing each 0 0 201 201 0.00 0.00 540.54 540.54 320 Pre Conc Approach Slab sa feet 0 0 201 201 0.00 0.00 540.54 540.54 330 Metal Bridge Railing feet 0 0 201 4 0.00 0.00 1.39 195.14 331 Re Conc Bridge Railing feet 0 0 204 4.00 0.00 0.00 0.00 0.00 0.23 332 Timb Bridge Railing feet 0 0 205 0.00 0.00 0.00 123.42 510 Wearing Surfaces sa feet 0 0 0 213 0.00 0.00 0.00 12.71 809 Stone Cock ne Prot Sys sa feet 0 0 0 101 0.00 0.00	-	each	0	0		213				
315 Disk Bearing each 0 0 213 213 0.00 0.00 0.53 0.53 316 Other Bearing each 0 0 213 213 0.00 0.00 3.90 3.90 320 Pre Corc Appr Slab sq feet 0 0 201 201 0.00 0.00 540.54 540.54 330 Metal Bridge Railing feet 0 0 201 201 0.00 0.00 1.13 195.14 331 & Conce Bridge Railing feet 0 0 204 204 0.00 0.00 0.02 332 Timb Bridge Railing feet 0 0 207 0.00 0.00 0.00 0.23 334 Mary Bdge Rling feet 0 0 0 207 0.00 0.00 0.00 1.23.42 510 Wearing Surfaces sq feet 0 0 0 219 0.00 0.00 0.00 1.27.1 520 Conc Re Prot Sys sq feet 0 0 0 1.01 0.00 0.00 0.01 8098 Conc	313 Fixed Bearing	each	0	0	213	213	0.00	0.00	3.57	3.57
316 Other Bearing each 0 0 213 213 0.00 0.00 3.90 3.90 320 Pre Conc Appr Slab sq feet 0 0 201 201 0.00 540.54 540.54 321 Re Conc Approach Slab sq feet 0 0 201 201 0.00 0.00 540.54 540.54 331 Metal Bridge Railing feet 0 0 201 14 0.00 0.00 0.00 0.02 332 Timb Bridge Railing feet 0 0 204 204 0.00 0.00 0.00 0.01 13.34 333 Other Bridge Railing feet 0 0 0 0.00 0.00 0.00 0.00 0.00 0.00 0.00 0.01 123.42 510 0.0	314 Pot Bearing	each	0	0	213	213	0.00	0.00	3.90	3.90
320 Pre Conc Appr Slab sq feet 0 0 201 201 0.00 540.54 540.54 321 Re Conc Approach Slab sq feet 0 0 201 201 0.00 640.54 540.54 330 Metal Bridge Railing feet 0 0 0 114 0.00 0.00 0.00 0.00 0.01 331 Re Conc Bridge Railing feet 0 0 204 204 0.00 0.00 0.00 0.012 334 Masyn Bdge Rling feet 0 0 0 205 0.00 0.00 0.00 123.42 510 Wearing Surfaces sq feet 0 0 0 219 0.00 0.00 0.00 123.42 520 Conc Re Prot Sys sq feet 0 0 0 219 0.00 0.00 0.00 123.42 6097 PS/RC Hybrid Slab sq feet 0 0 0 101 0.00 0.00 12.71 8097 DryC Cort Coating sq feet 0 0 0 101 0.00 0.00 12.71 <tr< td=""><td>315 Disk Bearing</td><td>each</td><td>0</td><td>0</td><td>213</td><td>213</td><td>0.00</td><td>0.00</td><td>0.53</td><td>0.53</td></tr<>	315 Disk Bearing	each	0	0	213	213	0.00	0.00	0.53	0.53
321 Re Conc Approach Slab sq feet 0 0 201 201 0.00 540.54 540.54 330 Metal Bridge Railing feet 0 0 0 114 0.00 0.00 11.39 195.14 331 Re Conc Bridge Railing feet 0 0 0 114 0.00 0.00 64.46 64.46 333 Other Bridge Railing feet 0 0 0 205 0.00 0.00 0.00 123 344 Masry Bdge Rling feet 0 0 0 109 0.00 0.00 0.00 0.00 0.00 0.00 0.00 124.22 510 Wearing Surfaces sq feet 0 0 0 109 0.00 0.00 0.00 0.00 12.71 520 Conc Re Prot Sys sq feet 0 0 0 101 0.00 0.00 0.00 12.71 520 Conc Cek on PC Pane sq feet 0 0 0 101 0.00 0.00 0.00 1.6 8099 Sonovoid sq feet 0 0 0<	316 Other Bearing	each	0	0	213	213	0.00	0.00	3.90	3.90
330 Metal Bridge Railingfeet003021140.000.0011.39195.14331 Re Conc Bridge Railingfeet0001140.000.000.000.23332 Timb Bridge Railingfeet002042040.000.0064.4664.46333 Other Bridge Railingfeet0002070.000.0064.4664.46333 Other Bridge Railingfeet0002050.000.000.00123.42310 Wearing Surfacessq feet0002190.000.000.00123.42510 Wearing Surfacessq feet0002190.000.000.0012.71520 Conc Re Prot Syssq feet0002190.000.000.0012.718097 PS/RC Hybrid Slabsq feet0001010.000.000.0012.718097 PS/RC Hybrid Slabsq feet0001010.000.000.001.668199 Ducteach0001410.000.000.001.868290 Channeleach03032031440.0010.00907.189541.588388 RC Conc Fender/Dolphin Systemfeet03032031440.0010.90907.189541.588389 Timber Fender/Dolphin Systemfeet0303 <td>320 Pre Conc Appr Slab</td> <td>sq feet</td> <td>0</td> <td>0</td> <td>201</td> <td>201</td> <td>0.00</td> <td>0.00</td> <td>540.54</td> <td>540.54</td>	320 Pre Conc Appr Slab	sq feet	0	0	201	201	0.00	0.00	540.54	540.54
331 Re Conc Bridge Railing feet 0 0 0 114 0.00 0.00 6.01 332 Timb Bridge Railing feet 0 0 204 204 0.00 0.00 64.46 64.46 333 Other Bridge Railing feet 0 0 0 207 0.00 0.00 0.012 334 Masry Bdge Ring feet 0 0 0 207 0.00 0.00 0.00 0.12 34 Masry Bdge Ring feet 0 0 0 109 0.00	321 Re Conc Approach Slab								540.54	
332 Timb Bridge Railingfeet002042040.000.0064.4664.46333 Other Bridge Railingfeet0002070.000.000.000.12334 Masry Bdge Rlingfeet000000.00 <td< td=""><td></td><td></td><td></td><td></td><td></td><td></td><td></td><td></td><td></td><td></td></td<>										
333 Other Bridge Railingfeet0002070.000.000.000.12334 Masry Bdge Rlingfeet0002050.000.000.00123.42510 Wearing Surfacessq feet0001090.000.000.000.16515 Steel Protective Coatingsq feet0002320.000.000.000.16520 Conc Re Prot Syssq feet0002320.000.000.000.16521 Conc Prot Coatingsq feet0001010.000.000.000.168097 PS/RC Hybrid Slabsq feet0001010.000.000.011.68098 Conc Deck on PC Panesq feet0001010.000.000.000.168199 Ducteach0001410.000.000.001.868207 Hollow Core Pileeach03032032030.00686.3227.9427.948290 Channeleach0001440.0010.000.001.138387 Prestressed Conc Fender/Dolphin Systemfeet03032031440.0010.909007.188389 Timber Fender/Dolphin Systemfeet03072071440.0010.000.000.018393 Other Material Bulkhead/Seawallfeet0307 <td< td=""><td></td><td></td><td></td><td></td><td></td><td></td><td></td><td></td><td></td><td></td></td<>										
334 Masry Bdge Rlingfeet0002050.000.000.00123.42510 Wearing Surfacessq feet0001090.000.000.000.000.16515 Steel Protective Coatingsq feet0002320.000.000.000.16520 Conc Re Prot Syssq feet0002320.000.000.000.16521 Conc Prot Coatingsq feet0001010.000.000.0012.718097 PS/RC Hybrid Slabsq feet0001010.000.000.000.168098 Conc Deck on PC Panesq feet0001010.000.000.168199 Ducteach0001410.000.000.001.368207 Hollow Core Pileeach03032031440.000.000.001.388298 Pile Jacket Bareeach03032031440.0010.90907.189541.588388 Cheel Fender/Dolphin Systemfeet03032031440.0010.90907.189541.588389 Timber Fender/Dolphin Systemfeet0002040.000.000.011.558394 RC Conc Abutment Slope Protectionsq feet0002240.000.000.011.558395 Timber Abutment Slope Protections										
510 Wearing Surfacessq feet0001090.000.000.000.000.16515 Steel Protective Coatingsq feet0002190.000.000.0012.71520 Conc Re Prot Syssq feet0002190.000.000.000.16521 Conc Prot Coatingsq feet0002190.000.000.000.168097 P5/RC Hybrid Slabsq feet0001010.000.000.000.168098 Conc Deck on PC Panesq feet0001010.000.000.000.168099 Sonovoidsq feet0001010.000.000.001.868207 Hollow Core Pileeach03032031440.000.000.001.138290 Channeleach03032031440.0010.90907.189541.588298 Pile Jacket Bareeach03032031440.0010.909007.189541.588388 Trosterssed Conc Fender/Dolphin Systemfeet03072071440.0010.909007.189541.588389 Timber Fender/Dolphin Systemfeet03072071440.0010.909007.189550.478393 Other Material Bulkhead/Seawallfeet0002210.000.000.018394 RC Conc Abutment										
515 Steel Protective Coatingsq feet0002190.000.000.0012.71520 Conc Re Prot Syssq feet0002320.000.000.000.16521 Conc Prot Coatingsq feet0002190.000.000.000.168097 PS/RC Hybrid Slabsq feet0001010.000.000.000.168098 Conc Deck on PC Panesq feet0001010.000.000.000.168099 Sonovoidsq feet0001010.000.000.000.168199 Ducteach0001410.000.000.001.868207 Hollow Core Pileeach03032032030.00686.3227.9427.948290 Channeleach03032031440.0010.909007.189037.168386 Steel Fender/Dolphin Systemfeet03032031440.0010.909007.189541.588389 Timber Fender/Dolphin Systemfeet03072071440.0010.909007.18954.748393 Other Material Bulkhead/Seawallfeet03072071440.0010.909007.189550.478393 Other Abutment Slope Protectionsq feet002212210.000.000.018395 Timber Abutment Slope Protecti										
520 Conc Re Prot Syssq feet0002320.000.000.000.16521 Conc Prot Coatingsq feet0002190.000.000.0012.718097 PS/RC Hybrid Slabsq feet0001010.000.000.000.168098 Conc Deck on PC Panesq feet0001010.000.000.000.168099 Sonovoidsq feet0001010.000.000.000.168199 Ducteach03032032030.00686.3227.9427.948207 Hollow Core Pileeach03032031440.0010.9017.399037.168368 Steel Fender/Dolphin Systemfeet03032031440.0010.909007.189541.588388 Timber Fender/Dolphin Systemfeet03072071440.0010.909007.189550.478393 Other Material Bulkhead/Seawallfeet0002210.000.000.011.558395 Timber Abutment Slope Protectionsq feet0002210.000.000.011.588396 Other Abutment Slope Protectionsq feet0002210.000.000.018358395 Timber Abutment Slope Protectionsq feet0002210.000.000.018368	-	•								
521 Conc Prot Coatingsq feet0002190.000.000.0012.718097 PS/RC Hybrid Slabsq feet0001010.000.000.000.168098 Conc Deck on PC Panesq feet0001010.000.000.000.168099 Sonovoidsq feet0001010.000.000.000.168199 Ducteach0001410.000.000.000.168207 Hollow Core Pileeach03032032030.00686.3227.948290 Channeleach03032031440.0010.9017.399037.168386 Steel Fender/Dolphin Systemfeet03032031440.0010.9017.399037.168388 RC Conc Fender Dolphin Systemfeet03032031440.0010.909007.189541.588388 Stimber Fender/Dolphin Systemfeet03072071440.0010.909007.189550.478393 Other Material Bulkhead/Seawallfeet002212210.000.000.011.588395 Timber Abutment Slope Protectionsq feet002212210.000.000.011.588395 Other Abutment Slope Protectionsq feet0002212210.000.000.018397 Metal Draina	5	•								
8097 PS/RC Hybrid Slabsq feet0001010.000.000.000.168098 Conc Deck on PC Panesq feet0001010.000.000.000.168099 Sonovoidsq feet0001010.000.000.000.168199 Ducteach0001410.000.000.000.168207 Hollow Core Pileeach03032030.00686.3227.9427.948290 Channeleach0003220.000.000.00979.888298 Pile Jacket Bareeach03032031440.0010.90907.168386 Steel Fender/Dolphin Systemfeet03032031440.0010.909007.188388 RC Conc Fender Dolphin Systemfeet03032031440.0010.909007.188389 Timber Fender/Dolphin Systemfeet03072071440.0010.909007.188393 Other Material Bulkhead/Seawallfeet0002240.000.000.018395 Timber Abutment Slope Protectionsq feet002212210.000.000.018395 Cother Abutment Slope Protectionsq feet0002210.000.000.018395 Timber Abutment Slope Protectionsq feet0002210.000	,	•								
8098 Conc Deck on PC Panesq feet0001010.000.000.000.168099 Sonovoidsq feet0001010.000.000.000.168199 Ducteach0001410.000.000.001.868207 Hollow Core Pileeach03032032030.00686.3227.9427.948290 Channeleach0003220.000.000.00979.888298 Pile Jacket Bareeach03032031440.0010.9017.399037.168386 Steel Fender/Dolphin Systemfeet03032031440.0010.909007.189541.588388 RC Conc Fender/Dolphin Systemfeet03032031440.0010.909007.189541.588389 Timber Fender/Dolphin Systemfeet03072071440.0010.909007.189551.588393 Other Material Bulkhead/Seawallfeet03072071440.0010.909007.189550.478395 Timber Abutment Slope Protectionsq feet002212210.000.000.010.018395 Timber Abutment Slope Protectionsq feet0002240.000.000.020.028395 Timber Abutment Slope Protectionsq feet0002240.000.000.01			-							
8099 Sonovoidsq feet0001010.000.000.000.168199 Ducteach0001410.000.000.001.868207 Hollow Core Pileeach03032032030.00686.3227.9427.948290 Channeleach0003220.000.000.00979.888298 Pile Jacket Bareeach03032031440.0010.9017.399037.168386 Steel Fender/Dolphin Systemfeet03032031440.0010.909007.189541.588388 RC Conc Fender/Dolphin Systemfeet03032031440.0010.909007.189541.588388 S3 Timber Fender/Dolphin Systemfeet03072071440.0010.909007.189541.588393 Other Fender/Dolphin Systemfeet03072071440.0010.909007.18955.478393 Other Material Bulkhead/Seawallfeet002212210.000.000.020.028395 Timber Abutment Slope Protsq feet0002240.000.000.000.018396 Other Abutment Slope Protectionsq feet0002210.000.000.000.018397 Metal Drainage Systemeach0002230.000.000.001.88<										
8199 Ducteach001410.000.000.001.868207 Hollow Core Pileeach03032032030.00686.3227.9427.948290 Channeleach0003220.000.000.00979.888298 Pile Jacket Bareeach03032031440.0010.9017.399037.168386 Steel Fender/Dolphin Systemfeet03032031440.0010.909007.189541.588388 RC Conc Fender/Dolphin Systemfeet03032031440.0010.909007.189541.588389 Timber Fender/Dolphin Systemfeet03072071440.0010.909007.189550.478393 Other Fender/Dolphin Systemfeet03072071440.0010.909007.189550.478393 Other Material Bulkhead/Seawallfeet002030.000.000.000.158395 Timber Abutment Slope Protectionsq feet002240.000.000.020.028395 Timber Abutment Slope Protectionsq feet002240.000.000.011.888398 Other Material Drainage Systemeach0002230.000.000.001.888398 Other Material Drainage Systemeach0002230.000.000.001.8883										
8207 Hollow Core Pileeach03032032032030.00686.3227.9427.948290 Channeleach0003220.000.000.00979.888298 Pile Jacket Bareeach03032031440.0010.9017.399037.168386 Steel Fender/Dolphin Systemfeet03032031440.000.000.001.138387 Prestressed Conc Fender/Dolphin Systemfeet03032031440.0010.909007.189541.588388 RC Conc Fender/Dolphin Systemfeet03072071440.0010.909007.189541.588389 Timber Fender/Dolphin Systemfeet03072071440.0010.909007.189550.478393 Other Material Bulkhead/Seawallfeet03072071440.0010.909007.189550.478395 Timber Abutment Slope Protectionsq feet002230.000.000.020.028395 Other Abutment Slope Protectionsq feet002240.000.000.010.018396 Other Abutment Slope Protectionsq feet002240.000.000.000.018397 Metal Drainage Systemeach0002230.000.000.001.888398 Other Material Drainage Systemeach0001230.00 </td <td></td> <td>•</td> <td></td> <td></td> <td></td> <td></td> <td></td> <td></td> <td></td> <td></td>		•								
8290 Channeleach003220.000.000.00979.888298 Pile Jacket Bareeach03032031440.0010.9017.399037.168386 Steel Fender/Dolphin Systemfeet0001440.000.000.001.138387 Prestressed Conc Fender/Dolphinfeet03032031440.0010.909007.189541.588388 RC Conc Fender Dolphin Systemfeet03032031440.0010.909007.189541.588389 Timber Fender/Dolphin Systemfeet03072071440.0010.909007.189550.478393 Other Fender/Dolphin Systemfeet03072071440.0010.909007.189550.478393 Other Material Bulkhead/Seawallfeet002030.000.000.000.158394 RC Conc Abutment Slope Protsq feet002212210.000.000.020.028395 Timber Abutment Slope Protectionsq feet0002240.000.000.010.018396 Other Abutment Slope Protectionsq feet0002210.000.000.011.888398 Other Material Drainage Systemeach0002230.000.000.001.888398 Other Material Drainage Systemeach0001230.00										
8298 Pile Jacket Bareeach03032031440.0010.9017.399037.168386 Steel Fender/Dolphin Systemfeet0001440.000.000.001.138387 Prestressed Conc Fender/Dolphinfeet03032031440.0010.909007.189541.588388 RC Conc Fender Dolphin Systemfeet03032031440.0010.909007.189541.588389 Timber Fender/Dolphin Systemfeet0002040.000.000.000.618390 Other Fender/Dolphin Systemfeet03072071440.0010.909007.189550.478393 Other Material Bulkhead/Seawallfeet002030.000.000.000.158394 RC Conc Abutment Slope Protsq feet002212210.000.000.020.028395 Timber Abutment Slope Protectionsq feet0002240.000.000.010.018396 Other Abutment Slope Protectionsq feet0002210.000.000.000.018397 Metal Drainage Systemeach0002230.000.000.001.888398 Other Material Drainage Systemeach0001230.000.000.003.69										
8386 Steel Fender/Dolphin Systemfeet001440.000.000.001.138387 Prestressed Conc Fender/Dolphinfeet03032031440.0010.909007.189541.588388 RC Conc Fender Dolphin Systemfeet03032031440.0010.909007.189541.588389 Timber Fender/Dolphin Systemfeet0002040.000.000.000.618390 Other Fender/Dolphin Systemfeet03072071440.0010.909007.189550.478393 Other Material Bulkhead/Seawallfeet0002030.000.000.000.158394 RC Conc Abutment Slope Protsq feet002212210.000.000.020.028395 Timber Abutment Slope Protectionsq feet0002240.000.000.010.018397 Metal Drainage Systemeach0002230.000.000.001.888398 Other Material Drainage Systemeach0001230.000.003.69										
8387 Prestressed Conc Fender/Dolpinfeet03032031440.0010.909007.189541.588388 RC Conc Fender Dolphin Systemfeet03032031440.0010.909007.189541.588389 Timber Fender/Dolphin Systemfeet0002040.000.000.000.618390 Other Fender/Dolphin Systemfeet03072071440.0010.909007.189550.478393 Other Material Bulkhead/Seawallfeet0002030.000.000.000.158394 RC Conc Abutment Slope Protsq feet002212210.000.000.020.028395 Timber Abutment Slope Protectionsq feet0002040.000.000.010.018396 Other Abutment Slope Protectionsq feet0002230.000.000.011.888398 Other Material Drainage Systemeach0001230.000.003.69										
8389 Timber Fender/Dolphin Systemfeet0002040.000.000.000.618390 Other Fender/Dolphin Systemfeet03072071440.0010.909007.189550.478393 Other Material Bulkhead/Seawallfeet0002030.000.000.000.158394 RC Conc Abutment Slope Protsq feet002212210.000.000.020.028395 Timber Abutment Slope Protectionsq feet0002040.000.000.000.018396 Other Abutment Slope Protectionsq feet0002210.000.000.000.018397 Metal Drainage Systemeach0001230.000.000.003.69										
8390 Other Fender/Dolphin Systemfeet03072071440.0010.909007.189550.478393 Other Material Bulkhead/Seawallfeet0002030.000.000.000.158394 RC Conc Abutment Slope Protsq feet002212210.000.000.020.028395 Timber Abutment Slope Protectionsq feet0002040.000.000.000.018396 Other Abutment Slope Protectionsq feet0002210.000.000.000.018397 Metal Drainage Systemeach0002230.000.000.001.888398 Other Material Drainage Systemeach001230.000.003.69										
8393 Other Material Bulkhead/Seawallfeet0002030.000.000.000.158394 RC Conc Abutment Slope Protsq feet002212210.000.000.020.028395 Timber Abutment Slope Protectionsq feet0002040.000.000.000.018396 Other Abutment Slope Protectionsq feet0002210.000.000.000.018397 Metal Drainage Systemeach0002230.000.000.001.888398 Other Material Drainage Systemeach0001230.000.003.69	8389 Timber Fender/Dolphin System	feet	0	0	0	204	0.00	0.00	0.00	0.61
8394 RC Conc Abutment Slope Protsq feet002212210.000.000.020.028395 Timber Abutment Slope Protectionsq feet0002040.000.000.000.018396 Other Abutment Slope Protectionsq feet0002210.000.000.000.018397 Metal Drainage Systemeach0002230.000.000.001.888398 Other Material Drainage Systemeach0001230.000.003.69	8390 Other Fender/Dolphin System	feet	0	307	207	144	0.00	10.90	9007.18	9550.47
8395 Timber Abutment Slope Protectionsq feet002040.000.000.000.018396 Other Abutment Slope Protectionsq feet0002210.000.000.018397 Metal Drainage Systemeach0002230.000.000.001.888398 Other Material Drainage Systemeach0001230.000.003.69	8393 Other Material Bulkhead/Seawall	feet	0	0	0	203	0.00	0.00	0.00	0.15
8396 Other Abutment Slope Protection sq feet 0 0 221 0.00 0.00 0.01 8397 Metal Drainage System each 0 0 0 223 0.00 0.00 0.00 1.88 8398 Other Material Drainage System each 0 0 0 123 0.00 0.00 3.69	8394 RC Conc Abutment Slope Prot	sq feet	0	0	221	221	0.00	0.00	0.02	0.02
8397 Metal Drainage System each 0 0 223 0.00 0.00 1.88 8398 Other Material Drainage System each 0 0 123 0.00 0.00 3.69	8395 Timber Abutment Slope Protection	sq feet	0	0	0	204	0.00	0.00	0.00	0.01
8398 Other Material Drainage System each 0 0 123 0.00 0.00 3.69	8396 Other Abutment Slope Protection	sq feet	0	0		221	0.00		0.00	0.01
		each	0	0	0	223	0.00	0.00	0.00	1.88
8474 Wingwall/Retaining Wall Metal Uncoated feet 0 0 0 144 0.00 0.00 0.00 0.23										
	8474 Wingwall/Retaining Wall Metal Uncoated	feet	0	0	0	144	0.00	0.00	0.00	0.23

Table 7.1. Results for elements in the Moderate environment (cont'd)

Element		Optimal a	ction by	conditio	n state		Benefit in \$	b per unit	
ID Name	Units	1	2	3	4	1	2	3	4
8475 R/Conc Walls	feet	0	0	203	203	0.00	0.00	1.04	1.04
8476 Wingwall/Retaining Wall Timber	feet	0	0	0	204	0.00	0.00	0.00	0.49
8477 Wingwall/Retaining Wall Other Material	feet	0	0	207	207	0.00	0.00	120.71	120.71
8478 Mechanically Stabilized Earth Wall	feet	0	0	0	206	0.00	0.00	0.00	362.68
8480 Mast arm foundation	each	0	0	0	144	0.00	0.00	0.00	1.17
8481 Vertical mast arm member - metal	each	0	0	0	202	0.00	0.00	0.00	0.32
8483 Vertical mast arm member - Concrete	each	0	303	203	203	0.00	10.90	17.39	17.39
8484 Horizontal mast arm member - metal	each	0	0	0	202	0.00	0.00	0.00	0.32
8487 Overlane Sign Struct Horiz Member Metal	feet	0	0	0	202	0.00	0.00	0.00	0.32
8488 Overlane Sign Struct Vert Member Metal	feet	0	0	0	202	0.00	0.00	0.00	0.32
8489 Overlane Sign Structure Foundation	each	0	0	0	151	0.00	0.00	0.00	1.17
8491 RC Overlane Sign Vertical	feet	0	303	203	203	0.00	10.90	17.39	17.39
8496 High Mast Light Poles Metal Coated	each	0	0	0	202	0.00	0.00	0.00	18.17
8499 High Mast Light Pole Foundations	each	0	0	203	203	0.00	0.00	3.74	3.74
8516 Painted Steel	sq feet	0	0	319	219	0.00	0.00	12.71	12.71
8517 Weathering Steel	sq feet	0	0	0	219	0.00	0.00	0.00	12.71
8518 Galvanized Steel	sq feet	0	0	0	219	0.00	0.00	0.00	12.71
8519 Other Steel Coating	sq feet	0	0	0	219	0.00	0.00	0.00	12.71
8540 Open Gearing	each	0	0	231	231	0.00	0.00	460.41	29578.94
8541 Speed Reducers	each	0	0	231	231	0.00	0.00	472.37	39003.55
8542 Shafts	each	0	0	231	231	0.00	0.00	93.92	3442.24
8543 Shaft Bearings and Shaft Couplings	each	0	0	0	231	0.00	0.00	0.00	83.34
8544 Brakes	each	0	0	0	131	0.00	0.00	0.00	6.02
8545 Emergency Drive and Back Up Power System	each	0	0	231	231	0.00	0.00	37.24	4410.57
8546 Span Drive Motors	each	0	0	231	231	0.00	0.00	37.58	6458.29
8547 Hydraulic Power Units	each	0	0	231	231	0.00	0.00	2347.31	62136.29
8548 Hydraulic Piping System	each	0	0	231	231	0.00	0.00	6.74	6.74
8549 Hydraulic Cylinders/Motors/Rotary Actuators	each	0	0	231	231	0.00	0.00	146.72	10313.02
8550 Hopkins Frame	each	0	0	0	202	0.00	0.00	0.00	8129.91
8560 Span Locks/Toe Locks/Heel Stops/Tail Locks	each	0	0	0	131	0.00	0.00	0.00	17.56
8561 Live Load Shoes/Strike Plates/Buffer Cylinders	each	0	0	231	231	0.00	0.00	11.25	11.25
8562 Counterweight Support	each	0	0	0	202	0.00	0.00	0.00	7.69
8563 Access Ladder & Platforms	each	0	0	0	231	0.00	0.00	0.00	6.74
8564 Counterweight	each	0	0	0	203	0.00	0.00	0.00	10.44
8565 Trunnion/Straight and Curved Track	each	0	0	0	231	0.00	0.00	0.00	13270.98
8570 Transformers & Thyristors	each	0	0	231	231	0.00	0.00	1.76	1.76
8571 Submarine Cable	each	0	0	231	231	0.00	0.00	12.60	12.60
8572 Conduit & Junction Boxes	each	0	0	0	131	0.00	0.00	0.00	2.52
8573 Programmable Logic Controllers	each	0	0	231	231	0.00	0.00	76.30	76.30
8574 Control Console	each	0	0	231	231	0.00	0.00	73.45	73.45
8580 Navigational Light System	each	0	0	0	131	0.00	0.00	0.00	4.68
8581 Operator Facilities	each	0	0	331	231	0.00	0.00	49.55	49.55
8582 Lift Bridge Specific Equipment	each	0	0	331	231	0.00	0.00	159.23	159.23
8583 Swing Bridge Specific Equipment	each	0	0	331	231	0.00	0.00	159.23	159.23
8590 Resistance Barriers	each	0	0	331	231	0.00	0.00	3.96	3.96
8591 Warning Gates	each	0	0	331	231	0.00	0.00	21.11	21.11
8592 Traffic Signal	each	0	331	331	231	0.00	212.51	11.69	11.69

			Action Catego	ory	
			100-Replace	200-Major	300-Minor
		Object		repair	repair
Materials	1	Deck	101	201	301
	2	Steel/metal		202	302
	3	Concrete		203	303
	4	Timber		204	304
	5	Masonry		205	305
	6	MSE		206	306
	7	Other material		207	307
	9	Wearingsurface	109	209	309
Hi-Maint	10	Other element			
	11	Joint	111	211	311
	12	Joint seal	112		
	13	Bearing (incl p/h)	113	213	313
	14	Railing	114		
	19	Coatings	119	219	319
Drainage	21	Slope prot	121	221	
	22	Channel		222	322
	23	Drain sys	123	223	323
Machinery	31	Machinery (1)	131	231	331
	32	Cath prot	132	232	332
Major	41	Beam	141		
	42	Truss/arch/box	142		
	43	Cable	143	243	
	44	Substr elem (exc cap)	144 (2)		
	45	Culvert	145		
	46	Apprslab	146	246 (3)	
	47	Settlement/scour		247 (4)	
	48	Distortion		248 (5)	
Appurtenances	51	Pole/sign	151		

Table 7.2. Action categories and subcategories

Footnotes

- 1. Incl. elec, hydraulic, and mech elements
- 2. Incl. fenders, dolphins, and pile jackets
- 3. Mudjacking
- 4. Mitigate settlement or scour
- 5. Heat straightening and repair of distortion

White cells represent valid sub-categories; numbers in parentheses refer to footnotes

8. PLAT enhancements

To support decision making in the central office and districts, FDOT uses a spreadsheet model developed in earlier research, known as the Project Level Analysis Tool (PLAT). This model is based on many of the same analysis inputs as Pontis, and uses Pontis bridge inspection data, but is adapted to the management requirements of FDOT. PLAT includes a number of modeling refinements to enable a more realistic project level scope and cost estimate than is possible in Pontis. It is desired to carry over these capabilities to the new version of PLAT. However, the algorithms for these refinements had to be modified in order to operate correctly with the new data. Among the affected refinements are deterioration adjustments, scoping rules, and quantity prediction rules. Much of the new functionality involves interactions among elements.

FDOT envisions that the districts will continue to use the existing PLAT with Pontis data until the full transition to the new inspection manual. At that point FDOT will use BMS release 5.2.2 to collect and store inspection data, and the revised PLAT models will then be deployed to work with that new database. Release 5.2.3 of BMS might not be implemented until some period of time after that, which may be 2017 or later. As a result, the revised PLAT models should be designed to work with release 5.2.2.

8.1. Deterioration refinements

Certain bridge elements, namely expansion joint seals and drainage systems, exist primarily to slow the deterioration of other elements. The secondary effect of one element on another cannot be modeled effectively in the Pontis network optimization, but is significant and should be addressed at the project level. AASHTOWare Bridge Management adds a feature, known as the protection factor, which is meant to modify the deterioration model to represent the interaction among elements. This is especially important because coating systems, deck wearing surfaces, and cathodic protection are now separate elements which have a significant impact on the deterioration of their substrates. The protection factor increases the median years to transition, thus slowing deterioration of a substrate element (such as a steel girder), if the protecting element (such as paint system) is partially or fully functional.

When forecasting deterioration for a specific element on a specific bridge, the transition time is computed as follows:

$$T'_j = f \times T^o_j \tag{8-1}$$

Where T_j^o = the transition time for state *j* for the given element if protective systems are absent and the element is in a Moderate environment

 T'_{i} = the modified transition time

f

= the protection factor, considering all characteristics of the bridge and element

The protection factor for a given element on a given bridge takes into account the various influences which can modify the transition time. It is calculated by multiplying together all the contributing factors as follows:

$$f = f^E \prod_e f_e^M \tag{8-2}$$

Where f^E = the Environment factor, reflecting climate and operating conditions of the location f_e^M = Modifier factors, the effects of each of the associated protective system elements e

The modifier factor for each protecting element depends on its condition, as follows:

$$f_e^M = pp_e^+ - \left(1 - \left(y_1 + \frac{2}{3}y_2 + \frac{1}{3}y_3\right)\right)(pp_e^+ - pp_e^-)$$
(8-3)

Where y_k = the forecast fraction of the protecting element in state k pp_e^+ = the protection parameter for protecting element e for condition state 1 pp_e^- = the protection parameter for protecting element e for condition state 4

So if a deck in a Moderate environment is protected by a wearing surface with f=1.2, and a cathodic protection system with f=2.0, then the total protection factor is $1.2 \times 2.0 = 2.4$. If such element had not been protected by other elements (for example, a bare slab), its protection factor f=1.0. After modifying the transition time in this way, Weibull and Markov deterioration occur in the same manner as currently exists in PLAT, but using the new transition time to compute the transition probabilities. As a result, the rate of deterioration of a substrate element can vary over the life of a bridge as the protecting element deteriorates.

The revised PLAT model uses the same protection factors as are provided in BMS release 5.2.2, as determined by the AASHTO Technical Review Team. For joints and drainage systems, the previous PLAT model changes the environment of an element if its protector element is deteriorated, but the new model eliminates this feature and uses the protection factor system instead. PLAT users can edit the protection factors. These refinements to the deterioration model are applied during the period before a work candidate is programmed, and again for a period of 10 years after the candidate.

8.2. Scoping rules

To generate a reasonable project scope for the Auto MRR&I candidate, the PLAT operates in a manner similar to the Pontis program simulation, in that it uses the network-optimal action for each condition state of each element where possible. However, the PLAT also imposes several refinements that modify the project to make it more realistic. The effect of the refinements is that the candidate is more practical, but might not be strictly optimal in a pure economic sense. The engineer can modify candidates, by creating Custom candidates, as a part of the gaming process. Regardless of whether a candidate is economically optimal, the model provides valid feedback in the form of predicted conditions, life cycle costs, and other performance measures.

The following steps are executed as a part of generating an Auto MRR&I candidate for a given bridge and implementation year:

- Scale feasibility The potential quantities of feasible actions are investigated to ensure that the
 implied quantity of work is in a practical range. This eliminates actions too small to be
 performed economically, and actions so large that a higher-type action (such as replacement)
 would normally be more appropriate.
- Total recoating or deck resurfacing— A special variation on the scale feasibility model is evaluated to determine whether all coated elements on the bridge should have their paint

system replaced, rather than spot painting or over-coating. A similar model is provided for wearing surface replacement.

- Action selection and quantity prediction From among the actions that are still feasible after the scale feasibility model, the one with lowest life cycle cost for each condition state is selected. This may or may not be the original Pontis optimal action. Certain actions may be expanded to encompass more condition states (usually states 2 and/or 3), as a way of forestalling the need to revisit the bridge any time soon.
- Deck replacement If the deck is replaced, all barriers, joints and drainage systems on the bridge are also replaced.

These refinements are somewhat similar to what is done in Pontis 4.0 with its scoping rules, and BMS has similar functionality that will be provided eventually (in release 5.2.3) through its bridge-level actions. However, the emphasis is quite different. The objective is not to scope projects automatically, but rather to give the engineer a more realistic starting point for his or her own investigation.

8.2.1 Scale feasibility

Scale feasibility determines whether the amount of a particular type of need on a bridge is sufficient to affect the choice of action. This decision is not strictly limited to individual elements, because each bridge could have several elements with the same type of need: for example, concrete girders, floor beams, and stringers may all need minor repairs of spalls. In each condition state, the scale feasibility model is applied to the action with the lowest long-term cost.

For each action subcategory, all the elements on the bridge that can use it are grouped together. This is done by computing a weighted average percent in the states where the action is optimal. Weighting is according to the estimated cost if the action were applied to the entire element. The action is marked infeasible if the combined percentage is below a minimum threshold. It would be better to wait until the quantity becomes larger, to make the work more economical.

Thresholds are set on the Action Subcategories worksheet. It is recommended that these thresholds be set loosely. Their purpose is to improve the convenience of the tool by eliminating scope items that are obviously impractical, not to make scoping decisions on behalf of the engineer.

8.2.2 Coating or wearing surface replacement

A special scale feasibility model is provided to determine whether the bridge should be scoped as total paint system or wearing surface replacement. This affects what scope items are created for the Auto MR&R Candidate. The engineer is still free to create Custom candidates that are scoped differently.

The previous version of the PLAT needed to look at each painted steel element to evaluate whether painting would make sense, and then to decide whether the quantity of painting would be high enough to justify repainting. Under the new element definitions, the process is more like the regular scale feasibility model, except that the entire coating element is replaced regardless of condition state as long as the minimum threshold is met.

8.2.3 Deck replacement

Deck replacement in Pontis is a unitary action; that is, it is always applied to the entire condition unit. In BMS there are no unitary actions, but it is still necessary to consider total deck replacement. This makes the consideration of deck replacement similar to the situation with total recoating. If the deck element exceeds a threshold in the scale feasibility model in condition states where deck replacement is optimal, then the entire deck is replaced even if some of it is still in better condition states.

Whenever the Auto MRR&I Candidate includes a deck replacement scope item, special handling in the model ensures that any additional deck elements, wearing surfaces, joints, barriers, and drainage systems on the bridge are also replaced. The engineer is still free to create Custom Candidates that are scoped differently.

8.3 Quantity prediction and applicability

After feasibility issues are settled, typically the actual quantity of work done in a bridge project is more than the quantity of deterioration that motivated the work. The primary reasons for this are:

- Certain types of work have significant economies of scale if performed on the entirety of an element rather than just a part of it. Deck replacement and paint system replacement are good examples.
- Often maintenance crews in the field discover additional problems not noticed in the inspection. This is especially true with hidden distresses such as concrete delamination.
- It is usually cost-effective, when visiting a structure to address a relatively poor condition state, to take advantage of the opportunity to address other deteriorated states on the same element, if this can be done with the same equipment and crew skills.

The project level model allows each action to apply to more condition states than those for which it is considered feasible, as long as the action is effective and not unreasonably expensive in addressing the deficiencies of the other condition states to which it is applied.

The new version of PLAT takes advantage of the restructuring of element condition states in the new inspection manual, to simplify the applicability rules. Element replacement is considered applicable to condition states 3 and 4 of every element. Major repair is applicable to states 2, 3, and 4. Minor repair is applicable to states 2 and 3. In addition, if an action is defined as feasible for a given condition state, it is also considered applicable.

The application of each action to each condition state may have a different unit cost and effectiveness vector than the same action applied to other states. This is consistent with the revised cost model from Task 6. The means of deciding what unit costs and effectiveness vectors to use is determined in the preservation output model.

When an action does not address all deteriorated condition states of an element, it is possible that there could be more than one action on different parts of the same element. This would occur most often when a part of an element is replaced. The final scope of work of a model-generated project on a given element is determined from the following algorithm:

For each condition state of the element (starting with the worst)

Find the feasible action with lowest long-term cost

Apply the action to all the states to which it is applicable

- Calculate the action quantity as the sum of quantities in the applicable states
- Then skip to the next condition state that has not already been addressed

8.4. Other PLAT changes

All data in BMS are stored in US Customary units, rather than the metric units used in Pontis. The older version of PLAT contained code to convert to US Customary, but this is no longer necessary. On the Model Parameters screen, all the decision rules are expressed in US Customary units. All unit costs are converted also.

Task 6 found that the inflation factor from 2009 to 2015 happens to be 1.0, so no inflation adjustment was necessary in the PLAT update.

PLAT in its previous form relied on the primary key fields of several of the tables in the Pontis database to identify bridges and elements. This is not permissible in the revised PLAT because the database has changed the way primary key fields are populated and stored. The struct_num and elemkey fields, in particular, no longer agree with the primary keys of their respective tables. This means that most of the database queries in PLAT had to be revised so they would work correctly with the BMS database.

FDOT has made the decision to move its enterprise systems to Microsoft SQL Server rather than Oracle. Therefore the database queries in PLAT have all been tested for correct operation using the Microsoft syntax for SQL.

FDOT currently deploys Microsoft Office 365 to all users. This is the most up-to-date version of the software. PLAT was developed initially for Office 97. PLAT is still operable on all versions of Microsoft Office since Office 2007. The new PLAT version was specifically created to fit the AASHTOWare database modifications made in BMS release 5.2.2, and will not work with earlier versions of BMS.

In most places where element data are used in PLAT, only the most recent inspection is accessed. The one exception is the inspection history graph on the main dashboard. The revised PLAT accesses only the pon_elem_insp table for this information, so there is no discontinuity between the old and new element definitions in the graph.

The older version of the FDOT BMS database contained a considerable number of occurrences of element inspection records having environments 0 and 1. These are treated as environment 2 in the new software.

All structures assigned to district 9, and all structures lacking element inspection records, are ignored in the revised models. It is possible to view these bridges by typing their bridge_id specifically on the Dashboard, but they are never listed on the Screening worksheet.

Element defects, if present in the database, are shown only in the element comments on the main dashboard, rather than having separate rows for them in the elements pane. The smart flags row of the bridge pane has been removed. Protective elements that are assigned by the inspector to specific substrate elements are listed immediately below those substrate elements on the Dashboard.

The storage of operating and inventory ratings has been changed in the BMS database, following recent FHWA guidance, so that in some cases the database contains rating factors rather than weights. If ortype or irtype are greater than or equal to 6, then the corresponding orload and irload are rating factors and not tons. In that case, it is necessary to multiply by 36 to get US tons.

PLAT previously devoted a considerable amount of code and worksheet space to the fact that CoRe elements have a variable number of condition states from 3 to 5. The revised model was simplified in many places since all elements have 4 condition states.

8.5 Delivery of revised software and manuals

New releases of the PLAT and NAT software and Users Manuals, and a refreshed version of the PLAT Results Database, have been delivered to FDOT. This Final Report describes only the changes made to PLAT in the current study. Consult the Users Manuals for a complete description of the models' functionality.

9. Recommendations for further research

The present study has been viewed as a transitional effort to enable the Department to maintain the full decision support functionality of its bridge management system and the Project Level Analysis Tool during the migration from the AASHTO CoRe Element Manual and Pontis to the new 2013 AASHTO Element Inspection Manual and AASHTOWare Bridge Management. Through some resourceful use of some old and new resources, the study has been able to create a migration path for the FDOT health index, deterioration model, preservation cost and effectiveness models, and life cycle cost analysis so all the tools will work correctly with the new data and systems.

Under current plans, the Department will begin gathering element inspection data under its new Field Guide (revised February 2016) in October of 2016. This will mark the point when the inspection process starts to use AASHTOWare Bridge Management release 5.2.2, and decision support functionality transitions to the new version of the Project Level Analysis Tool. The Pontis software is expected to be retired at that point. In this time frame, several opportunities and requirements will emerge:

- Improved understanding of bridge element systems. The new AASHTO manual, and especially the inspection of protective systems, will usher in a new area of potential research on the interaction of related elements on a bridge. Of particular interest are:
 - Decks with wearing surfaces and joints;
 - Steel elements with coating systems;
 - Concrete elements with coatings and cathodic protection;
 - Joint seals and drainage systems with superstructure and substructure elements; Life cycles of sign structure and light pole assets;
 - Moveable bridge systems.
- An ability, for the first time, to start to separate the various deterioration processes, such as corrosion and cracking, by mining the new defect elements as well as the detailed notes that inspectors have been keeping over the years in Pontis.
- The uniformity of element and condition state definitions in the new manual will simplify some areas of data analysis, particularly element interactions, which may have been prohibitively complex to analyze in the past. Communication and implementation potential for such research will be improved.
- New steps have been taken in risk analysis, such as NCHRP Project 20-07(378), due to be completed in summer of 2016, that may be implementable in Florida.
- Finalization of new federal regulations for performance measures and Transportation Asset Management Plans. This is expected to occur between summer 2016 and summer 2017.
- Continued experience and feedback on the use of the Department's PLAT and NAT tools.

These developments will open opportunities for new bridge management research that has not been possible up to now. The following sections describe some of these possible initiatives.

9.1 Integrated network level life cycle cost and risk analysis for element systems

PLAT relies on the Pontis network optimization model in order to compute life cycle costs and determine, for each condition state of each element, the action that is most economical in the long-term. Developed more than 25 years ago, the Pontis model was conceived at a time when element-level

data was not well understood and when computer analytical power was in its infancy. This model is used even in the most recent version of PLAT because an alternative model is not yet available.

9.1.1 Need to fully retire the Pontis network optimization

Unfortunately, the Pontis model is becoming less relevant to PLAT. The work performed in the current study on deterioration, cost, and risk models cannot be incorporated into the Pontis optimization because they are incompatible with it. Failure probability and cost are an important part of the Pontis life cycle cost analysis, but BMS and PLAT no longer use this information. Pontis has never been able to consider the extent of distress, interactions among elements, nor fiscal constraints in the determination of actions in its network optimization.

The combined effect of all the recent innovations in PLAT and BMS increasingly calls into question the optimality of the Pontis model and the accuracy of the life cycle cost estimates. Future research described here can reset the analysis to incorporate all these innovations right into the optimization.

9.1.2 Desired capabilities of a new optimization

The opportunities and requirements listed above, as well as the newly-improved data collection process and the increased performance of spreadsheet models, introduces the possibility of an entirely new network optimization with substantially improved realism and relevance to bridge preservation decisions. The new model could:

- Take into account the interactions among related elements, especially protective systems and their substrates.
- Incorporate PLAT capabilities such as scale feasibility, output prediction, and Weibull onset of deterioration into the network optimization so they affect the choice of recommended action for each element.
- Adopt a multi-objective approach, optimizing the combination of life cycle cost, risk, safety, and mobility.
- Optimize at the bridge level rather than element level, so bridge characteristics can be taken into account.
- Develop action selection policies that are more compact, more relevant, easier to test and finetune, and easier to implement than the Pontis recommendations.
- Focus more effective attention on developing better criteria for whole-bridge actions such as repainting, wearing surface replacement, and bridge replacement.
- Produce network-level fiscally-constrained outcome forecasts and performance targets that fit federal and state performance management needs.
- Make the computations more easily visible for understanding and validation.

Having the new model in place would enable FDOT to fully retire the Pontis model, and may allow the Network Analysis Tool (NAT) to be re-engineered to be more useful and relevant to the Department's modern decision making processes. In particular, the tool would facilitate:

• Development of asset management strategies – including resource requirements, decision criteria, and performance expectations – for portions of the inventory that might come under asset management contracts.

- Support development of a stronger linkage between funding allocation and performance targets at the district level.
- Consider safety and mobility concerns related to both functionality and risk as a part of resource allocation strategies.
- Provide guidance on strategies to minimize life cycle cost and maximize performance, which may be valuable to county and city governments that do not have the capability to operate their own bridge management tools.
- Support a re-engineered and streamlined version of PLAT that is oriented toward implementation of the optimized strategies.

The Pontis network optimization model produces a long list of recommendations that are difficult to evaluate, and considers very few bridge characteristics. A new model would produce a much smaller list of subsystems, where each subsystem contains a group of related elements on a bridge. To illustrate, the models migrated from Pontis in the current study contain 4,809 estimates of life cycle cost by element, environment, condition state, and action. However, the actual development of these models in previous FDOT research only distinguished among 74 element types and 50 action subcategories, and it would be groups of these that make up the subsystems as the unit of analysis for the new model.

9.1.3 How the model would work

Each group of related elements in a subsystem would be combined into a single spreadsheet-based simulation model that projects conditions and performance year-by-year over a long timeframe, perhaps 200 years, incorporating repair, rehabilitation, and replacement cycles as needed. Deterioration would reflect the Weibull model for onset of deterioration, and the new protection factors for element interactions and environments. Scoping rules similar to those already included in PLAT would be applied.

Functional deficiencies and risk would also be modeled, based on the existing FDOT research, to generate estimates of agency risk and user costs. The risk of advanced deterioration is especially important to the optimization because it replaces the failure cost previously used in Pontis. Bridge-level indirect costs and work zone user costs could be added if developed in future research.

What would be most distinctive about the analysis is that it would generate its action selections using a sensitivity analysis of bridge size, traffic volume range, threshold levels for element condition (considering both severity and extent of distress), levels of service, fiscal constraints, and other relevant inputs. The research would determine which inputs are most significant and the level of granularity.

Inputs to the model would include a network-level summary of existing quantity by condition state, and distributions of other independent variables such as deck area and traffic volume, based on queries of subsets of bridges from BMS. Outputs would include selections of actions, and incremental life cycle costs and benefits as they vary with changes in the inputs. The outputs together would form a decision matrix that can then be applied to specific bridges in the PLAT, and fine-tuned by the engineer in the same way as is done now in PLAT. The subsystems within a typical bridge would be optimized separately; for example, concrete decks separately from steel super/sub-structures.

Also provided in the outputs would be network performance measures such as health index, percent good, percent poor, and percent structurally deficient, sensitive to fiscal constraints. The actual inventory would be subdivided according to the decision matrix, the needs on each segment analyzed

separately as though they were individual bridges, and then aggregated to the inventory level according to aggregate deck area, fiscal constraints, and equalization of marginal benefit/cost ratio.

The model would take advantage of Excel's highly optimized multi-core spreadsheet recalculation ability, rather than relying on linear programming or other traditional computational methods. This would provide more flexibility to take full advantage of the existing research, much of which is nonlinear in nature. It will also facilitate the ability to see any of the intermediate results at any time, and to set up scenarios to fit specific questions an analyst might want to investigate. Currently the optimization workload of PLAT and NAT has to operate on each district workstation, but the new models would centralize most of the computational work. This means a more powerful computer can be used for finetuning and adjusting the optimization, and less power is required for most PLAT users.

Since much of the difficult work in NAT related to resource allocation would be repositioned to occur before (rather than after) PLAT in the analytical process, the result might be a better fit to the way FDOT plans its work. In fact, it may become possible to implement the remaining functions of NAT within PLAT so a separate spreadsheet file is not necessary for producing the final priority lists.

9.2 Development of an improved NBI Translator

A problem noted in the new version of PLAT is that the widespread changes in condition state definitions in the new inspection manual have biased the calculation of NBI condition ratings, so they no longer closely match the NBI ratings produced by inspectors. For example, Figure 9-1 shows a bridge where the inspector-assigned substructure rating is 6, but the translator converted the element conditions to a rating of 9.

Some of the discrepancy could be due to biases within the migrator program, which might resolve themselves once FDOT begins gathering the new element data in the field. But in general the condition state definitions used in the new manual do tend to increase the likelihood of states 1 and 2, and reduce the likelihoods of states 3 and 4, especially for the elements having the biggest impact on NBI ratings for superstructures and substructures. This pattern is evident in the migration probability matrix developed in Task 4.

PLAT performs all of its deterioration modeling at the element level, so a translator is still necessary in order to show forecasts of condition in terms of NBI ratings. In order to meet the needs of upcoming federal requirements, there is also a need for the forecasting of the probability of Good and Poor overall condition ratings for each bridge, which can be aggregated over the inventory to evaluate asset management performance targets.

Recalibration of this model will need to rely on field-collected element data, preferably dual inspections where the inspector has determined the element conditions and the NBI rating. It may be necessary to take defects into account, although the reliability of these data is still unknown.

One approach that should be investigated is a probabilistic multinomial choice model such as the ordered probit method discussed in NCHRP Report 713. Such a model would simultaneously consider the separate effects of element composition of the bridge and the condition states. It could consider bridge characteristics such as age and functionality in different ways for different NBI rating levels, and would not require a linear continuous scale for approximation of the categorical NBI ratings.

To forecast NBI ratings, the multinomial choice model would produce a probability of each NBI value, from which the most likely value would be selected. The probabilities of Good, Poor, and Structurally Deficient should be forecast directly, rather than computing them from forecasts of NBI ratings. This would improve the statistical reliability of the forecasts of network-level outcomes.

As a future PLAT enhancement, the probabilities of Good and Poor should be incorporated into the PLAT dashboard in some way to give the engineer a feel for the likelihood that a bridge is to make the transition to the next level at a given time. This is especially important for big bridges, since the federal performance measure is weighted by deck area. An impending transition to the next level might increase the priority of corrective action.

D04 Palm Beach	Candidates									
Menu 930349 - + +	NBI Substr	2017	2018	2019	2020	2021	2022	2023	2024	2025
Menu 930349 → • •	Do nothing	9	9	9	8	8	8	8	8	8
0	Auto MRR&I	9	9	9	8	8	8	8	8	8
Steel: Movable-Bascule 1982/2007	Auto replace	9	9	9	9	9	9	9	9	9
SH- 00786 (mp 8.273) L 0106	Custom 4			-	-	-		-		
Urban Other Princ 21276 (+2.54%/yr)	Custom 5									
FM Number 42593215201 (20112012)	Custom 6		122	1422				-	120	
Suffic 77 Benefit 4 O	Forecasting		Timing							
Rating 77 Benefit 1.2	NBI Substr	-			•					
Health: 87 ND	Do nothing	if done i	in 2017				Agency I	ife cycle	costs Si	k
Appraisal:	Duplicate	Nev	w name I	Do nothin	ig 🚺		Dire	ct cost:	0	
Safety:		Dir. S adj	ust (%)	0.00			Indire	ct cost:	0	
100	Qlear	М	OT (%)	0.00		A	gency ris	sk cost:	467	Mova
80	Movable	Mobilizat	ion (%)	0.00		1	Long-ten	m cost:	1479	
60	MOTADIE	Design+	CEI (%)	0.00			Agend	y LCC:	1946	
40					_					
20 Health Index History	Forecast co	ondition	Jan 1, 2	017	New	E	fit B	emove	Scope o	f Do no
						_				
0 10/12 5/13 11/13 6/14 12/14 7/15	Element				Condition				Action	Qty
	28/4 - Steel D									
Health NBI Need B/C	29/4 - Steel D							-		
Railing 100	107/4 - Steel			and the second se						
Joints 93	109/4 - Pre O			eam (If.						
Deck 71 7 715 1.1	113/2 - Steel	CONTRACTOR OF	and the second	-						
Equip 85 23 1.1	152/4 - Steel		100000000000000000000000000000000000000	1	_		_			
Super 100 8 0 1.1	210/4 - Re Co				_	_	_			
Bearing 100	215/4 - Re Co		DISTRICT STORE					_		
Subs 95 6 32 2.5	220/4 - Re Co			Ftg (lf.)	_		_	_		
Culvert 65 N	226/4 - Pre C	onc Pile	(ea.)	-						
Channel 7	234/4 - Re Co	onc Pier (Cap (If.)							

Figure 9.1. Example of translator output compared with inspector ratings

9.3 Validation and enhancement of the migration probability matrix

Task 4 of the current study developed a migration probability matrix as a means of converting previous FDOT research on deterioration, action effectiveness, and costs into a form compatible with the new inspection manual. The migration probability matrix was based entirely on judgment, using expert knowledge of the old and new inspection manuals and the differences in definitions. There is a considerable degree of uncertainty in these estimates.

One way to validate the estimates may be feasible after approximately one year of field inspections is completed under the new manual. The following steps would be conducted:

- 1. For each bridge inspected under the new manual, the most recent previous CoRe element inspection is identified.
- 2. The CoRe element inspection is deteriorated for two years using the deterioration model developed in the earlier research (Sobanjo and Thompson, 2011).
- 3. The result of step 2 is multiplied by the migration probability matrix.
- 4. The results of step 3, aggregated over all bridges, are compared with the aggregated new inspections under the new manual.

Any discrepancies between the two data sets would indicate the amount of error in either the migration probability matrix or the deterioration model. However, since the deterioration model is validated from actual inspection data and the migration probability matrix is not, it would be presumed that the error is primarily in the migration probability matrix. The migration probability matrix could then be adjusted to compensate for the error, and then portions of Tasks 4 through 7 could be updated accordingly.

The result would be a more accurate set of interim models. This would not obviate the need for updating the deterioration model from BMS inspection data, but would ensure that the interim models are accurate for decision support during the 4+ years until the new models can be developed. This work could be performed concurrently with the development of the network optimization model and NBI translator.

9.4 Models of indirect cost and work zone user cost

A significant source of uncertainty in bridge management systems industry-wide is the estimation of indirect agency costs and user costs concerned with bridge work zones. These costs currently are not modeled in PLAT except as an overhead factor, because of a lack of industry research. Yet, they are very significant in decision making.

Work zone agency costs include maintenance of traffic, mobilization, demolition, and land acquisition. Together these often make up half or more of bridge project costs. These costs are site-specific and in current practice require some level of design work to estimate. However, there remains a need to improve the accuracy of the programmatic cost estimates in PLAT. The next major improvement in this accuracy would come from a better programmatic estimate of indirect costs, to be available before the design phase begins since it is instrumental in the prioritization and funding of such design work.

Work zone user costs have for many years been a significant factor in the decision to use night work and maintenance methods that are least disruptive to traffic. However, the Department lacks a formal means of estimating these costs and using them in scoping, timing, and prioritization decisions for bridge work. When one or more lanes are closed, or side friction is increased due to the presence of temporary barriers and construction equipment, there is a distinct effect on roadway capacity. The reduction in capacity causes vehicle queuing and detours. It increases travel times and accident risk.

The Office of Construction has conducted some research on roadway construction work zones but the scope of such studies was limited to roadway surface construction. Bridge construction for rehabilitation, repair or replacement constitutes a very different and unique situation, because of the significant detour typically involved, and particularly the challenge when there is a roadway underpass for the bridge. National efforts at work zone research have focused more on the roadway construction work zones and studies on bridge user costs have emphasized functional deficiencies due to the bridge attributes, but not on the costs during bridge construction. Incorporation of work zone models is also

now being nationally recognized as a near-term desired improvement to the AASHTOWare Bridge Management System.

The products of this research will include a work zone model, a data set of cost parameters needed for the Project Level Analysis Tool, and a report describing the methodology and updating procedures for future use by the Department. These would be immediately used by the headquarters Maintenance Office and by the District Structures and Facilities Engineers in the Department's maintenance planning processes, can be built into the new network optimization model described above, and will be of great interest to the entire national bridge management community beyond Florida.

9.5 Development of a deterioration model for element systems

In 2010 FDOT developed a deterioration model based on 14 years of CoRe Element data. Task 4 of the current study used a migration probability matrix, based on changes in element and condition state definitions, to convert the 2010 model into a form that is compatible with the 2015 Field Guide. Although the results are reasonable, the migration is based on judgment rather than statistical analysis. The new inspection process is more detailed than the old one, so a new statistical analysis of inspection data under the new Field Guide should yield much better models. In fact, much of the justification for the new inspection process has been to improve deterioration modeling.

Two inspection cycles are necessary, at a minimum, to develop Markovian deterioration models. As a result, an effort to produce these models is still fairly far in the future. Any analysis to estimate new transition times should also quantify element interactions by estimating protection factors based on protective element condition. Environment factors and action effectiveness models can also be estimated in the same process.

9.6 Development of Analytic Hierarchy Process (AHP) tool for bridge element weights

As briefly described in chapter 2 of this report, the Analytic Hierarchy Process (AHP) is a suitable method for computing bridge element weights. It is an accepted methodology for pairwise comparison of alternative situations and coming up with a set of relative weights. A survey tool will be developed and distributed among FDOT bridge engineers and managers. The objective of this survey is to ascertain from expert opinions, how bridge elements are relatively important in terms of each bridge element influencing the overall bridge condition. For instance, consider the sample case of a bridge expert trying to estimate the overall bridge condition index by aggregating the inspected condition data of several elements including, say, girder elements and column elements. Which of these two elements would the expert consider to be more important, i.e., give a higher weight, in the combination of the element condition indexes. The expert will be presented with a set of bridge element groups. Each group will be compared in pairs, i.e., which is more important among two elements? This degree of importance will also be quantified using a scale of 1 to 9, on how strong the comparison (importance) is (Table 9.1).

Degree of Importance	Definition
1	Equal importance
2	Slightly more important
3	Moderately More Important
4	Moderately to Strongly More Important
5	Strongly More Important
6	Strongly to Very Strongly More Important
7	Very Strongly More Important
8	Very, Very Strongly Important
9	Extremely More Important

Table 9.1. Degree of comparison importance

The survey has been developed in simple Microsoft Excel spreadsheet formats. Figures 9.2 and 9.3 show screen plots of such survey entries, with example of comparing girder elements with cap elements. In this case you may select using the drop down selection boxes in each cell, say that a girder is more important than a cap in combining the condition indexes of these two elements for determining the overall bridge condition, and that as shown in the Figure 9.3, the degree of this importance is say 5, "Strongly More Important."

Cut	Arial		Wrap Text General *	Normal 2	Normal	Bad					h
Format Painter	BIU-			Conditional Format as Neutral Formatting * Table *	Calculati	ton Check Cell	Explanatory Text = It	nsert Delete Form	iat 🤌 Clear	. Sort & Fi Filter * Se	
Sipboard (5		Foot 15 Alignmo		and the second	51	yles		Cels		Editing	
	2. 1	fx									
A E	F	G	н	1		1	J	к	L	M N	0
		Bridge Element Group A	Bridge Element Group B	More Important Elem	ant Group	Degree of Im	nortance	-			
		Girder	Stringer	more important Elenin	an Group	Degree of init	Jontanice	-			
		Gilder	Truss								
			Arch					-			
			Cable					-			
			Floor beam					-			
			Pin hanger					-			
			Column								
			Pier wall								
			Abutment								
			Pile cap/ftg								
			Pile jacket/cath pro								
			Cap			1					
			Fender/dolphin	rder							
			Slope protection/bulkhead Ca	ap				2			
			Bearing	72 c··							
			Approach slab								
			Walls								
			Slab								
			Deck					-			
			Steel/Ortho Deck					_			
		Stringer	Girder	2				-			
			Truss					_			
			Arch								
			Cable					_			
			Floor beam	-				-			
			Pin hanger					-			
			Column					-			
			Pier wall					-			
		Survey Part1 Girder & Stringer	Abutment	-							

Figure 9.2. Making pairwise comparison of importance between two bridge elements

X Cut Ani Copy - B	the second s	Wrap Text General *	Conditional Format as Formatting * Table *	Calculati	Bad Check Cell	Good Explanatory Text	- tan	Delete Forma	∑ AutoSur Fill * t	Sort & Find &	8
Cloboard 15	Foot S Aligne			Sty	den		1	Cels		Filter * Select	8
- 1 8											
A E	F G	н	1			3		×	1	A N	0
0 6						*					~
	Bridge Element Group A	Bridge Element Group B	More Important Element C	Group	Degree of Import	tance					
	Girder	Stringer									
		Truss									
		Arch									
		Cable									
		Floor beam									
		Pin hanger									
		Column									
		Pier wall									
		Abutment									
		Pile cap/ftg									
		Pile jacket/cath pro									
		Cap						*			
		Fender/dolphin			- Equal Importance		2	^			
		Slope protection/bulkhead	-		- Slightly More Important						
		Bearing			 Moderately More impor Moderately to Strongly 						
		Approach slab	-	5	 Stronoly More Importan 						
		Walls		6 .	- Strongly to Very Strongl	y More Important					
		Slab			- Very Strongly More Imp						
		Deck		8	Very, Very Strongly Impl	ortant		~			
		Steel/Ortho Deck					_				
	Stringer	Girder									
		Truss									
		Arch									
		Cable									
		Floor beam									
		Pin hanger									
		Column									
		Pier wall					_				
	pings Survey Part1 Girder & Stringer	Abutment									

Figure 9.3. Entering the degree of importance of comparison between two bridge elements

References

AASHTO. (1998). AASHTO Guide for Commonly Recognized Structural Elements with 2002 and 2010 Interim Revisions. Washington, DC: American Association of State Highway and Transportation Officials.

AASHTO. (2011). AASHTO Guide Manual for Bridge Element Inspection. Washington, DC: American Association of State Highway and Transportation Officials. Available at https://bookstore.transportation.org/collection_detail.aspx?id=97.

AASHTO. (2013). AASHTO Manual for Bridge Element Inspection. Washington, DC: American Association of State Highway and Transportation Officials. Available at https://bookstore.transportation.org/collection_detail.aspx?ID=129.

Adams, Teresa M., and Kang, Myungook. (2009). *Sensitivity Analysis of Bridge Health Index to Element Failure Costs and Conditions,* Final Report, Project 08-07, Midwest Regional University Transportation Center, University of Wisconsin, Madison, 52 pp.

Agrawal, Anil K., and Kawaguchi, A. (2009). *Bridge Element Deterioration Rates*: Final Report. New York State Department of Transportation.

Available at <u>https://www.dot.ny.gov/divisions/engineering/technical-services/trans-r-and-d-repository/C-01-51</u> Final%20Report_March%202009.pdf.

Anderson, Stuart, Molenaar, Keith, and Schexnayder, Clifford. (2015). "Independent Cost Estimates for Design and Construction of Rural and Small Urban Transit Facilities." Research Results Digest 397, National Cooperative Highway Research Program (NCHRP), NCHRP Project 20-65, Task 53, Dec., 56 pp. Accessed from http://onlinepubs.trb.org/onlinepubs/nchrp/nchrp rrd 397.pdf June 2016.

ASTM. (2012). Standard Test Method for Airport Pavement Condition Index Surveys. ASTM D5340-12.

Avent R. and Brakke, Bruce, (1996). "Anatomy of Steel Bridge Heat-Straightening Project," Transportation Research Record: Journal of the Transportation Research Board, Vol. 1561, pp 26-36.

Cambridge Systematics. (2003). Inc. Pontis 4.3 Technical Manual. Washington, DC: American Association of State Highway and Transportation Officials, Cambridge Systematics, Inc.

FDOT. (2014). Bridge Inspection Field Guide for National Bridge, Bridge Management, and Agency-Defined Elements. Florida Department of Transportation.

FDOT. (2015a) Bridge Inspection Field Guide for National Bridge, Bridge Management, and Agency-Defined Elements. Florida Department of Transportation, June 2015

FDOT, (2015b). Advisory Inflation Factors, Florida Department of Transportation, Transportation Costs Reports for Previous Years (1987-2013), Accessed July 2015 from www.dot.state.fl.us/planning/policy/costs.

FDOT. (2008). Bridge Inspection Field Guide for Commonly-Recognized (CoRe) Elements. Florida Department of Transportation.

FDOT. (2015c). "Item 460-85 Structural steel repair," Topic No. 600-000-002, Basis of Estimates, Florida Department of Transportation, Tallahassee, Florida, 2014 Edition, Revised April 29.

FHWA. (1995). Recording and Coding Guide for the Structure Inventory and Appraisal of the Nation's Bridges, US Federal Highway Administration report FHWA-PD-96-001. Available at http://www.fhwa.dot.gov/bridge/mtguide.pdf.

FHWA. (2015). Notice of Proposed Rule-Making on National Performance Management Measures. Federal Register 80:2, Pages 386-393. Federal Highway Administration. January 5. Available at <u>http://www.gpo.gov/fdsys/pkg/FR-2015-01-05/pdf/FR-2015-01-05.pdf</u>.

Foltz, Stuart D., and David T. McKay. (2008). Condition Assessment Aspects of an Asset Management Program. US Army Corps of Engineers, Construction Engineering Research Laboratory, Report ERDC/CERL SR-08-1.

Available at http://www.dtic.mil/cgi-bin/GetTRDoc?AD=ADA476675.

Hawk, Hugh. (1999). BRIDGIT: User-Friendly Approach to Bridge Management. Proceedings of the Eighth International Bridge Management Conference, Denver. Available at <u>http://onlinepubs.trb.org/onlinepubs/circulars/circ498/v1_E07.pdf</u>.

Hearn, George, Thompson, Paul D., Mystkowski, Walter, and Hyman, William. (2010). Framework for a National Database System for Maintenance Actions on Highway Bridges. National Cooperative Highway Research Program Report 668, Transportation Research Board of the National Academies. Available at <u>http://www.trb.org/Main/Blurbs/164203.aspx</u>.

Jiang, Xin, and Rens, Kevin L., (2010a). "Bridge Health Index for the City and County of Denver, Colorado. I: Current Methodology," Journal of Performance of Constructed Facilities, American Society of Civil Engineers (ASCE), Vol. 24, No. 6, December 1, pp 580-587.

Jiang, X., and Rens, K. L. (2010b). "Bridge health index for the city and county of Denver, Colorado II: Denver bridge health index," Journal of Performance of Constructed Facilities, American Society of Civil Engineers (ASCE), Vol. 24, No. 6, pp 588–596.

Jiang, X. (2012). "Analysis of bridge health index for the city and county of Denver, Colorado," Unpublished Ph.D. Dissertation, University of Colorado, Colorado, 181 pp.

Jiang, Y. and Sinha, Kumares. (1989). Bridge Service Life Prediction Model Using Markov Chain. Transportation Research Record 1223. Transportation Research Board of the National Academies.

LONCO. (2007). Recording and Coding Guide for the Inventory and Inspection of Colorado's Overhead Signs, Signals, and High-Mast Lights. Developed for the Colorado Department of Transportation by LONCO Inc, Denver, CO.

Marshall, Allen. (2014). AASHTO Bridge Element Migration Programs: Program User Guide Version 2.0. Available at <u>http://aashtowarebridge.com/downloads/element-migrator-20141204-2005.zip</u>

Morcous, George. (2006). Performance Prediction of Bridge Deck Systems Using Markov Chains. ASCE Journal of Performance of Constructed Facilities 20 (2). American Society of Civil Engineers.

Ministere de Transport Ontario (MTO). (2000). *Ontario Structure Inspection Manual* (OSIM). Ontario Ministry of Transportation, Toronto, ON.

Available at http://www.mto.gov.on.ca/english/bridges/frequently-asked-questions.shtml#nine.

Ng, S.-K. and Moses, Fred. (1996). Prediction of Bridge Service Life Using Time-Dependent Reliability Analysis. In J. E. Harding, G. A. Parke, & M. J. Ryall (Ed.), Proceedings of the 3rd International Conference on Bridge Management: Inspection, Maintenance, Assessment, and Repair (pp. 26-33). Oxon, UK: Taylor & Francis,.

Novakovich, Bruce. (2013). Oregon's Experience Converting to BMS 5.1.3. Unpublished paper (56 pages) distributed at the AASHTOWare Bridge Management User Group.

Patidar, Vandana, Labi, Samuel, Sinha, Kumares, and Thompson, Paul. (2007). Multi-Objective Optimization for Bridge Management Systems. National Cooperative Highway Research Program Report 590, Transportation Research Board of the National Academies. Available at http://onlinepubs.trb.org/onlinepubs/nchrp/nchrp_rpt_590.pdf.

Rens, Kevin L., Liu, Rui, and Foltz, Stuart. (2011). "A Sustainable Approach for Optimal Steel Sheet Pile Structure Assessment, Maintenance, and Rehabilitation," Report No. ERDC/CERL TR-11-34, U.S. Army Corps of Engineers, Engineer Research and Development Center, Construction Engineering Research Laboratory, September, 108 pp.

Saaty, Thomas L. (2006). Fundamentals of Decision Making and Priority Theory with the Analytic Hierarchy Process. Pittsburgh, PA: RWS Publications, Pennsylvania.

Shepard, Richard W., & Michael Johnson. (2001). "California Bridge Health Index: A Diagnostic Tool to Maximize Bridge Longevity, Investment". *TR News* 215,. Available at: <u>http://onlinepubs.trb.org/Onlinepubs/trnews/trnews215full.pdf</u>.

Sobanjo, John O., and Thompson, Paul D. (2001). Development of Agency Maintenance, Repair, and Rehabilitation (MR&R) Cost Data for Florida's Bridge Management System: Final Report. Florida Department of Transportation Contract BB-879.

Available at http://www.dot.state.fl.us/research-

center/Completed_Proj/Summary_MNT/FDOT_BB879_rpt.pdf.

Sobanjo, John O., and Thompson, Paul D. (2004). Project Planning Models for Florida's Bridge Management System: Final Report. Florida Department of Transportation Contract BC 352-9. Available at <u>http://www.dot.state.fl.us/research-</u> <u>center/completed_proj/summary_mnt/fdot_bc352_09rpt.pdf</u>.

Sobanjo, John O., and Thompson, Paul D. (2011). Enhancement of the FDOT's Project Level and Network Level Bridge Management Analysis Tools: Final Report. Florida Department of Transportation Contract BDK83 977-01. Available at <u>http://www.dot.state.fl.us/research-</u> <u>center/Completed_Proj/Summary_MNT/FDOT_BDK83_977-01_rpt..pdf</u>.

Sobanjo, John, and Thompson, Paul. (2013). Development of Risk Models For Florida Bridge Management System, (Final Report, Research Contract No. BDK83 977-11). Florida Department of Transportation, Tallahassee, Florida.

Thompson, Paul D., Ford, Kevin M., Mohammad, Arman H.R., Labi, Samuel, Sinha, Kumares and Shirolé, Arun. (2012). Estimating Life Expectancies of Highway Assets. National Cooperative Highway Research Program Report 713, Transportation Research Board of the National Academies. Available at http://onlinepubs.trb.org/onlinepubs/nchrp/nchrp rpt 713v1.pdf.

TranSafety, (1997). "Iowa Field Study Documented Successful Heat-Straightening Repair of a Steel Bridge by In-House Personnel," Road Management Journal, October 1. Accessed February 2016 from http://www.usroads.com/journals/p/rmj/9710/rm971001.htm

WSDOT. (2012). Washington State Bridge Inspection Manual. Washington State Department of Transportation, Bridge Preservation Office. Report M 36-64.03. Available at http://www.wsdot.wa.gov/publications/manuals/fulltext/m36-64/bridgeinspection.pdf.

Zhang, Z., Sun, X., and Wang, X. (2003). Determination of Bridge Deterioration Matrices with State National Bridge Inventory Data. Proceedings of the 9th International Bridge Management Conference. Transportation Research Board of the National Academies.