Risk-Based Asset Management:

Examining Risk-based Approaches to Transportation Asset Management

REPORT 2: MANAGING ASSET RISKS AT MULTIPLE LEVELS IN A TRANSPORTATION AGENCY





Notice

This document is disseminated under the sponsorship of the U.S. Department of Transportation in the interest of information exchange. The U.S. Government assumes no liability for the use of the information contained in this document.

The U.S. Government does not endorse products or manufactur ers. Trademarks or manufacturers' names appear in this report only because they are considered essential to the objective of the document.

Quality Assurance Statement

The Federal Highway Administration (FHWA) provides highquality information to serve Government, industry, and the public in a manner that promotes public understanding. Standards and policies are used to ensure and maximize the quality, objectivity, utility, and integrity of its information. FHWA periodically reviews quality issues and adjusts its programs and processes to ensure continuous quality improvement.

NOTE FROM THE DIRECTOR

The Federal Highway Administration (FHWA) continuously seeks innovative ways to improve the management of the nation's highway infrastructure. The Office of Asset Management offers this series of reports on risk management as another means by which transportation agencies can better understand and manage their highway assets.

The use of risk management among U.S. transportation agencies largely is limited to managing risk at the project level generally focused during construction. Risk management at the project level helps to identify threats and opportunities to projects' cost, scope and schedule. However, we at the FHWA along with our partners at state and local transportation agencies recognize the growing need for a better understanding of risk management at program and organizational levels.

Today, the leading international transportation, banking and insurance organizations have explored the benefits of risk management at the program and enterprise level and use it as a tool to protect their investments. Based on those practices, the Office of Asset Management is offering this series of reports on how risk management can be scaled up to asset management programs, and to the entire enterprise of a transportation agency.

It's important for highway agency officials to consider incorporating risk management in the decision-making process for several reasons. First, they have seen the benefits of risk management at the project level. Second, they have heard from their international colleagues that risk management can pay dividends when used at the broader program and enterprise level, particularly when agencies don't have enough funding to address their priorities. Third, managing risk is an integral step in following a

comprehensive asset management framework as described in the AASHTO Asset Management Guide—A Focus on Implementation. Finally, the U.S. Congress has proposed that states develop "risk-based transportation asset management plans." These factors convinced the Office of Asset Management to offer this series of reports.

We believe you will find these reports helpful as you develop your asset management program and make investment decisions. This series of reports will help the transportation agencies to meet the increasingly complex challenges involved in making decisions and communicating them effectively to the public.

Sincerely,

Director of the Office of Asset Management

Contents

Introduction

The Mandate for Risk Management	. 2
Approaches to Risk Management	. 3
International Approaches to Risk Management	. 6
Definitions	. 6
Multi-Tier Risk Management in International Agencies	. 9
Current State of Implementation of Risk Management	11
in U.S. Transportation Agencies	
Washington DOT	
Utah DOT	
Other DOTs	
Multi Level Risk Management	17
Risk Management at the Agency Level	
Some Specific Examples of Agency Risk	
Risk Management at the Program Level	
Transportation Asset Management and	
Application of Program Risk Management	29
Risk Management of Bridge Programs	33
Program Level Governance Risks	
Program Level Forecasting Risks	
Data Access Risks to Programs	
Skilled Personnel Risk	39
Minnesota DOT: Trail Blazing in Implementation of Holistic Risk Management	40
Risk Management at Project Level	
Ohio DOT	
Risks at Asset Category and Individual	
Asset Levels	
Individual Asset Risks	
Operational Risks	
Conclusions	53

Background

As risk-based transportation asset management becomes mandatory in the United States, agencies will need to understand how managing risks can help them improve decision making in asset management programs. This second of five reports in the series examines risk-based approaches to managing assets. It provides US and international examples of managing risks to assets at multiple levels in a transportation agency

Introduction

This is the second in a series of five reports discussing risk management and its application to Transportation Asset Management (TAM) in the United States. Report 1, titled "Overview of Risk Management", defines risk and provides an overview of risk management as applied to managing transportation assets. This second report discusses some of the frameworks implemented in the U.S. and in other countries to enhance and assist transportation agency decision makers in the management of risks at different levels.

Globally, transportation agencies are attempting to address very similar kinds of risks. These include risks to transportation assets, public safety, and those associated with failure to accomplish important goals, such as achieving lowest possible lifecycle costs, meeting infrastructure targets, and protecting the environment.

Risks to transportation assets can be triggered by multiple sources and circumstances and affect different transportation agencies differently. Fortunately, the application of risk management is not about "one-size fits all". Risks can be considered at the organizational, program, project, asset category and individual asset levels. Multiple approaches and models for addressing risks to assets at these different levels have been used worldwide.

It has been amply noted that U.S. transportation agencies have relatively mature and formal strategies and procedures for implementing project level risk management, whereas their implementations of risk management at asset class, program, or agency level are relatively informal. Hence this report focuses more on the latter and less on project level or individual asset risk level management.

The Mandate for Risk Management

The need for formal risk-based asset management is a reality in the United States. The language in the new Transportation Bill, Moving Ahead for Progress for the 21st Century Act (MAP 21) reads as follows:

"IN GENERAL—A State shall develop a risk-based asset management plan for the National Highway System to improve or preserve the condition of the assets and the performance of the system."

MAP 21 will require U.S. transportation agencies to integrate risk management into their asset management plans. In New Zealand, transportation agencies are mandated by law to implement and report on risks and management of risks to assets. In New Zealand and Australia, the intent of risk-based asset management is to systematically apply management policies, procedures and practices seamlessly to manage risks from multiple sources across the organizational hierarchy. It includes the management of risks both across and along asset hierarchies to effectively manage potential threats and opportunities. Implementations in both countries illustrate how risk-based asset management can be integrated into U.S. transportation agency practices.

U.S. transportation agencies have for decades applied risk management strategies at the project level.

Application of risk management at multiple levels will mean extending the principles and tactics used at the project level to broad programs such as asset management, maintenance, data collection or measuring asset performance.

Approaches to Risk Management

The intent of risk management is to make more informed and better decisions to address existing or potential risks to agency objectives while understanding the likely outcomes and results of the actions. Risk management is not a one-time activity. It is an ongoing, continuous process of monitoring and managing all kinds of risks.

Risk management is a required governance activity in Queensland, Australia. The Queensland, Australia, Department of Transit and Main Roads (TMR) states in its Risk Framework that, "Risk management contributes to good corporate governance. It provides reasonable assurance to executive management that organisational objectives will be achieved within a tolerable degree of risk. It also provides for the identification of factors that may impact on the Department of Transport and Main Roads (TMR) ability to deliver its services and promote opportunities through a process of risk identification, analysis, evaluation, effective treatment and review."[1]

Like TMR, the New Zealand highway agency also has a risk management framework. The agency does proactive risk management and defines risk management as "the cultures, processes and structures that are directed towards the effective management of potential opportunities and threats".[ii]

In New Zealand, the transportation agency manages risks at three levels. These are the 1) strategic, 2) portfolio and network and 3) at the project and operational levels. The TMR in Australia manages risks at six levels. These are the 1) strategic, 2) portfolio, 3) divisional, 4) program, 5) projects and 6) operational levels.

The Project Management Institute (PMI) provides approaches to the management of portfolio and project management risks. These have been an integral part of the development, delivery and management of information technology and software solutions for decades. These practices and management strategies are now evolving and slowly becoming part of a transportation agency's management practices. Some logical tiers or levels at which risks can be managed are:

Risk-Based Asset Management

- 1. At the agency
- 2. At the program level
- 3. At the corridor level
- 4. At the project level
- 5. At the asset class level
- 6. At the individual asset level.

An agency may choose to manage risks at only a subset of the six suggested levels.

A U.S. international scan team sponsored by the Federal Highway Administration (FHWA) summarized best practices in risk management in Australia, New Zealand, Netherlands, Germany, Scotland and England. The scan findings were summarized in a 2012 TRB Annual Conference paper that recommended the following steps to deploy enterprise risk management:

- Formalizing risk management approaches;
- ▶ Embedding risk management in existing business processes;

- Using risk management to build trust with transportation stakeholders:
- Defining leadership and organizational responsibilities for risk management;
- Identifying risk owners;
- ▶ Supporting risk allocation strategies, and;
- Reexamining existing policies, processes and standards through a rigorous risk management analysis.

Figure 1, shows how the TRB paper represents Enterprise Risk Management as addressing risks at the agency, program and project levels.

RESPONSIBILITY: Executives TYPE: Risks that impact achievement of agency goals and objectives and involve multiple functions STRATEGIES: Manage risks in a way that optimizes the success of the organization rather than the success of a single business unit or project. RESPONSIBILITY: Program managers TYPE: Risks that are common to clusters of projects, programs, or entire business units STRATEGIES: Set program contingency funds; allocate resources to projects consistently to optimize the outcomes of the program as opposed to solely projects. RESPONSIBILITY: Project managers

PROJECT TYPE: Risks that are specific to ind

TYPE: Risks that are specific to individual projects **STRATEGIES:** Use advanced analysis techniques, contingency planning, and consistent risk mitigation strategies with the perspective that risks are managed in projects.

Figure 1. Levels of Enterprise Risk Management (Agency, Program and Projects). Source: TRB PAPER

This second report in the series will examine international examples of risk management and then cite some developing U.S. practices.

International Approaches to Risk Management

Transportation departments in Australia and New Zealand provide mature examples of risk-based asset management plans. The Queensland, Australia, guide notes that, "Risk Management is not a 'one-size-fits-all' approach and neither is it simply about compliance. Good risk management is sensitive to business needs, operating environment and internal capacity."[iii]

The Australian government has formalized risk management and has created committees to support and report on the progress and maturity of risk management activities in various government agencies.

For example, the Government has an Audit and Risk Committee, which is one of four governance committees that provide support to the TMR Board in Queensland. The responsibilities of the committee include assisting the Director General responsible for the performance of transportation and infrastructure in his oversight of "the process relating to internal risk management and control systems".[iv]

The 2010-2012 Annual Queensland TMR Report lists, "review of the progress reports on the risk management framework, policy and guidelines, risk registers (strategic and divisional), risk management activities and risk management maturity" as one of the activities of the committee.

DEFINITIONS

Across countries and industries, the terms used to define risk vary. The following descriptions define the terms used to refer to the various kinds of risk in this report

ENTERPRISE RISK

This report uses the term enterprise risk to refer to all levels of risk being managed by a state department of transportation.

AGENCY RISK

This report refers to agency risk as the highest level of risk within an organization that affects a DOT's ability to accomplish its mission and achieve its strategic goals and objectives.

PROGRAM RISK

Program risks are ones that could affect the achievement of program objectives. Programs generally are defined as collections of related projects or on-going efforts to ensure achievement of specific organizational objectives

PROJECT RISK

Project risks are those that effect the successful accomplishment of project objectives.

The Victorian Government in Australia has its own process to manage risks in agencies within its jurisdiction and defines the following as the 11 principles of risk management:^[V]

- 1. Risk management creates and protects value;
- 2. Is an integral part of the agency's processes;
- 3. Is part of decision making;
- 4. Explicitly addresses uncertainty;
- 5. Is systematic, structured and timely;
- 6. Is based on best available information:
- 7. Is tailored:
- 8. Takes human and cultural factors into account:
- 9. Is transparent and inclusive;
- 10. Is dynamic, iterative and responsive to change, and;
- 11. Facilitates continual improvement of the agency.

As discussed earlier in this report, the TMR, Australia manages risks at six levels and the New Zealand transportation agency manages risks at three levels. Irrespective of the levels of application of risk management, the intent is similar in both countries. The intent of application as stated in the New Zealand Transport Agency Asset Management Plan is to "manage the state highway risks relating to both asset improvement and asset management".[vi]

Review of practices in both countries shows that risk-based asset management is best achieved when there is alignment in the management of risks associated with assets from the topmost to the lowest level of an organization. Risks at the

corporate level cascade down to the project level and to individual assets. Similarly, risks at the project and asset level eventually bubble up and impact the agency's strategic objectives if they become widespread.

The 2011 Transportation Agency Enterprise Risk Management international scan report identified the following as areas that were given consideration by other countries in their risk-based decisions:[vii]

- Asset management
- ▶ Bridge inspection
- Cost and schedule control
- Performance measures
- ▶ Program investment decisions
- Program and project delivery methods
- ▶ Reliability centered maintenance
- Tunnel safety and general safety planning.

As U.S agencies formalize risk-based asset management, these components could be considered for inclusion in the risk analysis checklist.

Multi-Tier Risk Management in International Agencies

Risk management has long been a primary factor in all tiers of private industry decision making. Continuous evaluation of financial and business risks and implementation of actions to eliminate or minimize "threat risks" and capitalize on "opportunity risks" is routine in private industry. The breadth of risk responsibilities and the levels of risk management vary across industries and across countries.

Case studies and best practices in New Zealand indicate that risk management is integrated into the Asset Management Plans and is an important input to decision-making. The expectation is that "the results of the risk analysis should permeate, or at least flavour, other sections of the Asset Management Plan. For example, the 'Life cycle' section, 'Levels of service' section, and especially the Improvement Plan' should all reflect how the risks to various assets and services are to be addressed. Risk management is increasingly seen by councils as an integral input into Asset Management Planning. Councils should not let risk management alone drive asset-related decisions, but use it to assist in making sound, defensible decisions". [VIIII]

The New Zealand, State Highway Asset Management Plan (NZ, SHAMP) covers all infrastructure assets that form the road network. The 2010 SHAMP has a section entirely devoted to managing risks. An internal study report of the risk-based asset management practices in New Zealand recommended that risk management be integrated in to every section of the SHAMP.

In the 2010 SHAMP, *Strategic Risk Management* addresses risks due to lack of funding or deferred funding, and risks due to unanticipated occurrences of natural events, e.g., flood, earthquake, bush fire, avalanche, earthquake. The second level of *Portfolio and Network Level Risk Management* addresses risks with catastrophic failures of a network structure, damage to an asset, premature deterioration or obsolescence of an asset, risk of pollution, and other risks to performance or condition of assets on the state highway. It addresses many aspects that would be considered in the

risk management of corridors. The third level of risk management occurs at the *Project and Operational Level*, and addresses risks such as project schedule slippage, suboptimal material or design or construction practices, risk of failure to gain property access for projects, and risk of poor contract execution.

The Risk Management Framework of TMR, Queensland, Australia divides risks into *Strategic, Portfolio, Divisional, Program, Projects and Operational* level risks. These six levels of risk are central to its framework. The framework reflects the importance of managing risks and links them to the corporate vision, mission, objectives and values. Its risk reporting process also shows that the accomplishment of the government priorities and corporate objectives are tied to various other factors such as, strategic positioning, adaptive capabilities, application of information technology and decision making. The framework demonstrates that TMR's ability to plan and manage future risks and opportunities is closely linked to the success and failure of its assets and strategic objectives.

Current State of Implementation of Risk Management in U.S. Transportation Agencies

Figure 2 (see next page), shows the results of a National Cooperative Highway Research Program (NCHRP) survey of state transportation agencies about implementation of risk management practices in the U.S. According to the report, "ixthe survey results showed that of the 43 respondents, only 13 have formalized agency level risk management and fewer had risk management at the agency, program and project level." [ix]

U.S. transportation agency personnel work on very complex projects and coordinate a myriad of complex tasks and

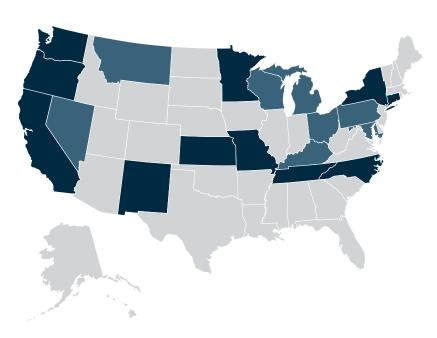


Figure 2. The dark color shows U.S. transportation agencies that have formal risk management.

activities and intuitively manage risks in their day-to-day work. However, per the survey, few apply formal risk management at levels other than at the project level.

Organizations such as the American Association of State Highway Transportation Officials (AASHTO) have produced several reports to assist states in implementing risk management at different levels. Steps detailed in the AASHTO report titled, "Allocation in Highway Construction Management Risk Manual" indicates that efforts are already under way to assist state and local transportation agencies in applying risk management to programs such as inspection and innovative contracting.

Following the August 2007 collapse of the Interstate 35 bridge in Minneapolis, Minnesota, public and congressional focus on risk management of critical transportation assets reached a new high. This led to a renewed focus and review of risks to transportation assets by DOTs. MnDOT, the Washington State DOT (WSDOT) and Utah DOT (UDOT) are examples of agencies that have offices that focus on certain aspects of risk management.

Minnesota DOT

MnDOT is pursuing formal risk management that addresses multiple levels of risks to transportation assets. Agency executives echoed the agency perspective that, "Integrated risk management is a continuous, proactive, and systematic process to understand, manage, and communicate risk from an organization-wide perspective. It is about making strategic decisions that contribute to the achievement of an organization's overall corporate objectives".

MnDOT has routinely being implementing risk management at the project level and is in the process of extending the implementation to other levels similar to those implemented by TMR, Australia. MnDOT's Office of Risk Management has conducted many workshops to train and assist agency personnel with developing and implementing risk management at the agency (organization), program and operational levels.

MnDOT uses risk management in decision making on topics ranging from organizational design to project elements. Tim Henkel, Assistant Commissioner MnDOT, when discussing the DOT's risk management journey reiterated that "Enterprise Risk Management helps the Department identify potential future events and enables agency managers to evaluate the probability and magnitude of future events that pose a risk to availability of financial resources, the quality

of life of Minnesotans, and the trust and confidence the public has in MnDOT".

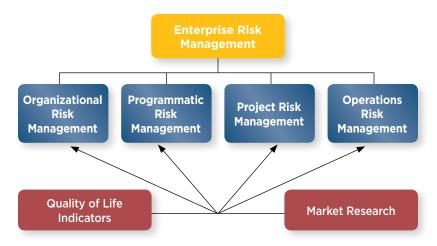


Figure 3. Components of Minnesota DOT Enterprise Risk Management. SOURCE: MINNESOTA DOT

Figure 3, shows a graphical representation of MnDOT's Enterprise Risk Management approach. It shows that Enterprise or overall risk management in MnDOT addresses risk at the organizational, program, project and operational levels. The MnDOT risk management process includes the following:

- Identification of Risks to Mission;
- Analysis of Probability and Impact of Risks;
- ▶ Performance Targets and Financial Information;
- Identification of Customers/Stakeholders;
- Development of Risk Strategy (Budget);
- ▶ Analysis of Risk Mitigation Effectiveness;

- ▶ Performance and Financial Information Analysis;
- ▶ Re-alignment, and;
- Cost Effectiveness and Strategy Adoption.

According to MnDOT, enterprise risk manage ment should do the following:

- Support organizational vision;
- Improve internal communication;
- Maximize capital investment;
- Maximize operational investment:
- Optimize organizational resources;
- Optimize size of the organization, and;
- Provide for nimble responsiveness.

Philip Barnes, MnDOT Assistant Director coordinating the risk management effort for the DOT, shared the agency's perspective that for MnDOT, "Risk Management (RM) is a systematic approach to setting the best course of action under uncertainty by identifying, assessing, understanding, acting on, and communicating risk issues".

Washington DOT

The State of Washington has an office that focuses on enterprise risk management. Though the state focuses on a narrow aspect of risk management (relating to liability arising from accidents on state roadways alleged to have been caused by negligent design, signage or failure by the state to properly maintain the highway), it has catalyzed

state agencies on the steps involved in risk management. This can be seen in WSDOT's implementation of risk management at multiple levels including risks due to climate change and safety.

While the primary focus of the risk management office of the WSDOT is on audit and financial risks due to lawsuits. it assists other agency business units that are developing formal risk management procedures. WSDOT has implemented some form of risk management at the corridor level to mitigate and minimize the risk of closure of the critical I-5 and I-90 corridors due to flooding and avalanches. Paula Hammond, secretary of the WSDOT, in a 2011 report for FHWA discussing vulnerabilities to climate change, noted that," WSDOT has a responsibility to look ahead and ensure we protect our infrastructure and prepare for potential risks. Our transportation structures are critical to keep people and goods moving and the economy growing." [X] The report discussed how the agency has been addressing infrastructure risks by building and maintaining highways and bridges to last for decades. To address climate change issues, the agency has also been planning and retrofitting bridges against earthquakes and is in the process of updating design and other policies to protect the transportation infrastructure from climate change impacts.

Utah DOT

The mission of UDOT's risk management office is on "looking after the safety of our employees, contractor employees, and the public at large. This is done through loss report analysis, managing all of the Government Record Access Management requests to UDOT, procurement of insurance for UDOT, management of the Owner Controlled Insurance Program, and the emergency management program for UDOT". However, UDOT manages risks to its transportation assets at multiple tiers, though these implementations are not formally

documented or managed by its office of risk management. Risk management is implemented at the project, district and division levels. For example, the agency's program and funding prioritization includes risk analysis and tradeoffs across its programs.

Other DOTs

Currently, several other DOTs have efforts under way to develop procedures and formal documentation to train and empower their dispersed transportation agency staff to proactively manage the threats to the transportation assets and operations. The North Carolina DOT (NCDOT) has implemented risk management that addresses risks to organizational objectives, asset conditions, achieving performance targets and complying with environmental regulations.

Multi Level Risk Management

Risk Management at the Agency Level

Corporate, agency or organizational risks (used interchangeably in this series of five reports) can occur due to uncertainties that can affect the achievement of the agency's strategic objectives. These include internal and external risks due to factors such as the economy, business environment, community issues, financial environment, natural disasters, climate change and other environmental issues. The agency level risks for DOTs affect the successful achievement of strategic transportation objectives. These also include risks to agency resources or risks to the achievement of important public

¹Some authors refer to these types of risk as strategic risks, or enterprise risks while others consider enterprise risk management as the management of the risks at all tiers. Because risk management is still evolving in the transportation sector, definitions vary among authors.

policies. Though agency level risk management is about implementing planned actions to take advantage of opportunities and proactively address threats, often risks cannot be completely eliminated and trade-offs have to be made while ensuring that risks do not exceed the agency's acceptable tolerance limits.

Agency risks are generally stratified based on their severity, likelihood and potential consequences; sphere of impact or influence; period of impact; and effect on the agency's ability to accomplish its strategic objectives. Some examples of risks at the agency level are:

- a. Local or global price volatility that affects the planning or delivering of products and services by DOTs;
- b. Physical loss of major assets;
- c. Failure to meet public safety objectives;
- d. Failure to meet the operational expectations of the public for activities such as, snow clearance, opening roads after avalanches, floods and other disasters and disruptions;
- e. Overall financial risk caused by rising costs and declining asset investment revenue;
- f. Lack of direction due to leadership or political changes;
- g. Loss of institutional knowledge due to personnel turnovers, technology changes or delay in training;
- Lack of business intelligence and decision support information because of poor data systems or poor data management, and;

i. Negative media coverage, loss of credibility for failing to comply with regulations, failure to deliver projects or meet other asset condition and performance goals.

Documenting and formalizing risk management at the agency level helps provide the strategic vision necessary for agency-wide consistent and sustainable risk-based asset management. This formal approach is helpful in the continuation of strategic agency objectives during periods of change in senior leadership. It also facilitates cross collaboration and alignment across organizational silos in the treatment of risks. Additionally, it helps dispersed staff understand what is expected of them and what actions need to be performed to mitigate these high level risks. As opposed to muddling through challenges, agencyrisk management provides guidance, tools and strategies that help to anticipate these challenges and proactively address them. For example, it provides the necessary tools and strategies to anticipate and address negative media coverage of the agency, its management of asset conditions or performance, staff layoffs, financial risks and other such agency level risks that affect the management of transportation assets. Transportation agencies that have formal agency level risk management are better equipped to anticipate, prepare for and address these challenges and therefore are better able to minimize the impact to the agency's mission and credibility.

Some Specific Examples of Agency Risk

Price Volatility

An example of external risk to an agency can be seen in the impact of the volatility of construction costs from 2003 to 2009 shown by FHWA in Figure 4 (see next page).

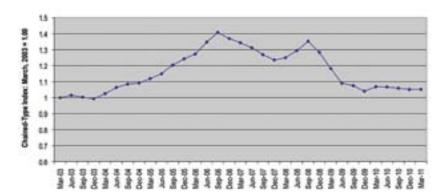


Figure 4. Volatility of Construction Costs. Source FHWA

The increase of National Highway Construction Cost Index (NHCCI) from early 2004 to end 2006 eroded the purchasing power of DOTs resulting in cancellations or delays to projects and causing major problems for DOT programs. The subsequent fluctuations in the NHCCI from 2007 to 2009 also caused uncertainties and difficulties in forecasting and planning of funds for DOT programs.

These price variations generally were attributable to global energy prices, primarily petroleum. Rising fuel prices spurred by a strong global economy, particularly in Asia, raised petroleum prices. That in turn increased the cost of diesel which is an essential commodity for all heavy highway construction, from the quarrying of aggregates, to excavation, to the delivery of materials to a construction site

The price sensitivity of the international markets illustrates that global events pose risks to the ability of U.S. transportation agencies in achieving their asset management objectives. In the above example, although prices relatively stabilized after June 2009, the past volatility raises the question of what may happen in five to 10 years when the global economy eventually emerges from the current recession.

Political Risk

Decisions made by political leadership at the national or state level can impose risks at various levels to an agency.

Continuity of Agency Leadership

An important agency risk is the fact that senior state transportation agency executives are often hired and fired at the will of the Governor. State political leadership change often translates into changes in senior leadership in state transportation agencies, causing disruption in continuity of important agency initiatives. Some DOTs have detailed and formal succession planning to manage such agency risks. Such formal agency level risk management provides much needed direction and enables the agency to continue meeting its strategic objectives and delivering important transportation services during such times of change.

Federal Funding for Agencies

Another important example of a risk to DOTs is the uncertainty associated with passage of the national transportation bill and amounts that states could expect each year from the federal government. The Safe, Accountable, Flexible, Efficient Transportation Equity Act: a Legacy for Users (SAFETEA-LU), expired on September 30, 2009.[xi] The bill was extended eight times till March 2012. The uncertainty and the short term extensions that occurred since the initial expiration of the bill till the passing of the bill in July 2012 made forecasting and planning of asset management activities extremely difficult for DOTs. These uncertainties not only posed many risks to the DOTs' ability to plan for the rehabilitation of degraded assets, but also to long-term planning of preservation and maintenance activities necessary to halt the degradation of assets in good condition.

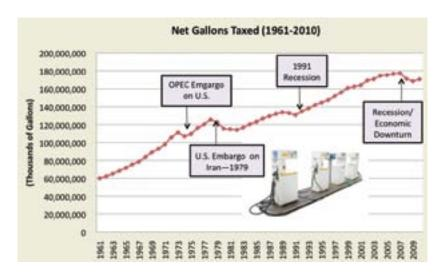


Figure 5. Net volumes taxed by year. SOURCE FHWA

Tax Revenue Risk

Figure 5 shows the fluctuation in the net gallons taxed between 1961 and 2010, an indicator of net revenues available to transportation agencies. [xii] The uncertainty and fluctuation in the expected revenues pose risks to long term transportation planning that is necessary for sustaining the performance and condition of transportation assets.

Aging Infrastructure Risk

Discussions with DOTs and FHWA show that both at the federal and the state level, the concerns about aging infrastructure and other transportation asset risks have been at the forefront of executive thinking and decisions. One of the top priorities for U.S. transportation agencies across the nation is addressing the aging infrastructure of bridges that are in use beyond their expected life and expensive to replace.

Figure 6, shows that approximately 400,000 bridges are less than 50 years of age while half as many (205,000) are 50 years or older. This aging infrastructure requires

maintenance, rehabilitation and costly replacements. The lack of long-term predictable and sustainable transportation funding to address these aging assets presents many risks to asset management targets nationwide.

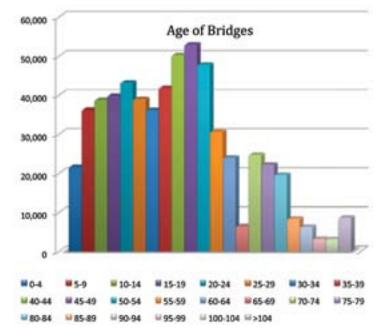


Figure 6. The Number of Bridges by Age. SOURCE: FHWA

Climate Change Risk

One complex agency risk that DOTs face is the impact of climate change on transportation infrastructure. Discussing the situation, a 2012 report titled, "Climate Change Impact Assessment for Surface Transportation in the Pacific Northwest and Alaska" explains that many transportation practices and procedures were developed without full consideration for the impact of climate change on the transportation infrastructure. It notes that floods, high intensity precipitation and climate change events can cause unpredictable failure of roads and bridges. The report states that "DOTs could experience hundreds of millions of dollars in

infrastructure damage that potentially could be avoided with more robust data collection, planning and design tools/ methods for managing risks". The report identifies critical infrastructure vulnerable to climate change impact and potential impact of climate change on the regional transportation systems. It urges DOTs to use high-resolution climate change models, Geographical Information Systems and Transportation Asset Management (TAM) to incorporate climate change into current and long-term planning processes. There are many uncertainties associated with the inputs, assumptions and with predicting the occurrence of these events. The report says that the data and refined models will improve the understanding of these risks and enrich the decision-making process. The risk of climate change permeates multiple levels in an agency and agencies develop detailed agency and program level mitigation strategies to address them.

At the agency level addressing such risks often involves working closely with multiple agencies or organizations. An example is the intergovernmental and interagency coordination of strategies and approaches necessary between state, federal and local transportation agencies and other organizations when addressing emergencies such as wildfires, floods, tornadoes and hurricanes. DOTs have the responsibility of maintaining the critical roadway assets essential for transportation and for evacuation during these emergencies. Over the last decade both public and private organizations have been collaborating to proactively manage such risks effectively.

Natural Disaster Risk

Two examples of DOTs that have agency-level risk management plans to address natural disasters are the Florida DOT (FDOT) and WSDOT. In 2010, FDOT working with several regional and state agencies developed a multi-agency risk

mitigation plan to address risks due to tropical storms, hurricanes, coastal and inland flooding and other natural disasters and land use issues.

During floods in 2007, section of I-5 were completely flooded and had to be closed to traffic. In response, WSDOT closely monitored the risks and allowed select vehicles to deliver emergency and perishable goods. The agency developed and implemented a detailed risk mitigation plan and also conducted outreach to educate the public and the trucking community on the strategies that will be implemented during similar future events. [xiv]

The fifth report in the series will go into greater details of risk mitigation to address natural disasters so this report will not elaborate on risk mitigation of natural disasters.

FHWA Corporate Risk Management

Nationally, FHWA has been addressing risk management at multiple levels for many years. The FHWA 2010 corporate risk assessment identified the need for consistency between the headquarters and divisions, the use of more analysis and information in decision making, and the need to tie the risk management process to the strategic planning process. [xv] The Corporate Risk Assessment report identified seven areas of "threat risks" and four areas of "opportunity risks". The corporate risks detailed in the report were intended to drive collective thinking and risk management by senior managers. The *threat risks* included the following:

- risks due to infrastructure failure;
- internal FHWA capacity failure (lack of succession planning and skilled people, knowledge and systems), and;
- lack of data integration and security that could compromise decisions.

The **opportunity risks** detailed in the FHWA report included:

- addressing mobility and freight;
- continuing to address safety and decreasing deaths and injuries on national roads;
- deploying innovations and accelerating technology to continue to shorten project delivery periods, and;
- increasing transparency and fiscal accountability in investment decisions affecting condition and performance of the transportation system.

The report discusses the impact of the threats and opportunities but did not provide specific guidance on "how to address" each of the identified risks. It also provided templates to enable each FHWA division to identify risks and forward to the corporate risk assessment team as input to the overall agency risk assessment.

Risks from Loss of Institutional Knowledge

Federal, state and local transportation agencies have been losing institutional knowledge due to personnel retirements coupled with the inability to hire new staff. In addition, the recent economic downturn (since 2008) has led to states having to lay off personnel and delay training and implementation of newer technologies. These agency risks result in below optimum management, monitoring and treatment of assets that can result in asset failures, poor asset conditions and performance.

The 2010 FHWA Corporate Risk Assessment report notes that the "A major concern is the austere fiscal environment and resulting loss of personnel by State Highway and Transportation Agencies." The report stated that not maintaining sufficient organizational capacity (people, knowledge and system) will affect the future delivery of the transportation program. Agencies like NCDOT are developing data warehouses, virtual libraries and document management systems to capture the existing institutional knowledge and mitigate such risks. They are also implementing training and mentoring programs to document the business intelligence and facilitate knowledge transfer to address the risk of such loss of institutional knowledge.

Information Risk

An often ignored agency level risk is in the area of information needed for decision making. Antiquated data systems, lack of system integration and insufficient resources to upgrade or integrate data systems can result in inconsistent information that can hamper effective decision making. Data inconsistency because of poor data and poor integration between different data systems is a risk for decision makers. To help DOTs address such risks, FHWA included funding for development of management systems and data collection to its asset management strategy.

Risk Management at the Program Level

A program, as defined by TMR, Queensland, refers to "a group of related projects or activities managed in a coordinated way to obtain benefits and controls not available from managing them individually".[xvi] The PMI definition of program risk as "an event, or series of events or conditions that, if they occur, may affect the success criteria of the program" is very pertinent to transportation agencies.

As explained by PMI and used in DOTs, "Programs are the primary method of delivering projects, therefore

considerable amount of program risk management is focused at the project level." [xvii] Often DOT performance and accomplishments are summarized at the program level.

Program risks are primarily the bubbling up of risks from the projects and asset categories that make up the program or the cascading down of agency risks. For example, an agency risk of increases in material prices will impact all the projects. By anticipating these risks, the agency can make informed decisions and plan to mitigate the impact at the program level thus minimizing the impact that could cascade to the project level. It can also help an agency to prioritize, make trade-offs across programs, and identify projects within programs that need immediate action or those where the risks can be tolerated and hence delayed.

In New Zealand, Total Asset Management Planning is an integral part of the Government's strategic management framework. [xviii] The New Zealand TAM Manual requires that risk management be done at all stages of the asset life cycle, whenever a significant decision has to be taken. It requires that "Risk Management be formally applied and documented during (the) Total Asset Management process when developing and evaluating programs and projects."

State transportation agencies in the United States manage 164,000 miles^[xix] of the National Highway System and approximately ^[xx]48.1 percent of the over 600,000 bridges. Proactively managing the transportation infrastructure is a complex and often onerous task. Program level risk management highlights some of these challenges that agencies deal with every day.

Transportation Asset Management and Application of Program Risk Management

Application of program risk management is often closely tied to the agencies' approach to asset management. Agencies differ in the experience and expertise to risk-based asset management. Some examples of programmatic risks to pavements that agencies are facing include:

- Inadequate budgets;
- Poor construction and testing procedures;
- Improper treatment selection;
- Lack of training of pavement management, construction and inspection personnel;
- Inaccurate or incomplete pavement condition data, and;
- Inaccurate pavement condition forecasts.

The NCHRP report 523 notes that from the 1960s through the 1970s, during the decade of the expansion of the Interstates, state transportation agencies had programs focused around construction. By the 1980s the focus changed to pavement preservation and preventive maintenance. The report states that the "analysis of data shows that available funds were allocated to treating pavements on a "worst-first" basis. This resulted in a decline in the total number of miles that could be treated because of a decline in the overall condition of the pavement network". This is not to say that agencies have not implemented preventive maintenance. Agencies that have implemented specific preventive maintenance programs to address risks due to pavement failures and poor pavement conditions have seen good long term results.

One strategy that the FDOT has effectively implemented to proactively manage risk to assets is by proactive preservation and maintenance of transportation assets. As shown in Figure 7, the FDOT approach resulted in consistent good condition of infrastructure assets.

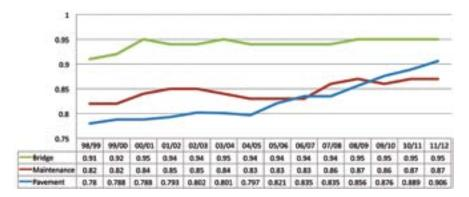


Figure 7. FDOT Bridges, Pavements and Roadway Assets meeting performance goals.

TAM programs are generally intended to achieve major organizational goals. They tend to be complex, their success is reliant on many functions, and they tend to cut across organizational silos. As such, TAM programs can be at risk because of multiple factors including program type, environmental factors, and program complexity. Management of asset risks at the program level takes into account the impact of other programs and risks due to changes to resource allocation and competition for limited resources, changes to the program's priority in relation to other programs, organizational strategy issues and the political environment. Examples include:

Lack of internal support or authority for TAM at the program level;

- Lack of staff or resources for complex TAM tasks;
- Lack of sufficient internal infrastructure such as data systems and asset inventories, and;
- Overall lack of adequate funds for asset programs.

Lack of necessary resources to address infrastructure program needs is a common concern for most DOTs and several have found innovative ways to address these challenges.

Illinois DOT

Working with FHWA and the agency leadership, the Illinois DOT has implemented a method to manage and focus on high-risk bridges. This program allows the DOT to inspect a large number of bridges that meet a list of criteria for bridges at "no" risk at 48-month intervals instead of at 24-month intervals. This in turn allows the agency to reassign and allocate more resources to focus on inspection of the high risk bridges.

Washington DOT

Another example of risk management in addressing the lack of resources in the bridge inspection program can be seen in a set of practices implemented by the WSDOT Bridge Preservation Office to manage risks to bridges. The DOT has practices similar to those used by Illinois for "no" risk bridges. The agency applies specific criteria for inspection of bridges and bridge components that allows it to move resources from inspecting structures at "no" risk to others at differing levels of higher risk based on a range of condition ratings. The agency's risk management strategy also includes the requirement for the inspection team leader training to be taken every three years. The team leaders also have to be licensed Professional Engineers in the State of Washington.

UDOT

The Utah DOT that operates a mature, sophisticated asset management program had to make tradeoffs based on its risk tolerance when addressing management of assets across its Bridge and Pavement Preservation Programs.

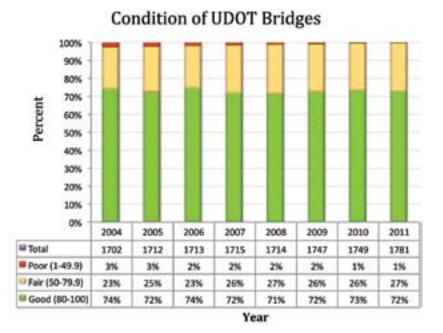


Figure 8. Bridges rated in fair condition remain because of Preservation and bridges rated in good condition are increasing due to new construction. SOURCE UDOT

Figure 8 shows the Utah Bridges in fair condition remaining unchanged due to preservation efforts and those in good condition increasing after 2007 due to new construction. While Figure 9 shows the impact of some tradeoffs the agency had to make to accommodate the funding limitations that affected the lower-volume level 2 pavements. It shows that the agency was unable to preserve and improve all asset classes and had to take declining conditions on its rural level 2 pavements to preserve its existing bridges and higher priority pavements and continue construction of new bridges.

Level 2 System Ride Quality—forecasted with 10 million/year (2,735 miles)

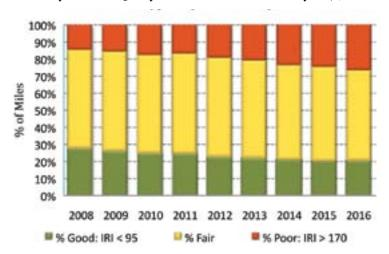


Figure 9. Based on funding projects Level 2 Pavement conditions continue a downward trend.

Risk Management of Bridge Programs

A major program risk that transportation agencies face is due to the large number of aging bridges and risk of bridge failures. Most DOTs have Bridge Program Managers responsible for the monitoring, inspection and maintenance of bridges. They also prioritize bridge projects based on the overall health of the bridge. Some of the reasons identified for the bridge risks that agencies face are:

- Large numbers of aging bridges are still in use;
- Lack of close correlation between funding and performance of bridges;
- Lack of funding as well as the lack of a focused and a sustainable bridge program, and;
- Increased costs to sustain the bridge inventory in good condition.

The NCHRP 397 report notes that "The collapse of the I-35 W Bridge in Minneapolis in August 2007 catalyzed a number of more far-reaching national level influences on future directions in bridge program management." The report states that the bridge collapse led to a review of decision making and identification of program level risk management strategies in the Highway Bridge Program (HBP). This included:

- Dupdates to the Federal Highway Bridge Program decision making and how the National Bridge Inspection Standards sufficiency and deficiency ratings are applied as program criteria;
- A comprehensive review of National Bridge Inspection Standards and oversight of structurally deficient bridges;
- ▶ FHWA oversight of the National Highway System bridges nationwide, and;
- State DOTs having some more flexibility in use of federal bridge funds to correct structural deficiencies.

Addressing the same risks, the U.S. Government Accountability Office (GAO) report on the Federal Highway Bridge Program, a program that provides funding to states to improve the condition of their highway bridges, recommended that "ways to align HBP funding more closely with performance be done to support a more focused and sustainable bridge program". Some of the strategies that agencies are considering in addressing risk management of bridge program are:

▶ Ensuring that good bridge inspection data is used in decision making. For example, NCDOT has quality checks on the bridge inspection data that it uses as input for decision making.

- Formal risk management is becoming an integral part of managing bridge assets.
- Since bridges are complex structures with multiple components and failure of nonredundant components can have significant negative implications, agencies are moving towards using management systems and higher computing power to analyze, compare and contrast the large numbers of bridges and bridge components to assist with decisions on prioritization and trade-offs. Several DOTs are developing trade-off analysis tools to assist them in making trade-off decisions.
- Agencies are linking bridge program funding decisions to the types and number of deficient bridges and replacement, rehabilitation and maintenance priorities.
- Agencies are linking prioritization to acceptable levels of bridge program risks.
- Bridge inspections are being linked to risk factors. For example, some DOTs (Michigan DOT, Illinois DOT, and Washington DOT) inspect high risk bridges more frequently and more thoroughly than required by federal law.

An example of proactive program level risk management for bridges is reflected in the Florida DOT operating policy to "Program for construction, all structurally deficient bridges and bridges posted for weight restriction within 6 years of deficiency identification". The policy also requires that all other bridges "which require structural repairs but which are more cost effective to replace" are to be replaced within 9 years of deficiency identification. Another proactive risk management of the program is evidenced in the Florida DOT's funding prioritization that requires that first priority

on Bridges off the State Highway System and off the Federal Aid Highways be given for the bridge inspection program.[xxii]

Some agencies such as Virginia DOT, Caltrans and Oregon DOT have program level risk management strategies and tools that enable agencywide monitoring of seismic activity and strain in load or fatigue, scours of bridges and bridges experiencing relative rapid settlement due to mine subsidence and other reasons. An example of tapping **technology** to track bridges at high risk is done by the Idaho DOT using its "Bridge Watch" system. The DOT uses hydrologic gauges in streams and advanced weather prediction to identify storms that could create scour risks. While bridges with good waterway adequacy and channel protection or low traffic and shorter detour lengths are considered low risk, bridges over water with unknown foundations are considered high risk and are tracked closely. The system tracks high risk assets and alerts agency personnel enhancing the coordination across the agency and facilitating agency-wide consistent response to high risks.

Program Level Governance Risks

Another program risk that agencies have to consider is that caused by governance issues. In many state transportation agencies, program management is centralized, program policies, standards and procedures are developed centrally, and guidance for application to all projects within the program is provided to the districts. Managing risks at the program level facilitates the consistent application, implementation and management of policies, funding mechanisms and procedures to all projects in the program.

For example, well documented best practices for Pavement Preservation recommend strategies that consider the pavement type and functional class in the decisions regarding the application of treatments. It also recommends specific times in the life of the pavement when treatments should be applied to get the longest useful life with the lowest-possible life-cycle cost. This can be seen in Figure 10 which shows UDOT's approach to extending pavement life through systematic preservation and timely pavement treatments.

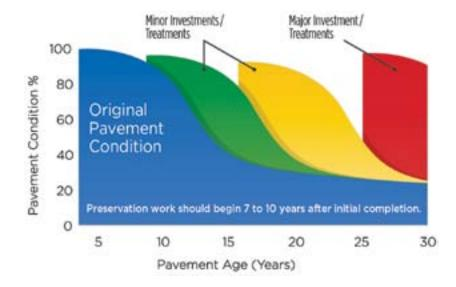


Figure 10. UDOT's Approach to Extending Pavement Life through Timely Preservation and Treatments. Source udot

By applying the pertinent strategies consistently across all pavements, an agency can effectively and efficiently manage the risk of pavement failures. However, if decentralization and/or delegation of responsibility lead to different agency districts or regions applying pavement treatments at points in the life of the pavement that differ from those recommended, then managing risk of pavement failures becomes more complex. Other risks factors to consider are 1) the lack of clear governance as to who is responsible for managing the assets, and 2) the lacks of coordination between units as

to who will deliver the program, e.g., monitor, treat and manage the assets.

Program Level Forecasting Risks

Another program level risk that agencies are grappling with is the inability to do reasonably accurate forecasting. Understanding the past, current and future condition, performance and overall health of transportation assets is important to forecasting potential risks. The NCHRP 397 peer exchange report on data and information noted that "although usefulness of forecasting became clear, the reluctance of decision makers to rely on models was a contradictory theme, motivated by concerns about model complexity and obscurity and risk of forecasting errors". A survey of state DOTs shows that Pontis, the AASHTO Bridge Management Software, is primarily used by states as an inventory system and not for forecasting scenarios or projecting bridge related risks. A 2011 FHWA survey showed that more than 70% of state DOTs did not use any form of Bridge Management Systems to track performance or predict future bridge conditions. They attributed these shortcomings to 1) lack of staff; 2) lack of dedicated funding; 3) lack of training; and 4) lack of upper management support. To address some of these issues, FHWA has identified assisting states with training, providing dedicated funding, and initiating discussions with DOT upper management as focus areas to mitigate some of the program risk to bridges. AASHTO is also trying to assist states by updating Pontis to make it more convenient for states to do bridge related risk analysis.

Data Access Risks to Programs

Agencies are facing program risks due to lack of easy access to reasonably priced, good quality data: a critical input to transparency in decision making that is being demanded of transportation executive by congress and the public. On the issue of data, the Office of Inspector General in its findings of FHWA's implementation of risk based bridge inspection, noted that the, "lack of detailed bridge data limited efforts to identify bridge safety risks".[xxiii]

Data program risks have been discussed by DOTs since the early 1990s. A 2010 FHWA report titled, "Data Integration Challenges" details the need for data integration and the benefits of integrated decision-making—how it supports core TAM needs. The report also identified the many challenges to data integration faced by transportation agencies. Informed TAM decisions rely on data and though state and federal transportation agencies understand the importance of data and the risk to data programs, with critical infrastructure needs competing for limited resources, addressing data program risks continue to be a lower priority for DOTs. Since risks about data, data collection, business intelligence and information have been discussed at length in other publications, this report will not go into more detail, but note that these issues pose risks to decision making and can be systematically addressed at the data program level.

Skilled Personnel Risk

An important risk that is becoming a necessity in transportation agencies is the lack of skilled personnel to conduct risk analysis. Transportation agencies will need to understand the application of risk management at multiple levels. This will require agencies to develop the additional skills needed to successfully extend risk management routinely used by agencies at the project level to the program and enterprise level. The techniques and practices of risk management—risk identification, assessment and analysis, mitigation and planning, and monitoring and updating used in project level risk management are applicable to managing the risks at the program level, corporate level, as well to other levels in an

agency. Thus, with the availability of necessary skilled professionals, successfully applying risk management to the program level is an accomplishable task.

Minnesota DOT: Trail Blazing in Implementation of Holistic Risk Management

In recognition of the significant strides made by MnDOT in implementing a formal risk management program, this report discusses some of highlights of the MnDOT implementation to provide an appreciation to other DOTs interested in understanding the approach. The information presented will enable these peers to selectively follow-up on specific areas that may be of interest to their own DOT risk management implementation efforts.

Minnesota DOT is one of the agencies in the process of implementing a holistic approach to asset based risk management. Figure 3 represents the different levels at which the agency is implementing risk management.

To ensure agency-wide consistency in understanding and identifying different types of risks and in implementing risk-based asset management, the DOT's

Risk Management office has developed detailed definitions of risks, identified and documented five levels of risk impacts (shown in the Text Box 1) and four levels of risk response strategies.

In 2010, the DOT conducted a series of Risk Assessment and Strategic Recommendation (RASR) Workshops. The outcome is a statewide perspective of risk and strategy for five major programs that included *Regional and Community Investment priorities, Mobility, Bridge Preservation, Pavement Preservation, and Safety.* The workshops also resulted in the creation of Plans to manage likely and impactful

The Minnesota DOT risk impact is categorized into five levels as follows:

1. Little noticeable impacts on the system

- a. System works in almost similar fashion
- b. Little or no public pressure
- c. Public mostly unaware

2. **Some noticeable impacts** on the system

- a. System has some noticeable difference in performance although localized
- b. General complaints exist
- c. Public beginning to become aware (mostly accepts)

3. Noticeable impacts on the system performance

- a. System is impacted and portions of system performance is poor
- b. Problems becoming more widespread
- c. Complaints are slightly more than localized and some intense
- d. Public aware of the problem, especially involved stakeholders and questions capabilities

4. **Somewhat large impacts** to overall system performance

- a. System is impacted and large portions of the system is performing poor
- b. Complaints are regional throughout the District and becoming intense
- c. Public is well aware and are concerned about problem and/or of financial stewardship

5. **Catastrophic impact** to the overall system performance

- a. System is largely impacted and overall in poor condition and not performing
- b. Complaints are widespread, intense and common
- c. Public has lost most trust and confidence in MnDOT—upset and questions intent, integrity, performance priority setting, and capability of the Department.
- d. MnDOT will see re-organization or changes, and costly to recover from

program risks. These Plans were then used by each district to identify risks, develop risk tolerance levels and risk management strategies.

Figure 11, shows the Minnesota DOT's approach to risk-based performance planning for management of assets. The figure shows that as the investments decrease the performance of the asset drop and the risks increase. The risk-based planning considers the likelihood of event occurrence, the impact of risk on assets and the impact to the agency's ability to meet different levels of asset performance.

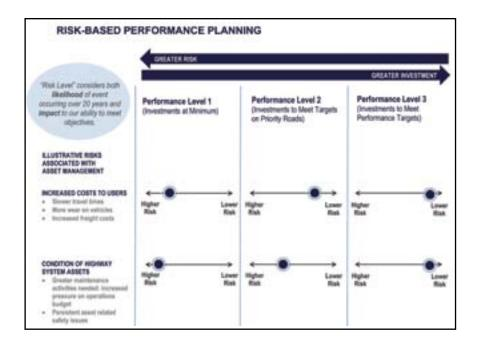


Figure 11. Risk based performance planning showing increasing risk and cost to users, and lower condition of highway asset as investment levels decrease.

MnDOT Program Level Risks and Mitigation Strategies

Figure 12, shows the average risks to various MnDOT programs. It shows risk to the bridge program dropping to the second lowest as a result of the agency's intense focus on the bridge program since 2007. However the risk to the Principal Pavements has risen to the highest. To address these high pavement risks, the DOT developed a detailed plan to move resources systematically for a fixed period of time from low risk programs to the higher risk Principal Pavements. Thus working with the limited funds available, the agency is proactively addressing the risk to the Principal Pavement program.

The DOT has also proactively engaged its agency personnel in identifying risks and in developing and implementing risk mitigation strategies when necessary. In determining program level risks, MnDOT districts are requested to look at

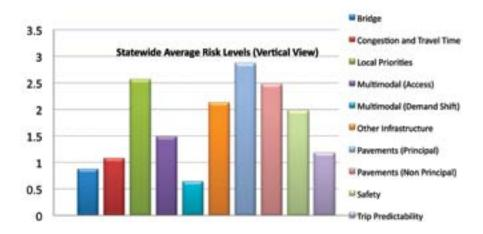


Figure 12. MnDOT Program Risk Management. SOURCE: MNDOT

the probability that an event will 1) occur in the next 10 years, 2) is currently occurring, 3) if the occurrence is every day and 4) if there is some certainty that the event will occur at all. This information is used to estimate the likelihood of the risk occurring.

Risk-Based Asset Management

The Figure 13 shows the graphical representation of the risk analysis that considered the risk probability and impacts to major programs in one of Minnesota DOT's districts. A similar exercise is conducted in all eight districts and the metro region.

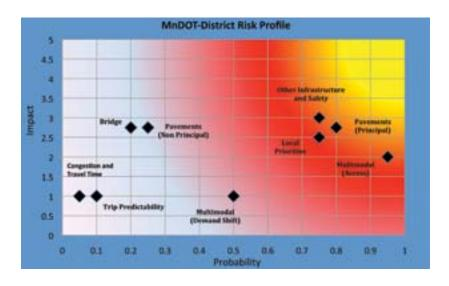


Figure 13. An example of a MnDOT District Risk Profile.

The agency has identified four Risk Response Strategies (RRS) for risk mitigation. These are shown in Text Box 2. Using the detailed and summarized agency-wide risk analysis and the RRS strategies, the agency is able to develop detailed risk mitigation to address the identified risks and is better prepared to direct resources to the districts and

programs where risk mitigation is necessary. Minnesota DOT notes that programs tend to have different levels of risk tolerance. Risk treatments and risk responses are tailored to address these different levels of risk tolerances.

MnDOT Definition of Risk Tolerance

Are the specific risk levels beyond which the DOT will not knowingly go over under any circumstances? Published widely, risk tolerances establish absolute limits of acceptable risk and risky behaviors.

The Minnesota DOT identifies the following four **Risk Response Strategies (RRS)**

- 1. **Avoidance:** Remove the opportunity for the risk event to happen. This is normally the strategy of last resort. For example, avoiding a high risk right-of-way option when developing a roadway.
- 2. **Transfer:** Transferring the consequences of a risk event to someone or something else. For example, having contractors take liability insurance for design-build-financing projects
- 3. Mitigate: Taking a series of actions to lessen the impact or likelihood of occurrence of the risk event. Investing in proactive pavement preservation and maintenance to ensure that the pavement does not degrade to a point of requiring complete rehabilitation.
- 4. **Acceptance:** Accepting the risk. This is normally done for risks that are acceptable or whose impacts are understood and can be tolerated. An example is when resource constraints necessitate the less frequent clearing of snow on lower volume roads.

By engaging agency personnel and establishing a formal process of identification, assessment, analysis, prioritization and risk management, Minnesota DOT is steadily gaining agency-wide buy-in while ensuring some agency-wide consistency in program level risk management. A formal process helps the agency understand the options available, the impact of its decisions and the appropriate trade-offs that can be made at the program level. It also helps the agency proactively communicate decisions and consequences to the stakeholders, the employees and the public.

Risk Management at Project Level

The TMR Risk Management Framework states that, "Project risks should be considered at the commencement of every project by identifying risks that may impact the outcome. The object of risk management is to keep the project's exposure to an acceptable level." [xxiv]

In the United States, because the public relates to and understands projects more easily, projects have received more public attention and scrutiny. This has led to more formalized management of projects resulting in mature project risk management practices in DOTs. As a result, addressing project level risks is routine to DOTs. The most common risks to projects that DOTs have been addressing are associated with scope, schedule, quality and budget creep.

Because project-level risk has been documented thoroughly in other reports, this report will address how project risks can rise to the level of a program risk. This occurs when a group of very important projects that collectively achieve a major department objective are threatened by cost, scope or schedule risks that threaten the entire program of projects. Management of the entire program can reduce risks to the program overall and to the individual projects within it.

Ohio DOT

The Ohio DOT in 2005 developed a project risk management and monitoring system called Jobs & Progress Performance Management System (JPPMS) that tracked risks to high profile projects due to cost, schedule and scope changes. The agency had a detailed Project Development Process that included milestone activities. For each project, the "expected" cost, schedule and scope were compared to "approved" baselines and color coded red, yellow, green and no color, respectively, based on levels of risk ranging from high, medium, low, to no risk. The color coding highlighted the risk and triggered communication at the project level. This triggered close monitoring of risks at the project level. Unaddressed risks got escalated to the district and senior leadership as expected risk tolerance limits were exceeded. The escalation continued from the project manager to the district deputy director to the Assistant Directors responsible for project development and delivery.

The ownership and responsibility for risk management escalated up the agency hierarchy and depending on the level of risk tolerance exceeded, action was taken by different levels of agency personnel.

Figure 14 (see next page) shows the risk due to cost at the project level for 69 scheduled items and 185 Scope and factors for a project. These risks were further summarized to show the risk at the district and the state level as shown in the Figure 15 (see page 49).

The risks at the project level were summarized to the district level. These in turn were summarized to show the project risk at the state level. Figure 15 shows the risk summarized at the district and state levels. The risk management included reports and alerts at the project, district and the agency leadership levels to trigger risk mitigation beyond an acceptable level of tolerance.

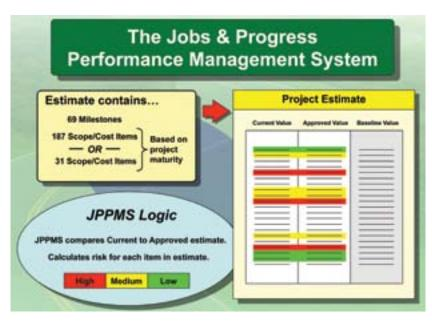


Figure 14. Risks to Projects due to Cost as shown in JPPMS. SOURCE: ODOT

Other examples of road project risks that DOTs address on a routine basis include:

- Delay in getting necessary project right-of-way access;
- Not getting timely environmental clearance;
- Material price increases leading to cancellation of scheduled projects;
- Issues with integration of new projects with existing assets, and;
- Issues due to suboptimal design.

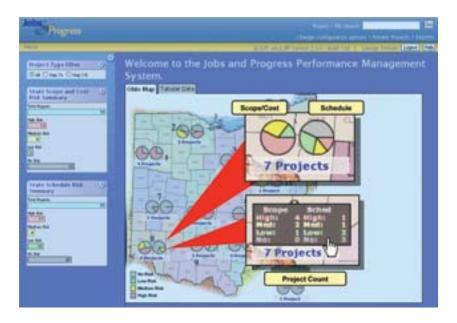


Figure 15. Summary of Project Risk at the District and State levels as shown in JPPMS. SOURCE: ODOT

Risks at Asset Category and Individual Asset Levels

Besides addressing risks at the agency, program and project levels, agencies also can address risks at the **asset category**, **the individual asset and at the operational** levels. The risks at the asset category level are risks to the entire category of assets such as to the category of roadway assets that include pavement markings, signs, culverts, guardrails and other roadway assets. Majority of the risks associated with high profile and priority assets such as bridges and pavements get addressed at the program level. However specific bridges that are at high risk because of specific criteria such as age, traffic volume, location and structural or other deficiencies that may not get addressed at the program level may get addressed at the asset category level as well.

Similarly, specific pavement sections of the road network at risk of failure due to structural issues or traffic loading may get addressed at the pavement asset category level. Risks to roadway assets such as guardrail, pavement markings and signage are more often addressed by agencies at the asset category level.

For example, Utah DOT has a systematic approach to analyzing the condition, risk level and performance of its high priority roadway assets. Steps in the agency's management of each of these roadway assets include:

- Periodic, systematic and consistent collection of asset performance and condition data;
- Establishing a range for acceptable performance and condition for each category of asset. This range is also an indication of risk acceptance or risk tolerance for that category of asset. For example, acceptable range of retroreflectivity in pavement markings indicates the expected performance as well as the level of risk that the agency will tolerate for pavement markings;
- Analyzing the performance and condition data;
- Developing and implementing a routine maintenance plan to keep all the assets within the acceptable risk tolerance;
- Developing an action plan to address the condition and performance of assets that are beyond the risk tolerance established by the agency, and;
- Assigning the responsibility and ownership of implementing maintenance and replacement strategies for

the assets not meeting the agency's risk tolerance criteria to agency maintenance personnel.

Individual Asset Risks

These are risks to specific assets such as risk to a specific bridge or to a specific section of a pavement. The focus on individual assets often occurs when the asset exceeds the limit of risk tolerance expected of it. Though the mitigation treatment for the individual assets may differ, the steps to manage these risks are similar to those at the asset category level. Often policy decisions that affect all assets in that category are made at the program level. These are then customized for individual assets as necessary. The size of these individual assets that are receiving the treatment often dictates whether or not the implementation effort will be tracked as a project.

In some DOTs, districts analyze the pavement condition and performance data and identify specific pavement segments that may need treatment such as crack sealing or thin overlays. Based on the analysis, treatment plans are developed to address specific issues identified for the segments. For example, specific drainage structures may need lined, cleaned or other maintenance work done.

The approach to risk management of individual assets is similar to risk management of projects. Similar to projects with high risks, assets at high risk often have detailed risk management plans that closely monitor the level of risk and proactively manage the risk. Management of risks at the individual asset level may include criteria for performance. For example, in the case of risk of an older, structurally deficient bridge, the strategy may involve proactive maintenance to keep the bridge condition within an acceptable risk tolerance level and when the cost of the maintenance exceeds acceptable amounts and the risk of failure exceeds

acceptable limits, the risk management strategy may dictate that the bridge be replaced.

As discussed earlier, risks at each of the levels discussed can escalate up or trickle down to other levels. Risks at an agency level can cascade down resulting in risks at the asset category and individual asset level and vice-versa. Formal risk mitigation should trigger actions at other appropriate levels to contain the impact of these risks to other levels.

Operational Risks

The other category of risk that DOTs face is operational risk. Operational risks often occur due to breakdown or lack of systems, procedures, processes or technology and lack of acceptance of changes that affect normal business operation. This includes:

- a. Burdensome processes that are ignored or are not fully implemented;
- b. New or untrained staff;
- c. Informal operational procedures;
- d. Incomplete, inaccurate or poor data and data systems;
- e. Inaccurate or incomplete asset performance and condition information or assessment, and;
- f. Inaccurate forecasting models and lack of necessary business intelligence.

This report is specifically focused on risks to assets and hence will not discuss operational risk in more detail.

Conclusions

Effective and sustainable management of assets inherently includes the proactive management of risks to the asset. It assumes that management strategies and techniques are being applied to eliminate, avoid and where avoidance is not possible, minimize risks to the performance, condition and longevity of assets. This approach is common in private industry and is also a requirement for transportation agencies in Australia and New Zealand.

Risk management, like Asset Management, can cascade through the different levels of an organization's hierarchy from the agency level to individual assets. As in asset management, risk management steps at each level help to identify, plan, analyze, assess, monitor, manage and mitigate risks and continuously improve upon the success of the past efforts.

Transportation agencies manage complex dispersed infrastructure assets and capital facilities that are integral and important to the day-to-day functioning of commerce and the travelling public. Failure of these assets that impact the safety or cause major disruption is not an acceptable option.

To extend the cost effective productive life and safe use of transportation assets, risk management can be institutionalized through policies, assigned responsibilities, documented processes and training at the agency, program, project, and asset level. Risks at all levels can be well coordinated and clearly communicated. Appropriate triggers, escalation processes and action plans can be put in place.

The United States now has a Federal requirement to implement risk-based asset management. Even without this requirement, the benefits of risk management are becoming increasingly apparent to U.S. transportation agency executives.

As demonstrated internationally, risk management can add an important new dimension to asset management by helping agencies anticipate and mitigate risks and capitalize upon opportunities.

A New Zealand Study of Risk Management Best Practices, noted that the benefit of Risk Management Frameworks (RMF) is that they capture the knowledge about risks "that existed in the heads of experienced staff" [xxv] but were not formally documented. They trigger the planning and documentation of addressing the risks through formal risk plans. These plans also made it easier to communicate the agency's risk management approach to the public.

Formal risk management and governance may necessitate the additional development or acquisition of new tools and training of agency personnel. It may also catalyze the development of new models of management where agency staff assume ownership and take responsibility for managing risks. An agile workforce with risk leadership skills may result in new and innovative approaches to risk management. This may result in improved TAM processes, increasing the cost effective useful and sustainable life of transportation assets

Risk management can improve the decision-making process for:

- a. Setting strategic direction;
- b. Developing and evaluating programs;
- c. Developing projects;
- d. Managing transportation assets;
- e. Entering contracts with the private sector, and;

f. Conducting the operational and administrative activities necessary to holistically and efficiently manage a transportation agency and deliver a cost-effective, sustainable transportation network to the current and future stakeholders and users.

As explained by experts in the field of "Innovation Adoption", peer testimony is one of the factors that catalyze the adoption of innovations. This report has provided multiple examples of the application of risk-based asset management by international and U.S. transportation agencies to facilitate the adoption of these innovations that address common risk-threats to assets in DOTs. The expectation is that as DOTs read the report and the examples discussed, they will be able to relate the challenges they face to those discussed in the report and be comfortable in adopting strategies that apply to their agency situations.

The rigorous process of risk identification, assessment, analysis, mitigation, allocation, monitoring, and updating allows for a more transparent and informed allocation of risks at the project, asset category, program and agencywide level. Risk management can serve as an important adjunct to asset management that aligns the agency's efforts to the risks that create the greatest opportunities and threats.

ENDNOTES

- i. Risk Management Framework, Transport and Main Roads, Queensland Government. 2011, Page 5.
- ii. Risk Management Process Manual, 2004, Assurance and Compliance Manager, Transit New Zealand.
- iii. Queensland Government, Guide to Risk Management.
- iv. Department of Transport and Main Roads Annual Report 2010-2012 Volume 1 of 2, Page 142.
- v. The Secretary Department of Treasury and Finance, Victorian Government Risk Management Framework, March 2011, Melbourne, Australia, Page 29.
- vi. New Zealand Transport Agency, State Highway Asset Management Plan 2012-2015.
- vii. Curtis, D'Angelo, Hallowell, Henkel, and Molenaar, "Transportation Agency Enterprise Risk Management", Aug 1, 2011. Page 12.
- viii. Case Studies and best-practices guideline for risk management on road-networks, September 2010, New Zealand Best Practices Study.
- ix. NCHRP 20-24 (74) AASHTO, Executive Strategies for Risk Management by State Departments of Transportation.
- x. By WSDOT for FHWA, Climate Impacts Vulnerability Assessment, 2011.
- xi. Surface Transportation Reauthorization Legislation in the 112th Congress, by Congressional Research Service, dated Dec 14, 2011.
- xii. http://www.fhwa.dot.gov/policyinformation/statistics/2010/mf202.cfm.
- xiii. Mote, Idekar, Figliozzi, Lee and MacArthur, Climate Change Impact Assessment for Surface Transportation in the Pacific Northwest and Alaska.
- xiv. Storm-related closures of I-5 and I-90: Freight
 Transportation Economic Impact Assessment Report,
 Winter 2007-2008

- xv. Federal Highway Administration Risk Management, Corporate Risk Assessment, December, 2010. Pages 4-10.
- xvi. Queensland, Transport and Main Roads, Program Risk Management Practice Guide.
- xvii. PMI, Program Risk Management.
- xviii. Total Asset Management Manual, NSW Government Asset Management Commitee.
- xix. FHWA, Our Nation's Highways: 2011.
- xx. FHWA, 2010 Status of the Nation's Highways, Bridges, and Transit: Conditions & Performance.
- xxi. NCHRP Synthesis 397-Bridge Management Systems for Transportation Agency Decision Making.
- xxii. September 20, 2007, Florida DOT Policy on Bridge Replacement and Rehabilitation Funds.
- xxiii. National Bridge Inspection Program: Assessment of FHWA's Implementation of Data-driven, Risk-based Oversight, Federal Highway Administration, Report Number: MH-2009-013, Date Issued: January 12, 2009.
- xxiv. Risk Management Framework, Queensland Government Transport and Main Roads, Page 11.
- xxv. Hill, et al, Case Studies and Best Practices Guidelines for Risk Management on Road-Networks, September 2010.

Additional information is available from the following:

Nastaran Saadatmand

Asset Management Program Manager Office of Asset Management Federal Highway Administration 1200 New Jersey Avenue, SE Washington, DC, 20590 (202) 366-1337 nastaran.saadatmand@dot.gov

or

Stephen Gaj

Leader, System Management & Monitoring Team Office of Asset Management Federal Highway Administration 1200 New Jersey Avenue, SE Washington, DC 20590 (202) 366-1336 stephen.gaj@dot.gov

Prepared by:

Shobna Varma Starlsis Corporation

In association with:
Gordon Proctor
Gordon Proctor & Associates, Inc.

Office of Asset Management Federal Highway Administration 1200 New Jersey Avenue, SE Washington, DC 20590