## DOT/FAA/AM-93/6

Office of Aviation Medicine Washington, D.C. 20591

# Comparison of Portable Crewmember Protective Breathing Equipment (CPBE) Designs

Bruce Wilcox, Jr. Garnet McLean Harvey England, Jr.

Civil Aeromedical Institute Federal Aviation Administration Oklahoma City, Oklahoma 73125

April 1993

Final Report

This document is available to the public through the National Technical Information Service, Springfield, Virginia 22161.



# **NOTICE**

This document is disseminated under the sponsorship of the Department of Transportation in the interest of information exchange. The United States Government assumes no liability for the contents or use thereof.

			тесплісаї нерог	t Documentation Pa		
1. Report No.	Government Accession No.		Recipient's Catalog No.			
DOT/FAA/AM-93/6						
Title and Subtitle			5. Report Date			
Comparison of portable crewmember protective breathin (PPBE) designs		•				
			6. Performing Organization	n Code		
7. Author(s)	· · · · · · · · · · · · · · · · · · ·		Performing Organization	n Report No.		
Bruce Wilcox, Jr., Garnet McI	d, Jr.					
9. Performing Organization Name and Address			10. Work Unit No. (TRAIS)			
Office of Aviation Medicine						
Federal Aviation Administration	n					
800 Independence Avenue, S.	W.					
Washington, DC 20591						
<b>G</b>			11. Contract or Grant No.			
12. Sponsoring Agency name and Address			13. Type of Report and Pe	riod Covered		
Office of Aviation Medicine						
Federal Aviation Administration						
800 Independence Avenue, S.	w.					
Washington, DC 20591						
			14. Sponsoring Agency Co	ode		
			The spondorming rigority of			
15. Supplemental Notes						
16. Abstract						
CPBE presently certified for tra	ansport category aircraft	employ 3 typ	oes of oxygen produc	ction systems:		
chlorate candle, potassium sup-	eroxide, and compressed	oxygen. CP	BE performance was	s evaluated to		
expose significant differences b	pased on this distinction.	CPBE tests	employing humans w	vere conducted in		
accordance with FAA Technica						
carbon dioxide concentration, i			• • •			
ground level (1,300 ft) and cab	•	•	_			
, , ,	* 1	•		-		
oxygen level of at least 59% an						
internal temperature and humidity were found. Performance at altitude generally paralleled these findings.						
Oxygen and carbon dioxide levels provide little discrimination about the relative merits of particular CPBE.						
However, differences in the wearability of CPBE, based on internal temperature, humidity, and weight,						
were dependent on the type of	CPBE oxygen production	n system.				
17. Key Words	18. Distribution Statement					
Crewmember protective breathi	Document is available to the public through the					
(CPBE)		National Technical Information Service, Springfield,				
`		Virginia 22161.				
		_				
19. Security Classif. (of this report)	20. Security Classif. (of this page)	Π	21. No. of Pages	22. Price		
LINCLASSIFIED	IINCI ASSIFIE		12			

Form DOT F 1700.7 (8-72)

# COMPARISON OF PORTABLE CREWMEMBER PROTECTIVE BREATHING EQUIPMENT (CPBE) DESIGNS

#### Introduction

Federal Aviation Regulation (FAR) 25.1439 establishes the requirement for crewmember protective breathing equipment (CPBE) aboard transport category aircraft equipped with Class A, B, or E cargo compartments. This equipment is to be used by crewmembers who must locate and fight onboard fires. The regulation also provides minimum design and operational standards, as codified in Technical Standard Order (TSO)-C116. The minimum performance standards include: 1) an oxygen (O<sub>2</sub>) partial pressure of 149 mm Hg measured at the trachea, 2) an overall test mean limit on carbon dioxide (CO<sub>2</sub>) of 4%, or 5% for any 2-minute period, at sea level, 3) a maximum internal temperature of 40° Celsius (C) wet bulb at an ambient temperature of 21°, or 50° C at an ambient temperature of 100° C, 4) a maximum inward contaminant leakage of 5% of the challenge gas level in the ambient atmosphere, and 5) a maximum breathing resistance of 3.5 inches of water from sea level to 8,000 feet above sea level (ASL). TSO-C116 also prescribes a test protocol to evaluate candidate CPBE. This protocol includes a 15-minute physical exercise profile to determine whether the system can provide the required breathable atmosphere during the anticipated fire-fighting workload.

Three American-made CPBE have been certified to meet the requirements of FAR 25.1439. All these CPBE provide adequate oxygen, and all incorporate means to eliminate CO<sub>2</sub> from the breathable gas supply. Elimination of CO<sub>2</sub> is required to prevent decreases in the pH of the blood, which is a component of a detrimental respiratory acidosis. This condition could induce a reflex action by the wearer to remove the CPBE, even in a dangerous, smoke-filled environment. Each CPBE design uses a different technique to remove the unwanted CO<sub>2</sub>. These 3 CPBE can be categorized 2 ways: 1) the type of oxygen production system, and 2) the type of hood design. Two of these CPBE use chemically-generated sources of oxygen; of these, one employs potassium superoxide (KO2) and the other uses a chlorate candle (KClO<sub>3</sub>). The other CPBE uses compressed oxygen

cylinders (COC) for the storage and delivery of the O<sub>2</sub>. The CPBE that use KClO<sub>3</sub> and COC are designed as closed systems, in which the exhaled breath mixes freely within the CPBE hood with the newly-generated O<sub>2</sub>. Thus, there is no partitioning of the supplied oxygen and exhaled gases within the CPBE. The other CPBE, which provides O<sub>2</sub> via the KO<sub>2</sub> system, has an open loop design, in which the exhaled breath is shunted outside the hood to provide a breathable atmosphere essentially free of exhaled gases. Each type of CPBE is described below:

- 1) The CPBE employing an open-loop design utilizes KO, to produce oxygen. Its structure consists of a hood with an oral/nasal mask located on the front visor inside the hood. The KO2 canister is mounted externally on the lower posterior portion of the hood. One-way valves in the oral/nasal mask connect with the KO2 canister through plastic tubing; exhaled gases are directed to the KO, canister, which converts the wearer's exhaled water vapor and CO, to O2. These are the balanced equations to this reaction,  $[4KO_2 + 3H_2O = 4KOH]$  $+3O_2$  and  $[4KO_2 + 2CO_2 = 3O_2 + 2K_2CO_2]$ . The newly released O2 is then scrubbed to remove any remaining water vapor and CO, before the O, is discharged into the hood. A small chlorate candle is also included to provide the O2 required immediately after donning, before the KO2 system reaches full activation. This CPBE weighs 4.0 pounds.
- The CPBE utilizing COC is a closed-loop system. This CPBE incorporates two such COC to provide the O<sub>2</sub>; one releases its oxygen within 20 seconds to quickly fill the CPBE very quickly, and the other releases its O<sub>2</sub> more slowly to replenish the O<sub>2</sub> within the CPBE and maintain the required duration of function. Packets of lithium hydroxide are attached around the lower inside lining of the CPBE to suppress the buildup of CO<sub>2</sub>. This CPBE weighs 3.2 pounds.

3) The CPBE utilizing the chlorate candle is also a closed-loop system. The KClO<sub>3</sub> is housed outside the CPBE on the lower posterior portion of the hood, as is the lithium hydroxide CO<sub>2</sub> scrubber. The CPBE is activated by pulling a pin on the housing; the KClO<sub>3</sub> is heated, releasing O<sub>2</sub> which is emitted continuously into the hood through a venturi nozzle. The venturi effect causes the atmosphere inside the hood to be drawn across the CO<sub>2</sub> scrubber, which emits its effluent back into the CPBE. This CPBE weighs 3.5 pounds.

While all these CPBE systems have proven effective in providing a breathable atmosphere for use in a hostile environment, the differences in design and mode of operation combine to produce a unique opportunity to evaluate the relative merits of specific CPBE technology. Such a comparison should include all the performance factors specified in TSO-C116, as well as more subtle considerations such as crewmember acceptance and CPBE wearability.

# Subjects

A total of 18 males and 9 females participated in the CPBE tests. Prior to each study, every subject was fully informed about the test procedure and objectives of the research. After this briefing, each subject executed informed written consent to proceed with the study. All subjects were in excellent health and generally well conditioned physically, as verified by a medical history questionnaire, a physical examination and an exercise stress test conducted using the workload profile for compliance with TSO C-116. The stress testing was conducted using a Jaeger EOS Sprint Pulmonary Function Monitor. Neck circumferences were measured to insure that the test subject sample ranged from the 5th percentile female to the 95th percentile male.

#### **Methods**

Equipment: The ground level tests were conducted in the Civil Aeromedical Institute (CAMI) challenge-gas test chamber and the 8,000 feet ASL tests were conducted in the CAMI research altitude chamber. A Bosch bicycle ergometer equipped with a medical monitoring system was used to effect the required subject workload. Two *Perkin-Elmer* medical gas analyzers were used to measure the levels of O<sub>2</sub>, CO<sub>2</sub> and Sulfur Hexafloride (SF<sub>6</sub>) challenge-gas. CPBE hood/mask internal pressure measurements were made with a Stathem pressure transducer, and internal CPBE temperature was monitored via a copper-constantin thermocouple. Acquired data were stored on microcomputer.

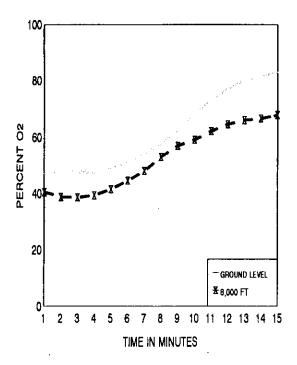
Ground Level Tests: The CPBE tests at ground level (1,300 feet at CAMI) were conducted on days subsequent to each subject's physical exam and exercise stress test. After electrocardiogram (EKG) electrodes used for medical monitoring during the test were applied, each subject was escorted to the test chamber, connected to the EKG monitor, and fitted with a blood pressure cuff. The subject was then seated on the bicycle ergometer and provided with the CPBE, which he/she then donned and activated. The chamber door was closed immediately, and the SF6 challenge gas was introduced into the chamber. Upon reaching a 1% SF<sub>6</sub> level in the chamber, the subject was instructed to begin pedaling the bicycle ergometer at the workload prescribed in TSO-C116 (see Table 1). To stress the CPBE neck seal to expose potential leaks, the subject had to move his/her head slowly from side-to-side and up/down; the subject was also instructed to recite the English alphabet aloud to simulate the effects of verbal communications on respiratory

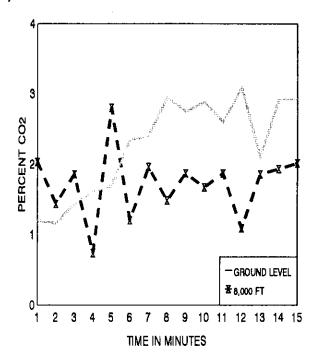
### Table 1

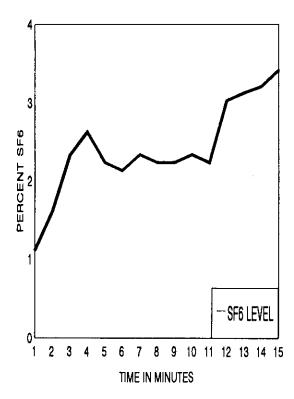
# **TSO-C116 Exercise Profile**

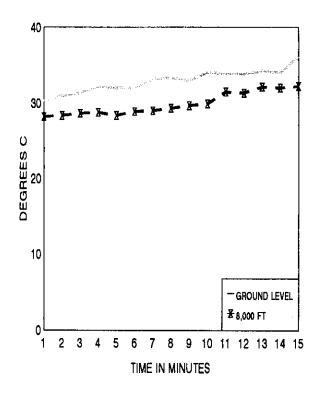
00 to 05 minutes - workload = .33 watts/Lb body weight 05 to 07 minutes - workload = .66 watts/Lb body weight 07 to 12 minutes - workload = .50 watts/Lb body weight 12 to 14 minutes - workload = .66 watts/Lb body weight 14 to 15 minutes - workload = .33 watts/Lb body weight

Figure 1
Potassium Superoxide System Results









functions. The gas levels in the challenge gas chamber were measured continuously during the test, while the level of SF6 in the CPBE was measured at one-minute intervals. Temperature and breathing resistance were also measured continuously.

At the conclusion of the test, the subject completed a post-test questionnaire that surveyed his/her acceptance and perceived wearability of the device. Appendix I provides a sample questionnaire.

Altitude Chamber Tests: The CPBE altitude chamber tests employed the same subjects and were conducted on a day following completion of the ground level tests. The tests were conducted at a simulated aircraft cabin altitude of 8,000 feet ASL. The bicycle ergometer, medical monitoring equipment, and medical gas analyzers were relocated to the altitude chamber control room, and the tests were again conducted in accordance with TSO-C116, except for the measurement of inward contaminant leakage using SF<sub>6</sub>, which could only be employed in the dedicated SF<sub>6</sub>-test chamber. All other measurements were consistent with the ground level tests.

#### RESULTS

All three types of CPBE performed in accordance with TSO-C116. For all CPBE, O2 concentrations ranged well above physiological requirements at 40% to 90%, indicating that the required O2 partial pressures at the trachea would easily be met. Carbon dioxide levels also remained well below the 5% limit for all CPBE. Inward contaminant leakage of the SF<sub>6</sub> challenge-gas remained within limits, indicating that the TSO requirements for limiting noxious gases produced by a fire would also be met. Among the different CPBE, internal temperatures proved more variable than any other measure; this circumstance can be traced to the design and operational differences in CPBE oxygen production systems. Similarly, the relative humidities present in each type of CPBE were dependent on the O2 production system. Internal breathing resistances were minimal in both closed-loop systems; the open-loop system also performed easily within the 3.5 inches-of-water requirement. Data specific to each type of CPBE are provided below:

# Potassium Superoxide

This system produced excellent amounts of O2, showing increases in the absolute oxygen values maintained within the CPBE during all tests at both ground level and at 8,000 feet ASL. The highest amount of O2 was found at ground level with an overall increase of about 10% above the measured amount at altitude. The CO2 levels also remained below a mean of 4% for both the hood and the oral-nasal mask for the duration of all tests. The mean inward leakage of the SF6 challenge gas inside the CPBE was 3.1%, and the SF<sub>6</sub> never exceeded the 5% maximum value during any test. The mean internal temperature of the CPBE for the ground level tests was 32.5° C dry bulb, and the mean dry bulb temperature for the altitude chamber tests was 30° C. These values easily met the 400 C wet bulb criterion. The breathing resistance of the device was well within the required 3.5 inches of water from sea level to 8,000 ft ASL. Figure 1 displays these results.

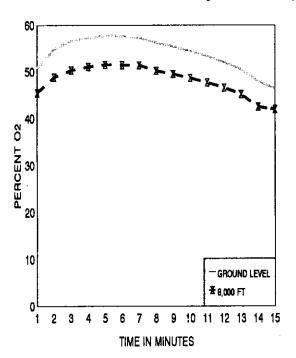
# Compressed Oxygen Cylinders

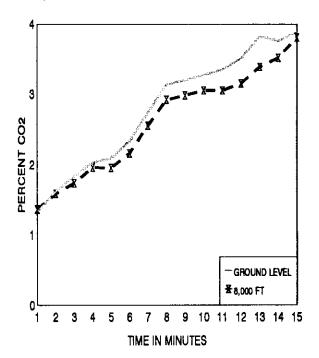
This system produced appropriate levels of O2 throughout all tests. The mean O2 value for the tests conducted at ground level was 55%; the mean for the altitude chamber tests was 45%. The levels of O2 tended to rise quickly for the first minute of each testing period and then leveled off for the duration of the test. The CO<sub>2</sub> levels for these tests were higher than for the other CPBE tested, reaching a mean of 3.5% (still well within limits). The levels of CO2 increased steadily during both the ground level and 8,000 feet test runs. The inward contaminant leakage of SF6 was well within the acceptable limits; the mean SF<sub>6</sub> level inside the CPBE was 3.1%. The mean internal dry bulb temperature at ground level was 38° C and the mean temperature at 8,000 ft ASL was 37° C. This difference was not statistically significant. The limit on breathing resistance was never approached at either ground level or 8,000 feet ASL; in fact, the highest pressures were attained initially because of the large amount of air within the hood. Figure 2 displays these results.

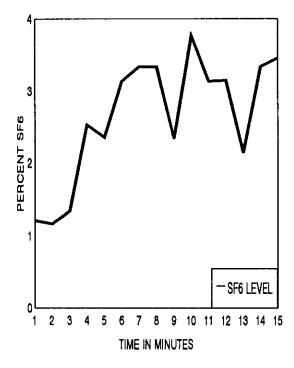
#### Chlorate Candle

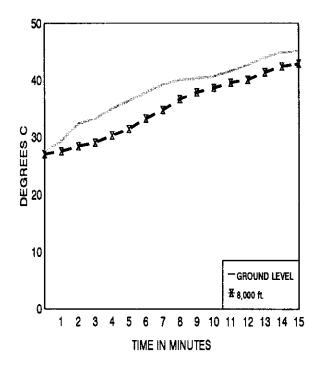
This system also produced appropriate levels of  $O_2$  for the duration of all tests. The mean value for  $O_2$  at ground level was 55%, and the mean level at 8,000 feet ASL was

Figure 2
Compressed Oxygen Cylinder System Results









45%. The levels of O<sub>2</sub> tended to rise steadily through the duration of the testing period. The amount of CO<sub>2</sub> measured at both ground level and 8,000 feet ASL was within limits, although during one particular test the CO<sub>2</sub> increased to about 4% during the highest exercise workload. The inward contaminant leakage of SF<sub>6</sub> reached a mean of 2.12%, but at no time did the inward contaminant leakage exceed the 5% maximum. The mean *dry bulb* temperature at ground level was 38.5° C, and 35° C was the recorded mean temperature at 8,000 feet ASL. Figure 3 displays these results.

### DISCUSSION

All three CPBE systems performed in accordance with TSO-C116. As such, there is little in the way of primary function to differentiate them. The ability of all three CPBE to deliver a breathable atmosphere during fire-fighting requirements is demonstrated. However, there are differences in the design of each system that contribute to the acceptance and wearability of the CPBE, depending on the physical characteristics, strength, and stamina of the intended crewmember. Although we do not formally present this data in this report, these relative advantages and disadvantages were indicated by evaluating each subject's post test questionnaire. These differences make the selection of any particular CPBE for potential use by crewmembers dependent on the design and operational characteristics of the CPBE.

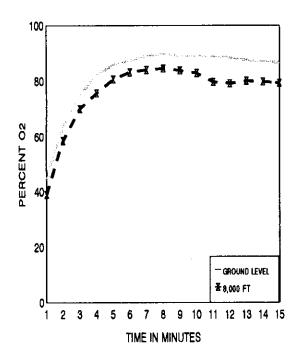
For example, the way a CPBE creates or controls its internal temperature is an important consideration. All of the CPBE tested had increasing temperatures over the course of all the test periods, and although no CPBE exceeded the temperature limit, the internal temperatures of the two closed-loop CPBE were found to be more uncomfortable. The higher internal temperatures were caused by several factors related to CPBE design and function. These include the method of oxygen production, the method used to eliminate CO<sub>2</sub>, and the fact that the closed-loop CPBE retains the exhaled breath of the wearer. The CPBE that provide O<sub>2</sub> by chemical reaction create heat as a by-product of those processes. The CPBE that uses COC does not have this problem. This gives the CPBE with storage cylinders an initial

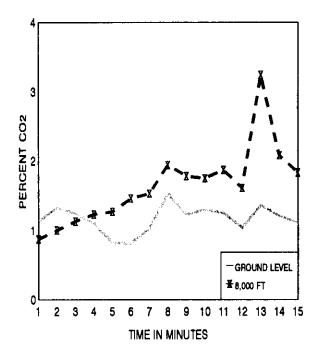
advantage, allowing very short-term users of CPBE to benefit from this design.

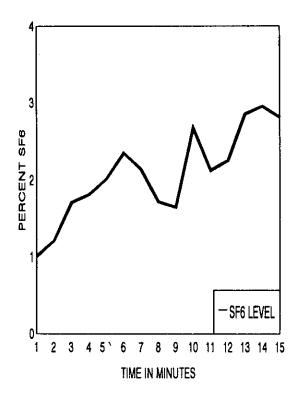
As the respiratory rate of the wearer increases with exercise large quantities of hot, humidified air are produced. In the CPBE with closed-loop designs this creates a larger heat load than that in the CPBE with the openloop design which vents the exhaled breath outside the CPBE. This problem is exacerbated in the CPBE that eliminate CO2 by an exothermic reaction with lithium hydroxide, as more CO2 is created and exhaled by persons who are exercising. Thus, the satisfactory performance of the closed-loop CPBE under resting conditions is degraded as the hot, humidified air raises the temperature above that of the open-loop design. As the moist hot air condenses on the inner surface of the CPBE, a problem with fogging is also created that could be detrimental to a crewmember trying to locate and fight an onboard fire. This effect occurred more readily in both closed-loop systems. Consequently, the openloop system which vents the exhaled breath to the outside has a decided advantage in regard to heat management and its related effects on visibility.

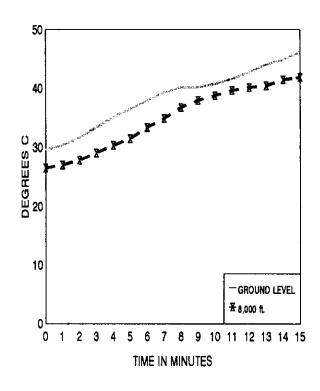
Another factor which should be considered is the effects that CPBE size and weight have on movement and dexterity of the wearer. Although all the CPBE are fairly bulky, the closed-loop CPBE with oxygen cylinders is the largest. However, it is also the lightest. This combination provides an opportunity to equip small frame crewmembers with less burdensome fire-fighting protection. This CPBE might not allow activities in as cramped a space as one of the heavier, but more compact, CPBE. The other CPBE also have their oxygen generators located on the exterior rear surface of the CPBE hoods, and this feature tends to elicit CPBE rotation when the wearer bends over. To mitigate this tendency, the closed-loop CPBE with the KClO3 system has a headband inside that restricts movement and the openloop CPBE with the KO2 system and the oral-nasal mask has exterior straps that bind the mask to the wearer's face when the CPBE is donned and activated. These features allow these CPBE to be worn in almost any attitude, although the weight of the oxygen generators on the back of the wearer's neck can produce the perception of being unbalanced.

Figure 3
Chlorate Candle System Results









#### REFERENCES

Use of these CPBE appears best suited to more large frame crewmembers. Thus, in certain aircraft, or with a certain crewmember compliment, proper CPBE selection could depend on these distinctions.

In conclusion, the ability to provide a highquality breathable atmosphere for the wearer is the one factor that all three CPBE share. The tests have shown that all the CPBE perform this primary function very well, and that the main differences in CPBE acceptability and wearability depend more on comfort and utility. These essential properties are highly influenced by the design of the respective CPBE oxygen production systems, which result in significant differences in such CPBE operational characteristics as internal temperature, humidity, outward visibility, weight penalty, and effective ergonomic size of the CPBE. These variables interact with the specific wearer, the duration of usage, and the environment to make selection of any particular CPBE a process that must consider all these variables to obtain the best operational outcome.

- 1. Department of Transportation/Federal Aviation Administration. Guidance for approval of crewmember protective breathing equipment. Washington, DC: Federal Aviation Administration; September 1987. FAA Action Notice 8150.2.
- Department of Transportation/Federal Aviation Administration. Protective breathing equipment. Washington, DC: Federal Aviation Administration; June 1983. FAA Technical Standard Order (TSO)-C99.
- 3. Department of Transportation/Federal Aviation Administration. Crewmember protective breathing equipment. Washington, DC: Federal Aviation Administration; March 1990. FAA Technical Standard Order (TSO)-C116.
- 4. Higgins EA, et al. Performance evaluation of the Puritan-Beneath crewmember portable protective breathing device as prescribed by portions of FAA Action Notice A-8150.2, Washington, DC: 1989; Department of Transportation/Federal Aviation Administration. FAA publication no. DOT/FAA/AM-89-8. Available through the National Technical Information Service, Springfield, VA. 22161. Order #ADA211113.

# APPENDIX A

P	ost-Test Questionnaire Subj.#_	Subj.# Name		Date _	
		VISION			
1.	Distortion?		yes	no	
2.	Fogged?		yes	по	
3.	Able to see ergometer?		yes	no	
		HEAT			
1.	Discomfort Level: 1 to 10 value	(10 = worstcase)			
2.	When? Minute: 1 to 15.		<del></del>		
3.	Hot Spots?		yes	no	
		BREATHING			
1.	Feel as if you had enough air to breathe?		yes	no	
2.	Any difficulty breathing?		yes	no	
3.	Rapid breathing?		yes	no	
4.	Deep breathing?		yes	no	
5.	Lightheaded?		yes	no	
6.	Headache?		yes	no	
		FIT			
1.	Head harness fit problem?		yes	no	
2.	Neck fit or comfort problem?		yes	no	
3.	Weight of canister pull head forward or backward?		yes	по	
4.	Feel any heat on back where car	nister sits?	yes	no	
Com	ments:			<u></u>	
			-F		