
HE 18.5 .A34 no. DOT-TSC-NHTSA-80-26 pt.1

. DOT-TSC-NHTSA-80-26



AUTOMOTIVE MAINTENANCE DATA BASE

FOR MODEL YEARS 1976-1979

PARTI

James A. Milne

Harry C. Eissler

Charles R. Cantwell

CHILTON COMPANY RADNOR, PA 19079



DECEMBER 1980

FINAL REPORT

DOCUMENT IS AVAILABLE TO THE PUBLIC THROUGH THE NATIONAL TECHNICAL INFORMATION SERVICE, SPRINGFIELD, VIRGINIA 22161

Prepared For:

U. S. DEPARTMENT OF TRANSPORTATION Research and Special Programs Administration Transportation Systems Center Cambridge, MA 02142

NOTICE

This document is disseminated under the sponsorship of the Department of Transportation in the interest of information exchange. The United States Government assumes no liability for its contents or use thereof.

NOTICE

The United States Government does not endorse products or manufacturers. Trade or manufacturer's names appear herein solely because they are considered essential to the object of this report.

NOTICE

The views and conclusions contained in the document are those of the author(s) and should not be interpreted as necessarily representing the official policies or opinions, either expressed or implied, of the Department of Transportation.

Technical Report Documentation Page

1. Report No.	2. Government Accession No.	3. Recipient's Cotalog No.
DOT-HS-805 565		
4. Title and Subtitle		5. Repart Date
Automotive Maintenand	ce Data Base for Model Years	December 1980
1976-1979		6. Performing Organization Code
Part I		
		8. Performing Organization Repart Na.
7. Author's) James A. Mi Charles R.	lne, Harry C. Eissler	DOT-TSC-NHTSA-80-26
Charles R. (Cantwell	
9. Performing Organization Name of	and Address	10. Work Unit Na. (TRAIS)
Chilton Company		HS162/R1409
Datalog Division		11. Contract or Grant No. DOT/TSC-1515
Chilton Way	27. 14.	
Radnor, PA 19089	9 	13. Type of Report and Period Cavered
12. Sponsoring Agency Name and A U.S. Department of Th	ransportation	Final Report
	Programs Administration	Aug. 1978 - July 1979
Transportation System	ms Center	14. Sponsoring Agency Code
Cambridge, MA 02142	L III	A opensoring Agency coos
15. Supplementary Notes	- ABURDANDED LAND,	
		-
ló. Abstract		
-	existing data base was develop	-
		model years 1976-1979. Repair
	f time are also developed for a	passenger car in each of the
	nd mid-size body classes.	the first sector is a local form
		ansmission repairs is made for
ypical domestic full	size passenger car and represe	ntative imported passenger car

over the projected vehicles' lifetime of 100,000 miles. This information will assist the Department of Transportation in evaluating automotive maintenance trends and the impact of technological advances and Federal regulations on vehicle maintenance requirements and costs.

The data used in establishing repair frequencies for component parts was generated from all known available sources, considered to be applicable and from direct inputs of knowledgeable personnel in the industry. Repair costs were documented from published sources.

Repair study of engines and transmissions indicates most should last the 100,000 mile vehicle lifetime. There are some indications, however, that imported L4 engines may not be as durable as domestic V8 engines.

Cost of repair by body class shows the subcompact vehicles are 6% less costly to maintain than compacts and 21% less costly than mid-size over the 100,000 mile lifetime. Eighty percent of all repair costs occur after the fifth year of operation.

17. Key Words Material Costs, Labo Unscheduled Maint., Scheduled Repair Frequencies, Repair Co Cycle Costs, Data Base	18. Distribution Statement DOCUMENT IS AVAILABLE TO THE PUBLIC THROUGH THE NATIONAL TECHNICAL INFORMATION SERVICE, SPRINGFIELD, VIRGINIA 22161			
19. Security Classif. (of this report)	20. Security Class	sif. (af this page)	21. No. of Pages	22. Price
Unclassified Unclassif		fied	220	

PREFACE

A major portion of this contract effort concerns the development of a Repair and Service Maintenance Data Base to update and enlarge a data base that had been previously developed for the U.S. Department of Transportation, Transportation Systems Center. In addition, some analysis of the data was made relative to repair cycles and costs for typical vehicle engines and transmissions, and a scenario was developed relating when, as a function of time, unscheduled maintenance repairs were performed during an assumed 100,000 mile, ten-year vehicle lifetime. The work was done under the guidance of Mr. James Kakatsakis and Mr. Ron Cook, Technical Monitors; and Mrs. Diane Erwin of DOT/TSC. The Project Director for the Datalog Division of the Chilton Company was Mr. James Milne with Mr. Harry Eissler as the Principal Investigator, assisted by Mr. Charles Cantwell, Mr. Robert Day, and Mr. James Schofield.

This report covers the methodology used in generating the maintenance data base, as well as a computer printout of the detailed costs by vehicle and repair facility. Data was supplied to DOT/TSC on magnetic tape based on the contract requirement. This report also includes the analysis of typical engine and transmission repairs, as well as the scenario of repairs as a function of time. The report is divided into two parts: Part I includes the main text and Appendix A, B, C, and D; Part II includes Appendix E and F.

	Symbol	E.E.	r y i	in ² Bi ²		20 9	11 oz 9 d 7 13 ³	Ч.	
: Mensures	To Find	inches inches	leet yards miles	square inches square yards square miles acres		ounces pounds short tons	fluid ounces pints quents gellons cubic feet cubic verds	Fahrenheit temperature	
rsians from Metric	Multipty by LENGTH	0.04	3.3 1.1 0.6	AREA 0.16 1.2 0.4 2.5	MASS (weight)	0.035 2.2 1.1 VOLUME	0.03 2.1 1.06 0.26 3.5 1.3	TEMPERATURE (exact) 9/5 (then edd 32)	98.6 98.6 10 20 37
Approximate Conversions from Metric Measures	When You Know	millimeters centimeters	meters kilumeters	square cantimaters square motors square kilometers hectaes (10,000 m ²)	-	grams kilograms tomnes (1000 kg)	millile rs liters liters liters cubic meters cubic meters	TEM Celsius temperature	°F 32 -40 0 32 -40 -20 1 - 40 -40 -20 0
	Symbol	E S	E E Å	ᅸᇤ ^ᅂ ᇉᅗ		0 ¥ +	Ē Ē ^e Ē	°C	° 4 1 1 ° 4 4 60
53	22 12	02 61	BT LT	91 SI +	1 13 13			3 4 2	cw ¹ 5 3
9	, , , , , , , , , ,		7	6 11 11 11 11 1	Б	• • • • • • • • • • • • • • • • • • • •	3 3	2	
	Symbol		E E E E	as as g	km ² ha	0 ¥ +	ēē	‴E E ↔	ol. 296 .
Approximate Conversions to Metric Measures	To Find		centimeters centimeters meters kilometers	square centimeters square meters square meters	square kilometers hectares	grams k riograms tonnes	millitters millitters millitters liters liters liters	cubic meters cubic meters Colorine	Lerstus temperature tables, see NBS Misc. Put
	Muttiply by LENGTH	• 2.5 30 0.9 1.6	AREA 6.5 0.09 0.8	2.6 0.4 MASS (weight)	28 0.45 0.9 VOLUME	5 15 30 0.24 0.95 3.8	0.03 0.76 TEMPERATURE (exact)	5/9 (arter subtracting 32) mis and more detailed atalog No. C13.10:289	
	Ŵ	LENG	- 0 30 -	AR	ASS	10 7		ERA	D Cat
Approximate Conve	When You Know	TENG	inches feet 33 yerds miles	AR square inches square feet square yards		ounces pounds short tons (2000 lb) VO	teespoons Lablespoons fluid ounces cups pints querts galfons		F Farrement 2.9 latter Letsus temperature subtracting temperature 32) 1 in = 2.54 (evactiv). For other evant conversors and more detailed lables, see NBS Misc. Publ. 236, Units of Weights and Messures. Price 52.25. SD Catalog No. C13.10286.

METRIC CONVERSION FACTORS

iv

CONTENTS	5
PART I	

Sect	ion		Page								
1.0	SUMM	ARY	1								
2.0	INTRO	ODUCTION	3								
	2.1	BACKGROUND	3								
	2.2	OBJECTIVES	3								
	2.3	SCOPE	4								
	2.4	LIMITATIONS	5								
3.0	DATA	BASE METHODOLOGY	7								
	3.1	VEHICLE SELECTION METHODOLOGY	7								
		<pre>3.1.1 Sales Volume</pre>	7 8 8 9 9								
4.0	SCHEI	DULED MAINTENANCE METHODOLOGY	10								
5.0	UNSCI	HEDULED MAINTENANCE METHODOLOGY	15								
	5.1 UNSCHEDULED MAINTENANCE ITEM SELECTION METHODOLOGY										
		5.1.1 Frequency Factor Development	15								
6.0	MATERIAL COSTS AND LABOR HOUR REQUIREMENTS METHODOLOGY. 2										
	6.1	MATERIAL COST DATA	26								
		 6.1.1 Franchised Car Dealer Purchase Patterns 6.1.2 Service Station Material Cost Data 6.1.3 Independent Repair Garage Material Cost 6.1.4 Specialty Shop Material Costs 6.1.5 Special Material Cost Considerations 6.1.6 Labor Hour Requirements 6.1.7 Labor Rates Per Hour	27 27 27 28								
7.0		5 - ENGINE AND TRANSMISSION REPAIR COST FREQUENCY COMPARISON	38								
	7.1	PURPOSE	38								

CONTENTS PART I (CONT.)

Sect	ion		Pa	ge
	7.2	LIMITA	TIONS	3
	7.3	METHOD	OLOGY	3
		7.3.1 7.3.2 7.3.3		9
			7.3.3.1 Engine Repairs 41 7.3.3.2 Transmission Repair 41	
	7.4	RESULT	'S	4
		7.4.1	Frequency of Repair and Lifetime 4	4
			7.4.1.1Domestic/Import Engine Repairs47.4.1.2Transmission Repairs47.4.1.3Observations and Comments4	7
		7.4.2	Costs to Repair 5	1
			7.4.2.1Engine Repairs57.4.2.2Transmission Repairs5	
8.0			SCHEDULED MAINTENANCE COSTS AS A	L
	8.1	INTROD	UCTION	1
		8.1.1	Limitations and Assumptions 7	1
	8.2	METHOD	OLOGY	2
		8.2.1	Failure Point in Time Determination 72 Development of Cumulative and Yearly	2
		8.2.3	Repair Costs	3
			by Maintenance Item Type	3
	8.3		DULED MAINTENANCE LIFE CYCLE COSTS	3
		8.3.1 8.3.2	Extremes of Life Cycle Costs by Body Class. 7 Unscheduled Maintenance Item Average	4
		0.0.2	Costs by Body Class	5

CONTENTS PART I (CONT.)

4

EXHI	BITS		Page
	I-A	1979 Vehicle List	93
	I-B	1978 Vehicle List	96
	I-C	1977 Vehicle List	99
	I-D	1976 Vehicle List	102
	II	Vehicle Maintenance Calculation Form	105
APPEI	NDIX		
	A	Report of New Technology	A-l
	В	Scheduled Maintenance Source List	B-1
	С	Industry Specialists	C-l
	D	Scheduled Maintenance Packages	D-i
		PART II	
APPEI	NDTX		

Е	Scheduled	and l	Jnschedule	d Maint	tena	nce	Da	ta.	•	•	E-i
F	Life Cycle	e Cost	: Summary 1	Data.	• •					•	F-1

FIGURES

Figure		Page
8-1	Yearly unscheduled maintenance costs for the average subcompact automobile and the 10-year cumulative total	81
8-2	Average yearly unscheduled maintenance costs of 1978 compact automobiles and 10-year cumulative average	82
8-3	Yearly unscheduled maintenance costs for the average 1978 mid-size automobile and the 10-year cumulative total	83
8-4	Average yearly unscheduled maintenance costs of subcompact automobiles and the extremes of deviation above and below that average	84
8-5	Yearly unscheduled maintenance costs of the average 1978 compact automobile and the extremes of deviation above and below that average	85
86	Yearly unscheduled maintenance costs of mid- size automobiles and the extremes of deviation above and below that average	86

TABLES

T	<u>able</u>		Ē	age
	4-1	Scheduled Maintenance Items	G.	12
	4-2	Vehicle Maintenance Schedule	ø	1.4
	5-1	Unscheduled Maintenance Items	a	16
	6-1	Field Definitions and Code Tables	•	32
	6-2	Structure Definitions and Code Tables	•	35
	6-3	Scheduled Maintenance	æ	36
	6-4	Life Cycle Cost for Dealer Garage Where Maintenance is Performed	¢	37
	7-1	Estimated Major Engine and Transmission Repairs in Percent of Vehicles Requiring Major Repairs in Lifetime by Mileage for Two Designated Vehicles.	Ð	45
	7-2	Install Complete Rebuilt Engine for 1970 350 CID V8 Domestic Car (AT+AC+PS)	•	57
	7-3	Complete Engine Recondition Costs for 1970, 350 CID V8 Domestic Car (AT+AC+PS)	•	58
	7-4	Install Short Block and Rework Heads for 1970, 350 CID V8 Domestic Car (AT+AC+PS)	•	59
	7-5	Valve Job for 1970, 350 CID V8 Domestic Car (AT+AC+PS)	•	60
	7-6	Engine Repair Parts Cost for 1970, 350 CID V8 Domestic Car	•	61
	7-7	Install Complete Rebuilt Engine for 1970, 1200 c.c., L4 Import Car	•	62
	7-8	Complete Engine Recondition Costs for 1970, 1200 c.c., L4 Import Car	•	63
	7-9	Install Short Block and Rework Head for 1970, 1200 c.c., L4 Import Car	•	64
	7-10	Valve Job for 1970, 1200 c.c., L4 Import Car	•	65
	7-11	Engine Repair Parts Cost for 1970, 1200 c.c., L4 Import Car	•	66
	7-12	Recondition Automatic Transmission Clutch Plates and Discs for 1970, 350 CID V8 Domestic Car	•	67
	7-13	Install Rebuilt Automatic Transmission for 1970, 350 CID V8 Domestic Car		68

TABLES (Cont.)

Tab	le			Page
7-	14	Replace Clutch Assembly and Throwout Bearing for 1970, 1200 c.c., L4 Import Car		69
7-	15	Transmission Repair Parts Costs for 1970, 350 CID, V8 Domestic Car with Automatic Transmission	•	70
7-	16	Clutch Repair Parts Cost for 1970, 1200 c.c., L4 Import Car with Manual Transmission	•	70
8-	1	Average Cost of Unscheduled Maintenance Repairs by Body Class and Year of Occurrence	•	87
8-	2	Average Unscheduled Maintenance Cost Comparison by Body Class		89
8 –	3	Average Unscheduled Maintenance Costs of 1978 Subcompact Automobiles and Extremes of Deviation Above and Below that Average		90
8-	4	Average Unscheduled Maintenance Costs of 1978 Compact Automobiles and Extremes of Deviation Above and Below that Average		91
8–	5	Average Unscheduled Maintenance Costs of 1978 Mid-Size Automobiles and Extremes of Deviation Above and Below that Average		92

1.0 SUMMARY

This data base, encompassing 169 representative 1976 through 1979 model year automobiles, is an update to the existing data base developed under Contract Number DOT/TSC-1047. The combined data bases contain maintenance cost data for a total of 381 representative automobiles for the model years 1970-1979.

The failure frequencies of unscheduled maintenance items are found to be directly affected by a variety of uncontrollable factors such as weather conditions, topography, driver habits, maintenance procedures, etc. Each of these factors can materially alter component life expectancy and probably have a greater influence on the failure frequency differences that occur between vehicle manufacturers and models than the design or manufacturer of the individual components.

Additionally, no reliable data was found to exist that would support the theory that component life expectancy is materially different between vehicle body classes and/or manufacturers, makes or models. Although there are obvious differences in components' weight, strength, size, etc., between manufacturers and models, it is assumed that the life expectancy of a given component among all models would be essentially the same -- since they are designed to satisfy the requirements of the model in which they are installed.

The data used to establish frequency of repair, component costs and labor costs for this study were generated from all known sources available considered to be credible and applicable and from direct inputs of knowledgeable industry personnel. Thorough documentation is provided.

Average vehicle unscheduled maintenance cost, as a function of time, was also developed from the data that was available. It was determined that about 20% of the total life cycle (10-year/ 100,000 miles) unscheduled maintenance costs occurred during the first five years of operation. The remaining 80 percent of all repair costs occur after the first five years with the sixth and tenth years being the most costly.

In addition, this study includes a comparative yearly and life cycle maintenance cost comparison for each of three body classes; subcompact, compact and mid-sized. The average subcompact is shown to be the least expensive to repair over the assumed 10-year/100,000 mile life cycle. The average compact, while only six percent more costly to maintain than the subcompact, is shown to be 15 percent less costly to maintain than the mid-sized vehicle.

Also included in this report is a comparative analysis of engine and transmission repairs. This analysis compares the cost of repair of a domestic 350 CID V8 engine with automatic transmission to an imported 70 CID L4 engine and four-speed manual transmission. Both engines are shown to be highly durable with the majority of either engine capable of exceeding 100,000 miles in normal service with proper maintenance being performed. However, there are indications that the V8 may be slightly more durable than the L4, particularly in the valve component area. Both transmissions are indicated to be as durable, of not more durable, than the engines if the transmissions are also properly maintained. Additionally, engine and transmission life expectancy is shown to be greatly influenced by driver habits and owner maintenance practices.

The information contained in this report will assist the Department of Transportation in evaluating automotive maintenance trends and the inpact of technological advances and federal regulations on vehicle maintenance requirements and costs.

2.0 INTRODUCTION

2.1 BACKGROUND

An historical passenger and non-passenger automobile maintenance data base, spanning the model years 1970 through 1975 and including 212 domestic and imported vehicles representative of the U. S. vehicle population, was developed for DOT/ TSC under contract Number DOT/TSC-1047. This data base detailed scheduled and unscheduled maintenance costs for each of the vehicles broken down by type of servicing facility, i.e., independent repair garages, car dealers, service station or specialty shop. The purpose of this data base was to provide DOT/TSC a means to study the trends in automotive maintenance requirements and costs and to analyze how these costs vary with weight, body class and other vehicle parameters.

Considering the accelerated state of change in the automotive industry due to the impact of federal safety, emissions and fuel economy regulations, DOT/TSC found it necessary to update and enlarge the existing data base to allow continuing evaluation and analysis of automotive maintenance trends. This contract, therefore, updates the data base to include 169 domestic and imported vehicles for the model years 1976 through 1979. It also expands the data base by including selected vehicles with technological innovations which will enhance DOT's ability to assess the impact of technological advances and fuel economy, environmental and safety regulations on vehicle maintenance requirements and costs.

2.2 OBJECTIVES

The basic objective of this contract was to update and enlarge the existing automotive maintenance data base in terms of the number of vehicles included, numbers of maintenance items for which cost information is required and the span of model years covered.

Another objective was to develop a repair frequency and cost comparison for selected engine and transmission components of a typical domestically manufactured full-size passenger car equipped with a 300-400 cubic inch V8 engine and automatic transmission and a typical imported passenger car equipped with a 70-120 cubic inch L4 engine and manual transmission. The comparison was to be made over a projected vehicle lifetime of 100,000 miles and ten years. This special analysis for engines and transmissions was necessary since these systems were not included as part of the data bases that were developed. In establishing those components that would require maintenance over the average life of a vehicle for the data base, it was assumed that the engine and transmission for most vehicles would last for the 100,000 mile or ten-year period if normal scheduled maintenance was performed. The final objective of this contract was to develop a scenerio of typical lifetime repair costs as a function of time for a passenger car in each of the compact, subcompact and mid-size body classes. The maintenance costs were to be established by year and accumulated over ten years in order to evaluate differences that might exist between the three body classes.

2.3 SCOPE

In the development of the data base a series of parameters were established as follows:

- The vehicles to be included would be representative of the U.S. population, but their selection would also be based on the following criteria:
 - total production volume,
 - continuation of models from the previous data base,
 - at least one vehicle per body class for the U.S. manufacturers with the predominant options,
 - vehicles with new technological features,
 - most popular model of top five foreign imports based on sales volume, and
 - non-passenger automobiles with high past or potential future sales volumes in the less than 8500 lbs. weight category.
- 2) The scheduled maintenance (defined as the periodic maintenance specified by the manufacturer) and the unscheduled maintenance items (defined as any repair, replacement or adjustment of parts not specified in scheduled maintenance) to be included would be representative of almost all (95%) maintenance that would be required over the life of the vehicle -- exclusive of internal engine or transmission repair and/or repairs required due to an accident.
- 3) The frequency of scheduled maintenance repairs by vehicle would be established based on the vehicle's manufacturer's maintenance schedule as recommended in the owner's manual.
- 4) The frequency of unscheduled maintenance repairs by vehicle would be established based on available information considered applicable for normal or average component failures. The sources for these failure rates were to be fully documented and supported.

- 5) The costs of both scheduled and unscheduled maintenance were to be established for each of the following establishments that would normally perform the work.
 - Franchised car dealers.
 - Service stations.
 - Independent garages.
 - Specialty shops or mass merchandisers.
- 6) To determine costs, the labor rate used would be representative of the U.S. in constant 1978 dollars and would be applicable to each service facility category.
- 7) Costs of component part replacement would be based on published price lists from sources most likely to supply the specific servicing facility. For example, the automobile manufacturers might be dominant parts suppliers to car dealers, but independent garages and service stations would be more likely to purchase their replacement parts from independent automotive jobbers and wholesalers.

In establishing the cost of repair for a typical engine and transmission the scope was limited to the 1970 model year with a domestic standard size and a foreign subcompact passenger vehicle being selected for comparison. Repair frequencies and costs were to be determined for internal parts of the engines and transmissions, as well as for the clutch with a manual transmission.

To develop the scenerio of maintenance costs as a function of time, for the three body classes of vehicles over a ten-year vehicle lifetime, it was also necessary to indicate a range of costs for vehicles in each of the classes that would deviate from the average. For example, ten (10) mid-size body vehicles might be included in this analysis. The maintenance costs used in the scenerio would be the average of all ten. Recognizing there may be some major differences among the ten vehicles, it was necessary to establish a low and high range of costs within each class for the scenerio to demonstrate the extent of these differences.

2.4 LIMITATIONS

As was determined in the previous contract (DOT/TSC-1047), to develop an historical automotive maintenance data base there are a number of limitations and/or constraints in data availability that are also applicable to this updated version of the data base. Therefore, a number of assumptions had to be made in generating comparable information. Probably one of the most significant limitations was the assumption that all scheduled maintenance is performed according to the manufacturers' recommendations throughout the life of the vehicle. Should this not actually be fact, the impact on unscheduled maintenance costs could be quite severe.

Another significant limitation is the assumption that all parts requiring replacement are replaced with parts of original equipment quality, and original equipment tires are replaced by tires of the same quality, size and type. Any significant variation from this procedure by a typical vehicle's owner(s) could drastically alter unscheduled maintenance costs.

The cost of parts to perform the individual repairs covered in this data base are the manufacturers' "suggested" retail prices and are assumed to be the prices normally charged by the various types of service establishments. This may not be the case at all service facilities.

The unscheduled maintenance frequency of repair/replacement factors used in this study are the same for all vehicles as no "hard" data is available to determine repair frequency differences between models and/or manufacturers.

The frequency factors are also highly variable, even within the same model car, because of differences in driver habits, topography, weather conditions, vehicle use and the physical conditions of the roads on which the vehicles operate.

Finally, the labor guides used to determine labor hours charged for repairs are meant as guidelines and occasionally shops will charge by time spent or "competitive repair package" price.

However, in spite of these limitations, the data base does provide overall averages by year, body type, etc., that can be used in comparative analysis.

3.0 DATA BASE METHODOLOGY

This section describes the methodology employed to select vehicles for inclusion in this data base and how the various parameters used to characterize those vehicles were developed. The vehicles finally selected for this data base covering the model years 1976 through 1979 are shown in Exhibits I-A through I-D.

3.1 VEHICLE SELECTION METHODOLOGY

To obtain a realistic approximation of the cost to repair typical 1976 through 1979 passenger and non-passenger automobiles (light duty trucks with a gross vehicle weight rating ≤ 8500 lbs), the vehicles characterized in this study must be representative of the U. S. 1976 through 1979 passenger and non-passenger automobile fleet. Therefore, a strict list of selection criteria was used to develop the list of vehicles included in this data base. The criteria used to select vehicles for inclusion is as follows:

- High sales/production volume.
- Continuity of models with those used in the previous data base when possible.
- At least one vehicle per each body class for each domestic manufacturer and all vehicles characterized by their predominent options, i.e., engine size, transmission type, and whether equipped with power steering, power brakes and/or air conditioning.
- All vehicles with new technological features such as lock up converters, turbo-chargers, diesel engines, electronic controls and/or fuel injection to be included.
- The most popular model of the top five imported automobile manufacturers based on sales volume.
- Non-passenger automobiles with high past or potential future high sales volume in the less than 8500 lb weight category.

3.1.1 Sales Volume

The sales volumes of various models were determined from the model year sales tabulations found in Ward's Automotive Yearbook. Those vehicles exhibiting high sales volume were identified and extracted for use in the preliminary vehicle list. All manufacturers were represented by a large number of vehicles at this point.

3.1.2 Vehicle Continuity

The new preliminary vehicle list was compared with the vehicle list used in the previously developed data base to assure continuity of vehicle models where possible. Where market changes caused a gross decrease in model sales volume, the vehicles were dropped from the lists. Where production of specific models terminated after the 1977 model year, the vehicles were retained in the data base for the applicable years. Any vehicle that terminated production at the end of the 1976 model year was dropped. Only models having high sales volumes were retained in the vehicle lists.

3.1.3 Body Class Representation

The vehicles contained in the preliminary vehicle list were checked by manufacturer to be sure each manufacturer was represented by at least one vehicle from each of the body classes marketed by that manufacturer. The body classes used in this survey are as follows:

- Luxury
- Standard
- Intermediate/Mid-size
- Compact
- Subcompact
- Truck
- Van
- Luxury Intermediate

Due to the downsizing program currently taking place in the industry, the EPA designation of body class was used to determine vehicle placement.

The selected vehicles were then characterized with their predominent options, again using Ward's Yearbooks as the primary source of sales information.

3.1.4 New Technological Features

Vehicles not already listed with significant technologically new features were added to the preliminary vehicle lists. The vehicles that were added to the list and their technological innovation are as follows:

	Cadillac Seville	Fuel injection
	Lincoln Versaille	Variable venturi carburetor
-	Oldsmobile 88	Diesel engine
	Volkswagen Rabbit	Diesel engine
	Buick Regal	Turbo-charger
-	Plymouth Horizon	Front wheel drive, lean burn ignition system

Selection of these vehicles was based on discussion with Chilton Company personnel and various conversations with manufacturers to determine technological advances.

3.1.5 Most Popular Imported Models

The most popular model of the five top imported automobile manufacturers was determined from sales tabulations in Ward's Automotive Year Book and added to the vehicle lists after being characterized by their predominant options. The list of the most popular imported models was then compared to the list of imports in the previous data base to see if continuity was being maintained. Because of market forces, the Datsun 610, selling only 35,000 units out of Datsun's total, was replaced by the Datsun B210 with sales of 150,000 units. The Mazda was dropped because it no longer was considered to have new technology and its sales volume was extremely low.

3.1.6 Non-Passenger Automobiles ≤ 8500 Pounds

The domestic non-passenger automobiles were selected for inclusion in the vehicle lists and compared for continuity in the same manner as domestic passenger cars. This resulted in the addition of a Dodge Tradesman B200 van, a Ford Econoline 150 van, a Chevrolet Gl0 van, and a Ford F150 pickup truck. All of the domestic non-passenger automobiles added had very high sales volume and all non-passenger automobiles contained in the previous vehicle lists were continued in the current vehicle lists.

Finally, any new passenger or non-passenger automobile with potentially high future sales volume was included in the vehicle lists. This resulted in the inclusion of the Chevrolet Citation, Datsun 310 and Ford Fiesta.

4.0 SCHEDULED MAINTENANCE METHODOLOGY

Scheduled maintenance is defined as the periodic maintenance specified by the manufacturer to keep the vehicle in proper running condition throughout the life cycle of the vehicle. To establish a comprehensive list of the recommended scheduled items and the mileage intervals recommended by the manufacturers, the owners' manuals and/or service manuals for the individual vehicles were used.

In previous years a given manufacturer's recommended maintenance schedule was generally the same for all of the manufacturer's vehicles. In the 1976 through 1979 model years, however, due to two distinctly different and very strict emissions regulations, there now are several different schedules within each manufacturing group. The maintenance schedule specified for the 49 state's emissions cycle is used for all of the vehicle configurations in this study.

The performance of some scheduled maintenance items is recommended at several different mileage intervals, such as check at 5,000 miles and at every 15,000 mile interval thereafter. This is noted accordingly in order to assign appropriate maintenance costs. In some cases an item is scheduled on a time interval only. For comparison purposes the time interval is factored when this occurs, according to the manufacturers' particular maintenance schedule, to correspond with an appropriate mileage interval.

Most of the manufacturers' maintenance schedules only indicate performance up to 50,000 miles. It was presumed, for the purposes of this study, that the items should/would continue to be serviced on the same schedule during the 50,000 through 100,000 mile interval, e.g., if the oil is to be changed every 7,500 miles up to the 50,000 mile mark, it will continue to be changed every 7,500 miles until the vehicle reaches 100,000 miles.

Occasionally a manufacturer will recommend that an item be checked and only replaced if necessary. On these instances the check appears in the scheduled maintenance and the replacement of the item appears in unscheduled maintenance if applicable.

As a general practice, the repair industry has adopted a policy of grouping certain related items into "packages" when the items are scheduled to be performed at the same time or mileage. The vehicle owner is then charged a package price which is generally less expensive than the total costs that would be incurred if each item were individually performed and charged.

The most common instances of "package" service are safety inspections and emission control servicing. We therefore combined related safety items into safety packages and related emissions items into emissions packages to properly reflect "real world" servicing costs.

It should be noted that most manufacturers classify tune-ups as emission control items which results in their being included in an emission control package.

The selection criteria used to determine proper placement of an item in the various safety or emissions group is the manufacturers scheduled mileage, i.e., all items in Safety I are scheduled to occur at the same mileage interval. A complete list of the items contained in each manufacturer's safety and emissions groups is shown in Appendix D.

Table 4-1 is a listing of all of the scheduled maintenance items for which data is recorded in this report. It should be noted, however, that not all of the items are listed as a scheduled maintenance item by every or any manufacturer.

Table 4-2 shows an example of a typical manufacturer's chart of scheduled maintenance.

ID Number	Maintenance Item
1011	Oil
1021	Oil Filter
1031	Fuel Filter
1041	Transmission Fluid (Oil)
1051	Transmission Filter
1061	Air Cleaner
1071	Rear Axle Oil
1081	Power Steering Oil
1091	Coolant Replacement
1101	Cooling System Flush
1111	Chassis Lubrication
1121	Front End Lube
1131	Body Lube
1141	Universal Joint Lube
1151	PCV Valve
1161	ECS Cannister/Charcoal Cannister/(Cannister/Filter)
1171	Crank Breather Element
1181	Fuel Vapor Check Valve
1191	EGR/Elem
1201	Catalytic Converter
1211	Air Pump Filter
1221	Distributor Cam Lubricator
1231	Adjust Transmission Bands
1241	Rotate Tires/Balance
1251	Engine Compression
1262	Drive Belts
1272	Cooling System Hoses
1282	Repack Wheel Bearings (Repack Front Bearings)
1292 1302	Brake Hoses Brake Fluid
1302	
1322	Piston Cups, Master/Wheel Cylinder (Brake Cylinder Overhaul Spark Plugs
1332	Distributor Points
1342	Distributor Cap and Rotor
1361	Safety 1
1371	Safety 2
1381	Safety 3
1392	Emissions 1
1402	Emissions 2
1412	Emissions 3
1422	Tune-up 1
1432	Tune-up 2
1442	Tune-up 3
1451	Check Valve Lash
19A2	Emissions 5
19B2	Air Induction Valve Filter
19C2	Retorque Bolts (Head)
19D2	Oxygen Sensor

SCHEDULED MAINTENANCE ITEMS

TD Number	Maintenance Itema
ID Number	Maintenance Items
19E2	Vac Bleed Valve
19F2	Spark Delay Valve
19G2	Vacuum Transmitting Valve
19H2	Brake Lining Check
1912	Emissions 4
19J2	Air Conditioning Check
19K1	Adjust Clutch Free Play
19L1	Check Injection
19M1	Check Alignment
19N1	Safety IV
1901	Check Axle Fluid
19P1	Clean Air Filter
19Q1	Check Coolant Protection & Condition
19R1	Lube Parking Brake & Clutch Cable
1951	Check Air Cleaner Temp. Control
19T1	Adjust Rear Wheel Bearing
1901	Check Manual Steering Seals
19V1	Check Drive Boots & Output Shaft Seals
19W1	Replace Ventilation Flow Valve
19X1	Check Fuel Tank, Lines, Cap
19Y1	Check Carb. Choke & Hoses

VEHICLE MAINTENANCE SCHEDULE 4-2. TABLE COMPLETE VEHICLE MAINTENANCE SCHEDULE 1 -- 1978 MODELS (1964 IN ADDITION OF A DIADATION OF A DIADATIONO OF A D

WHEN TO BERCOM	We state		-	S'MENNER'S	OWNER'S SERVICE LOG	- MILES (KILOMETRES)	METRES)	
SERVICES	ON	SERVICE		CLOSEST T	CLOSEST TO MILEAGE WHEN SERVICE IS PERFORMED	N SERVICE IS P	ENFORMED	
			7,500 (12 000 km)	15,000 (24 000 km)	22,500 (36 000 hm)	30,000 (48,000 km)	37,500 (mi) 000 (im)	45,000 km) (72 000 km)
		SECTION A LUBRICATION AND GENERAL MAINTENANCE	DENERAL MAIN	TENANCE				
	I V I	Chassis Lubricetion	•	•	•	•	•	•
Event 12 Months or 7 500 Miles (12 000 km)	A-2	•Fluid Levels Check	•	•	•	•	•	•
the non-siles we'r to sillion 3. finan	E V	·Engina Ori Changa	•	•	•	•	•	•
	A.4	Clutch Pedal Check	•	•	•	•	•	•
	A.5	Oil Filter Chenga	•		•		•	
See Explanation	8 V	Tire Rotation	•		•		•	
	A.7	Rear Axie Lube Change						
Every 12 Months or 15,000 Miles (24 000 km)	8 ¥	Cooling System Check		•		•		•
	A-9	Wheel Bearing Repack				•		
Every 30 000 Milas (48 000 km)	A 10	Manual Steeting Gear Chack				•		
	4 11 V	Clutch Cross Sheft Lubrication				•		
Every 60,000 Miles (96 000 km)	A 12	Auto Trans Fluid & Filter Change						_
		SECTION B - SAFETY MAINTENANCE	ICE					
	1.8	Owner Safety Checks	•	•	•	•	•	•
	8.2	Tire, Wheel and Disc Braka Check	•	•	•	•	•	•
Every 12 Months or 7,500 Miles (12 000 km)	6.9	'Eaheust System Check	•	•	•	•	•	•
	8.4	Suspension and Steering Check		•	•	•	•	•
	8.5	Breke and Power Steering Check	•	0	•	•	•	•
	8-8	Orive Bell Check		•		•		•
	8.7	Drum Brake and Parking Braka Check		•		•		•
Every 12 Months or 15,000 Milas (24 000 km)	88	Throttle Linkage Check		•		•		•
	68	Underbody Flush & Check		•		•		•
	B 10	Bumper Check		•		•		•
		SECTION C EMISSION CONTROL MAINTENANCE	MAINTENANC	л И				
	C I	Tharmo Controlled Air Cleaner Check	•		•			•
AI First 6 Months or 7,500	دی د	Carburetor Choke Check	•		•			•
Miles (12 000 km) - Then et 18	S	Engine Idla Speed Adjustment	•		•			•
Month/22,500 Mile (36 000 km) Intervals	3	EFE Systam Check	•		•			•
as indicated in Log	C.5	Carburetor Mounting Torque	•		•			•
	e Ce	Vecuum Advance System end Hoses Check	•		•			•
	<u>د،</u>	Fuel Filter Replacement		•		•		•
Every 12 Months or 15,000 Miles (24 000 km)	e C	PCV Systam Check		•		•		•
	5	-PCV Valve and Filtar Service				•		
	C.9	Sperk Plug Wires Check			•			•
	C 10	tdle Stop Solanoid end/or Dashpot Check			•			•
Every 22,500 Miles (36 000 km)	11 (C	Spark Plug Replecement			(2)			•
	C:12	Engine Timing Adjustment & Distrbutor Check			•			•
	C:3	Carburetor Vacuum Braak Adjustment			(3)			()
	C.14	ECS System Check and Filter Replacement				•		
Internal of Monthal or JULICO MINING (AD ULL)	C 15	Fuel Cap, Tank and Lines Check				•		

MAINTENANCE & LUBRICATION

Provide State Constant Provided in State (State) (S

C-16 Air Cleaner Element Replacament

Every 30,000 Miles (46 000 km) Note Engine Code is the lifth digit o

Construction of the service of the underhood shade Emainer Control Information Labor. Young 198 Donice. Na beam cantered are service operation will be appreciable to metric analysis and the service operation of the service operation will be appreciable to the service operation of the service operation operation of the service operation of the service operation of the service operation of the service operation operation operation operation operation of the service operation operation operation operation operation operation operation operation operation

Ξ

5.0 UNSCHEDULED MAINTENANCE METHODOLOGY

Unscheduled maintenance is defined as any repair, adjustment, replacement, etc., not specifically recommended by the manufacturers. Additionally, these repairs, adjustments, etc., will not necessarily be performed on every vehicle. The list of potential unscheduled maintenance items could literally include all the structural and nonstructural components of any given vehicle. However, the contract specifically excludes accident damage, thus excluding structural parts. Additionally, since scheduled maintenance is assumed to be performed according to schedule, no engine, transmission or rear axle assembly failures will occur in the assumed 100,000 mile/10-year vehicle life.

Realistically, therefore, the list of unscheduled maintenance items developed for use in this contract had to be representative of 85 to 90% of the total unscheduled repairs/replacement performed in the U.S., excluding body and drive train repairs. The list of unscheduled maintenance items shown in Table 5-1, was derived by following a three step selection process.

5.1 UNSCHEDULED MAINTENANCE ITEM SELECTION METHODOLOGY

For continuity purposes, the list of unscheduled maintenance items from the previously developed data base was used as a preliminary list for this data base. This list was then reviewed to determine what additional items, if any, should be added to the vehicle lists. Special consideration was given to items added to vehicles because of the many technologically new systems appearing on 1976 through 1979 model vehicles. The following items were added to the preliminary unscheduled maintenance items list.

- fuel injection pump
- fuel injection nozzle
- electric fuel pumps (chassis/engine mounted)
- fuel injection control box
- ignition system control box
- glow plugs
- rotate tires
- electric fuel pumps (tank mounted)

A review of replacement parts market data from a variety of published sources; including the U. S. Census of Manufacturers, Frost and Sullivan studies, and *Motor Age* magazine; was conducted to determine if the actual sales volume or usage of a given part warranted its addition to the new unscheduled maintenance item list. No additional items were deemed necessary and the final list was approved by the technical monitor.

5.1.1 Frequency Factor Development

Developing "wear out" rates or frequency of repair factors is somethat more complex than it initially appears. These intervals

ID Number	Maintenance Item
2501	Oil Pump
2511	Carburetor
2521	Fuel Pump
2531	Power Steering Pump
2542	Hoses & Belts
2551	Generator/Alternator
2561	Starter
2571	Water Pump
2581	Radiator
2592	Wheel Bearings
2601	Shock Absorbers
2611	Ball Joints
2352	Front End Align
2621	Universal Joints
2631	Front Brakes - Shoes
2641	Front Brakes - Drums
2651	Rear Brakes - Shoes
2661	Rear Brakes - Drums
2672	Master Cylinder
2682	Wheel Cylinder
2692	Brake Hose
2302	Brake Fluid
2701	Brake Booster
2711	Steering Tie Rod Ends
2721	Exhaust Pipe
2731	Muffler
2741	Tailpipe
2751	W/S Washer & Pump
2761	Wiper Blades
2771	Battery
2781	Voltage Regulator
2792	Distributor Cap
2802	Rotor
2812	Points & Condenser
2822	Spark Plugs
2832	Spark Plug Wires
2841	A/C Compressor Assembly
2851	A/C Receiver
2861	Power Windows/Seats
2871	Heater Core
2881	Lamps/Bulbs/Flasher
2891	Tires
2901	SS Shock Absorbers
2911	SS Ball Joints
2921	SS Front End Align
2931	SS Brake Job
2941	SS Exhaust System
	-

ID Number	Maintenance Item
2951	SS Tune-up
2961	SS King Pins & Bushings
2971	King Pin & Bushings
29A1	Fuel Injection Pumps
29B1	Fuel Injection Nozzles
29C1	Electric Fuel Pumps (Chassis)
29D1	Fuel Injection Control Box
29E1	Ignition System Control Box
29F1	Glow Plugs
29G1	Rotate Tires
29H1	Elect Pump (Tank)

or frequency of repair factors can be altered or affected by numerous uncontrollable variables such as driver habits, number of drivers per vehicle, weather, road conditions, average trip length, general topography, traffic density, and/or preventative (scheduled) maintenance practices. All of these variables can contribute to limiting or extending the "life" of a particular part or component. Brake pad/shoe life, for example, is known to vary extensively among similar cars, with different drivers, in different geographical areas and with traffic density. Battery life, as another example, is not only dependent on time and weather conditions, but can be affected by the condition of other vehicle electrical components.

In addition, efforts in this contract, as well as efforts in the previous contract, show that:

- No "hard data" is available to support the concept that average wear-out rates for component parts differ significantly among manufacturers or models.
- All component parts of a given vehicle are designed and sized to perform satisfactorily on that vehicle and are scaled according to vehicle size and weight. Therefore, the frequency of repair rates should be the same for all vehicles regardless of body classification.
- Unscheduled maintenance data, available from a variety of fleet sources, is not representative of the vehicle population since fleet driving patterns and maintenance parameters are not typical of the real world.
- Most potential extended life maintenance data appears to fall into two categories. They are either not credible or they are based on outdated sales information.

It had been assumed that the 1977 Census of Manufacturers data would be available during the course of this contract to provide current "hard" parts sales information. When it became obvious that the Census data would not be available, the frequency factors developed for the previous maintenance data base were used with the permission of the technical monitor. In developing those frequency of repair factors, it was assumed that the wear-out rates of similar components or maintenance items was the same for all vehicles included in this study.

To establish overall credibility for the frequency of repair factors, aftermarket parts sales figures of actual component parts related to the number of vehicles (passenger cars and light trucks) on the road. The following formula was used to develop the individual repair frequencies:

> No. of Vehicles = Parts/Vehicle x 10 years = Frequency Factor

Three basic "hard data" sources were used - the 1972 Census of Manufacturers; Hunter Publishing Company, 1975 Service Job Analysis; and Frost & Sullivan's Automotive Aftermarket studies. The weaknesses of each of these sources, however, should be recognized.

The development of the individual repair frequencies follow:

a. Oil Pumps

The 1972 Census of Manufacturers reports 2.9 million oil pumps being shipped in total. Although the quantity shipped to the aftermarket is not available, we estimate that almost all OEM oil pumps are shipped as part of the engine and, therefore, the entire 2.9 million pumps are primarily going into the aftermarket. With 117 million vehicles using 2.9 million oil pumps in 1972, it is estimated 2.5% of them replaced an oil pump. Assuming no reason for this relationship to change by 1978, a factor of .3 was used to represent the 10-year life cycle.

b. Carburetor

It was assumed that rebuilt carburetors would be used for all unscheduled maintenance except in cases where a rebuilt was not available. There are two published sources of data on carburetor replacements (new and rebuilt), both of which are considered "soft." Hunter Publishing, 1975 Service Job Analysis reports a total of 4,082,000 new/rebuilt carburetors being installed in 1975. This amounts to about 3% of the 125,000,000 gasoline engined vehicles on the road. Frost and Sullivan, based on their projections of the special reports to FTC in 1967 (which they indicated may be understated), reports total wholesale sales of \$55,800,000 for carburetors. Considering an average wholesale price of \$18 each, the unit market would be about 3.1 million, or less than the Hunter data.

The missing element appears to be carburetor kits that are used for rebuilding by the repair shop in place of a rebuilt unit. Frost and Sullivan further projects a market of \$36.6 million for carburetor kits in 1975. At an average wholesale price of \$5 each, a total of 7.3 million kits were sold. Considering only the Frost and Sullivan data, therefore, approximately 3.1 million complete units were sold plus 7.3 million kits for a total market of 10.4 million carburetor service jobs.

Unlike the Census of Manufacturers where data is reported for automotive use only (SIC 3711), we suspect that the information provided to the FTC in 1967 by the component manufacturers may have been for all of their sales including off-road (SIC 3254, 3531, 3533, 3537). Accordingly, we adjusted the market volume figure downward by 10% - from 10.4 million to 9.4 million - to apply to the automotive market only. With 125 million gas engined vehicles on the road in 1975, 7.5% had either a new or rebuilt carburetor installed. The replacement factor of .75 was used over a 10-year period.

c. Fuel Pumps

Although both new and rebuilt fuel pumps are used to effect repairs, only new pumps are used for unscheduled maintenance because of their dominance in the market place. The 1972 Census of Manufacturers reports 7.9 million new fuel pumps being shipped to the aftermarket. In addition, 2.5 million rebuilt units are reported to be shipped through all channels. Since it is doubtful that rebuilt units would be used at the OEM level, it is assumed that these 2.5 million rebuilt units would be shipped to the aftermarket - making the total aftermarket unit sales 10.4 million in 1972.

Frost and Sullivan forecasts that unit shipments have declined approximately 3.7% per year from 1972 to 1975 because of the improved quality of OEM pumps. This, therefore, would provide an estimated total replacement market of 9.5 million units in 1975. With a total of 130 million vehicles on the road in 1975, it is estimated that 7.3% or 9.5 million of them replaced a fuel pump. Over a 10-year period, therefore, a factor of .73 would apply.

d. Starters/Alternators/Generators

The only published data that could be found relative to the market for starters, generators, or alternators was the 1975 Service Job Analysis from Hunter Publishing Co. This data reports that 11,579,000 new or rebuilt starters were installed in 1975 and 5,148,000 generators. Direct contact with the major aftermarket manufacturers in these areas (Champion Parts, Raylock Corporation and Arrow Automotive) basically confirms the market for starters as being about 11.6 million units but reports the generator/ alternator market at about the same volume - as opposed to the 5 million reported by Hunter. Based on the available information, and using our own experience, we estimate both markets to be about 11.6 million units in 1975 - assuming the data reported by Hunter for generators was due to a sampling error.

The ll.5 million unit total replacement market includes some 10 million trucks and buses over 10,000 GVW. Because of the high mileage associated with this group, we estimate that their use of starters, generators and alternators would be greater than the light duty truck or passenger car market - thereby reducing the market to some 10 million units of each for the passenger vehicle market. With 120 million cars and light trucks using 10 million starters and alternators in 1975, we estimated that 8.3% of them had a replacement installed. Over a 10-year period, therefore, the factor would be .8.

e. Water Pump

The 1972 Census of Manufacturers reports sales of 6.6 million new water pumps to the aftermarket. In addition, 6.2 million rebuilt units were sold. Assuming all rebuilt units would be sold to the aftermarket, the total number of replacement units sold in 1972 was 12.8 million units. With 117 million total vehicles using 12.8 million water pumps in 1972, it was estimated that 11% of them replaced a water pump. Assuming no reason for this relationship to change, a factor of 1.0 was used for the 10-year period. f. Radiator

Maintenance costs for radiators is difficult to allocate based on available information. The 1972 Census of Manufacturers reports 800,000 radiators being sold into the aftermarket. It is assumed that most of these were for replacement in vehicles involved in accidents. Hunter's 1975 Service Job Analysis reports 11,923,000 repair jobs performed on radiators. These repair jobs could range from a reverse flush/minor "in-car" repair to a complete recore. These repairs would have a broad range of costs in both parts and labor and would vary by vehicle based on size and accessory equipment, such as air conditioning.

Based on Hunter information all vehicles will have approximately one radiator repair over the 10-year period. In order to achieve a representative average cost of all repairs not influenced by accident damage, and taking into consideration that any repair made to the radiator probably would supplant a scheduled cooling system service, we applied a flat \$50 cost plus the specific time to remove and replace the radiator for all vehicles and reduced the frequency factor from 1.0 to .5. This is a somewhat different approach than was previously used because the 800,000 radiators replaced due to accident will put-off or negate the need for radiator repair on 8 million vehicles during the 10-year period and are probably part of the ll million reported repairs. The most common radiator repair is a thorough off car cleaning costing approximately \$35 or less with many small leaks (top and bottom tanks) being repaired on the vehicle. Also, a percentage of the reported "repairs" would probably be in car cleaning/reverse flusher and, as such, it would take the place of a scheduled cooling system flush/coolant replacement cycle.

g. Shock Absorbers

The shock absorber picture is somewhat complex because the industry does not believe shocks are sold for cars over 10-year old. (Statistics indicate sales for cars over 10-years old are negligible) Thus the vehicle population purchasing shock absorbers is less than the total vehicle population. The population of cars 10-years old or less was 93,200,000 for 1975, compared to the total population of 107 million. Total sales figures indicate 45 to 50 million shocks were sold for use on these 93.2 million cars and light trucks. This gives a frequency of 5.2, but this was adjusted to 5.0 because a percentage of shocks sold are of the load leveler/ helper variety and are being installed because of a special vehicle application or change in vehicle use.

h. Ball Joints

Hunter's 1975 Service Job Analysis reports 10,193,000 repair jobs performed for ball replacements, or about 10% of the vehicles every year. This is equivalent to all vehicles over a 10-year period or a frequency factor of 1.0. Since the repair industry tends to replace ball joints in pairs, two <u>load</u> carrying ball joints were priced for this item.

i. Front End Alignments

The Hunter Service Job Analysis reports 31 million front end alignment jobs being performed. This is equivalent to about 25% of the vehicles being serviced each year or each vehicle being serviced approximately twice in its lifetime (100,000 miles). The frequency factor used was 2.0.

j. Universal Joints

The 1972 Census of Manufacturers reports 10.3 million universal joint repair kits being shipped into the aftermarket, as well as 600,000 new universal joints, or about one universal joint per vehicle. This compares to the 1975 Hunter Service Job Analysis information of 13.5 million replacements with the increase of vehicles in 1975 as compared to 1972. The frequency factor used, therefore, was 1.0.

k. Brake Shoes/Pads

The 1975 Hunter Service Job Analysis reports 60.8 million (wheels) brake shoes relined and 16.9 million (wheels) disc pads replaced. This is equivalent to about 35 million axle sets (2 wheels) of replacement brake shoes/pads in 1975. No other "hard" data could be found to confirm these statistics. The Hunter data is based on jobs performed in all repair facilities except mass merchandisers, specialty brake shops or the "do-it-yourself" market. Brake lining repair is a service activity that is performed to a large degree through repair facilities not covered by the Hunter study. To adjust the market size accordingly, therefore, we estimate these facilities perform an additional 25-30% of the brake lining repairs - increasing the total market to about 50 million axle sets annually. Therefore, over 100,000 miles, the average vehicle would use about five axle sets of brake shoes/pads. Based upon interviews with manufacturers and experience in the repair industry, it was determined that these five axle sets would be used with three sets on the front axle and two sets on the rear axle.

1. Brake Drums/Discs

Much of the service work performed on brake drums involves "turning" or "grinding" rather than actual replacement. The Census data, therefore, is not adequate to determine maintenance costs. The 1975 Hunter data reports a total of 40 million service jobs being performed on brake drums - either new replacements or "turned." This is equivalent to 10 million vehicles having all four drums repaired in 1975 - or all vehicles having all four drums repaired over a 10-year period.

m. Wheel Cylinders

The 1972 U.S. Census of Manufacturers reports 5.5 million wheel cylinders being shipped to the automotive aftermarket. This data, however, is not indicative of the maintenance performed on wheel cylinders since the majority of repairs are made with rebuilding kits. Hunter's 1975 Job Analysis reports 35.5 million jobs performed in replacing or overhauling wheel cylinders/calipers. This is equivalent to servicing all four wheel cylinders on about 10 million vehicles - or once for all vehicles over a 10-year period. Costs used in computing wheel cylinder/caliper repairs are based on two caliper/rebuilding kits and two rear-wheel cylinders.

n. Master Cylinders

The master cylinder market, according to major industry sources, was 4 million units annually for 1975. Over a 10-year period this equates to a frequency factor of 0.40.

o. Batteries

For 1975, 30.3 million batteries were placed in 107 million vehicles for a frequency factor of 2.8. Sales information was obtained from the Battery Council International, Gould Battery, General Battery, and other information in Chilton files. Battery life expectancy, however, is greatly influenced by weather conditions and will vary widely by region of the country.

p. Brake Fluid

Because of the down-sizing efforts in the industry and the high percentage of small imported vehicles in the U.S. fleet, the average hydraulic brake system contains about 1-1½ pints of fluid. This system should be bled completely at time of cylinder repair. Considering that wheel cylinders will be replaced/overhauled once in 100,000 miles, approximately 1-1½ pints of brake fluid will be used. In addition, it is expected that approximately ½ pint will be used to top off fluid levels because of extended maintenance intervals. Considering these factors, we estimate the average vehicle uses 1½ pints of brake fluid in 100,000 miles.

q. Spark Plugs

Although spark plugs were listed as an unscheduled maintenance item in the previous data base, spark plugs are a scheduled maintenance item for all vehicles in this data base.

r. Tires

The replacement intervals for tires were developed by vehicle based on several assumptions. It was assumed that all tires are replaced with the same type (bias, radial, belted) and size supplied as original equipment. It was also assumed that the tires will run the mileage guaranteed by Sears for the size, quality and type tire supplied as original equipment. This resulted in the following frequency factors:

- Bias ply 16.00 (16 tires/10 years)
- Bias belted 12.00 (12 tires/10 years)
- Radial 8.00 (8 tires/10 years)

All of the frequency factors developed for tires assume:

- Proper inflation is maintained.
- No manufacturing defect exists in the OEM tire causing early failure.
- SNOW TIRES, used on some vehicles only in certain regions of the country, are not included.

Because of the difference in replacement internals by tire types, it is virtually impossible to substantiate these intervals with market figures. This is particularly true of the 1977 through 1979 period as the radial tire is occupying an ever-increasing share of the replacement market.

Sears mileage guarantee and pricing from the 1978 Fall/Winter Catalog was used because:

- Sears is one of the few manufacturers to still offer a mileage guarantee.
- Sears is one of the top three replacement tire marketers and there is less than a two percentage point share of market spread between the top three retailers.

s. Mufflers

The 1972 Census of Manufacturers reports 32.5 million mufflers being shipped to the automotive aftermarket. Frost and Sullivan projected an increase to 37.8 million in 1975. This would be equivalent to about 30% of the vehicles replacing a muffler in 1975 or all vehicles replacing a muffler an average of three times over a 10-year period.

t. Exhaust Crossover/Tail Pipes

Based on the 1972 Census of Manufacturers, 42.3 million pipes (used in exhaust systems) were shipped to the automotive aftermarket. Using Frost and Sullivan's projections, the market in 1975 would have grown to about 45 million units. This would be equivalent to four pipes/vehicle over a 10-year period.

Based on other independent estimates we received on the total market, the figure of 45 million appeared somewhat low. Recognizing that industry practice frequently involves replacement of a tail pipe at the same time a muffler is replaced, we estimate 30 million tail pipes are replaced, or about three per vehicle, over a 10-year period. In addition, we estimate, based on an industry contact, that two exhaust and/or crossover pipes are replaced over a 10-year period, which would make the total market 50 million pipes rather than the 42.3 million reported in the Census. u. Ignition Parts (Distributor Caps, Rotors, Voltage Regulators, Spark Plug Wires)

The only published "hard data" that could be found in this area included a number of parts as a group or category. Frost and Sullivan projected a total wholesale market of \$390 million in 1975 for this category - which is equivalent to 1 billion at retail. Based on contacts with manufacturers, we estimated the frequency of replacement for these components as follows:

- Voltage regulator 1.0
- Distributor cap 1.0
- Rotor 4.0
- Spark plug wires 1.0

v. Lamps/Bulbs/Flashers, etc.

These components were included as a group with an arbitrary fixed cost of \$10 and 0.5 hours labor charge for total replacement over the 10-year/100,000 mile period. It is predicated on one sealed beam (\$5.12), one flasher (\$3.45) and two turn signal (\$1.40) bulbs. This figure is based on input from industry contacts and NAPA list prices for parts.

w. Brake Boosters, Power Steering/Seats, Washer Pumps, Heater Cores, AC Compressors and Condensors/Receivers, Hose and Belts, Tie Rod Ends, Power Windows, Fuel Injection Components, Electric Pumps, etc.

Replacement or service intervals on these items were based on discussions with industry experts. No "hard data" to support them could be found, largely because their failure rates are so small.

6.0 MATERIAL COSTS AND LABOR HOUR REQUIREMENTS METHODOLOGY

The development of specific cost data for each of the scheduled and unscheduled maintenance items was necessary to enable DOT/TSC to analyze vehicle maintenance costs by servicing facility type and by year. Data had to be gathered relative to parts costs, labor hour requirements to effect repair, and the labor hour dollar rate normally charged by each of the four servicing facilities being considered -- franchised car dealers, gasoline service stations, independent repair garages and specialty shops.

The necessary reference materials were gathered and numbered, and a master reference source list was created. Specific data can easily be traced to its source through the use of this master list. Since the approach in developing this information varies, each of the subject areas are discussed in the following paragraphs.

6.1 MATERIAL COST DATA

Recognizing that the various servicing facilities frequently obtain replacement parts from a variety of sources at different prices, it was necessary to establish costs for each facility that reflected the average "real world" situation.

6.1.1 Franchised Car Dealer Purchase Patterns

Although franchised car dealers purchase parts from a number of sources, they usually purchase and inventory parts supplied by their particular vehicle manufacturer, i.e., Ford dealers buy from Ford, Chevrolet dealers buy from General Motors, etc. The retail parts' costs for dealers, therefore, were derived from the parts and price books supplied to the dealers by their respective vehicle manufacturers.

Price books pertinent to the mid- to late-1978 calendar year were used throughout the study to assure pricing parity between all manufacturers' products. The individual part numbers were also recorded during the assembly of the raw data, even though this was not a requirement, so that pricing could be easily traced.

6.1.2 Service Station Material Cost Data

Service stations normally purchase their parts from local jobbers or distributors in addition to their oil company's somewhat limited parts affiliation. Traditionally, service stations do not maintain high parts inventory levels and as a result tend to use the parts' jobbers heavily. Material cost data for this type of facility was, therefore, developed using two primary parts sources. The two sources are the Atlas Supply Company and the National Automotive Parts Association (NAPA) jobbers. The Atlas Supply Company is the aftermarket supplier to Exxon, American Oil and Standard Oil companies and is considered to be representative of the oil company affiliated parts supplier. Atlas parts and price catalogs applicable to the late-1978 period were used to develop material cost information for the parts from their line.

The NAPA is the largest independent, aftermarket parts distribution group and is, therefore, considered representative of typical aftermarket parts suppliers. NAPA parts and price catalogs for the pertinent time frame were used to establish materials costs for the parts not normally supplied by Atlas.

6.1.3 Independent Repair Garage Material Cost

Independent repair garages without manufacturing or oil company affiliations normally purchase their parts from local parts jobbers or distributors such as NAPA. Materials costs for this type of repair facility, therefore, were developed from NAPA parts and price catalogs for the mid- to late-1978 time frame. NAPA was used for the reasons previously stated in the discussion of service station material costs.

6.1.4 Specialty Shop Material Costs

Specialty shops purchase their parts either from a local distributor, if the shop is an independent, or through a parent company, if the shop is part of a franchised chain such as Midas Muffler. Actual costs of parts are frequently difficult to assess since most of their retail pricing is based on "package" or "Menu" pricing such as:

- A tune-up for \$39.95
- Replace muffler for \$31.00
- A brake job for \$59.95

Rather than attempt to break out the cost of parts and labor for specialty shops, costs are combined in the data base. The total package costs were developed by reviewing newspaper ads and through direct inputs from the franchising companies for each of the repair areas, i.e., brakes, exhaust, tune-up, front end alignment, shock absorbers, etc.

6.1.5 Special Material Cost Considerations

In a further attempt to make the data as reflective as possible of actual conditions, the following materials parts cost adjustments were made.

• When a part was not available for an imported vehicle from the sources indicated, cost information was developed from World Parts.

- Recognizing the impact of advertising and the good business sense of the industry, national brand pricing on highly competitive items, such as antifreeze, was used since the majority of service facilities use a national brand -- even though they may have their own company brand available.
- For replacement of the proprietary parts of a car manufacturer, it was assumed that the service station and/or independent repair shop would purchase these parts from the car dealer. Therefore, the material costs for these parts were derived from the vehicle manufacturers' parts/price books.
- The market for rebuilt parts, i.e., alternators, starters, water pumps, etc., has become a major factor in the repair industry. Since selected items, such as those mentioned, are used more frequently than new items, the costs indicated for all servicing facility types are for rebuilt rather than new parts, if available.

NAPA is a major supplier of rebuilt parts and was used as the price source. All material costs are presented on the data tape in mid- to late-1978 dollars.

6.1.6 Labor Hour Requirements

The amount of time necessary to perform individual repairs varies somewhat with the repair industry and ranges from the use of a published labor guide to strictly the amount of actual time spent on the particular repair. By far the most prevalent method of determining labor requirements is the use of a published, other than car manufacturer sourced, labor guide. Chilton Company's "Labor Guide and Parts Manual" is one of the most widely used and, therefore, is the reference source employed to determine labor hour requirements.

Certain vagaries of labor hour requirements must, however, be understood in order to have a more realistic understanding of these labor guides and general industry practices. The manuals normally provide labor time requirements for individual maintenance operations, but when two or more operations are performed at the same time, the total labor hour requirements are reduced accordingly. For example, the labor hour requirement for an oil change is 0.3; the requirement for an oil filter is also 0.3 hours. When these two operations are performed at the same time, however, the combined labor hour requirement is only 0.3 hours.

Similarly, many service facilities will not charge labor for performing some basic maintenance tasks such as changing oil and/or filter because of either competitive pressures or the profit on the required parts is adequate. Additionally, there exists a "double standard" in labor hours charged to replace certain items. For example, a fuel filter replacement may be charged for if it is performed as a single repair, but may not be charged for when done in combination with a tune-up. The extent of these variances from times indicated in the labor guides will be determined from various available Chilton surveys.

The labor manuals also include a series of "package rates" for performing a specified list of services such as an emissions control tune-up at 1.8 hours for a V-8 engine; a 10-point safety check at 1.0 hours and a minor engine tune-up at 1.8 hours for a V-8 engine. These combined rates were used when it was appropriate. In cases where these package rates did not correspond directly with the manufacturer's recommended schedule for emission check or tuneup, the rates will be adjusted accordingly by identifying the different elements and assigning labor times to them based on time records accumulated in Chilton's files and/or professional judgement.

As indicated in the materials cost section (6.1.5), the specialty shops usually offer "package prices" which include labor and parts. They do not break down that portion of the cost related to labor. Their advantage in the market often is their ability to offer a lower total price because they become specialists in a given repair activity and can consequently perform a repair faster than the manuals indicate. Therefore, labor hours for specialty shops were not used in making cost analysis of the repair activities.

6.1.7 Labor Rates Per Hour

The hourly labor rates charged by the repair industry varies considerably by type of repair establishment, by geographical area of the country, and by urban and rural communities. To establish an average national labor rate per hour for car dealers, independent repair shops, and service stations; a copy of the current Chilton survey of labor rates and selected repair practices was used.

The survey is geographically representative of the continental United States as the repair facilities surveyed were randomly selected from *Motor Age* circulation lists. The types of repair facilities included in the survey were luxury car dealers, domestic non-luxury car dealers, imported car dealers (top four imports), independent repair shops, and gasoline service stations. Careful selection was used to provide a statistically representative sample of each type of facility. The survey report indicates the composite average national labor rate for the five facility types surveyed to be \$15.40. The metropolitan area rate is \$16.70 and the nonmetropolitan rate is \$12.70. The average national labor rates charged by facility type is reported as follows:

-	Luxury domestic	car	deal	lers	\$23.00
-	Non-luxury domes	stic	car	dealers	21.50

-	Imported car dealers (top 4 imports)	\$18.00
-	Gasoline service stations	14.50
-	Independent repair shops	15.00

When analyzing the cost of vehicle repair by facility type, several items must be taken into consideration. The first is that many service stations, independent repair shops, and domestic new car dealers do not provide full service for imported vehicles for a variety of reasons and these vehicles appear to be returned to the car dealer for a much longer period of time than are domestic vehicles. The second item is that the captive imports, Dodge Colt and Ford Fiesta, should be computed at the domestic non-luxury labor rate when a comparison of dealer servicing costs versus gasoline station or independent repair is made because they are sold through domestic dealers. Also, gasoline stations and to a lesser degree, independent repair garages may not have the capability to perform all of the scheduled and unscheduled maintenance services covered in this report.

6.1.8 Data Collection and Processing

Data accumulated during this project was collated and recorded on magnetic tape. The data has been delivered on nine (9) track unlabeled tape at a recording density of 800 BPI, conforming to the EBCDIC transmission code. As specified by the contract, each tape has been accompanied by a printout of the data, a structure definition sheet and a file description. The definition sheet (Table 6-1), structure definition sheet and file description (Table 6-2) and shown on the following pages.

The actual data collected during the course of this project, formated as shown in Table 6-3, is contained in Appendix E. The sample format provided in Table 6-3 is complete with description/ definition of headings and also references to other explanatory sources in this report which describe the various parameters of the data.

The Transportation Systems Center (TSC), through the use of various computer programs, has summarized the labor and material costs for each vehicle in the data bank for each of the garage facilities. A sample format of the summary data is presented in Table 6-4. The summary of costs for each vehicle by repair facility type is contained in Appendix F. The cost summary shown in Appendix F includes the labor and material costs for the scheduled and unscheduled maintenance. Once the garage facility is selected, the scheduled cost is computed as follows:

- For each maintenance item, divide the mileage interval (in thousands) into 100 to obtain the number of times (n) it would be done in a 100 thousand mile lifetime. The fractions are dropped.
- Multiply the factor (n) by the appropriate material cost (DLR.MAT., SS MAT or IND.MAT) to obtain the scheduled material cost.
- 3. Multiply the factor (n) by the labor hours and by the appropriate labor rate to obtain the scheduled labor cost.
- After obtaining all these products for each of the maintenance items, they are added to give the total scheduled costs.

A similar procedure is followed to compute the unscheduled costs. The only difference is in Step 1, where the multiplications factor is given as a whole number or decimal for the unscheduled maintenance items. It should be noted that the unscheduled costs in Appendix F are different from the costs discussed in Section 8.1.1. The costs in Appendix F reflect a "National Average" instead of a failure of all unscheduled items. TABLE 6-1. FIELD DEFINITIONS AND CODE TABLES

Field No.

01) VEHICLE IDENTIFICATION CODE, comprised of 15 digits, indicating the unique identification number assigned to each vehicle, the manufacturer, model year, body class, engine size, engine configuration and number of cylinders and transmission type.

The codes and their placement follow:

Column No.

Unique vehicle identification number. 1-2

3-7 Manufacturers' code.

GM	-	General Motors
Ford	-	Ford Motor Co.
		Chrysler Corp.
AMC	-	American Motors
Volks	-	Volkswagen
Toyot	-	Toyota
Datsu	-	Datsun
Honda	-	Honda

Model Year.

1	-	1970
2	-	1971
3	-	1972
4	-	1973
5	-	1974
6	-	1975
7	-	1976
8		1977
9	-	1978
10	-	1979

9

8

Body Class.

1	-	L	-	Luxury Std.
2	-	S	-	Standard
3	-	I	-	Intermediate
4	-	С	-	Compact
5	-	SC	-	Subcompact
6	-	М	-	Minicompact (not used)
7	-	т	-	Truck
8	-	V	-	Van
9	-	\mathbf{LI}	-	Luxury intermediate

10-12 Engine C.I.D.

Field No.	Column No.	
	13	Cylinder Configuration.
		l - V 2 - L 3 - H 4 - R (rotary)
	14	Number of Cylinders.
		1 - 8 2 - 6 3 - 4 4 - 1 (rotary)
	15	Type of Transmission
		l - Automatic 2 - Manual
02)	16-19	Vehicle Weight in Lbs.
03)	20-24	Vehicle Price in Dollars.
04)	25-29	Maintenance I.D. No. and Info. Source.
	25	Type of Maintenance.
		l - Scheduled 2 - Unscheduled
	26	Blank Space.
	27-28	Maintenance Task or Item.
	29	Indication of Possible Additional Informa- tion under other Maintenance Items.
		 1 - Sole source of information, no need to look further. 2 - Possibility of additional data under another category
05)	30-35	Occurrence designation.
	30-31	Type of Occurrence.
		 M.I Coded for <u>Mileage Interval</u> for scheduled maintenance. F.F Coded for <u>Frequency Factor</u> for unscheduled maintenance.

Table 6-1 (cont.)

Field No. Column No.

32-35 Occurrence Designation.

Mileage Interval - Recommended schedule for performance of maintenance tasks (i.e., 12 means every 12,000 miles).
Frequency Factor - Average number of times maintenance item will have to be performed during vehicle life (3.0 means requiring repair or replacement 3 times during the vehicle life).

34 Fixed Decimal Point.

- 06) 36-41 Dealer Material Cost in Dollars and Cents with Column 39 a Fixed Decimal Point.
- 07) 42-47 Service Station Material Cost in Dollars and Cents with Column 45 a Fixed Decimal Point.
- 08) 48-53 Independent Repair Shop Material Cost in Dollars and Cents with Column 51 a Fixed Decimal Point.
- 09) 54-57 Labor Hours in 10th of an hour with Column 56 a Fixed Decimal Point.
- 10) 58-63 Specialty Shop Total Repair Cost in Dollars and Cents with Column 61 a Fixed Decimal Point.

11) 64-69 Indicated Occurrence.

- 2 Staggered occurrence
- 65 Fixed Hyphen.

66-69 First Time of Occurrence in Thousands of Miles.

12) 70-73 Cycle Stagger in Thousands of Miles. Field 12 will be used only when the regularly scheduled repair interval is different than the first occurrence for the repair and a "2" is recorded in Column 64.

Chillion MANAGEMENT INFORMATION SERVICES

SYSTE	MNAME							5	SYSTEM STEP NO.				
SYSTE	MSTEP	NAME TAPE REFORMAT	·	DATE									
L			ILE DES	CRIPTIC)N								
FILE N	AME C VEH	ICLE MAINTENANCE DATA E					DRDS	IZE FI	LEID \$ BYPASS				
ORGAN	IZATIO	MAGNETIC TAPE - SEQUEN	TIAL					IENCE	FLD BLOCK SIZE 1-2, 04 730				
			N-Numeric		P-Pack	L			exidecimal				
FIELD	SUB FIELD	FIELD NAME	POSIT	TO	NO. BYTES	FLD	DEC	NO. DIGIT	REMARKS				
01		Veh ID Code	01	15	15	A	-	-					
02		Veh Weight	16	19	4	N	-	4	Lbs.				
03		Price	20	24	5	N	-	5	Dollars				
04		Maint. ID No.	25	29	5	A	-	4					
	A	Maint. Type	25	25	1	N	-	1					
	В	Blank	26	26	1	A	-	-					
	с	ID No.	27	28	2	N	-	2					
	D	Inf. Source	29	29	1	N	-	1					
05		Occurrence Desig.	30	35	6	A	1	3					
	A	Occurrence Type	30	31	2	A	-	_					
	в	Cycle	32	35	4	N	1	3	Miles or Freq. Rate				
06		Dealer Mat. Cost	36	41	6	N	2	5	Dollars & Cents				
07		Serv. Mat. Cost	42	47	6	N	2	5	Dollars & Cents				
08		I.R. Mat. Cost	48	53	6	N	2	5	Dollars & Cents				
09		Labor Hours	54	57	4	N	1	3					
10		SS Total Cost	58	63	6	N	2	5	Dollars & Cents				
11		Indicated Occurrence	64	69	6	A	1	4	Type of Cycle & Miles				
	A	One Time Occurrence	64	64	1	N	-	1					
	в	Hyphen	65	65	1	A	-	-					
	с	First Cycle	66	69	4	N	1	3	Thousand Miles				
12		Cycle Stagger	70	73	4	N	1	3	Thousand Miles				
						-		ļ					

FORM 10359(7/77)

MAINTENANCE
SCHEDULED
6-3.
TABLE

MFG	MUDEL YÉAR		V EHICLE	u I		BUDY CLASS	C1D	CONFIG	CALIN	TRANS	VEHICLE I.D. NUMBER (SEE EXHIBIT IA, IB, IC, ID)
GMC	1791	CHEVKULET NUVA	AV Ü			CR	250		Ŷ	AUTO	15
	I T E A		MAINTENANCE ITEM NO.	TYPE S IS SCHEDULED MAINT. 4 NS IS E UNSCHEDULED MAINT.**	MILEAGE INTERVAL	DEALER GARAGE MATERIAL COST		SERVICE STATION STATION GARAGE MATERIAL OOST	INDEPENDENT GARAGE MATERIAL COST	LABOR HOURS	SPEC TOTAL COST
CODLING SYST CODLING SYST COULANT AEPL PUWERTR	CUULINU COOLING SYSTEM FLUSH COULANT KEPLACEMENT PUMERTRAIN AND EMISSIONS CANTRAU	STIDAS C.ATR	(10) (9)	νv	30°000 30°000	1.60 6.U0		1.60 6.00	1 • 60 6 • 00	0°400 0°400	0.00
TAANSMIS	TRANSMISSION FLUIDIOIL) TRANSMISSION FLUIDIOIL)			s s	60.000 60.000	6.12 4.65		6.12 3.90	6.12 3.98	0. 700 0. 200	
OIL FILTER UIL	ER		(2)	აა	7500/15000 7.500	6.05 5.00		6.66 5.00	7.85 5.00	0.300 0.000	0.00 *STAG 0.00
EMISSIONS			(101)	ŝ	30.000	7.31		7.75	8.12	0.500	0.00
EMISSIUNS 3	S 3 REFER TO	DIX D	(14)	v v	22.500 15.000	0.00 2.56		0.00 3.20	0.00 1.63	0.400	0.00
C SPARK PLUGS		REFER TO APPENDIX D	(32)	s s	45.00U 7500/255U0	00.00	-4	.3•02 0•00	13.80 0.00	0.400 0.600	0.00 0.00 *STAG
SAFETY 2 SAFETY 2 SAFETY 1 REPACK W ROTATE T CHASSIS (L BEARING S/BALANGE	REFER TO APPENDIX D S (FRONT BRNGS)	(37) (36) (28) (24) (11)	nnnn	15.000 7.500 30.000 7500/15000	0000 0000 0000 0000 0000 0000 0000 0000 0000		0, 00 0, 00 0, 00 0, 00 0, 00 0, 00 0, 00	0.00 0.00 0.00 0.00 0.00	0.800 0.800 1.800 0.500 0.500	0.00 0.00 0.00 0.00 *STAG 0.00

NOTE: ALL COST BASED ON 1978 DOLLARS.

*STAG - This note indicates a staggered mileage interval. Example 7500/15000 infers that the first occurrence is at 7500 miles and every 15000 miles after 7500. **Note: This column is labeled frequency factor as described in Section 5.1 for the unscheduled maintenance items.

7.0 TASK 5 - ENGINE AND TRANSMISSION REPAIR COST AND FREQUENCY COMPARISON

7.1 PURPOSE

The purpose of this task is to develop estimates of the frequency of repair, lifetime in miles and costs to repair the engines and transmissions of typical passenger automobiles. The scope of this task is limited to a 1970 model year, domestic full-size passenger automobile with automatic transmission (V8 engine of 300-400 cubic inch displacement) and to a typical imported sub-compact passenger automobile with a manual transmission (four cylinder engine of 70-120 cubic inch displacement).

It should be noted that engines and transmissions were not included in the data base that was developed since it was assumed that these items would not require unscheduled maintenance over a 100,000 mile lifetime with scheduled maintenance being performed. The principal effort in this task, therefore, was to determine differences that might exist between the two body classes comparing a domestic and imported vehicle in a "real-world" situation.

7.2 LIMITATIONS

The information presented in this section was developed subject to certain limitations. The most severe limitation is that no "hard" data exists relating to the actual failure point, in miles, of various engine components. Additionally, engine and transmission failure occur on such a limited scale, are so varied in type and are repaired in such a variety of manners that they are virtually impossible to track. Furthermore, individual component parts and/or assemblies fit several model year vehicles so that sales volume figures of specific components cannot be related to failure frequencies for a given model year. The average 1970 passenger automobile has long since passed from its original owner, and possibly the second, and historical service records are virtually non-existent. And finally, high mileage fleet maintenance records which have been investigated are not considered to be representative of "normal" average vehicle use or maintenance and thus are not applicable to this study.

7.3 METHODOLOGY

The methodology used to develop the information required by the various parameters of this task are discussed under separate headings in the following paragraphs.

7.3.1 Vehicle Selection

The selection process used to determine the typical 1970 model domestic full-size V8 passenger automobile and the typical imported subcompact four cylinder passenger automobile involved several individual steps. The 1971 edition of Wards Automotive Yearbook, reporting 1970 model vehicle sales, was used to determine the most popular domestic and imported vehicles that suited the parameters of this task. Additionally, to facilitate comparison the vehicle selection was limited to those vehicles having a conventional drive train layout (water cooled engine in front, transmission attached to engine and the differential separate and mounted in the rear of the vehicle).

The domestic vehicle selected was the full-size 1970 Chevrolet equipped with a 350 cubic inch V8 engine and automatic transmission, since this was the most popular domestic vehicle/engine combination. This vehicle was equipped with air conditioning and power steering since the majority of the 1970 Chevrolets were sold with these options.

The most popular imported vehicle in 1970 was the Volkswagen Type I (Beetle), but because of its unconventional drivetrain (air cooled engine in the rear and transaxle assembly also mounted in the rear) the Volkswagen was replaced by the 1970 Toyota Corolla 1200. The selected Toyota Corolla is equipped with a 73 CID L-4 engine and manual four-speed transmission and no other options.

7.3.2 Frequency of Repairs and Lifetime

The terms "life" and "lifetime," when referring to engines and transmissions, can cause some confusion when discussing how long these components last. For the purpose of this discussion the "lifetime" of an engine or transmission is the time in years or distance traveled in miles that the unit is no longer usable or rebuildable. When the engine or transmission "life" is discussed, the meaning is the time of usage until the unit is in need of major repairs. With these major repairs a new "life" begins and the "lifetime" is extended. Thus, if an engine needs valve work, bearings and rings at 110,000 miles, its "life" is 110,000 miles. Its potential "lifetime" is probably over 300,000 miles because the engine can normally be rebuilt at least twice.

For most automobiles major engine or transmission repairs would be made only once in the vehicle lifetime, if at all. A vehicle may be driven over 100,000 miles and finally scrapped without ever having experienced major engine or transmission repairs. At the time it is scrapped it may not even then need major engine or transmission repairs, but may have become shabby, worn, unable to pass inspection, have little cash value, and so is finally discarded. In fact, though the project scope limits this study to 1970 model vehicles, too few of these have had major repairs to establish a definite repair frequency trend. In addition to this there is very little, if any, hard data on individual vehicles that have been driven over 100,000 miles, except for high mileage groups such as taxi fleets. This is because many vehicles with over 100,000 miles use are several years old, and have changed hands one or more times and their service records have not been kept continuously throughout their lifetimes. There are, of course, some vehicles with 100,000 miles with the same owner with service records which would be most informative to a study such as this. However, any attempt to identify a representative sample of these vehicles is beyond the scope of this contract.

The information available from high mileage fleets that have been investigated previously does not represent normal vehicle usage or maintenance and therefore is not applicable to this study. For these reasons, estimates of frequency of repair for the subject 1970 vehicles are forecasts based on as much data as is available and includes subjective opinions of automotive industry specialists.

Total market sales of engine components were investigated by referencing the 1972 Census of Manufacturers Industry Series for Motor Vehicles and Equipment. This information is limited because information is presented for only main, rod and camshaft bearings.

From the census listings the total domestic shipments for replacements of the parts that were listed were broken down into the number of engines that could be serviced and that number compared to the national vehicle fleet. Component usage is specified for all types of vehicles and is not listed separately for automobiles. As an example, this census information shows that 28.5 million halves of main bearings and 44.6 million halves of rod bearings were shipped for replacement use. If we assume an average engine has ten main bearing halves and 12 rod bearing halves, then main bearings for approximately 2.8 million engines and rod bearings for approximately 3.7 million engines were shipped. Rebuilders indicate that main bearings are not always changed with rod bearings, and the numbers would bear this out. These numbers, divided by the 113 million 1972 vehicle population would indicate 2.5% would replace main bearings and 3.3% would replace rod bearings. These operations usually occur only with major engine repairs.

The main problem, however, is that there is no way to establish when in the vehicle lifetime these repairs took place. All of these repairs could have been made on cars that had more than 100,000 miles on them or are over 10-years old; and over 10 million cars over 10years old existed in 1972. That number has increased since that time.

Over the last 10 years cars of all ages were scrapped at an annual average rate of nearly seven million per year, while the average yearly production has been significantly higher. Registrations of cars over 10-years old topped 16.5 million as of July 1977. Another problem is that the component manufacturers have no way of knowing the end use of the engine for which they have made replacement parts. Many of these engines are used for stationary, off-road, or marine use and hence should not be counted.

To develop better estimates of when major engine and transmission repairs were made in a vehicle life cycle, direct contacts were made with the many companies and organizations in the business of supplying the aftermarket with parts and services required to meet the public's needs for major repairs of engines and transmissions. Also contacted were the major trade associations dealing with rebuilders and suppliers, vehicle manufacturers' engineers, component manufacturers, and a car leasing firm known to maintain complete records. A complete list of those contacted appears in the appendix.

Since it is impossible to develop an <u>absolute</u> life mileage cycle for major engine and transmission repairs, the information acquired from these component and vehicle manufacturers, associations, dealers, service outlets, users and the 1972 census was utilized, along with inputs from automotive specialists, to establish a table giving estimated engine and transmission repair frequencies in terms of percent of vehicles requiring repairs at specified mileages (Table 7-1). This table applies to the two representative 1970 vehicles, the domestic V8 with automatic transmission and the import L4 with manual transmission. Because of the subjectivity of the table, mileage increments were limited to 20,000 miles and percentages were specified in increments of five percent of the cars that would need these major repairs in their lifetime. The table reflects major engine, transmission and valve repair frequencies.

The information available from the above sources did not allow definite distinctions to be made between the replacement cycles of the various internal engine components such as valves, pistons, rings and bearings. Many of these parts are changed during a major rebuild, even if another part failure initiated the rebuild, i.e., bearings were replaced when rings had failed.

Because of these limitations, no chart was constructed to show these components separately. Most rebuilds would include replacement of various combinations of these parts. Information relating to particular component life is discussed and component costs are listed in the section relating to repair costs.

7.3.3 Costs to Repair

The development of cost-to-repair information was more objective in nature than that for frequency-of-repair.

7.3.3.1 Engine Repairs. When an engine wears out and is no longer considered serviceable or a breakage has occurred in a major component, there are a number of choices of repair procedures which the owner may make. A new or rebuilt complete engine may be installed. Alternative approaches are to completely recondition or overhaul the existing

engine or to install a new or rebuilt short block and rework the existing cylinder head or heads.

A common repair that is not as complex as overhauling the complete engine is a valve reconditioning. This involves removing and disassembling the cylinder head(s) and resurfacing the valve and valve seat faces and possibly replacing or refurbishing the valve guides. This work is required when valve guides or seats begin to leak and power drops.

All of these repairs may be performed by a variety of service facilities, but experience shows that major engine repair is usually done by a new car dealer service department or an independent repair shop, many of which specialize in these types of repair. Previous studies¹ indicate that the largest share of engine overhauls are performed by independent repair shops, including specialty shops; the next larger portion is performed by new vehicle dealers; and only about 15 percent are performed by service stations.

Major retail chains such as Sears, with a varied catalog and retail store offering, supply rebuilt engines and components to the do-it-yourself (DIY) market, and certain major stores install rebuild engines and short blocks in their service departments.

Costs vary by type of service facility, due to differences in parts costs from a variety of suppliers and differences in labor rates. In order to examine some of the variations in repair costs for major engine repairs, a number of tables were prepared which show parts, labor and total costs for specified repairs made by various facilities to the representative 1970 vehicles selected. Engine repairs examined include: installation of a complete rebuilt engine, complete engine reconditioning, installation of a short block and rework of cylinder head(s), and performing valve reconditioning.

Facilities examined include a new car dealer, an independent garage and Sears, a major retail chain. Prices for parts supplied to the new car dealer were taken from the Chevrolet or Toyota dealer price books as appropriate. NAPA (National Automobile Parts Association, an auto parts and equipment jobber organization) prices were used for the parts supplied to the independent garage for the domestic vehicle repairs, and World Parts prices were used for independent garage imported vehicle repairs. These suppliers are major nationwide parts distributors. Sears parts prices were used for Sears repairs and supplemented by jobber prices where required. Although the parts sources used as typical are well-known and reputable sources, there is no simple way to determine if the parts supplied by them are equal to, inferior to, or superior to original equipment parts. It is assumed, however, since these are successful suppliers, that parts supplied are of a high quality level.

¹ Hunter's Service Job Analysis 1975. Stanford Research Institute Study - Where Service is Performed, 1970.

In some cases certain service facilities did not carry all of the parts needed to do the specified repairs. In these cases these parts were assumed to be supplied from a logical supplier. As an example, Chevrolet does not carry a complete rebuilt engine in their parts system. For the purpose of establishing a cost for installing a rebuilt engine in a domestic dealership, a jobber rebuilt engine price was used with the balance of the necessary parts being dealer parts. When this situation occurs, this fact is noted in the table footnotes. The tables also indicate what the repair operation entails and what parts are required.

Two tables were also prepared displaying the required parts for all engine repair operations discussed and the parts costs by supplier. Antifreeze and oil, which may vary slightly by price and grade among many similar suppliers, were priced at a common current 1978 level for a quality product and remains the same for all service facilities.

Labor rates applied are national average labor rates for various types of facilities, as determined by a 1978 Chilton survey. The average rates are: \$21.50 per hour for domestic non-luxury new car dealers, \$18.00 per hour for new car dealers handling the top four import makes (Toyota, Datsun, Volkswagen and Honda), and \$15.00 per hour for independent garages. Service stations averaged \$14.50 per hour labor cost, but were not included in the tables as a separate service supplier. Because of the low percentage of major repairs made by service stations (less than 20%) and because gas station parts suppliers (the automotive jobbers) are traditionally the same as for independent garages, service stations were not represented separately. The only total repair cost difference would be \$.50 less per hour of labor for the service stations compared to the independent repair shop, since parts prices are the same.

7.3.3.2 Transmission Repair. In order to discuss transmission or clutch repairs, the parts to be replaced must be established. The RFP for this project did not establish specific parts to be considered in this analysis, presumably because of the wide variety and combination that might be required to repair any one transmission or clutch. To keep this information meaningful and practical, the most common major repairs to an automatic transmission are specified. The replacement of the complete clutch packs, plates and discs in the Turbo Hydramatic 350 transmission was chosen for the 1970 domestic vehicle. This operation requires disassembly of the transmission and replacement of gaskets, screen and fluid. The common manual transmission repairs to the import vehicle were specified as replacement of the clutch disc, pressure plate and throwout bearing.

Parts and labor costs for transmission repairs are developed in the same manner as for major engine repairs, and the same parts suppliers are used.

Tables showing the results are displayed in the next section.

7.4 RESULTS

The information that was collected and analyzed is summarized and discussed in this section. The frequency of repair and life values for engine and transmission major repairs are discussed initially and presented in table form. The repair costs to the selected 1970 domestic and import engines and transmissions are discussed and detailed following the frequency text.

7.4.1 Frequency of Repair and Lifetime

In general, it can be expected that the lifetime of an engine or transmission will exceed the vehicle lifetime as long as major destruction of the block or main case does not occur and worn parts are replaced in a rebuild. Most engine blocks and transmissions can safely be rebuilt twice if exposed to only normal wear and tear. This would allow these units to outlast the car except for the most unusual circumstances.

Many vehicles are driven 120-150 thousand miles without performing major engine or transmission overhauls, while a few (normally with abuse) might require major repairs before 50,000 miles. The decision to make major repairs to an engine or transmission is influenced greatly by the condition (hence value) of the car at the time the repair is required. If the vehicle has had exceptional care and has not been subjected to corrosive conditions, the decision to rebuild may be made even on a high mileage car (100-120 thousand miles). If, on the other hand, the car has suffered major corrosion or physical damage at 90,000 miles, the decision may be made to scrap the car rather than make needed major engine or transmission repairs. Further, a car with the same corrosion problems at 120,000 miles might be used for another 20,000 miles if no major mechanical problems occur. Well over 10% of the vehicles registered (16.5 million in 1977) are over 10-years old and most of those have over 100,000 miles of service. Most would also be with subsequent rather than original owners. The trend in recent years has been to keep cars longer before trade-in or scrapping, apparently due to the increases in cost and extended financing terms offered.

Table 7-1 presents a completely subjective estimate based on all available data sources of when major engine and transmission repairs occur and to what portion of the subject vehicles (a 1970 350 CID, V8 domestic car and a 1970 1200 cc, L4 import car) these failures occur during the life cycle of the auto.

Note that this table expresses mileage in 20,000 mile increments and the minimum percentage shown is 5 percent. These increments are limited because of the subjective nature of the information. Failures were not noted until it was estimated that at least 5 percent of the vehicles that would require major engine or transmission repairs in their lifetime had experienced failures up to that point. Thus, the information in the table that indicates the estimate that 5 percent

TABLE 7-1.ESTIMATED MAJOR ENGINE AND TRANSMISSION
REPAIRS IN PERCENT¹ OF VEHICLES² REQUIRING MAJOR REPAIRS IN LIFETIME BY MILEAGE FOR TWO DESIGNATED VEHICLES

	-		Perce	ent ¹ of	E Vehic	cles 0		
	20	40	60 (1	80 [housar	100 nd Mile	120 es)	140	Above 140
<u>1970 Domestic</u> 350 CID V8 ³								
Engine - Major repairs				5	15	40	40	
Valve job - Cylinder head work			5	10	15	40	30	
Major automatic transmission repairs			5	10	15	35	30	5
<u>1970 Import</u> <u>1200 CC L4</u> ⁴ Engine - Major								
repairs			5	30	55	10		
Valve job - Cylinder head work		30	60	10				
Major manual transmission repairs			5	10	10	30	35	10

¹ Minimum % shown is 5% ² Excludes taxi and police

³ Typical 1970 domestic V8 ⁴ Typical 1970 import L4

of the 1970 domestic 350 CID, V8 engines would require a major rebuild by 80,000 miles means that prior to 80,000 miles no more than 5 percent of the engines would fail or require major repairs. This may have been 1 percent at 50,000 miles, 1 percent at 60,000 miles, 1 percent at 70,000 miles and 2 percent at 80,000 miles, but only is listed in the table when a 5 percent level is reached.

On the other hand, there were or will be some 1970 domestic engines that exceed 140,000 miles before requiring a major rebuild or valve work. The fact that the "Above" column is blank for major engine repairs only indicates that the estimate was that this number would not reach 5 percent. Certainly some cars would be scrapped after going beyond 140,000 miles, but would not be reflected in this table if a major engine or transmission repair were not required.

The percentages expressed are of the cars that require major engine or transmission repairs in their lifetime. If this requirement comes late in the vehicle life (after 100,000 miles, for example), the repairs may not be performed and the car may be scrapped at that time.

Taxis and police cars are not included in these figures since they exist in sufficient quantity to distort the data and would mostly fall into the category above 140,000 miles.

It is interesting to note some facts regarding scrap rates and mileages of vehicles over a 10-year period.² In July 1968 (one yearcount) there were 8,122,000 1967 model vehicles. In July 1977 there were 4,416,000 (ten year-counts). At eight year-counts there were 6,113,000; at six year-counts there were 7,120,000. That indicates that 75 percent of the one year-count vehicles survived eight years and nearly 55 percent survived ten years. In 1978 it was observed that 1967 model year cars traveled 13,200 miles each, per year. This would indicate that in eight years the average 1967 model car has traveled over 100,000 miles, and 75 percent of these are still on the road. Many cars are scrapped for reasons other than major engine or transmission problems (accidents, corrosion, chassis wear). This information would seem to support the assumption used in the basic study, that with normal maintenance few major engine or transmission problems are encountered in 100,000 miles. The missing 25 percent would also include the taxis and police cars and other high-mileage fleet cars that go 200,000 miles in two years and are probably scrapped before eight years.

7.4.1.1 Domestic/Import Engine Repairs. The chart indicates a longer projected engine usage before rebuild for the 350 domestic engine than for the import engine. The general concensus of expert opinion is that the domestic engine can be normally expected to run 110-120 thousand miles over a 10-year period if not exposed to undue abuse and with normal maintenance care. "Real world" maintenance is normally less than the recommended scheduled maintenance which

² MVMA Motor Vehicle Facts and Figures '78, pages 34 and 61.

contributes to earlier engine failure. All available information helps support the fact that the import engine would usually require rebuilding by 100,000 miles.

This particular import engine was initially built in 1970 and valve reconditioning was commonly required by 60/70,000 miles. Subsequent development, and the introduction of harder valves and seats for use with unleaded fuels, has resulted in extended valve life beyond that of the initial versions.

It is common for small engines in import cars, most of which are equipped with solid valve lifters, to require regular adjustments of valve lash. This is not required of most domestic cars since they are equipped with hydraulic lifters which automatically maintain the proper adjustment. If the smaller engines are not adjusted on schedule, and possibly many are not, valve seat leakage can occur prematurely. Valve reconditioning is often required sooner on these smaller import engines than on normal domestic hydraulic lifter equipped engines.

The table reflects the expectations for rebuild of the particular engines selected, and while the domestic engine cycles might be more readily extrapolated to include other years and even makes, the same cannot be said of the import engine information. Subsequent import engines of that type may be expected to travel further before a valve reconditioning is required.

If an engine failure occurs above, say, 80,000 miles, there is a greater likelihood that a lower cost popular import car would be scrapped at that point than there would be for a domestic car in the same condition. This is because the engine repairs could still involve a significant cost; and the value of the car, being less initially, would not justify repair costs. This situation is currently changing due to the increased initial cost of all cars.

7.4.1.2 Transmission Repairs. Estimates of major transmission repairs versus miles of service are also shown in Table 7-1 for the domestic automatic transmission and the import manual 4-speed unit. In general, both transmissions are considered to give long service life in normal service without abuse.

Automatic transmissions are likely to last over 100,000 miles if the oil is not overheated and fluid and filter screen are changed every 25,000 miles or so. Transmission clutch plate manufacturers say that the part numbers on the plates should be readable after 100,000 miles if the oil has not been overheated. These numbers can be removed with a pencil eraser when new. Since a certain amount of abuse occurs, repairs are estimated to begin by 60,000 miles, but experience with many transmissions running to 150,000 miles causes the 5 percent estimate for over 140,000 miles shown in the table.

The basic manual transmission will normally last beyond 100,000 miles and withstand a great deal of abuse before requiring major repairs. With abuse, the synchronizer rings will wear more rapidly than normal, and this will make shifting gradually more difficult. Eventually, metal particles in the gearbox can cause bearing wear, and operating noise may increase. Actual breakage is not common unless severe abuse is encountered.

The clutch disc and pressure plate are also vulnerable to abuse. If engagement of the clutch is not made smoothly, the clutch disc can slip. This creates excessive heat and can eventually cause clutch disc lining failure and checking of the pressure plate and flywheel faces. Transmission failures indicated in the table do not include clutch repairs, as they vary considerably, but repair costs that are discussed later only relate to clutch repairs.

7.4.1.3 Observations and Comments. During the course of investigating this subject matter, many observations and comments were made by the various industry professionals who contributed information. Some of the more specific observations are related here.

One universal comment was that the life of an engine or transmission depended upon a number of factors other than just the mileage operated. Oil change frequency, previously mentioned as being an important factor relative to engine life, was also considered to be important to automatic transmission life. Some other important factors mentioned are:

- Driver habits.
- Climate.
- Road conditions.
- Terrain.
- Drive cycle (urban/rural).
- Maintenance.
- Component quality (original and used in rebuild).
- Other operating conditions (dusty, etc.).
- Owner care.

These factors influence the vehicle experiences indicated in Table 7-1. Were it not for these variables, the table would be more concise.

The subject 1970 domestic engine was generally considered to be capable of going beyond 100,000 miles before requiring major engine work. In fact, taxi and police fleets count on engines in domestic cars to go well beyond 100,000 miles with proper maintenance. Industry engineers expect engine life of 150,000 to 200,000 miles without having the heads off in high mileage service, such as taxi work, if the oil is changed at 2,000 to 2,500 mile intervals.

Oil change intervals in rapid high mileage service does affect engine life. The normal running time in hours for change intervals of 5,000 to 7,500 miles is 150 to 300 ignition hours. Some fleet cars (in police or similar service) that have oil changed at 4,000 mile intervals can run up 400 ignition hours between oil changes. In this kind of service, problems are often encountered by the 100,000 mile mark because of the severity of use and the extended engine operating time between oil changes.

Skilled fleet operators learn to recognize this type of extreme operating condition, and as a result can extend engine life well beyond 100,000 miles, if the fleets will benefit from this, by changing oil at appropriate operating time intervals.

No definitive information was provided or discovered that pinpointed a specific percentage of failures at a certain mileage. In fact, no estimates were offered to indicate any percent of failure versus mileage information. Various sources offered subjective opinions, based on their field experience, as to when engine and transmission failures generally occur on the subject vehicles.

A major lease fleet management concern that keeps thorough records of vehicle component failures on vehicles that are recycled at 50,000 to 60,000 miles could offer no information on engine or transmission failures up to that point. Their records only reflected component failure and any engine failures that may have occurred could not be identified without searching through thousands of vehicle maintenance forms. The indication is that very few failures occur in the popular domestic cars leased by this company.

One piston ring manufacturer, who also operates a franchise engine rebuilding service, observes that it is not uncommon on high mileage engines that require rebuilding to find only one bad piston of a set of 6 or 8 pistons. They also found that there is less than a 50 percent chance that engines needing to be rebuilt will require main bearings. In addition, they believe that a second re-ring job is rarely performed on the same engine and that domestic engine life is commonly 100,000 to 150,000 miles. They also felt that of 1,000 engines that ran 100,000 miles, 30 percent would need a complete rebuild, while more might need only rings.

Import engine longevity, they felt, was perhaps 80% of domestic engines because of smaller sizes and higher rpm levels. For example, an examination of the relative rpm's and piston speeds of the import engine and the domestic 350 CID engine shows that the import engine operates at about 76% greater rpm and about 25% greater piston speed at the same road speed. This would tend to support the premise that the import engine would wear faster. At 60 mph the domestic engine in a full-size vehicle is operating at 2225 rpm, and the average piston speed is 1290 ft./min.

At 60 mph the import engine is turning at 3735 rpm, and the average piston speed is 1618 ft./min. Rpm and piston speed calculations are based on the following:

	Domestic	Import
Tire size Static loaded radius (of tire) Axle ratio Bore/stroke Transmission slip	F 78-14 13.0 2.73 4.0x3.48 (AT) 5%	600x12 11.4 4.22 2.95x2.60 (M) 0

A predominant bearing manufacturer stated that bearings (rod and main) should last the life of the car if maintained properly, i.e., the oil and filters are changed regularly at proper intervals. Others also stressed the importance of changing oil and filters to engine life.

Comments from several rebuilders varied somewhat but indicated that miles traveled before engine rebuild were usually over 80,000. One estimated rebuilds are required somewhere between 85,000 and 135,000 miles, while another said cylinder head work may be required sometime after 50,000 miles and rings and pistons after 80,000 miles. Another estimated that average lifetime (before rebuild) was 100,000 to 150,000 miles.

Transmission rebuilders recommended regular oil and screen changes to extend automatic transmission life. However, a representative of one auto maker indicates their experience shows the usual transmission longevity to be over 100,000 miles, if oil is not overheated (over 250° F) and if the oil is not disturbed. If changed once, then regular changes need to be made thereafter to insure equal life. While this reflects their experience, they do not claim to understand why this may be true.

A nationwide transmission repair chain indicates transmissions requiring major repairs show up after from 60 to 90 thousand miles service, but states that major improvements since 1975 have increased longevity. The key to long life, in their opinion, is regular fluid changes (25,000 miles).

Another major company says they have seen automatic transmissions needing overhaul work from 8,000 to 150,000 miles. External factors play a major role in when rebuilds are required.

An import car dealer says many rebuilds are not performed when needed. When the car is ready for major engine or transmission repairs (80,000 to 100,000 miles), it is traded in. Not many rebuilds are performed. Most of the cars in need of major rebuilds would go to the junkyard, based on their experience. They also feel domestic cars have from 10 to 20 percent longer life.

One transmission part manufacturer believes any transmission will go as long as the engine and often 10 to 20 percent more. Another says if the oil is not overheated in service, the part number printed on the automatic transmission clutch plates will still be there after 100,000 miles.

Other similar comments, observations and opinions were acquired, but the above comments represent the most significant ones.

7.4.2 Costs to Repair

This section discusses the costs to make selected major engine and transmission repairs on a popular 1970 domestic and imported car. The cars, previously selected, are a 1970 Chevrolet with a 350 CID, V8 engine and automatic transmission, and a 1970 Toyota Corolla with a 1200 cc L4 engine and manual transmission.

Costs vary with the type of service facility utilized to do the work because of variations in labor cost and parts supplier costs. Costs to perform the selected repair work are shown for a new car dealer (domestic or import), an independent repair shop and a major retail chain. This represents a variety of repair facilities, and although there are more types of facilities, costs will be similar. For instance, repairs made at service stations would average about 50 cents per labor hour less than the cost shown here for independent garages. Parts prices would be the same.

Costs for repairs consist of parts cost plus labor cost for the work being performed. Some assumptions are made in determining the costs for repairs. These are noted below and are justified in the methodology section where necessary.

- Labor rates are from a 1978 national Chilton survey and represent the national average.
- Labor rates used are:

Domestic non-luxury new car d	lealer	\$21.50/hr.
Independent garage		15.00/hr.
Major retail chain (same as i	independent	
garage)		15.00/hr.
Import (VW, Toyota, Datsun, H	Ionda only)	
(New car dealer)		18.00/hr.

- Labor times are from Chilton's Labor Guide and Part Manual.
- Labor cost is the product of labor rate and labor time.

- Chevrolet dealer parts prices are used for the domestic new car dealer repairs, unless otherwise noted in table footnotes.
- Toyota dealer parts prices are used for the import new car dealer repairs, unless otherwise noted in table footnotes.
- Where the manufacturers price book does not show a list price, the price used is 1.5 times dealer cost.
- NAPA jobber parts prices are used for the independent garage repairs to the domestic car, unless otherwise noted.
- World Parts jobber parts prices are used for the independent garage repairs to the import car, unless otherwise noted.
- Sears parts prices are used for the major retail chain repairs to either car (domestic or import), unless otherwise noted.
- Total cost is the sum of parts costs and labor costs for the operations described.

Several tables follow, along with some discussion of each, that show costs for specified repair operations by various facility types. The table title defines the basic operation. The tables show labor hours required, labor rates by service facility type, and separate parts and labor costs, as well as the total for each facility type. The sub-operations, defining the work that is performed, are listed beneath the table, and the parts required for the work are also listed. Footnotes denote any special comments regarding parts sources or labor prices. In some cases involving import car repairs, the major retail chain is not shown as a repair source because they do not supply the necessary parts.

Also shown are tables listing all of the parts supplied for these major repairs by source and giving list price as paid by the consumer when repairs are made.

7.4.2.1 Engine Repairs. The first set of tables shows costs for making major engine repairs. Tables 7-2 through 7-6 cover repairs to the selected domestic car engine, including a listing of parts costs from various sources. Tables 7-7 through 7-11 provide the same information for the import car engine.

When an engine fails, a variety of approaches can be used to repair it. The first three tables in each set present costs for three approaches as repaired by various facilities. The first approach (Table 7-2, domestic; and 7-7, import) is the installation of a complete rebuilt engine assembly which includes removal and replacement (R and R) of the engine, transferring necessary parts from the old engine to the rebuilt unit, changing filters, and tuning-up the engine including points, condenser, rotor, distributor cap, PCV valve, and spark plugs. Oil and antifreeze are also included.

The second approach (Table 7-3, domestic; and 7-8, import) is to completely recondition the existing engine. This is done by removing the engine, disassembling it, and replacing gaskets, pistons, rings and pins, intake and exhaust valves, rod and main bearings, filters, reboring cylinders, cleaning carbon from cylinder heads (head), grinding valve seats, and reinstalling the engine. Also included is an engine tune-up, e.g., installing new points, condenser, rotor, cap, spark plugs, PCV valve, and replacing the oil and antifreeze.

The third approach (Tables 7-4, domestic; and 7-5, import) is to install a rebuilt short-block assembly and rework the cylinder heads. This requires removing and replacing the engine, transferring all parts not supplied with the short-block assembly, having the heads serviced at an automotive machine shop, and tuning-up the engine. The head work consists of disassembling the heads, grinding valves and seats, cleaning carbon, checking springs, replacing valve stem seals and reassembly. New gaskets are installed, as are filters and tune-up parts, oil and antifreeze.

It is not uncommon after long periods of use for valve seats to deterioriate and cause loss of power. To repair this problem requires removal of the cylinder heads, grinding the valves and seats, cleaning carbon, renewing the necessary gaskets and performing a minor engine tune-up (no new parts). Since this is a semi-major engine repair, costs for valve reconditioning are shown in Tables 7-5, domestic; and 7-10, import.

Tables 7-6 and 7-11 show the parts required for all of the engine repairs considered here.

In each case, the total cost of the same repairs is greatest at the new car dealers, followed by the independent garage, and least if repaired at the retail chain. Some factors must be mentioned, however, in analyzing these costs.

The domestic new car dealer does not have a rebuilt engine assembly available through their parts system. The cost shown in Table 7-2 is for a rebuilt engine assembly supplied by a national jobber. In practice, a dealer would acquire an engine from a jobber or rebuilder if he were to do this work and if he could not get one through his factory parts channel.

The retail chain store repair cost shown in this table is a flat repair charge quoted by the Harrisburg, PA, Sears store. Most stores of this chain would not perform the installation work, but the parts cost comparison is of interest. Most of the rebuilt engines sold by this retail chain would be installed by the automobile owners themselves. In Table 7-3 the cost shown for rebuilding an engine by a major retail chain consists of the retail chain parts prices, supplemented by jobber supplied values, and labor at \$15 per hour. In actual practice, the chain would normally not perform this type of work.

In Table 7-4 two costs are shown for new car dealer service. The domestic new car dealer does not have a rebuilt short block in their parts system, but does have a new short block. Costs for a new short block and repairs using a jobber supplied rebuilt short block are both shown for comparison. The head work cost is the list cost to have heads reconditioned by a specialty machine shop after they have been removed from the engine.

If the work was performed on site, the cost should be similar for that part of the work. Table 7-5 compares costs for performing valve reconditioning separately, including removal and replacement of the head.

Table 7-6 shows the list parts costs from three sources, domestic new car dealer, domestic parts jobber and retail chain. These list prices represent what the consumer pays for these parts as a portion of service work by the dealer or independent garage. If he were to purchase these parts "over-the-counter" from these sources, the jobber supplied parts would cost less, by about 10 to 15 percent, but the prices from the others would be the same.

It is interesting to note that the jobber prices, in many cases, are higher than the new car dealer price for the same part. In many cases the retail chain prices are much lower than the other sources. The price for chain store piston rings (\$13.99) is for cast iron rings, but their chrome ring set is only \$17.99, which is also much less than the new car dealer or jobber costs which are also for chrome rings sets. A comparison of quality was not possible.

When the new car dealer parts costs were determined from the manufacturers' parts and price books, it was noted that the exhaust valve price was unusually high at \$17.55 compared to the normal dealer and aftermarket price of around \$7.00. Other parts' sources priced the exhaust valves for this engine at nearly the same price as the intake valves. But while the manufacturer's price on the intake valve was conventional at \$6.55, the exhaust valve was priced at \$17.55 in their November 1978 price book. The price in the prior (May 1978) price book was also high at \$16.10. The manufacturer's cost for an oversize exhaust valve for the same engine is \$7.65 in the November 1978 price book. Although there is no explanation for the higher price, a parts cost penalty of over \$80 is incurred for this one item when a rebuild is performed by a dealer.

In examining the import car engine repair costs, some other facts are of interest.

Neither the import car dealer nor the import parts jobber supply a rebuilt engine for the import car. So Table 7-7 shows the cost for a retail chain supplied unit for all three facilities. In actual practice only a limited number of retail chain stores would perform this work. Since the major parts cost (the rebuilt engine) is the same for all three repair sources, the total costs vary less than 3%.

Table 7-8 shows engine rebuild costs for the import car 1200 c.c. engine. Note that the new car dealer cost for parts is slightly less than those supplied from the jobber. This is offset by the increased labor costs, however.

Short block assemblies were available only from the dealer and only as new units. That cost was used for Table 7-9. No costs were shown for a major retail chain in this table or in Table 7-10 (valve reconditioning) since the major parts were not available from the chain source.

Table 7-11 shows the cost of all parts required for the import engine repairs discussed, from the import dealer, jobber and chain. Many dealer parts prices are higher than the jobber prices, exceptions being pistons and the common electrical tune-up parts and filters. The net result is a slightly lower dealer cost for all the parts required to rebuild an engine.

7.4.2.2 <u>Transmission Repairs</u>. Tabulated information regarding transmission repair costs is presented in Tables 7-12 through 7-16. Automatic transmission repairs to the representative domestic vehicle include replacement of all clutch plates and discs, gaskets, rings, seals, filter screen and oil. Manual transmission repairs include only replacement of the clutch disc, pressure plate and throwout bearing on the import car.

Table 7-12 indicates the costs to replace the clutch plates and discs in the 1970 domestic automatic transmissions. Costs for the parts required, from various sources, are shown in Table 7-15.

By comparison, the cost of installing a chain store rebuilt automatic transmission in the selected 1970 domestic car is shown in Table 7-13. This rebuilt unit is supplied to the chain by an independent rebuilder. All bushings, o-rings, clutch plates, seals, band linings and gaskets are always replaced. The case and other parts are inspected for soundness and replaced if necessary. This cost is higher than having the transmission overhauled, as specified, by the three service facility types studied.

It is also of interest to note that the motorist seeking major automatic transmission repairs can find numerous specialty shops which will supply "rebuilt" transmissions or will overhaul the motorist's own unit. These rebuilds vary in both cost and content and are not directly comparable to the work specified in the table. Three major specialty transmission repair franchises estimate the average cost for replacing all clutch and disc plates, bands, screen, gaskets, and oil in a domestic automatic transmission is \$275 to \$300, with a six-month guarantee. A complete rebuild with all bushings and all replaceable parts renewed costs from \$450 to \$500.

One of these franchisers offers a rebuilt unit with a guarantee for as long as you own your car that costs \$350. That rebuild includes replacement of clutches and bands, as well as selected bushings and metal seals and requires a once-a-year, no cost, fluid and screen change to be made at the servicing franchise.

Other, more local, multi-outlet transmission specialty shops offer rebuilt automatic transmissions on an exchange basis for \$175 plus fluid. Another charges \$240 plus fluid and includes an exchange torque converter. These rebuilders overhaul your old transmission by replacing only parts that need to be replaced plus a minimum of gaskets and seals, thus saving parts costs.

Table 7-14 shows the cost of replacing the clutch assembly, disc and throwout bearing by a dealer and an independent repair shop. Chain store costs were not included because the chain did not sell parts for this import service job. Parts cost are listed in Table 7-16.

TABLE 7-2.INSTALL COMPLETE REBUILT ENGINE FOR 1970350CIDV8DOMESTICCAR(AT+AC+PS)

LABOR HOURS - 10.8

		\$ - COSTS		
\$/HR LABOR RATE	REPAIR FACILITY	PARTS	LABOR	TOTAL
21.50	New Car Dealer	815 ¹	232	1,047
15.00	Independent Garage	825 ²	162	987
Flat Charge	Major Retail Chain	788 ³	1504	938

Install rebuilt engine includes: R&R engine, transfer all
parts not supplied with engine, tune-up engine.

PARTS REQUIRED: Rebuilt engine, oil filter, air filter, distributor cap, rotor, points, condenser, PCV valve, spark plugs, oil, antifreeze.

¹Jobber rebuilt engine + dealer parts. ²All parts from jobber. ³All parts from retail chain.

⁴Flat charge, chain store, Harrisburg, PA.

TABLE 7-3. COMPLETE ENGINE RECONDITION COSTS FOR 1970, 350 CID V8 DOMESTIC CAR (AT+AC+PS)

		\$ - COSTS		
\$/HR LABOR RATE	REPAIR FACILITY	PARTS	LABOR	TOTAL
21.50	New Car Dealer	671 ¹	800	1,471
15.00	Independent Garage	541²	558	1,099
15.00	Major Retail Chain	284 ³	558	842

LABOR HOURS - 37.2

- Engine recondition includes: R&R engine, rebore cylinders, install new pistons, rings, pins, rod and main bearings, intake and exhaust valves, clean carbon, grind seats, and tune-up.
- PARTS REQUIRED: Rings, gaskets, pistons with pins, valvesintake and exhaust, rod bearings, main bearings, oil filter, air filter, distributor cap, rotor, points, condenser, PCV valve, spark plugs, oil, antifreeze.

¹Dealer parts.

- ²Jobber parts.
- ³Chain parts plus jobber valves.

TABLE 7-4. INSTALL SHORT BLOCK AND REWORK HEADS FOR1970, 350 CID, V8 DOMESTIC CAR (AT+AC+PS)

LABOR HOURS - 15.7

		\$ - COSTS			
\$/HR LABOR RATE	REPAIR FACILITY	PARTS	LABOR	HEAD WORK	TOTAL
21.50	New Car Dealer	976 ¹ 624 ²	338 338	55 ⁶ 55	1,370 1,018
15.00	Independent Garage	634 ³	290	55	924
Flat Charge	Major Retail Chain	6214	200 ⁵	55	876

Install short block includes: R&R engine, transfer all parts and units not supplied with short block assembly, tune-up engine.

- Head work includes: Disassemble, grind valves and seats, clean carbon, check springs, new valve stem seals, reassemble.
- PARTS REQUIRED: Short block assembly, oil filter, air filter, distributor cap, rotor, points, condenser, PCV valve, spark plugs, oil, antifreeze.

²Jobber rebuilt short block + dealer parts.

¹Dealer new short block + dealer parts.

³Jobber parts.

⁴Chain parts.

⁵Flat charge, chain, Harrisburg, PA.

⁶Average of four auto machine shops, Philadelphia, PA, area.

TABLE 7-5. VALVE JOB FOR 1970, 350 CID V8 DOMESTIC CAR (AT+AC+PS)

LABOR HOURS - 13.8

		\$ - COSTS		
\$/HR LABOR RATE	REPAIR FACILITY	PARTS	LABOR	TOTAL
21.50	New Car Dealer	15 ¹	297	312
15.00	Independent Garage	23 ²	207	230
15.00	Major Retail Chain	12 ³	207	219

Valve job includes: R&R heads, clean carbon, grind valves, minor engine tune-up.

PARTS REQUIRED: Gaskets and seals

¹Dealer parts ²Jobber parts ³Chain parts

	Car Dealer	Jobber	Chain
Gaskets (top only)	\$20.38	\$22.71	\$11.99
Gaskets (full set)	26.65	36.13	19.90
Intake Valves (8)	52.40	52.40	(52.40) ¹
Exhaust Valves (8)	140.40	51.04	(51.04) ¹
Piston (8)	244.00	224.80	79.12
Rings (set)	74.40	74.98	13.99
Main Bearings (set)	39.45	34.82	14.99
Rod Bearings (set)	37.60	35.28	15.99
Oil Filter (1)	4.80	6.60	2.89
Air Filter (1)	6.45	7.89	2.29
Distributor Cap (1)	6.23	7.38	4.39
Rotor/Points/Condenser (set)	7.71	10.12	4.89
PCV Valve (1)	1.96	1.96	1.96
Spark Plugs (8)	15.20	18.40	5.84
Oil (5 Qts.)	6.50 ²	6.50 ²	6.50 ²
Antifreeze (2 gal.)	8.00 ²	8.00 ²	8.00 ²
Rebuilt Engine	(758.00) ³	758.00	751.004
Rebuilt Short Block Assy.	(567.00) ³	567.00	599.00 ⁴
New Short Block Assy.	919.00	-	-

TABLE 7-6. ENGINE REPAIR PARTS COST FOR 1970, 350 CID V8 DOMESTIC CAR

¹Not supplied by chain - jobber prices. ²Common price - all sources. ³Not supplied by dealer - jobber prices. ⁴Quoted at Harrisburg, PA, store.

TABLE 7-7. INSTALL COMPLETE REBUILT ENGINE FOR1970, 1200 c.c., L4 IMPORT CAR

LABOR HOURS - 7.6

			\$ - COSTS	٤
\$/HR LABOR RATE	REPAIR FACILITY	PARTS	LABOR	TOTAL
18.00	New Car Dealer	938 ¹	137	1,075
15.00	Independent Garage	953²	114	1,067
15.00	Major Retail Chain	935 ³	114	1,049

Install rebuilt engine include: R&R engine, transfer all
parts not supplied with engine, tune-up engine.

PARTS REQUIRED: Rebuilt engine, oil filter, air filter, distributor cap, rotor, points condenser, PCV valve, spark plugs, oil, antifreeze.

¹Chain rebuilt engine + dealer parts

²Chain rebuilt engine + jobber parts

³Chain parts

TABLE 7-8.COMPLETE ENGINE RECONDITION COSTS FOR1970, 1200 c.c., L4 IMPORT CAR

LABOR HOURS - 18.3

			\$ - Costs	
\$/HR LABOR RATE	REPAIR FACILITY	PARTS	LABOR	TOTAL
18.00	New Car Dealer	268¹	329	597
15.00	Independent Garage	276 ²	274	550
15.00	Major Retail Chain	210 ³	275	485

Engine recondition includes: R&R engine, rebore block, install new pistons, rings, pins, rod and main bearings, valves, remove carbon from head, grind seats, and tune-up.

PARTS REQUIRED: Pistons, pins, rings, gaskets, valves - intake & exhaust, rod and main bearings, oil filter, air filter, distributor cap, rotor, points, condenser, PCV valve, spark plugs, oil, antifreeze.

¹Dealer parts ²Jobber parts ³Chain parts + jobber pistons and valves TABLE 7-9. INSTALL SHORT BLOCK AND REWORK HEAD FOR 1970, 1200 c.c., L4 IMPORT CAR

LABOR HOURS - 11.2

			\$ - Costs	
\$/HR LABOR RATE	REPAIR FACILITY	PARTS	LABOR	TOTAL
18.00	New Car Dealer	546 ¹	232	738
15.00	Independent	560²	198	758

- Install short block includes: R&R engine, transfer all parts
 and units not supplied with short block assembly, tune-up
 engine.
- Head work includes: Disassemble, grind valves and seats, clean carbon, check springs, new valve stem seals, reassemble.
- PARTS REQUIRED: Short block assembly, oil filter, air filter, distributor cap, rotor, points, condenser, PCV valve, spark plugs, oil, antifreeze.

¹Dealer new short block + dealer parts

²Dealer new short block + jobber parts

TABLE 7-10. VALVE JOB FOR 1970, 1200 c.c., L4 IMPORT CAR

LABOR HOURS - 7-7

			\$ - Costs	
\$/HR LABOR RATE	REPAIR FACILITY	PARTS	LABOR	TOTAL
18.00	New Car Dealer	211	140	161
15.00	Independent	122	116	128

Valve job includes: R&R cylinder head, clean carbon, grind valves and seats, minor engine tune-up.

PARTS REQUIRED: Gaskets and seals.

¹Dealer parts ²Jobber parts

TABLE 7-11. ENGINE REPAIR PARTS COST FOR 1970, 1200 c.c., L4 IMPORT CAR

	Car Dealer	Jobber	Chain
Gaskets (top only)	\$20.38	\$12.04	ş –
Gaskets (full set)	32.35	27.18	16.99 ¹
Intake Valves (4)	19.20	14.72	(14.72) ²
Exhaust Valves (4)	34.60	26.12	(26.12) ²
Piston (4)	58.32	79.48	(79.48) ²
Rings (set)	32.48	27.14	15.51 ¹
Main Bearings (set)	36.98	33.28	18.49
Rod Bearings (set)	21.58	20.80	9.99 ¹
Oil Filter (l)	4.06	5.17	2.79
Air Filter (l)	2.58	6.26	3.99
Distributor Cap (1)	2.16	5.40	1.89
Rotor/Points/Condenser (set)	4.74	8.44	4.39
PCV Valve (1)	5.48	5.48	1.99
Spark Plugs (4)	4.00	7.12	4.76
Oil (4 Qts.)	5.20 ³	5.20 ³	5.20 ³
Antifreeze (l gal.)	4.00 ³	4.00 ³	4.00 ³
Rebuilt Engine	(906.00) 4	(906.00) 4	906.00
Rebuilt Short Block Assy.	513.41	(513.41) 5	(513.41) ⁵

¹Contained in kit at \$42.49. ²Not supplied by chain - jobber parts. ³Common price - all sources. ⁴Not supplied by dealer or jobber - chain prices. ⁵Not supplied by jobber or chain - dealer prices.

TABLE 7-12. RECONDITION AUTOMATIC TRANSMISSION CLUTCH PLATES AND DISCS FOR 1970, 350 CID V8 DOMESTIC CAR

LABOR HOURS - 8.9

			\$ - Costs	
\$/HR LABOR RATE	REPAIR FACILITY	PARTS	LABOR	TOTAL
21.50	New Car Dealer	1011	191	292
15.00	Independent Garage	95²	134	229
15.00	Major Retail Chain	53 ³	134	187

Recondition automatic transmission includes: R&R transmission & replace forward & direct, intermediate, and low & reverse clutch plates and discs, gaskets, rings and seals.

PARTS REQUIRED: Low and reverse plates (5) and discs (5), intermediate plates (3) and discs (3), forward and direct plates and discs (10), filter screen, gaskets, seals, rings, oil.

¹Dealer parts ²Jobber parts ³Chain parts

TABLE 7-13. INSTALL REBUILT AUTOMATIC TRANSMISSION FOR 1970, 350 CID V8 DOMESTIC CAR

LABOR HOURS - 4.2

			\$ - Costs	
\$/HR LABOR RATE	REPAIR FACILITY	PARTS	LABOR	TOTAL
15.00	Major Retail Chain	297 ¹	63	360

Install rebuilt automatic transmission includes: R&R transmission, transfer necessary parts.

PARTS REQUIRED: Rebuilt transmission, oil.

¹Cost reflects \$60 credit for core (old transmission) plus shipping costs.

TABLE 7-14. REPLACE CLUTCH ASSEMBLY AND THROWOUT BEARING FOR 1970, 1200 c.c., L4 IMPORT CAR

LABOR HOURS - 3.0

			\$ - COSTS	
\$/HR LABOR RATE	REPAIR FACILITY	PARTS	LABOR	TOTAL
18.00	New Car Dealer	82 ¹	54	136
15.00	Independent Garage	93 ²	45	138

Replace clutch assembly and throwout bearing includes: R&R transmission, R&R parts.

PARTS REQUIRED: Clutch disc, clutch pressure plate, throwout bearing.

¹Dealer parts ²Jobber parts

TABLE 7-15. TRANSMISSION REPAIR PARTS COSTS FOR 1970, 350 CID, V8 DOMESTIC CAR WITH AUTOMATIC TRANSMISSION

Part	Car Dealer	Jobber	Chain
Overhaul Kit - Transmission Discs, Plates, Gaskets, Seals, Rings	\$91.34	\$83.95	\$41.99
Oil Filter Screen	5.34	4.89	3.99
Transmission Fluid - 5 qt.	4.10	6.50	6.50
Rebuilt Transmission	-	-	290.00 ¹

¹\$310 less \$60 credit for old unit plus \$40 shipping (2 ways)

TABLE 7-16. CLUTCH REPAIR PARTS COST FOR 1970, 1200 c.c., L4 IMPORT CAR WITH MANUAL TRANSMISSION

Part	Car Dealer	Jobber
Clutch Disc	\$22.68	\$29.04
Pressure Plate	42.22	50.68
Throw-Out Bearing	17.38	12.78

8.1 INTRODUCTION

Task 6 of this contract requires the development of three comparative scenarios relating when, as a function of time, the unscheduled maintenance items are replaced/repaired or performed during the assumed 10-year/100,000 mile lifetime. They also provide comparative analysis of the cost of unscheduled maintenance by year and for the cumulative life cycle of a typical vehicle with average repair records in three distinct 1978 body classes; compact, subcompact and mid-size. Recognizing that there may be substantial differences in yearly and cumulative costs for each vehicle, a range of costs for those deviating from the average was to be developed for each of the body classes. These comparative studies are intended to demonstrate how the costs of unscheduled maintenance are distributed by year over the life of a typical vehicle and to establish repair cost relationships between the individual vehicles in the various body classes.

8.1.1 Limitations and Assumptions

The information presented in these scenarios is based on some assumptions and subject to certain limitations. The primary limititation of this study is that the frequency of failure and mileage interval (when failure occurs) is based on averages of all vehicles for all unscheduled maintenance components. All of these items have a broad life cycle range as a result of uncontrollable variables such as driver habits, weather conditions, topography, etc. Subsequently, although a particular item on average is indicated to fail four times in a 10-year/100 thousand mile life cycle, individual vehicles may experience a failure of that component as much as eight times or not at all over the vehicle life cycle. Similarly, the failures may occur at virtually any mileage interval for the same reasons.

Another major limitation in the development of these scenarios is the items indicated to fail on only one out of every three or four vehicles during the assumed 10-year/100 thousand mile life cycle. The reasons for their failure and the point in time they fail are obscure and difficult to assess. For the purposes of this study, each vehicle included is assumed to experience a failure of all unscheduled maintenance items and, therefore, these scenarios are somewhat inflated and <u>cannot</u> be projected to the repair industry on a national basis. In addition, no "hard" data exists to determine failure frequency differences between manufacturers, models or body classes. The cost differences that do exist, therefore, are strictly the result of parts and labor cost variables among the different vehicles. Finally, the frequency of repair/replacement factors were extracted from the data base and converted into functions of time/ mileage for use in these scenarios and represent average component failures of vehicles that receive "real world" preventative (scheduled) maintenance rather than the factory recommended scheduled maintenance as was used in developing the data base. It is generally accepted by industry experts that factory recommended scheduled maintenance is not followed throughout the life of the vehicle in all areas which could result in premature component failure.

8.2 METHODOLOGY

The unscheduled maintenance year and cumulative costs presented in this section were developed by a multi-step process described in the following paragraphs.

8.2.1 Failure Point in Time Determination

The point in time when an unscheduled maintenance item will fail was determined by converting the frequency factors developed in Task 4 to mileage/time intervals through the use of mathematical calculations, discussions with industry sources and professional judgement.

For example, muffler replacement is shown as having a frequency factor of 3.0. To convert that frequency factor to an "average" year of occurrence, the assumed 100 thousand mile life cycle is divided by the frequency factor of 3.0 -- indicating that each replacement will occur on the average at approximately 33,000 mile intervals.

 $\frac{100,000 \text{ miles}}{3.0 \text{ factor}} = 33,333 \text{ mile intervals}$

This extrapolates to muffler replacement at 33 thousand, 66 thousand, and 99 thousand miles which puts the replacement point in the 4th (30-40 thousand), 7th (60-70 thousand) and 10th (90-100 thousand) years. Both industry sources and professional judgement indicates that in actual on-road use, mufflers can fail anywhere from 15,000 miles and up, depending on driver habits and environmental conditions. Since mufflers do not appear to have a specific point of failure in actual use, the mathematically determined points are used to position muffler failures during the vehicle life cycle.

The only repair frequency factor conversions that were not, at least in part, developed through mathematical calculations were those that indicated an extremely infrequent failure occurrence such as a failure on three out of every ten vehicles over the assumed 10year life cycle. These factors were positioned in time by discussions with industry experts and professional judgement and are strictly subjective.

8.2.2 Development of Cumulative and Yearly Repair Costs

Each of the unscheduled maintenance frequency factors were converted to a point in time/mileage interval and positioned in the appropriate year(s) of failure occurrence. A calculation form was developed for each of the vehicles included in the data base (29), in each of the three body classes being studied (Exhibit II). The material and labor costs developed in Task 4 of this contract were recorded for each vehicle in each body class. The yearly cost of operation and cumulative total life cycle (10-year) costs were then determined by simple addition.

The yearly life cycle costs were then averaged, by year, for all vehicles in each of the three body classes. A graph, depicting average yearly repair costs by body class was constructed and the cumulative life cycle costs of this "average" vehicle plotted on the same graph.

Figures 8-1, 8-2 and 8-3 show the average yearly and cumulative life cycle costs for typical 1978 subcompact, compact and mid-size passenger cars.

In addition, an analysis was made to determine those vehicles in each of the three body classes having the widest deviations from the average yearly costs and cumulative life cycle costs (Figures 8-4, 8-5 and 8-6).

It should be noted that the deviations in costs that occur are due to the variance of parts and labor costs between the least and most expensive to repair vehicles since the repair frequency is constant for all vehicles in this analysis.

8.2.3 Development of Average Repair Costs by Maintenance Item Type

To facilitate the development of average unscheduled item repair/replacement costs, a matrix was developed for each of the three body classes. The matrix is shown in Table 8-1 and indicates the body class, maintenance item, approximate mileage and year of replacement, and the average repair cost of each unscheduled maintenance item. The unscheduled maintenance material and labor cost data shown in the matrix was extrapolated from the data used in developing the previously described graphs.

The difference between the material presented in the graphs and the material presented in the matrix is that the graphs show average repair costs for all vehicles in each body class, and the matrix shows average repair item costs.

8.3 UNSCHEDULED MAINTENANCE LIFE CYCLE COSTS BY BODY CLASS

The average unscheduled maintenance life cycle costs by body class are presented on three graphs, Figures 8-1, 8-2, and 8-3.

Both the average yearly unscheduled maintenance costs and the cumulative total average costs are indicated.

Figure 8-1 displays the projected unscheduled maintenance life cycle costs for the average subcompact vehicle. It is readily apparent that the first three years are relatively maintenance free, with the average vehicle incurring only \$123.17 in repair costs. During the fourth and fifth years, unscheduled repair costs average approximately \$335.00 per year primarily due to the replacement of tires, brakes, exhaust system components and cooling system rubber parts. The projected unscheduled maintenance costs rise considerably during the sixth year of operation and reflect the repair/replacement of various fuel system components, electrical items, suspension components, a universal joint and the water pump. The maintenance performed during the eighth and ninth years, roughly parallels the maintenance performed during the third and fourth years, except the various systems are more extensively repaired. In the tenth year unscheduled maintenance costs are somewhat higher than those of the sixth year because additional major components such as the power steering pump are being repaired/replaced.

The projected cumulative life cycle unscheduled maintenance costs for an average subcompact is \$3,393.92 over the 10-year/100,000 mile period.

Figures 8-2 and 8-3 represent the projected unscheduled maintenance yearly and cumulative life cycle costs of average compact and mid-size vehicles. Table 8-2 illustrates the close similarity of unscheduled maintenance costs for these "average" vehicles in the three body classes. The repair costs projected for the "average" compact are \$215.48 higher than those projected for the "average" subcompact and the projected repair costs of the "average" mid-size vehicle are \$726.18 higher than the "average" subcompact. Compacts and mid-size vehicles cost more to repair than subcompacts largely because they generally have more optional equipment and their tires are proportionately more expensive.

8.3.1 Extremes of Life Cycle Costs by Body Class

Figures 8-4, 8-5, and 8-6 depict the extremes of life cycle costs within each body class. The type of tires installed as original equipment, serviceability features (the ease of repair/replacement), and the amount of optional equipment normally found on the individual vehicle have the greatest inpact on yearly unscheduled maintenance costs.

Tables 8-3, 8-4 and 8-5 display the unscheduled maintenance costs of each vehicle included in this study. The significant difference between the cost extremes of the mid-size vehicles occurs because the high cost and low cost vehicles are aimed at two entirely different market segments and their retail purchase prices are grossly different.

8.3.2 Unscheduled Maintenance Item Average Costs by Body Class

Table 8-1 shows the average cost(s) and year(s) of failure occurrence for the individual unscheduled maintenance items in this study. The costs of the individual items are not additive because all vehicles do not have all of the items or some of the items are used in place of other items on particular vehicles.

This table also indicates the approximate time of failure, in miles, for the individual unscheduled maintenance items. Each maintenance item is discussed in detail in the following paragraphs and any qualifications pertaining to their failure point are indicated.

a. Oil Pumps

Oil pumps, as a rule, do not fail in normal vehicle service. The few oil pumps that do fail (frequency factor .3), fail very late in the vehicles' assumed life and their repair/replacement cost is indicated to fall in the 90-100,000 mile range. No hard data could be found to indicate a specific point of failure and vehicles habitually exceed 100,000 miles without oil pump failure. The average cost of an oil pump replacement is \$89.70 for subcompacts, \$91.96 for compacts and \$79.14 for mid-size vehicles. The mid-size oil pump is the lowest cost because several mid-size V8 engines have externally mounted oil pumps and, as they are easier to repair, the labor charges are considerably less than for internally mounted pumps.

b. Carburetors

Carburetors, affected by a variety of uncontrollable factors, require repair once in a vehicle's lifetime on about 75% of the vehicles. The repair appears to be required most often in the 50-60 thousand mile range, although some vehicles apparently require or receive multiple carburetor repairs. The replacement/repair interval is placed at 55,000 miles arbitrarily, because it is the mid-point of the 50-60 thousand mile range.

c. Fuel Pumps

Fuel Pumps, like carburetors, have a failure rate of less than one per vehicle and it is extremely difficult to determine a specific failure point. The fuel pump can fail at virtually any point in a vehicle's life and at least 25% do not fail at all in the lo-year 100,000 mile life cycle. Driving conditions/habits and general maintenance practices (replacement of filters) appear to affect fuel pump life to some extent. Unfortunately, they are also often damaged in front end collisions so that the frequency factor of .73 may be somewhat inflated. It is generally conceded that they will last at least 5-years/50,000 miles and frequently much longer. They are placed in the sixth year because this appears to be when they fail, if they fail. Typically their replacement can occur at any point throughout the vehicle's life.

d. Power Steering Pumps

Sales figures, indicating a frequency of .3, combined with the fact that power steering pumps are often damaged in frontal accidents

indicate that the pump is virtually trouble free. Very high mileage, 90,000 plus, is often mentioned for the pumps life expectancy. Their repair/replacement costs are placed in the tenth year because of their trouble-free reputation and the fact that most of them do not fail.

e. Under Hood Hoses and Belts

The positioning of the replacement costs of hoses and belts was accomplished strictly by mathematical conversion. These components are sensitive to under hood temperature, maintenance practices, and driving habits. The cost per vehicle is dependent on hose and belt size as well as the number of each present. More hoses and belts are probably replaced because of repair convenience, as preventative measures, or through package repairs than most other vehicle part(s). Their replacement costs appear in the fourth, seventh and tenth years but their actual replacement interval can vary substantially by vehicle.

f. Alternators

Alternators are a major electrical component that require repair/ replacement less than once during a vehicle's lifetime. Driver habits and general maintenance practices pertaining to other vehicle electrical components influence the alternators' replacement rate. They can be damaged in frontal accidents or by misconnected jumper cables and because of their ease of replacement and easy availability are probably replaced more often than necessary, particularly by do-ityourselfers. However, because of their .8 frequency factor and the fact that regulators are commonly installed with them, the alternators' repair/replacement cost is placed in year six. This component appears to have problems on individual vehicles within any given manufacturer, yet will be totally trouble-free on seemingly identical vehicles.

g. Starters

Like the alternator, the starter is sensitive to driver habits and the state of other vehicle electrical components and general vehicle maintenance. Vehicles that are properly maintained and not exposed to excessive starter operation do not appear to experience starter problems. Because of the 0.8 frequency factor and its ties to the other electrical components on the vehicle, the starter's replacement cost is arbitrarily placed in the sixth year.

h. Water Pumps

Water pumps, with a frequency factor of 1.0, fail once during a vehicle's lifetime. An unknown percentage fail as a result of frontal vehicle collision or are replaced because of improper cooling system diagnosis. They appear to fail most frequently above 50,000 miles, although the failure range spans the entire vehicle lifetime and often does not occur on individual vehicles. Vehicles having improperly maintained cooling systems may be prime prospects for water pump replacement.

i. Radiator Repair

Few actual radiators are installed in vehicles for reasons other than collision damage. Radiators are normally subjected to some form of repair, for a variety of reasons. These repairs range from reattaching mounting brackets to replacement of the cooling core (tubed and finned area of the radiator). The cost is wide ranging and the time of occurrence is dependent on vehicle age, cooling system maintenance, and road conditions (vibration). All vehicles appear to incur some form of repair, most often at high mileage. An average repair cost of \$50 plus the labor to remove and reinstall the radiator was used on all vehicles and indicated to occur in the eighth year of operation (75K miles).

j. Wheel Bearing Repack

The repacking of front wheel bearings is done three times over a vehicle's lifetime. Converting the frequency factor to mileage places the repacking operation in the fourth, seventh and tenth years. A charge of \$4 is used on all vehicles to cover the cost of front grease seal replacement which often occurs at the same mileage.

k. Shock Absorbers

The replacement interval of shock absorbers is extremely difficult to position in time because they are traditionally replaced in several different ways; as a single unit, in pairs, and/or in full sets of four units. Shock absorbers can be damaged in accidents, are often replaced unnecessarily because of improper diagnosis, and are subject to impulse purchase/replacement. Mathematically, shock absorbers are replaced singly at five separate intervals throughout the vehicle's lifetime. The years of replacement are the second, fourth, sixth, eighth and tenth. The actual replacement cycle on individual vehicles over the 100,000 mile life cycle can vary from no replacement to a full set of four every 30,000 miles, depending on topography, driver habits, misdiagnosis and owner sales resistance.

1. Front End Alignment

Front end alignment is a service that up until very recently had to be sold to vehicle owners. Vehicles can operate without immediate perceptible problems over a relatively wide band of adjustment. As a result, market figures indicated the average vehicle to receive two front end alignment adjustments over the 10-year/100,000 mile life cycle. These adjustments would occur in the fifth and tenth years mathematically. On an individual vehicle basis, depending on the owner's sales resistance, awareness of fuel economy, tire wear and road conditions, the actual number of times alignment is performed can vary from none to ten times.

m. Ball Joints

As a general practice, ball joints are replaced in pairs. Generally however, the load carrying joints wear more quickly than the non-load carrying joints. As ball joints are only replaced once in a vehicle's lifetime, in this study two load carrying joints were priced to establish a realistic cost factor. The time of replacement is the sixth year, but in the "real world" would be variable from vehicle to vehicle depending on road conditions, general maintenance and whether a "state inspection system" is in operation.

Universal Joints n.

Universal joints generally fail once in a vehicle's lifetime. This failure appears to occur in the sixth year (50 to 60 thousand miles). In actual service, many vehicles will exceed 100,000 miles and never require a universal joint replacement, while others will require or receive the replacement of two universal joints. Improperly driven manual transmissioned vehicles, heavily loaded vehicles and vehicles exposed to habitual rapid acceleration appear to be more prone to universal joint failure than the average vehicle.

ο.

Front Brakes, Disc Pads or Shoes The life expectancy of front brake shoes/pads appears to be anywhere from 10 to 50 thousand miles depending on driver habits, topography, vehicle load and the mode of vehicle operation (city, highway, etc.). Mathematically, and in the opinion of industry experts, average front brake shoes/pads will wear out in 32 to 37 thousand miles. This places the replacement cycle in the fourth, seventh and tenth years.

p.

Machine Disc Rotors and/or Brake Drums Service market data indicates that a vehicle will have all four brake drums/rotors machined once in its lifetime. As a general industry practice, both drums or discs on one axle will be machined or "cut" at the same time to prevent the possibility of a brake imbalance. It appears that in normal service the brake drums/rotors will be cut at the time of the second brake relining or the seventh year for front brake drums/rotors and tenth year for rear brake drums.

Rear Brake Shoes q.

Rear brake shoe life expectancy is dependent on the same variables as front brake shoe life. They, however, are not normally subject to equivalent braking force because of vehicle weight transfer during braking. Rear brake shoes, therefore, last longer than front brake shoes with the average vehicle replacing two sets in its lifetime. Replacement of rear brake shoes will most likely occur in the fifth and tenth year of vehicle life, lasting somewhere between 40 and 50 thousand miles unless abused.

Brake Master Cylinders r.

Master cylinders fail on only about 40% of the vehicles over the 10-year/100,000 mile lifetime. Master cylinder failure is extremely hard to place in time or mileage because of the low failure rate and the fact that vehicle mileage has little to do with a master cylinder's life expectancy. Master cylinders can fail at any time during the third through tenth years or not at all. For the purposes of this scenario they are placed in the ninth year to correspond with the normally high mileage associated with their failure.

s. Wheel Cylinders/Calipers

Market figures indicate that all vehicles will have all four of their wheel cylinders/calipers overhauled/replaced once during the vehicle's lifetime. This overhaul/replacement appears to most occur at the time of the second front brake shoe replacement which occurs in the seventh year. As the four wheel cylinder/calipers may be

either overhauled, replaced or any combination thereof, the cost shown is for overhauling the calipers and replacing the wheel cylinders.

t. Brake Hoses

Brake hoses will be replaced on approximately 80% of the vehicles over a 10-year/100,000 mile lifetime. Normally they are not replaced because of actual failure, but because inspection during a brake repair or normal service interval reveals surface cracks in the casings which may lead to hose failure. They are replaced most often during a brake cylinder/caliper repair and this usually occurs in the seventh year of vehicle operation, if replacement does occur.

u. Steering Tie Rod Ends

Steering tie rod ends appear to be replaced once on every vehicle over the 10-year/100,000 mile life. In actual service, they may never be replaced on some vehicles while others may replace two sets. Their replacement seems to most often occur in the sixth year of operation.

v. Exhaust System: Exhaust Pipe, Muffler and Tail Pipe

Exhaust system component life is highly dependent on vehicle drive cycles and weather conditions rather than mileage. On the average, two exhaust pipes, three mufflers and three tail pipes will be installed on every vehicle during the 10-year/100,000 mile life cycle. The mufflers and tailpipes mathematically would be replaced in the fourth, seventh and tenth years, while the exhaust pipe will be replaced in the fifth and tenth years.

w. Wiper Blade Refills

The frequency factor of 4.0 indicates each vehicle will replace a pair of wiper blade refills four times during its life cycle. Mathematically, the replacement will occur in the third, fifth, eighth and tenth years.

x. Batteries

Approximately 2.8 batteries are required by each vehicle over the 10-year/100,000 mile life cycle. Average life expectancy of all automotive batteries is approximately 42 months. This places the replacement in the fourth, seventh and tenth years.

y. Voltage Regulators

Voltage regulators, like some other vehicle electrical components, are affected by the condition of associated electrical parts and operating conditions. On average, the voltage regulator requires replacement once during a vehicle's lifetime. The most common point of failure appears to be the sixth year of operation, although the range of failure is from two or three during a vehicle's lifetime to none during a vehicle's lifetime.

z. Distributor Cap, Rotor and Plug Wires

Market sales figures and industry experts indicate one distributor cap, four rotors and one set of ignition wires will be replaced on each vehicle during the 10-year/100,000 mile life cycle. The rotor will be replaced during the third, sixth, eighth and tenth years while the distributor cap and wires will be replaced during the eighth year. This will vary considerably from car to car depending on a wide variety of uncontrollable factors including the parts sales orientation of the mechanic.

aa. Tires

Tire life can be seriously shortened by improper inflation pressures, improper vehicle maintenance (out of alignment) and driver habits. Therefore, actual in-service vehicle tire life can vary greatly from car to car. Three different types of tires are used in this scenario. The assumption is made that the OEM tires will be replaced by the same type tire throughout the vehicle's life cycle. These three types of tires have significantly different wearout rates as well as handling and traction characteristics.

Bias ply tires, the lowest price tire, have a life expectancy of approximately 24,500 miles. A vehicle equipped with bias ply tires will replace four sets in the 10-year/100,000 mile life cycle. The replacements will occur in the third, fifth, eighth and tenth year of operation.

Bias belted tires, the mid-priced tire, has a life expectancy of about 33,000 miles in average service. The average vehicle will replace three sets in its lifetime. The approximate years of replacement will be the fourth, seventh and tenth.

Radial ply tires, the most expensive of the three types, are also the longest wearing. They will be replaced twice during a vehicle's lifetime. The years of replacement are projected to be the fifth and tenth. The approximate life of a radial tire appears to be 49,000 miles in average service.

bb. Air Conditioning Compressors/Driers/Condensers, Heater Cores, Fuel Injection Pumps/Nozzles/Control Boxes, Electric Fuel Pumps, Glow Plugs and Ignition Control Boxes

These items either fail infrequently or are newly released and therefore it was not possible to establish specific failure points using industry sales figures and mathematical calculations. Their time placement in this scenario was derived from discussion with industry experts and is, at best, subjective.

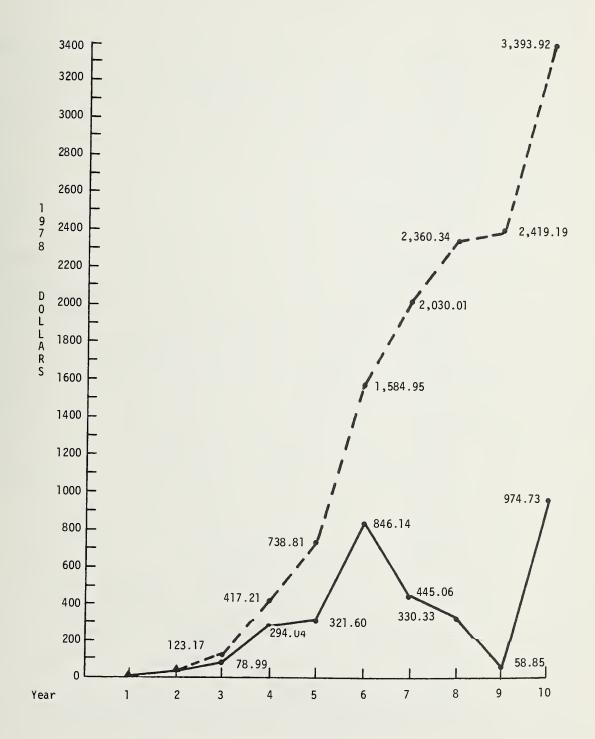


FIGURE 8-1. YEARLY UNSCHEDULED MAINTENANCE COSTS FOR THE AVERAGE SUBCOMPACT AUTOMOBILE AND THE 10-YEAR CUMULATIVE TOTAL

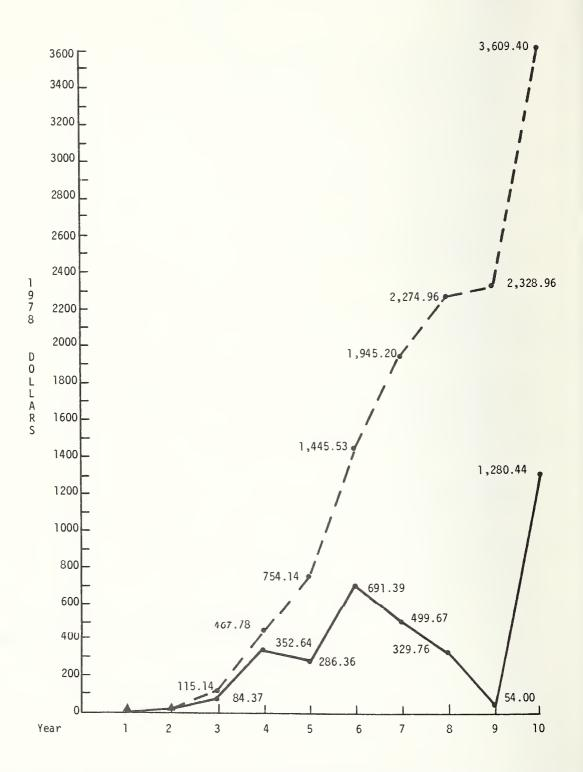


FIGURE 8-2. AVERAGE YEARLY UNSCHEDULED MAINTENANCE COSTS OF 1978 COMPACT AUTOMOBILES AND 10-YEAR CUMULATIVE AVERAGE

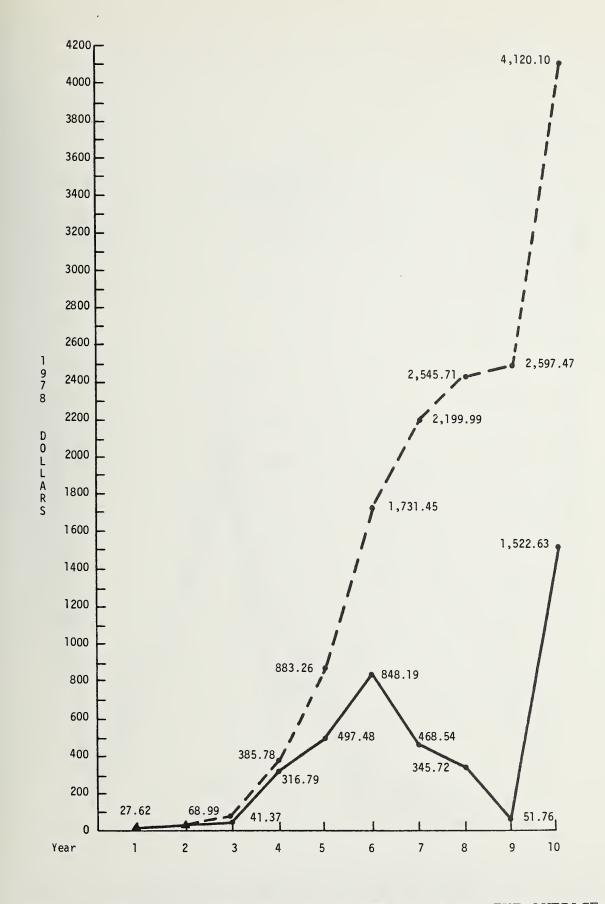


FIGURE 8-3.

YEARLY UNSCHEDULED MAINTENANCE COSTS FOR THE AVERAGE 1978 MID-SIZE AUTOMOBILE AND THE 10-YEAR CUMULATIVE TOTAL

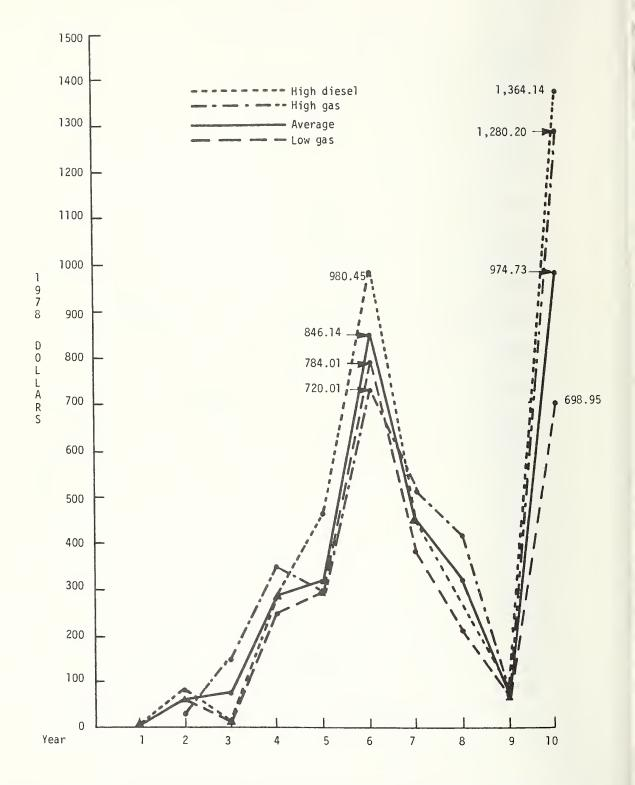


FIGURE 8-4. AVERAGE YEARLY UNSCHEDULED MAINTENANCE COSTS OF SUBCOMPACT AUTOMOBILES AND THE EXTREMES OF DEVIATION ABOVE AND BELOW THAT AVERAGE

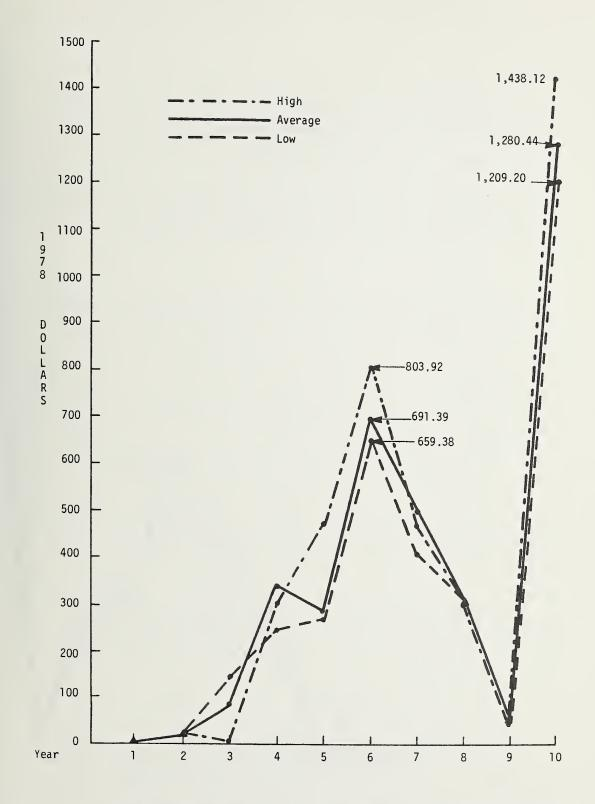


FIGURE 8-5. YEARLY UNSCHEDULED MAINTENANCE COSTS OF THE AVERAGE 1978 COMPACT AUTOMOBILE AND THE EXTREMES OF DEVIATION ABOVE AND BELOW THAT AVERAGE

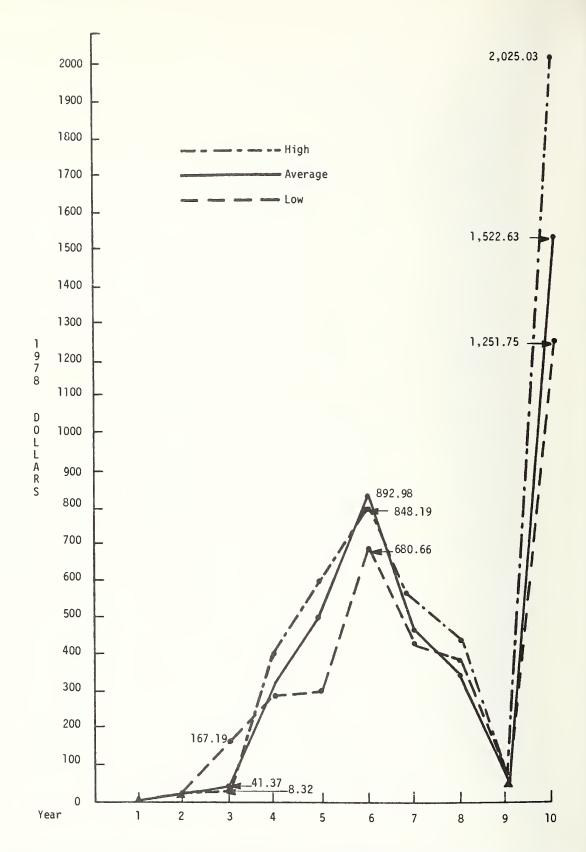


FIGURE 8-6. YEARLY UNSCHEDULED MAINTENANCE COSTS OF MID-SIZE AUTOMOBILES AND THE EXTREMES OF DEVIATION ABOVE AND BELOW THAT AVERAGE

AVERAGE COST OF UNSCHEDULED MAINTENANCE REPAIRS BY BODY CLASS AND YEAR OF OCCURRENCE TABLE 8-1.

Unscheduled Maintenance Item	I tem Number	Approximate Mileage X 1,000	Year(s) of Occurrence	Subcompact Average Cost	Compact Average Cost	Mid-Size Average Cost
Oil Pump	2501	63	10	89.70	91.96	79.14
Carburetor	2511	55	9	136.43	108.33	151.68
Fuel Pump	2521	59	9	51.53	43.51	42.54
Power Steer. Pump	2531	63	10	91.53	95.98	102.48
Hoses & Belts	2542	33/66/99	4,7,10	78.41	86.85	97.26
Alternator	2551	52	9	129.48	85.76	110.95
Starter	2561	52	9	135.48	66.90	85.96
Water Pump	2571	59	9	66.09	69.42	89.77
Radiator	2581	75	80	70.98	79.74	77.27
Wheel Bearing	2592	33/66/99	4,7,10	34.10	Scheduled	Scheduled
Shock Absorber	2601	19/38/57/76/93	2,4,6,8,10	43.61	30.77	27.62
Front End Alignment	2352	49/98	5,10	23.09	39.06	113.08
Ball Joints	2611	51	9	54.05	100.64	42.28
Universal Joint	2621	51	9	76.70	34.00	39.44
Front Brake Pads	2631	33/66/99	4,7,10	44.32	56.64	59.05
Front Brake Rotors	2641	66	7	36.28	38.70	39.24
Rear Brake Shoes	2651	49/98	5,10	54.78	56.48	60.79
Rear Brake Drums	2661	98	10	20.15	21.50	25.48
Master Cylinder	2672	83	6	58.85	54.00	51.76
Wheel Cylinder	2682	66	7	100.33	89.25	10.02
Brake Hoses	2692	66	7	54.30	45.49	47.34
Brake Fluid	2302	66	7	4.50	4.50	4.50
Brake Booster	2701	94	10	135.49	105.74	116.59
Tie Rod Ends	2711	59	9	63.61	69.88	75.48
Exhaust Pipe	2721	49/98	5,10	74.67	58.11	91.42
Muffler	2731	33/66/99	4,7,10	80.65	57.55	76.91
	_	-	-			-

		Approximate		Subcompact	Compact	Mid-Size
Unscheduled Maintenance Item	I tem Number	Mileage X 1,000	Year(s) of Occurrence	Average Cost	Average Cost	Average Cost
	2741	33/66/99	01 7 4	75 97	νο ιε	01 13
			071 · 1 F			01.10
W/S Washer Pump	7/21	29	9	26.36	23.57	25.08
Wiper Refills	2761	24/48/72/96	3,5,8,10	5.81	5.03	4.77
	2771	32/64/96	4,7,10	34.00	34.00	34.00
Voltage Regulator	2781	59	9	39.00	35.93	43.28
Distributor Cap	2792	72	80	16.54	16.78	20.78
	2802	24/58/72/96	3,6,8,10	2.77	2.00	2.76
Spark Plug Wires	2832	72	80	26.03	30.61	57.13
A/C Compressor	2841	66	10	150.23	163.45	199.26
A/C Receiver	2851	66	10	95.28	87.40	101.79
Heater Core	2871	75	80	97.69	84.95	113.85
Lamps/Bulbs/Flasher	2881	59	9	20.08	20.75	20.90
Fuel Injection Pumps	29A1	66	10	289.00	I	ı
Fuel Inj. Nozzles	29B1	75	80	29.35	1	ı
Cont. Box	29D1	95	10	ı	I	214.10
Electric Fuel Pump	29C1	95	10	I	ı	135.20
Glow Plugs	29F1	48/98	5,10	18.50	ı	ı
Ignition Control Box	29El	66	10	95.67	88.12	95.11
Rotate Tires	29G1	46/92	5,10	10.75	10.75	11.00
Tires, Radial	2891	49/98	5,10	193.09	280.32	326.34
Tires, Belted	2891	33/66/99	4,7,10	ı	186.00	ı
Tires, Bias	2891	24/25/49/73/75/98	3,5,8,10	131.95	154.77	169.22
Points & Condenser	2812	19/39/59/79/99	2,4,6,8,10	7.35	ı	ι
Power Windows/Seats	2861	55	9		1	86.63
Elec. Fuel Pump(tank)	29M1	55	9	ı	1	59.18

TABLE 8-1 (Cont.)

Year	Subcompact	Compact	Mid-Size
1	0	0	0
2	44.18	30.77	27.62
3	78.99	84.37	41.37
4	294.04	352.64	316.79
5	321.60	286.36	497.48
6	846.14	691.39	848.19
7	445.06	499.67	468.54
8	330.33	329.76	345.72
9	58.85	54.00	51.76
10	974.73	1,280.44	1,522.63
Total	3,393.92	3,609.40	4,120.10
Difference Above Subcompact	-	215.48	726.18

TABLE 8-2. AVERAGE UNSCHEDULED MAINTENANCE COST COMPARISON BY BODY CLASS

TABLE 8-3. AVERAGE UNSCHEDULED MAINTENANCE COSTS OF 1978 SUBCOMPACT AUTOMOBILES AND EXTREMES OF DEVIATION ABOVE AND BELOW THAT AVERAGE

ID #	Manufacturer	Model	Projected Unscheduled Maint. Costs
			2 745 70
50	Chrysler	Horizon	2,745.78
26	Ford	Pinto	3,193.65
29	AMC	Gremlin	3,200.28
34	Honda	Civic CVCC	3,244.00
49	Ford	Fiesta	3,311.09
32	Datsun	B210	3,322.88
24	General Motors	Chevette	3,360.87
28	Chrysler	Colt	3,410.59
30	Volkswagen	Rabbit (gas)	3,466.93
25	General Motors	Monza	3,488.95
31	Toyota	Corolla	3,613.83
17	Ford	Mustang II	3,801.38
51	Volkswagen	Rabbit (diesel)	3,960.83
	Average Vehicle		3,393.93

Yearly Costs

Year	Lowest Cost #50	Average Cost	Hig Gasoline #17	h Cost Diesel #51	Cumulative Average Cost
1	0	0	0	0	0
2	51.23	44.18	25.70	63.05	44.18
3	7.10	78.99	142.03	8.20	123.17
4	257.67	294.04	367.72	287.95	417.21
5	283.42	321.60	284.13	467.94	738.81
6	784.01	846.14	720.75	980.45	1,584.95
7	388.07	445.06	507.87	440.90	2,030.01
8	212.18	330.33	419.08	277.65	2,360.34
9	63.15	58.85	53.90	70.55	2,419.19
10	698.95	974.73	1,280.20	1,364.14	3,393.92
Projected Total	2,745.78	3,393.92	3,801.38	3,960.83	

TABLE 8-4. AVERAGE UNSCHEDULED MAINTENANCE COSTS OF 1978 COMPACT AUTOMOBILES AND EXTREMES OF DEVIATION ABOVE AND BELOW THAT AVERAGE

ID #	Manufacturer	Model	Projected Unscheduled Maint. Costs
21 15 47 20 18 48	American Motors General Motors American Motors Chrysler Corp. Ford Ford	Concord Nova Pacer Volare Fairmont Granada	3,370.37 3,473.15 3,488.00 3,618.17 3,853.14 3,853.60
	Average Vehicle		3,609.40

Yearly Costs

Year	Lowest Cost #21	Average Cost	High Cost #48	Cumulative Average Cost
1	0	0	0	0
2	24.27	30.77	25.70	30.77
3	150.38	84.37	6.85	115.14
4	255.53	352.64	309.77	467.78
5	273.50	286.36	471.87	754.14
6	659.38	691.39	803.92	1,445.53
7	410.96	499.67	450.67	1,945.20
8	336.28	329.76	299.25	2,274.96
9	50.87	54.00	47.45	2,328.96
10	1,209.20	1,280.44	1,438.12	3,609.40
Projected Total	3,370.37	3,609.40	3,853.60	

TABLE 8-5. AVERAGE UNSCHEDULED MAINTENANCE COSTS OF 1978 MID-SIZE AUTOMOBILES AND EXTREMES OF DEVIATION ABOVE AND BELOW THAT AVERAGE

ID #	Manufacturer	Model	Projected Unscheduled Maint. Costs
14	AMC	Matador	3,596.44
11	General Motors	Grand Prix	3,744.80
10	General Motors	Malibu	3,821.94
53	General Motors	Cutlass	3,846.10
13	Chrysler	Fury	3,954.89
12	Ford	LTD II	4,112.16
52	Ford	Thunderbird	4,123.79
46	General Motors	Regal (turbo)	4,185.21
39	Ford	Versailles	4,771.02
40	General Motors	Seville	5,044.78
	Average Vehicle		4,120.11

Yearly Costs

Year	Lowest Cost #14	Average Cost	High Cost #40	Cumulative Average Cost
1	0	0	0	0
2	25.77	27.62	38.48	27.62
3	167.19	41.37	8.32	68.99
4	292.74	316.79	414.25	385.78
5	303.73	497.48	608.86	883.26
6	680.66	848.19	892.98	1,731.45
7	431.75	468.54	564.17	2,199.99
8	392.92	345.72	442.84	2,545.71
9	49.93	51.76	49.85	2,597.47
10	1,251.75	1,522.63	2,025.03	4,120.10
Projected Total	3,596.44	4,120.10	5,044.78	

LIST
VEHICLE
1979
I-A.
EXHIBIT

ACCESSORY OPTIONS	PS/PD/AC	PS/PD/AC	PS/PD/AC	PS/PD/AC	PS/PD/AC	PS/PD/AC	PS/PD/AC	PS/PD/AC	PS/PD/AC	PS/PD/AC	PS/PD/AC	PS/PD/AC	PS/PD/AC	AC	PS	PS/PD	PD
RETAIL PRICE IN '79	8602	11493	11200	6465	6773	7256	5775	6219	6255	4856	5155	4835	5343	3914	3813	4129	4710
TOTAL MODEL PROD.	339951	291307	160688	612397	441440	66589	358636	228444	58000	100000	425701	382232	79178	310289	138832	215153	67920
CURB WT. INCLUDING OPTIONS	4070	4344	4843	3806	3726	3695	3289	3395	4004	3403	2886	3319	3125	2109	2704	2490	2119
TRANS TYPE & NO. GEARS	A3	A3	A3	A3	A3	A3	A3	A3	A3	A3	A3	A3	A3	A3	A3	A3	A3
ENGINE TYPE & DISPLACE- MENT	V8 350	V8 425	V8 400	V8 305	V8 351	V8 360	V8 267	V8 301	V8 302	L6 250	L6 200	L6 225	L6 258	L4 98	L4 151	L4 140	L4 97.5
MODEL	Electra/225	de Ville	Continental	Impala	LTD	Newport	Malibu	Grand Prix	LTD II	Nova	Fairmount	Volare	Concord	Chevette	Monza	Pinto	Colt
MAKE	Buick	Cadillac	Lincoln	Chev	Ford	Chrysler	Chev	Pontiac	Ford	Chev	Ford	Plymouth	AMC	Chev	Chev	Ford	Dodge
BODY CLASS	(Lux) Standard	(Lux) Standard	(Lux) Standard	Standard	Standard	Standard	Intermediate	Spec Intermed.	Intermediate	Compact	Intermediate	Compact	Compact	Subcompact	Spec Subcompact	Subcompact	Subcompact
CORP	GM	GM	FMC	GM	FMC	CHRY	GM	GM	FMC	GM	FMC	CHRY	AMC	GM	GM	FMC	СНКУ
VID	Ч	£	4	ß	9	7	10	11	12	15	18	20	21	55	25	26	28

-93-

ACCESSORY OPTIONS	PS/AC	PD	D	D		PS/PD/AC	PS/PD/AC	PS/PD/AC	PS/PD/AC	PS/PD/AC	PS/PD/AC	PS/PD/AC	PS/PD/AC	PS/PD/AC	PS/PD/AC	PS/PD/AC	PS/PD/AC
RETAIL PRICE IN '79	4634	5257	4563	4589	4029	6544	7377	6003	6879	12939	15646	6707	6793	6389	6496	7490	7156
TOTAL MODEL PROD.	18820	248770		193081	168000	540000	190001	205000	185000	• 8931	56985	340000	150090	130000	209000	33841	185047
CURB WT. INCLUDING OPTIONS	2589	1779	2196	1970	1757	3847	4339	3568	3853	3834	4289	3725	3887	3748	3668	4041	3403
TRANS TYPE & NO. GEARS	A3	M4	M5	M4	M4	A3	A3	M3	A3	A3	A3	A3	A3	A3	A3	A3	A3
ENGINE TYPE & DISPLACE- MENT	L6 232	L4 88.9	L4 96.9	L4 85.2	L4 90.8	V8 350	V8 350	L6 300	V8 351	V8 302	V8 350	V8 351	V8 350	V8 351	V8 318	elV8 350	o V6 231
MODEL	Spirit	Rabbit	Corolla	210	Civic	C-10	C-20	F-100	F-250	Versailles	Seville	F-150	G-10	E-150	B-200	Delta DieselV8	Regal Turbo V6
MAKE	AMC	ΜΛ	ТОҮ	Datsun	Honda	GM	GM	Ford	Ford	Lincoln	Cadillac	Ford	Chev	Ford	Dodge	olds	Buick
BODY CLASS	Subcompact	Subcompact	Subcompact	Subcompact	Subcompact	Truck, PU (T1)	Truck, PU (T1)	Truck, PU (T1)	Truck, PU (T1)	(Lux) Intermed.	(Lux) Intermed.	Truck, PU	Van	Van	Van	Standard	Intermediate
CORP	AMC	ΜΛ	ТОҮ	DATS	HONDA	GM	GM	FMC	FMC	FMC	GM	FMC	GM	FMC	CHRO	GM	GM
VID	29	30	31	32	34	35	36	37	38	39	40	41	42	43	44	45	46

EXHIBIT I-A. 1979 VEHICLE LIST (CONTINUED)

-94-

ACCESSORY OPTIONS	PS/PD/AC	PS/PD/AC			PD	PS/PD/AC	PS/PD/AC	PS/PD/AC	PS/PD/AC		PS/PD/AC	PS/PD/AC
RETAIL PRICE IN '79	5763	5491	4198	4441	5783	6824	6026	5308	14240	4829	4861	5073
TOTAL MODEL PROD.	187Ì7	315670	76001	166828	17000	370954	507171	50000	10000	95900	250000	210168
CURB. WT. INCLUDING OPTIONS	3228	3360	1770	2167	2042	4308	3408	RB 2705	3895	1985	2561	2634
TRANS TYPE & NO. GEARS	A3	A3	M4	A3	M4	A3	A3	M4 TURB	A3	M4	A3	A3
ENGINE TYPE & DISPLACE- MENT	L6 258	L6 250	L4 97.6	L4104.7	L4 89.7	d V8 302	V8 260	L4 140	V8 350	L4 85.2	V6 171	L4 140
MODEL	Pacer	Granada	Fiesta	Horizon	Rabbit Diesel	Thunderbird	Cutlass	Mustang	Eldorado	310	Citation	Mustang
MAKE	AMC	Ford	Ford	Plymouth	ΜΛ	Ford	olds	Ford	Cadillac	Datsun	Chevy	₽.то.ქ
BODY CLASS	Compact	Compact	Subcompact	Subcompact	Subcompact	Spec Intermed.	Intermediate	Subcompact	(Lux) Intermed.	Subcompact	Compact	Subcompact
CORP	AMC	FMC	FMC	CHRY	ΜΛ	FMC	GM	FMC	GM	DAT	GM	FMC
VID	47	48	49	50	51	52	53	59	56	57	58	54

EXHIBIT I-A. 1979 VEHICLE LIST (CONTINUED)

-95-

ACCESSORY OPTIONS	PS/PD/AC	PS/PD/AC	PS/PD/AC	PS/PD/AC	PS/PD/AC	PS/PD/AC	PS/PD/AC	PS/PD/AC	PS/PD/AC	PS/PD/AC	PS/PD/AC	PS/PD/AC	PS/PD/AC	PS/PD/AC	PS/PD/AC	PS/AC
RETAIL PRICE IN '78 \$	0062	10668	10166	6037	6255	6404	5541	6102	5589	5190	5629	4844	4549	4819	4841	4362
TOTAL MODEL PROD.	348293	270781	100477	673214	375866	83046	372119	214861	176235	87569	16636	323023	201917	403806	254527	118518
CURB WT. INCLUDING OPTIONS	3975	4368	4836	3815	4543	4592	3315	3391	4257	3983	3991	3418	2878	2886	3390	3224
TRANS TYPE & NO. GEARS	A3	A3	A3	A3	A3	A3	A3	A3	АЗ	A3	A3	A3	A3	A3	A3	A3
ENGINE TYPE & DISPLACE- MENT	V8 350	V8 425	V8 460	V8 305	V8 400	V8 400	V8 305	V8 301	V8 351	V8 318	V8 360	L6 250	L4 140	L6 200	L6 225	L6 258
MODEL	Electra 225	de Ville	Continental	Impala	LTD	Newport	Malibu	Grand Prix	LTD II	Fury	Matador	Nova	Mustang II	Fairmont	Volare	Concord
MAKE	Buick	Cadillac	Lincoln	Chev	Ford	Chrysler	Chev	Pontiac	Ford	Plymouth	AMC	Chev	Ford	Ford	Plymouth	AMC
BODY CLASS	(Lux) Standard	(Lux) Standard	(Lux) Standard	Standard	Standard	Standard	Intermediate	Spec Intermed.	Intermediate	Intermediate	Intermediate	Compact	Spec Subcompact	Intermediate	Compact	Compact
CORP	GM	GM	FMC	GM	FMC	СНКҮ	GM	GM	FMC	CHRY	AMC	GM	FMC	FMC	СНКУ	AMC
<u>div</u>	Т	m	4	Ŋ	9	7	10	11	12	13	14	15	54	18	20	21

EXHIBIT I-B. 1978 VEHICLE LIST

-96-

(CONTINUED)
LIST
VEHICLE LIST
1978
I-B.
EXHIBIT

ACCESSORY	PD/AC	PS/AC	PS	ΡD	PS/AC	ΡD	PD	PD		PS/PD/AC	PS/PD		PS/PD	PS/PD/AC	PS/PD/AC	PS/PD/AC
RETAIL PRICE IN '78 \$	4475	4483	3883	4404	4288	5200	4163	4068	3549	5574	5569	4221	5450	12529	14276	5316
TOTAL MODEL PROD.	278673	135744	203704	66988	27112	15100	259344	173081	148000	526000	189000	197000	181000	15284	54375	338000
CURB WT. INCLUDING OPTIONS	2128	2860	2511	2066	2669	2042	2200	1864	1761	3819	4253	3570	4108	3913	4289	4102
TRANS TYPE & NO. GEARS	A3	A3	A3	A3	A3	M4	M5	M4	M4	A3	A3	M3	A3	A3	A3	A3
ENGINE TYPE & DISPLACE- MENT	L4 97.6	L4 140	L4 140	L4 97.4	L6 232	L4 88.9	L4 96.9	L4 85.2	L4 90.8	V8 350	V8 350	Г6	V8 351	V8 302	V8 350	V8 351
MODEL	Chevette	Monza	Pinto	Colt	Gremlin	Rabbit	Corolla	B210	Civic CVCC	CIO	C20	F100	F250	Versailles	Seville	FI50
MAKE	Chev	Chev	Ford	Dodge	AMC	ΜΛ	Toyota	Datsun	Honda					Lincoln	Cadillac	
BODY CLASS	Subcompact	Spec Subcompact	Truck, PU (T1)	Truck, PU (T1)	Pickup (T1)	Pickup (Tl)	(Lux) Intermed.	(Lux) Intermed.	Pickup							
CORP	GM	GM	FMC	CHRY	AMC	ΜΛ	тот	DATS	34 HONDA	GM	GM	FMC	FMC	FMC	GM	FMC
VID	55	25	26	28	29	30	31	32	34 1	35	36	37	38	39	40	41

VID	CORP	BODY CLASS	MAKE	MODEL	ENGINE TYPE & DISPLACE- MENT	TRANS TYPE & NO. GEARS	CURB WT. INCLUDING OPTIONS	TOTAL MODEL PROD.	RETAIL PRICE IN '78 \$	ACCESSORY OPTIONS
						, c	0.00	00001		
42	CHEV	van		G10 Van	UCE 87	Aع	3818	148000	NATC	(17/SY
43	FORD	Van		E150 Econo-	V8 351	A3	3916	129000	5247	PS/PD
44	СНКУ	Van		B200 Tradesman	V8 318	A3	3668	205000	5091	PS/PD
45	GM	STD	olds	Delta 88 Diesel	V8 350	A3	4041		6409	
46	ВM	Intermediate	Buick	Regal Turbo	V8 260	A3	3248		6397	
47	AMC	Compact	AMC	Pacer	L6 258	A3	3302	28535	5103	PD/PS/AC
48	FMC	Compact	Ford	Granada	V8 302	A3	3478	277375	5433	PS/PD/AC
49	FMC	Subcompact	Ford	Fiesta	L4 97.5	M4	1761	92520	3958	
50	СНКУ	Compact	Plymouth	Horizon	L4 104.7	7 M4	2228	83170	4292	
51	MV	Subcompact	W	Rabbit Diesel	L4 89.7	M4	3092	15000	5044	PD
52	FMC	Spec Intermed.	Ford	Thunder- bird	V8 302	A3	4147	347280	6193	PS/PD/AC
53	GM	Intermediate	olds	Cutlass	V8 305	A3	3408	511533	5656	PS/PD/AC

EXHIBIT I-B. 1978 VEHICLE LIST (CONTINUED)

-98-

EXHIBIT I-C. 1977 VEHICLE LIST

ACCESSORY	PS/PD/AC	PS/PS/AC	PS/PD/AC	PS/PD/AC	PS/PD/AC	PS/PD/AC	PS/PD/AC	PS/PD/AC	PS/PD/AC	PS/PD/AC	PS/PD/AC	PS/PD/AC	PS/PD/AC	PS/PD/AC
RETAIL PRICE IN '78 \$	7849	10456	10214	5880	6125	6190	5346	5959	5459	5322	5729	4800	4843	4647
TOTAJ, MODEL, PROD.	377428	264784	95600	661661	415597	127282	328216	288430	208713	101977	30847	365264	141212	90064
CURB WT. INCLUDING OPTIONS	3945	4354	5052	3848	4628	4599	4002	4038	4335	4082	4070	3409	2860	3226
TRANS TYPE & NO. GEARS	A 3	A3	A3	A 3	A 3	A3	A 3	A3	A3	A 3	A3	A3	A3	A3
ENGINE TYPE & DISPLACE- MENT	V8 350	V8 425	V8 460	V8 305	V8 400	V8 400	V8 305	V8 301	V8 351	V8 318	V8 360	L6 250	L4 140	ц6 250
MODEL	Electra 225	de Ville	Continental	Impala	LTD	Newport	Chevelle	Grand Prix	LTD II	Fury	Matador	Nova	Mustang II	Maverick
MAKE	Buick	Cadillac	Lincoln	Chevrolet	Ford	Chrysler	Chevrolet	Pontiac	Ford	Plymouth	AMC	Chevrolet	Ford	Ford
BODY CLASS	(Lux) Standard	(Lux) Standard	(Lux) Standard	Standard	Standard	Standard	Intermediate	Spec Intermed.	Intermediate	Intermediate	Intermediate	Compact	Spec Subcompact	Intermediate
CORP	GM	GM	FMC	GM	FMC	CHRY	GM	GM	FMC	CHRY	AMC	GM	FMC	FMC
VID	1	e	4	2	9	7	10	11	12	13	14	15	54	18

EXHIBIT I-C. 1977 VEHICLE LIST (CONTINUED)

ACCESSORY OPTIONS	PS/PD/AC	PS/AC	PD/AC	PS/AC	PS	PD	PS/AC	PD	PD	PD		PS/PD/AC	PS/PD		DS/PD
RETAIL PRICE IN '78 \$	4814	4698	4211	4939	3950	3839	4058	4362	3295	3571	3179	5583	5954	4227	5469
TOTAL MODEL PROD.	328532	61180	136760	73348	191360	118024	31714	151530	259344	173081	147648	525791	189150	197822	180612
CURB WT. INCLUDING OPTIONS	3489	3160	2139	2882	2529	2280	2920	2042	2300	2020	1761	3869	4333	3568	4069
TRANS TYPE & NO. GRARS	A3	A3	A3	A3	A3	A3	A3	M4	M5	M4	M4	A3	A3	M3	A3
ENGINE TYPE & DISPLACE- MENT	L6 225	L6 258	L4 9706	L4 140	L4 140	L4 97.5	L6 232	L4 97	L4 96.9	L4 85.2	L4 90.8	V8 350	V8 350	L6 300	V8 351
MODEL	Volare	Hornet	Chevette	Monza	Pinto	Colt	Gremlin	Rabbit	Corolla	B210	Civic CVCC	C10	C20	F100	F250
MAKE	Plymouth	AMC	Chevrolet	Chevrolet	Ford	Dodge	AMC	ΔŢ	Toyota	Datsun	Honda				
BODY CLASS	Compact	Compact	Subcompact	Spec Subcompact	Truck, PU (T1)	Truck, PU (T1)	Pickup (T1)	Pickup (Tl)							
CORP	CHRY	AMC	GM	GM	FMC	СНКУ	AMC	ΜΛ	TOY	DATS	HONDA	GM	GM	FMC	FMC
UID	20	21	55	25	26	28	29	30	31	32	34	35	36	37	38

-100-

(CONTINUED)
LIST
VEHICLE
1977
I-C.
EXHIBIT

ACCESSORY	PS/PD/AC	PS/PD/AC	PS/PD/AC	PS/PD	PS/PD	PS/PD	PS/PD/AC	PS/PD/AC		PD	PS/PD/AC	PS/PD/AC
RETAIL PRICE IN '78 \$	12529	14161	5901	5044	5305	5278	4995	5424	3958	5044	5902	5642
TOTAL MODEL PROD.	15434	45060	337068	147377	111239	204984	58264	361220	40549	13176	295779	632742
CURB WT. INCLUDING OPTIONS	3924	4300	4022	3771	3928	3668	3271	3439	1761	3092	4388	4056
TRANS TYPE & NO. GEARS	A3	A3	A3	A3	A3	A3	A3	A3	M4	M4	A3	A 3
ENGINE TYPE & DISPLACE- MENT	V8 351	V8 350	V8 351	V8 350	V8 351	V8 318	L6 258	V8 302	L4 97.5	L4 89.5	V8 351	V8 350
MODEL	Versailles	Seville	F150	Gl0 Van	E-150 Econoline	B200 Tradesman	Pacer	Granada	Fiesta	Rabbit Diesel	Thunder- bird	Cutlass
MAKE	Lincoln	Cadillac					AMC	Ford	Ford	ΔW	Ford	olds
BODY CLASS	(Lux) Intermed.	(Lux) Intermed.	Pickup (T1)	Van (T2)	Van (T2)	Van	Compact	Compact	Subcompact	Subcompact	Spec Intermed.	Intermediate
CORP	FMC	GM	FMC	CHEV	FMC	CHRY	AMC	FMC	FMC	ΜΛ	FMC	GM
<u>VID</u>	39	40	41	42	43	44	47	48	49	51	52	53

					ENGTNE TYPE & DISPLACE-	TYPE TYPE & NO.	CURB WT. INCLUDING	TOTAL MODEL	RETAIL PRICE	ACCESSORY
VID	CORP	BODY CLASS	MAKE	MODEL	MENT	-	OFT1 ONS	PROD.	\$ 81' NI	OPTIONS
I	GM	(Lux) Standard	Buick	Electra 225	V8 455	A3	4788	282040	7833	PS/PD/AC
Υ	GM	(Lux) Standard	Cadillac	de Ville	V8 500	A3	5273	214674	10376	PS/PD/AC
4	FMC	(Lux) Standard	Lincoln	Continental	V8 460	A3	5225	64973	10408	PS/PD/AC
ß	GМ	Standard	Chevrolet	Impala	V8 350	A3	4453	423856	5813	PS/PD/AC
9	FMC	Standard	Ford	LTD	V8 400	АЗ	4685	359414	5979	PS/PD/AC
7	CHRY	Standard	Chrysler	Newport	V8 400	A3	4722	77320	6189	PS/PD/AC
10	GM	Intermediate	Chevrolet	Chevelle	V8 350	A3	4119	333243	5266	PS/PD/AC
11	GM	Intermediate	Pontiac	Grand Prix	V8 350	A3	4282	228091	5939	PS/PD/AC
12	FMC	Intermediate	Ford	Torino	V8 351	A3	4345	172572	5246	PS/PD/AC
13	CHRY	Intermediate	Plymouth	Fury	V8 318	A3	4121	86139	5370	PS/PD/AC
14	AMC	Intermediate	AMC	Matador	V8 304	A3	3947	41513	5162	PS/PD/AC
15	GM	Compact	Chevrolet	Nova	L6 250	A3	3465	334728	4722	PS/PD/AC
54	FMC	Spec Subcompact	Ford	Mustang II	L4 140	A3	2940	172365	4878	PS/PD/AC
18	FMC	Intermediate	Ford	Maverick	L6 250	A3	3188	126423	4622	PS/AC
20	СНКУ	Compact	Plymouth	Volare	L6 225	A3	3402	255008	4734	PS/PD/AC
21	AMC	Compact	AMC	Hornet	L6 258	A3	3150	71577	4558	PS/AC

EXHIBIT I-D. 1976 VEHICLE LIST

-102-

EXHIBIT I-D. 1976 VEHICLE LIST (CONTINUED)

ACCESSORY	PD/AC	PS/AC	PS	PD	PS/AC	ΡD	PD	PD	PD	PS/PD/AC	PS/PD		PS/PD	PS/PD/AC
RETAIL PRICE IN '78 \$	4280	5057	4099	4480	4134	4239	3683	3633	3347	5407	5283	4275	5240	13976
TOTAL MODEL PROD.	187817	80905	275222	74204	52941	112056	187321	147643	132286	458424	172419	225154	189631	43772
CURB WT. INCLUDING OPTIONS	2108	2906	2657	2225	2875	1782	2360	2055	1758	3925	4417	3587	4151	4349
TTRANS TYPE & NO. GEARS	A3	A3	A3	A3	A3	M4	M4	M4	M4	A3	A3	M4	A3	A3
ENCINE TYPE & DISPLACE- MENT	L4 97.6	L4 140	L4 140	L4 97.5	цб 232	L4 96.9	L4 96.9	L4 8512	L4 90.8	V8 350	V8 350	L6 300	V8 360	L6 350
TEIOOW	Chevette	Monza	Pinto	Colt	Gremlin	Rabbit	Corolla	B210	Civic CVCC	C10	C20	F100	F250	Seville
MAKE	Chevrolet	Chevrolet	Ford	Dodge	AMC	MA	Toyota	Datsun	Honda					Cadillac
BODY CLASS	Subcompact	Spec Subcompact	Truck, PU (T1)	Truck, PU (T1)	Truck, PU (T1)	Truck, PU (T1)	(Lux) Intermed.							
CORP	GM	GM	FMC	СНКУ	AMC	MA	ТОҮ	DATS	34 HONDA	GM	GM	FMC	FMC	ВM
VID	55	25	26	28	29	30	31	32	34	3 5	36	37	38	40

	ORY	AC	Q	D	D	Ŋ	ų	U.	ų	
	ACCESSORY OPTIONS	PS/PD/AC	PS/PD	DS/PD	PS/PD	PS/AC	PS/PD/AC	PS/PD/AC	PS/PD/AC	
	RETAIL PRICE IN '78 \$	5870	4768	5093	5090	4894	5393	8725	5629	
Ĩ	TOTAL MODEL PROD.	200174	125695	167830	107003	117244	421449	47949	500129	
	CURB WT. INCLUDING OPTIONS	4132	3775	4019	3668	3209	3643	5046	4028	
+) +]	T'RANS T'YPE & NO. GEARS	A3	A3	A3	A3	A3	A3	A3	A3	
	ENGINE TYPF & DISPLACE- MENT	V8 360	V8 350	V8 351	V8 318	L6 258	V8 460	V8 460	V8 350	
	MODEL	F150	Gl0 Van	E-150 Econoline	B200 Tradesman	Pacer	Granada	Thunder- bird	Cutlass	
	MAKE					AMC	Ford	Ford	Olds	
	BODY CLASS	Pickup (T1)	Van (T2)	Van (T2)	CHRY Van (T2)	Compact	Compact	Spec Standard	Intermediate	
	CORP	FMC	CHEV	FMC	CHRY	AMC	FMC	FMC	GMC	
	UIV	41	42	43	44	47	48	52	53	

EXHIBIT I-D. 1976 VEHICLE LIST (CONTINUED)

-104-

V.I.

Year l thru 5

Year	Maint. #	Dealer Mat.	Dealer Lab.	Gas Stat.Mat	Gas Stat.Lab	Ind. Mat	Ind. Lab
1							
2	2601		-				
3	2761						
	2802						
4	2542						
	2592						
	2601						
	2631						
	2731						
	2741						
	2771						
5	2352						
	2651						
	2721						
	2761						
							3

EXHIBIT II. VEHICLE MAINTENANCE CALCULATION FORM (CONTINUED)

V.I.

Year 6 thru 7

Year	Maint. #	Dealer Mat.	Dealer Lab.	Gas Stat.Mat.	Gas Stat.Lab.	Ind.Mat.	Ind.Lab.
6	2511						
	2521						
	2551						
	2561						
	2571						
	2601						
	2611						
	2621						
	2711						
	2751						
	2781						
	2802						
	2861 -						
	2881						
7	2542						
	2592						
	2631						
	2641						
	2682						
	2692						
	2302						
	2731						
	2741						
	2771						
	1						1

EXHIBIT II. VEHICLE MAINTENANCE CALCULATION FORM (CONTINUED)

-

Year 8 thru 10

	1	Dealer	Dealer	Gas	Gas		
Year	Maint. #	Mat.	Lab.	Stat.Mat.	Stat. Lab.	Ind.Mat.	Ind.Lab.
8	2581						
	2601						
	2761						
	2792						
	2802						
	2832						
	2871						
		1					
9	2672						
10	2501						
	2531						
	2542						
	2592						
	2601						
	2352						
	2631						
	2651						
	2661						
	2701						
	2721						
	2731						
	2741						
	2761						
	2771						
	2802						
	2841						
	2851						
	2891				1	1	1

APPENDIX A

REPORT OF NEW TECHNOLOGY

The methodology of the work performed under this contract is similar to that which had been used in developing a data base for DOT/TSC under a previous contract. The effort in this contract, however, did update and expand the available data base to assist DOT in making policy decisions.

APPENDIX B

SCHEDULED MAINTENANCE SOURCE LIST

100	AMC Concord, Gremlin, - 1978 - AMC Maintenance Schedule
101	Matador, PacerPn. 3232650AMC Hornet, Gremlin,- 1977 - Owners Manual P. 91 Pn. 3229929
102	Matador, Pacer AMC Hornet, Gremlin,- 1976 - Owners Manual P. 98 Pn. 3227601
103	Matador, Pacer Buick Electra, Regal (Turbo) - 1978 - Buick Maintenance Sched. 1
104	Pn. 1257710 Buick Electra, Regal (Turbo) - 1978 - Buick Maintenance Sched. II
105	Pn. 1257712 Buick Electra - 1977 - Buick Maintenance Sched. I
106	Pn. 1254715A Buick Electra - 1977 - Buick Maintenance Sched. II
107	Pn. 1254721A Buick Electra - 1976 - Buick Chassis Service Manual P. OC-2
108	Cadillac Deville, - 1978 - Cadillac Service Manual Supplement Seville P. OB-9 Catalog No. S-1551
109	Cadillac Deville, - 1977 - Cadillac Service Manual P OB-2 & Seville OB-3 Pn. 1099915
110	Cadillac Deville, - 1976 - Cadillac Shop Manual P. 0-12 Pn. 1099881
111	Seville, - 1976 - Shop Manual 1099843 Chevrolet Chevette - 1978 - Chevette Shop Manual P. OB-6
112	& OB-7 No. ST 357-78 Chevrolet Chevette - 1976 - Chevette Shop Manual P. OB-6
	No. ST-357-76
113	Chevrolet Monza - 1978 - Monza Shop Manual P. OB 6 No. ST 300-78
114	Chevrolet Monza - 1977 - Vega & Monza Shop Manual P. OB-7 No. ST 300-77
115	Chevrolet Monza - 1976 - Vega & Monza Service & Overhaul Manual Supplement P. O-11 No. ST 300-76
116	Chevrolet Impala, Nova, - 1978 - Chevrolet Service Manual Malibu P. OB-9 & OB-10 No. ST-329-78
117	Chevrolet Impala, Nova, - 1977 - Passenger Car Maintenance Malibu, Chevette Schedule I Pn. 460216A
118	Chevrolet Impala, Nova,- 1977 - Passenger Car Maintenance Malibu, Chevette Schedule II Pn. 460256A
119	Chevrolet Impala, Nova - 1976 - Passenger Car Maintenance Malibu Schedule Pn. 360266A
120	Chevrolet Trucks C-10, G-10 - 1978 C-20
121	Chevrolet Trucks C-10, G-10 - 1978 C-20
122	Chevrolet Trucks C-10 - 1978 C-20

Chevrolet Trucks C-10, G-10 - 1977 - Light-Duty Truck Maintenance 123 C-20 Schedule Pn. 460227A 124 Chevrolet Trucks C-10, G-10 - 1977 - Light-Duty Truck Maintenance C-20 Schedule II Pn. 460228B 125 Chevrolet Trucks C-10, - 1977 - Light-Duty Truck with Heavy-Duty C-20 Emission System Maintenance Schedule Pn. 460229A 126 Chevrolet Trucks C-10, G-10 - 1976 - Light-Duty Truck Maintenance C-20 Schedule Pn. 360268A 127 Chevrolet Trucks C-10, G-10 - 1976 - Light-Duty Truck Maintenance C-20 Schedule Pn. 360287A 128 Chevrolet Trucks C-10 - 1976 - 1974 Light-Duty Truck Service C-20 Manual P. 0-11 No. ST 330-74 129 Chevrolet Trucks C-10 - 1976 - 1976 Light-Duty Truck Service and C-20 Overhaul Manual Supplement P. 0-6 No. ST-330-76 130 Chrysler Newport - 1978 - Owners Manual P.50 Pn. 81-270-8103 131 Chrysler Newport - 1977 - Owners Manual P.47 Pn. 81-270-7101 132 Chrysler Newport - 1977 - Warranty Brochure P. 6 Pn. 81-270-7107 133 Chrysler Newport - 1976 - Owners Manual P. 47 Pn. 81-270-6001 134 Datsun B210 - 1978 - Owners Manual OM8E-B210U1 Datsun B210 - 1977 - Owners Manual P. 64 Pn. OM7E-B210U4 135 136 Datsun B210 - 1976 - Owners Manual P. 58 Pn. OM6E-B210U1 Dodge Colt - 1978 - Chassis-Body Service Manual P. 0-4 137 Pn. 81-070-8705 138 Dodge Colt - 1977 - Service Manual P.O-1 Pn. 81-070-7703 139 Dodge Colt - 1976 - Service Manual P.O-3 Pn. 81-370-6375 140 Dodge Van Tradesman B-200 - 1978 - Chassis-Body Service Manual P.O-30 Pn. 81-370-8114 141 Dodge Van Tradesman B-200 - 1977 - Service Manual P. 0-30 Pn. 81-370-7012 142 Dodge Van Tradesman B-200 - 1976 - Operators Manual P. 27 Pn. 81-370-5403 143 Ford Fairmont - 1978 - Owners Manual P. 6 No. FPS365-32378-A 144 Ford Fiesta - 1978 - Owners Manual P. 4 No. FPS365-316-78-B 145 Ford Granada - 1978 - Owners Manual P. 6 No. FPS365-22178-A 146 Ford Granada - 1977 - Owners Manual P. 6 No. FPS365-22177-A 147 Ford Granada - 1976 - Owners Manual P. 6 No. FPS365-22176-A 148 Ford LTD - 1978 - Owners Manual P. 6 No. FPS365-10278-A 149 Ford LTD - 1977 - Owners Manual P. 6 No. FPS365-10277-A 150 Ford LTD - 1976 - Owners Manual P. 8 No. FPS365-10276-A 151 Ford LTD II - 1978 - Owners Manual P. 6 No. FPS365-31078-A 152 Ford LTD II - 1978 - Owners Manual P. 6 No. FPS365-31077-A 153 Ford Torino - 1976 - Owners Manual P. 8 No. FPS365-10476-A Ford Mustang II - 1978 - Owners Manual P. 5 No. FPS365-10578-A 154 155 Ford Mustang II - 1977 - Owners Manual P. 6 No. FPS365-10577-A 156 Ford Mustang II - 1976 - Owners Manual P. 6 No. FPS365-10576-A 157 Ford Pinto - 1978 - Owners Manual P. 6 No. FPS365-10378-B 158 Ford Pinto - 1977 - Owners Manual P. 6 No. FPS365-10377-A 159 Ford Pinto - 1976 - Owners Manual P. 6 No. FPS365-10376-A Ford Thunderbird - 1978 - Owners Manual P. 7 No. FPS365-10178-A 160 Ford Thunderbird - 1977 - Owners Manual P. 7 No. FPS365-10177-A 161 162 Ford Thunderbird - 1976 - Owners Manual P. 8 No. FPS365-10176-A

163 Ford Truck F100, F250 - 1978 - Owners Manual P. 125 & 133 F150 No. FPS365-10978-A 164 Ford Truck F100, F250 - 1977 - Owners Manual P. 111 & 116 F150 No. FPS365-10977-A Ford Truck F100, F250 - 1976 - Vol. 5 Shop Manual P. 50-02-9, 165 F150 50-02-10, 50-02-11 No. FPS365-127-76D 166 Ford Truck F100, F250 - 1976 - Vol. 5 Shop Manual P. 50-29-24, F150 50-29-26, 50-29-27 No. FPS365-127-76D 167 Ford Van Econoline E-150 - 1978 - Owners Manual P. 117 & 125 No. FPS365-10878-A Ford Van Econoline E-150 - 1977 - Owners Manual P. 111 168 No. FPS365-10877-A 169 Ford Van Econoline E-150 - 1976 - Owners Manual P. 93 No. FPS365-10876-A 170 Honda CVCC - 1978 - Owners Manual 3165719-A310007711 Honda CVCC - 1977 - Owners Manual 171 A20007706 172 Honda CVCC - 1976 - Service Manual/Owners Manual Lincoln Continental - 1978 - Owners Manual P. 6 No. FPS365-11478-A 173 Lincoln Continental - 1977 - Owners Manual P. 6 No. FPS365-11477-A 174 Lincoln Continental - 1976 - Owners Manual P. 8 No. FPS365-11476-A 175 Lincoln Versailles - 1978 - Owners Manual P. 6 No. FPS365-31378-A 176 Lincoln Versailles - 1977 - Shop Manual P. 50-02-2, 50-29-2 & 177 50-29-3 No. FPS365-31477-A 178 Oldsmobile Cutlass, - 1978 - Oldsmobile Chassis Service Manual Delta 88 Diesel P. OB-4 & OB-5 & OB-6 179 Oldsmobile Cutlass - 1977 - Oldsmobile Service Manual 1977 P. 0-9 Oldsmobile Cutlass - 1976 - Oldsmobile Service Manual 1976 P. 0-7 180 181 Plymouth Fury, - 1978 - Owners Manual P. 44 Pn. 81-270-8105 Volare 182 Plymouth Fury, - 1977 - Owners Manual P. 50 Pn. 81-270-7102 Volare Plymough Fury, - 1976 - Owners Manual P. 51 Pn. 81-270-6002 183 Volare Plymouth Horizon - 1978 - Owners Manual P. 50 Pn. 81-270-8106 184 Pontiac Grand Prix - 1978 - Pontiac Service Manual P. OB-7 & 185 OB-8 No. S-7804F 186 Pontiac Grand Prix - 1977 - Pontiac Service Manual P. OB-2 & OB-3 No. S-7704F Pontiac Grand Prix - 1976 - Pontiac Service Manual Supplement 187 Sep. 1975 P. 0-3 No. S-7604 188 Toyota Corolla - 1978 - Owners Manual 9737A Toyota Corolla - 1977 - Owners Manual 9727A 189 190 Toyota Corolla - 1976 - Owners Manual P. 42 Pub. No. 9704A Volkswagen Diesel Rabbit - 1978 - Warranty Brochure - P. 14 191 No. USA 0.00.556.352.23 192 Volkswagen Rabbit - 1978 - Warranty Brochure, P. 16 No. USA 0.00.556.351.23 193 Volkswagen Rabbit - 1977 - Warranty Brochure P. 15 No. USA 0.00.556.338.23 194 Volkswagen Rabbit - 1976 - Warranty Brochure P. 13 No. USA 0.00.556.286.23 Chilton's Professional Labor Guide & Parts Manual - 1978 195 Chilton's Professional Emission Diagnostic and Safety Manual 196 1974 and Supplements thru No. 6 July 1977 ISBN:0-8019-6554-X

197	Chilton's Professional Truck and Van Service Manual 1978
100	ISBN:0-8019-6708-2
198	Chilton's Professional Import Automotive Service Manual 1977
100	No. 6580
199	Atlas/Exxon 1978 Parts Catalog (NE-E-SE-C-W Regions) Effective Date: 15 Aug. 1978
200	NAPA 1978 Quick Reference Truck Parts Catalog No. 19
200	May 15, 1978
201	NAPA 1978 Quick Reference Automotive Parts Catalog No. 50
201	July 1978
202	VW of America Parts Price List (Retail) June 1, 1978
202	No. W52-008-132-1
203	Datsun Parts Price List No. N-30 Effective 1 Jan 1978
	Part No. 99999-10000-30
204	Toyota Dealer Parts Price List Effective 10/1/77
	Toyota Motor Sales U.S.A. Inc.
205	Chrysler Corporation Master Parts Price List Effective 2 Oct 78
	No. 81-690-0774 Rev.
206	Chevrolet Dealer Parts and Accessories Price Schedule
	Effective 1 Oct 78
207	Oldsmobile Parts and Accessories Price Schedule
200	Effective 1 Oct 78
208	Pontiac Dealer Parts and Accessories Price Schedule Effective 1 Oct 78
209	Buick Dealer Parts and Accessories Price Schedule
205	Effective 1 Oct 78
210	Cadillac Parts and Accessories Numerical Price List
	Effective 1 Oct 78
211	GMC Truck and Coach Truck Dealer Parts and Accessories
	Price Schedule DL78, Effective 1 July 78
212	AMC Parts Price List, Effective 1 Oct 78, No. F94064
213	Ford Price List (Parts and Accessories) for Ford Dealers
	Effective 1 May 78, FPS-3636-A
214	Parts and Accessories Price List for Lincoln-Mercury
215	Dealers, Effective 1 May 78, FPS-4230
215	Honda Parts Price List
216	Buick Electra 225 Parts Book 1976-79 Effective April 1978
217	Buick Price Book Parts Div.#46 Effect. July 78 Parts Div.#41
217	Cadillac Deville Parts Book 1976-79 Effective July 1978 Cad. Price Book Parts Div.#66 Effect. July 78 Parts Div.#61
218	World Parts 1978 Parts Cat. WP4000-78
210	Chevrolet Parts Book 1976-78 Effective April 1978 Parts Div.#10
21)	Chev. Price Book Parts Div. #16 Effect. July 1978
220	Pontiac Parts Book 1976-78 Effective April 78 Parts Div.#21
	Pontiac Price Book Parts Div.#26 Effect. July 78
221	Oldsmobile Parts Book 1976-78 Effective July 78 Parts Div.#31
	Oldsmobile Price Book Parts Div.#36 July 78
222	Chrysler Parts Book 1978 81-690-1382 PB-255 March 78
223	Chrysler Parts Book 1977 81-690-1377 PB-252 Feb 78
224	Chrysler Parts Book 1976 81-690-1306 Jan 77
225	Dodge Colt & Plym. Arrow Parts Book 1978-79 81-690-1396
005	Effective Aug 78
226	Dodge Colt & Plym. Arrow Parts Book 1977-76-81-690-1328
	Effective April 77

B-4

AMC Parts Book 1973-78 Eff. May 78 #F14078R2 227 228 Honda Parts Book 1973 Y A23007710 Vol.#1 229 Honda Parts Book 1975-76 HC60079 P8145 April 1976 230 Datsun Fiche #C0180U Effective Sept. 1978 231 Toyota Fiche #41123-78 Effective Aug. 1978 232 Volkswagen Fiche #734.010.21 1978-77 Fiche #734.005.21 1976 233 Dodge Truck Parts Book 1978 81-690-1395 PB125 Aug. 1978 Chevrolet Truck Parts Book 1973-78 Part Div. #78TL Oct. 1978 234 235 1977 Ford Maverick Owner's Manual #FPS 365-10677-A 236 1976 Ford Maverick Owner's Manual #FPS 365-10676-A 237 1976 Ford Truck F100-F350 Owner's Manual #FPS 365-10976-A 238 Sears Fall/Winter 1978 Catalog H (prices in catalog) 239 Atlas 1978 Edition-Application Information Price - NE-E-SE-C-W Regions Effective Aug. 15, 1978 240 World Parts 1978 Catalog WP4000-78 241 World Parts Price - 467D Effective Sept. 15, 1978 242 Ford Car Book 243 Ford Car Fiche FPS 8094-M Sept. 1978 244 Ford Truck Fiche FPS 8095-M Sept. 1978* Ford Truck Book August 1978 * (used to supplement truck fiche) 245 246 Ford Price - Sept. 1, 1978 247 Lincoln/Mercury Car Fiche FPS 8095-M Sept. 1978 248 Lincoln/Mercury Price - May 1, 1978 249 NAPA Filters Catalog No. CA-01-77 1977 250 NAPA Catalog Supplement CA-03-79 1979 251 NAPA Filter Price List 179-1A March 6, 1978 252 NAPA Champion Plug Catalog No. 5 1978 253 NAPA Water Pumps WP-19A Aug. 1978 254 NAPA Water Pumps Price 1033 WP-1A Nov. 6, 1978 255 NAPA Micro Test Auto Trans. Parts MTT77AT Nov. 1977 256 NAPA Micro Test Auto Trans. Parts Price MTT78-1A Aug. 28, 1978 257 NAPA Quick Reference Auto Cat. #50 July 1978 NAPA Quick Reference Truck Cat. #19 May 15, 1978 258 259 NAPA Brake System Parts BSP-3 Sept. 1978 260 NAPA Brake System Parts Price 293-1A July 10, 1978 261 NAPA Raylock Lined Brake Shoes Price B-RS-278-1A Feb. 11, 1978 262 NAPA Raylock Lined Brake Shoes Price D-BS-776-1A Aug. 28, 1976 263 NAPA Engine Parts EN-M37A June 1978 264 NAPA Engine Parts Price 1046EN-1A Nov. 6, 1978 NAPA Perfect Circle Price PL-0202-78A Nov. 6, 1978 265 266 NAPA Monmouth Bearings Price 783-2 March 20, 1978 267 NAPA Victor Gasket MG-300-78 1978 268 NAPA Victor Gasket Price PL-3003-78A Oct. 2, 1978 269 NAPA Modac Belts and Hoses M77J-A Jan. 3, 1977 270 NAPA Modac Supplement 474-2078-ABS May 1978 271 NAPA Modac Price 474-5130 #1A Sept. 5, 1978 272 NAPA Shocks (Master Catalog) 6214 June 1978 273 NAPA Shocks (Master Catalog) Price #2 Aug. 14, 1978 274 NAPA Echlin #112 April 1978 275 NAPA Echlin Supplement #112A Aug. 1978 NAPA Echlin Supplement Price 1078-1A Oct. 16, 1978 276

NAPA Chassis Parts CH-M27-A April 1977 277 NAPA Chassis Parts Supplement CH-M28A March 1978 278 NAPA Chassis Parts Price 1037CH-1A Oct. 30, 1978 279 NAPA Balkamp Service Items BA77AP Dec. 1976 280 NAPA Balkamp Service Items Price BA781AP-2 Sept. 11, 1978 281 282 NAPA Soundmaster Car DK-78P Nov. 1977 283 NAPA Soundmaster Truck DK78TR Nov. 1977 284 NAPA Soundmaster Price 645-1A July 17, 1978 285 NAPA Fuel Pump (AC) 43A-100 April 1978 NAPA Fuel Pump (AC) 43A-30 Nov. 1, 1978 286 AMC Price Book Effective Oct. 78 #F94064 287 288 Datsun Price Book #N30 Effective Jan. 1978 Toyota Price Book Effective Dec. 1978 289 290 Volkswagen Price Book #W52-008-133-1 Effective Oct. 78 291 Dodge Truck Parts Book 1974-77 81-690 1372 PB125 Jan. 78 292 Dodge Truck Price Book 81-690-1367 Dec. 1977 293 Chevrolet Truck Price Book Parts Div. #16 Effective July 1978 NAPA Rayloc Power Steering Pumps PSP878 Aug. 1978 294 295 NAPA (rebuilt) Rayloc Power Steering Pumps Price PSP-1178-1A Nov78 296 NAPA Rayloc Water Pumps W475 April 1975 297 NAPA Rayloc Water Pumps Price W-878-1A Aug. 12, 1978 298 NAPA Rayloc Fuel Pumps FP-878 Aug. 1978 299 NAPA Rayloc Fuel Pumps Price FP-378-1A March 25, 1978 NAPA Cherokee Carburetors 100-04-08 1978 300 301 NAPA Cherokee Carburetors Price 104-00-12 March 26, 1978 302 NAPA Cherokee Crankshaft Kits 77-1 March 1, 1978 NAPA Rogers-Mustang CSR-778-2 July 4, 1978 303 304 NAPA Garden State Motors (remanufactured engines) 1976 NAPA Garden State Motors Price Nov. 13, 1978 305 Chrysler Price Book #816900774 Oct. 1978 306 307 Sears Import Catalog Series GD 308 Ward's Tabulations of Imported Vehicle Sales, Ward's Automotive Year Book 309 1977 Ward's Automotive Year Book, Pages 106 & 107 1978 Ward's Automotive Year Book, Pages 106 & 107 310 1972 Census of Manufacturers - U.S. Dept. of Commerce 311 312 Hunter Publishing Co., 1975 Service Job Analysis 313 Frost & Sullivan's 1975 Automotive Aftermarket Studies 314 1971 Ward's Automotive Year Book

APPENDIX C

INDUSTRY SPECIALISTS

List of industry specialists contacted for information relating to Task 5.

Engine Rebuilders Association Glenview, IL

A-l Remanufacturing, Inc. Philadelphia, PA

Federal Mogul Detroit, MI

Specialty Equipment Manufacturers Assoc. Los Angeles, CA

ABC Automotive Lansdale, PA

APD Automatic Transmission Parts, Inc. Atlanta, GA

ARC Rebuilders, Inc. Astoria, NY

Automotive Engine Co. Coos Bay, OR

Atlantic Engine Rebuilding Soute Date, CA

Automotive Parts Rebuilders, Inc. Denver, CO

Badger Engine Rebuilders, Inc. Madison, WI

Beasley Motor Rebuilders Altoona, PA

Noble Motor Rebuilders Easton, MD

AAMCO Transmission Bridgeport, PA

Cottman Transmission Fort Washington, PA

Muskegon Piston Ring Muskegon, MI M. Templin

M. Beretta Product Manager

Bob Sturk, Engineering Barry Schwaub

M. Ethridge Kim Nye

Art Fretz Engineering

David Kitchen

Les Walker

M. Wayne

A. Kay

Milford Olsen

Frank Slocum

Jim Corkran Frank Latch, Tech. Spec.

Allan Swartz Director of Engineering Champion Parts Rebuilders Oak Brook, IL Speed Craft Enterprises (Toyota + other Harry Fenimore Devon, PA dealer) Chester - Mack Toyota Chester, PA Automatic Transmission Parts, Inc. Sam Rogak Morton Grove, IL Borg Warner Corporation, Auto Parts Div. Buster Urbach Franklin Park, IL E.I. DuPont de Nemours and Co. Auto Specialty Products Division Wilmington, DE Phil Wood McQuay Norris St. Louis, MO Engine Dynamic Parts Corporation J.A. Markovicz Grand Haven, MI V.P., Sales M. Weaver Borg Warner Corporation Warner Gear Division Cottman Transmission Dealer DeKalb St. Norristown, PA Cottman Transmission Dealer McDade Blvd. Folsom, PA Ammco Transmission Dealer North Main Street Norristown, PA Ammco Transmission Dealer Lancaster Pike Paoli, PA Atlantic Transmission Dealer Kensington Ave. Philadelphia, PA Kenco Transmission Lancaster Ave. Philadelphia, PA Kozak's Transmission Center 9602 Bustleton Ave. Philadelphia, PA

P.H.&H. - Fleet Management Consultants Baltimore, MD

Chevrolet Engineering Warren, MI

Chevrolet Engineering Milford, MI

Grappone Toyota Concord, NH

0

H. Holcombe, Owner Bethesda, MD Wilson Chapman Pat Schmalzer

Fleet Service Engineers

Fleet Service Engineers

Stan Halinan

APPENDIX D

SCHEDULED MAINTENANCE PACKAGES

Manufacturer	Page
AMC	D-1
Chrysler Corporation	D-5
Datsun	D-18
Ford Motor Company	D-24
General Motors	D-49
Honda	D-72
Toyota	D-78
Volkswagen	D-85



AMC

1979 AMC PACER SCHEDULED MAINTENANCE PACKAGES

EMISSIONS I

Check drive belts Check carb. idle speed & fast idle

TUNE UP I

Check adjust idle speeds Check idle mixture Check choke system Set ignition timing Check vacuum fittings hoses <u>Replace</u> fuel filter Check drive belts

TUNE UP II

Check/adjust idle speeds Check idle mixture Check choke system Set ignition timing Check vacuum fittings, hoses & connections Replace fuel filter Check drive belts Replace air cleaner filter Lubricate heat valve Clear PCV filter Replace PCV valve Replace canister air filter Replace spark plugs Inspect A.I.R. hoses Inspect EGR lines & hoses Check coil & spark plug wires Check dist. cap & rotor Check dist. vacuum & cent. advance Check transmission controlled spark Check fuel tank lines and connections Check thermo controlled air cleaner

SAFETY I

Check spare tire Check fluid levels

SAFETY II

Lube body Check brake linings, hoses etc. Check exhaust system Check battery

SAFETY III

Check steering and suspension

1978 AMERICAN MOTORS SCHEDULED MAINTENANCE PACKAGES

EMISSIONS I

Check/adjust drive belts Check/adjust idle speed

TUNE UP I

Check air pump hoses Replace air filter Check operation of choke linkage Check spark plug wires Check distributor advance Check distributor cap and rotor Check drive belts Clean oil filter cap Replace fuel filter Check fuel system and lines Replace charcoal canister filter Lube exhaust manifold heat riser Check/Set idle speed and misture Timing check/set Check PCV hoses Replace PCV valve Replace spark plugs Check thermostatic air cleaner hoses Check trans. controlled spark system Check vacuum fittings, EGR hoses

TUNE UP I

(All) Check drive belts
(All) Replace fuel filter
(V8) Check idle mixture
(V8) Check curb/fast idle
(V8) Check ignition timing

SAFETY I

Inspect front & rear lining Check adjusting mechanism Check system for leaks Check lines, hoses for wear Check parking brake operation Check overall brake operation Check Steering linkage for wear, leaks Check shocks for wear, leaks, looseners Check tire condition Check overall suspensions/steering systems Lube front disc abutment surfaces Adjust parking brake Adjust tire pressure Adjust clutch free play

1977 AMERICAN MOTORS SCHEDULED MAINTENANCE PACKAGES

EMISSIONS I

Check/adjust drive belts Check/adjust idle speed

EMISSIONS II

Replace fuel filter Check drive belts

EMISSIONS III

Inspect air pump hoses Replace air filter Check choke linkage Check coil, spark plug wires Check distributor cap & rotor Check vacuuming & centrifugal advance Check drive belts Clean oil filter cap Replace fuel filter Check fuel system tank & line Replace charcoal canister filter Lube exhaust manifold heat valve Check/adjust idle speed and mixture Check/adjust timing Check PCV hoses Replace PCV valve Replace spark plugs Check TAC system Check trans controlled spark system Check vacuum fittings, EGR hoses

SAFETY I

Inspect brake system Adjust parking brake Check brake hoses, lines & connections Check steering and suspension

1976 AMC SCHEDULED MAINTENANCE PACKAGES

EMISSIONS I

Check/adjust idle speeds (curb & fast) Check/adjust drive belts

EMISSIONS II

Replace fuel filter Check adjust drive belts

EMISSIONS III

Inspect air pump system Replace air filter Check choke linkage Check coil & spark plug wires Check distributor advances Check distributor cap and rotor Check drive belts Clean engine oil cap Replace fuel filter Check fuel system tank and lines Replace charcoal canister & filter Lube exhaust manifold heat valve Check and set idle speed and mixture Check/adjust timing Clean PCV hoses Replace PCV valve Replace spark plugs Check thermostatic air cleaner Check trans. controlled spark Check vacuum fittings & EGR hoses

SAFETY I

Inspect brake linings Check hoses, lines & fittings Adjust parking brake Check steering gear linkage

CHRYSLER CORPORATION

1979 CHRYSLER NEWPORT & PLYMOUTH VOLARE SCHEDULED MAINTENANCE PACKAGES

EMISSIONS I

Lube choke shaft Lube fast idle cam

EMISSIONS II

Check idle speed & mixture Check rubber and plastic components Adjust lifters (6 cylinder)

EMISSIONS III

Check PCV valve

EMISSIONS IV

Check automatic choke <u>Replace</u> auto choke Clean crankcase air cleaner <u>Replace</u> fuel filter Check ignition cables Lube heat control valve <u>Replace</u> PCV valve <u>Replace</u> spark plugs <u>Replace</u> canister filter

SAFETY I

Inspect drive belts Check cooling system

SAFETY II

Inspect brake linings Lube ball joints, steering linkage, & tie rods 1978 CHRYSLER CORPORATION SCHEDULED MAINTENANCE PACKAGES 1978 NEWPORT, VOLARE, FURY

EMISSIONS I

Lube carb choke shaft Lube fast idle cam

EMISSIONS II

Check cooling system Check/adjust valves (6 cyl) Check emissions hoses Adjust idle mixture

EMISSIONS III

Check PCV valve

EMISSIONS IV

Check auto choke <u>Replace</u> air filter <u>Check/clean EGR filter</u> <u>Replace fuel filter</u> <u>Check ignition cables</u> <u>Check manifold heat control valve</u> <u>Replace PCV valve</u> <u>Replace charcoal canister filter</u> <u>Replace spark plugs</u>

SAFETY I

Check exhaust system Check brake fluid level Check power steering hoses and brake hoses Check suspension & steering system Check in-joints

SAFETY II

Check brake lining

1977 CHRYSLER CORPORATION SCHEDULED MAINTENANCE PACKAGES 1977 NEWPORT, FURY, VOLARE

EMISSIONS I

Lube carb choke shaft Lube fast idle cam

EMISSIONS II

Check cooling system Adjust valves (6 cyl) Check emission hoses Adjust idle mixture

EMISSIONS III

Check PCV valve

EMISSIONS IV

Check auto choke <u>Replace</u> air filter Clean crankcase filter <u>Replace</u> fuel filter Check ignition wires Check manifold heat valve <u>Replace</u> P.C.V. valve <u>Replace</u> spark plugs <u>Replace</u> charcoal canister filter

SAFETY I

Check brake fluid !evel Check brake and power steering hoses Check exhaust system

SAFETY II

Check brake linings

1976 CHRYSLER CORPORATION SCHEDULED MAINTENANCE PACKAGES 1976 NEWPORT, FURY, VOLARE

EMISSIONS I

Lube carb choke shaft Lube fast idle cam

EMISSIONS II

Check cooling system

EMISSIONS III

Adjust valves (6 cyl) Check emission hoses <u>Replace</u> charcoal canister filter Adjust idle mixture Check PCV valve

EMISSIONS IV

Check auto choke <u>Replace</u> air filter <u>Clean crankcase filter</u> <u>Replace</u> fuel filter <u>Check ignition cables</u> <u>Check manifold heat valve</u> <u>Replace</u> PCV valve <u>Replace spark plugs</u>

SAFETY I

Exhaust system check Check brake fluid level Check brake & power steering hoses

SAFETY II

Check brake linings

1979 DODGE COLT SCHEDULED MAINTENANCE PACKAGES

EMISSIONS I

Retorque head bolts Check valve clearance Check idle speed & mixture Check ignition timing Check drive belts

EMISSIONS II

Torque head bolts Check valve clearance Check idle speed and mixture Check ignition timing Replace points and condenser Lube distributor parts Replace spark plugs Check distributor cap and rotor Retorque exhaust manifold bolts Check choke linkage Replace fuel filter Check crankcase emission control system Check air intake valves Check evaporative control system Check cooling system Check rubber and plastic component Check fuel cut off system

EMISSIONS III

Check drive belts Check air filter

EMISSIONS IV

Replace air filter Check fuel system Replace canister

SAFETY I

Check master cylinder Check brake hoses Check brake pads Check rear brake linings Check steering gear Adjust clutch Check trans and rear axle fluids Check exhaust system Check ball joints and steering linkage Lube hinges Lube hood cables and latches Rotate tires

1978 DODGE COLT SCHEDULED MAINTENANCE PACKAGES

EMISSION I

Check drive belts

EMISSIONS II

Check valve clearance Check timing & dwell Check idle speed & dash pot Adjust idel mixture Torque cylinder head bolts

EMISSIONS III

Torque exhaust manifold bolts Check choke mechanism <u>Replace</u> fuel filter Check heated air intake valve <u>Replace</u> points & condenser <u>Replace</u> spark plugs Check ignition wiring Check distributor cap & rotor Check crankcase ventilation system Check ECS system Check secondary air system Check cooling system Check rubber & plastic components Clean/change air filter

EMISSIONS IV

Clean air filter

EMISSIONS V

Check fuel system Replace air filter Replace ECS canister

SAFETY I

Check exhaust system Check steering free-play Check parking brake Check hoses Check brake disc pads Check master cylinder Check ball joint & steering linkage

1977 DODGE COLT SCHEDULED MAINTENANCE PACKAGES

EMISSION I

Check drive belts

EMISSIONS II

Check valve clearance Check timing and dwell Check idle speed & dashpot Adjust idle muxture Torque cylinder head bolts

EMISSIONS III

Torque exhaust manifold bolts Check choke mechanism Replace fuel filter Check heared air intake Replace points and condenser Replace spark plugs Check ignition wiring Check distributor cap & rotot Check crankcase vent system Check ECS system Check EGR system Check cooling system Check rubber & plastic components

EMISSIONS IV

Clean air cleaner

EMISSIONS V

Check fuel system for leaks Replace air filter Replace ECS canister

SAFETY I

Check exhaust system Check steering system free play Check parking brake Check brake hoses, pads & master cylinder Check ball joints & steering linkage

SAFETY II

Check rear brake lining & cylinders Replace master cylinder fluid

1976 DODGE COLT SCHEDULED MAINTENANCE PACKAGES

EMISSIONS I

Check drive belts Check valve clearance Check timing & dwell Check idle speed & dashpot Adjust idle mixture Torque cylinder head bolts

EMISSIONS II

Torque thermal reactor bolts Torque exhaust manifold bolts Check choke mechanism <u>Replace</u> fuel filter Check heated air intake valve <u>Replace</u> points and condenser <u>Replace</u> spark plugs Check ignition wiring Check distributor cap and rotor Check crankcase ventilation system Check ECS system Check secondary air system Check EGR system Check cooling system Check rubber & plastic components

EMISSIONS III

Clean air cleaner

EMISSIONS IV

Check fuel system for leaks Replace air filter Change ECS canister

SAFETY I

Check exhaust system Check steering free play (1) Check parking brake

SAFETY II

Check brake hose Check disc brake pad Check master cylinder

SAFETY III

Check rear brake lining & cylinders

1979 DODGE VAN SCHEDULED MAINTENANCE PACKAGES

EMISSIONS I

Lube choke shaft Lube fast idle cam

EMISSIONS II

Check cooling system Check/adjust idle speed Inspect fuel system rubber and plastic parts

EMISSIONS III

Check/adjust auto. choke <u>Replace</u> air cleaner <u>Replace</u> fuel filter Check ignition system Lube manifold heat control valve <u>Replace</u> PCV valve <u>Replace</u> spark plugs <u>Replace</u> vapor canister filter

EMISSIONS IV

Check PCV valve

SAFETY I

Lube steering linkage Lube u-joints & slip joints Lube front suspension Check front wheel bearings Inspect brake linings

1978-1977 DODGE VAN SCHEDULED MAINTENANCE PACKAGES

EMISSIONS I

Lube choke shaft Check cooling system Lube fast idle cam Check PCV valve & hoses Check crankcase inlet air filter Clean air filter

EMISSIONS II

Adjust ignition timing Check automatic choke <u>Replace</u> fuel filter Check valves Check emissions hoses <u>Replace</u> charcoal canister filter Check drive belts <u>Replace</u> spark plugs Lube manifold heat valve Check ignition system Check idle speed/mixture

EMISSIONS III

Replace air filter Replace PCV valve

SAFETY I

Check master cylinder fluid level Check steering linkage, ball joints Check power steering fluid level Clean brake pedal linkage Lube parking brake lever

SAFETY II

Check brake hoses Lube throttle linkage

1976 DODGE VAN SCHEDULED MAINTENANCE PACKAGES

EMISSIONS I

Lube idle cam Check emissions hoses

EMISSIONS II

Check crankcase inlet air filter

EMISSIONS III

Check PCV valve & hoses Clean air filter

EMISSIONS IV

Adjust ignition timing Check automatic choke <u>Replace</u> fuel filter Check idle speed/mixture Check ignition system Lube manifold heat valve <u>Replace</u> spark plugs Check drive belts

EMISSIONS V

Replace air cleaner Replace PCV valve

SAFETY I

Lube power brake hub & bell crank Check level in master cylinder Check steering linkage and ball joints Check power steering fluid levels

SAFETY II

Check brake linings

1979 PLYMOUTH HORIZON SCHEDULED MAINTENANCE PACKAGES

EMISSIONS I

Lube choke shaft Lube fast idle cam

EMISSIONS II

Check automatic choke Check idle mixture & speed Check ignition wires Check ignition timing <u>Replace</u> spark plugs Check rubber & plastic hoses

EMISSIONS III

Replace air filter Replace PCV valve

EMISSIONS IV

Check PCV valve Check valve lash

SAFETY I

Check drive belts

SAFETY II

Check front brakes Check cooling system

SAFETY III

Check rear brakes Lube tie rods & linkage

1978 PLYMOUTH HORIZON SCHEDULED MAINTENANCE PACKAGES

EMISSIONS I

Check drive belts Lube carb choke shaft Lube fast idle cam & pivot pin

EMISSIONS II

Check automatic choke Check idle speed & mixture Check ignition timing <u>Replace</u> spark plugs Check ignition cables Check valve lock Check emission hoses

EMISSIONS III

Replace PCV valve Replace air filter

EMISSIONS IV

Check PCV Check cooling system

SAFETY I

Check steering linkage & universal joint seals Check exhaust system Check master cylinder level Check brake and power steering hoses Lube hood lock safety catch Check power steering level

SAFETY II

Check brake linings

DATSUN

1979 DATSUN 210 SCHEDULED MAINTENANCE PACKAGES

EMISSIONS I

Adjust valve clearance Adjust drive belts Adjust idle speed Adjust idle mixture Check fuel shut-off system w/cat. conv.

EMISSION II

Check cooling system hoses Check vacuum hoses Adjust choke mechanism Check air cleaner automatic temperature control Adjust ignition timing <u>Replace</u> spark plugs Inspect ignition wiring

EMISSIONS III

Inspect ventilation hoses Inspect vapor lines Inspect fuel relief valve

SAFETY I

Inspect steering gear box, linkage and suspension

SAFETY II

Check fluid levels Check disc brake pads, lube locks, hinges, and hood locks Inspect foot brake, parking brake and clutch

SAFETY III

Inspect brake linings and components Inspect seat belts and components

SAFETY IV

Inspect brake booster hoses & valve

1979 DATSUN 310 SCHEDULED MAINTENANCE PACKAGES

EMISSIONS I

Adjust valve clearance Adjust drive belts Check/adjust idle speed Check/adjust idle mixture

EMISSIONS II

Adjust valve clearance Inspect drive belts Check cooling system hoses & connections Check vacuum hoses & connections Check/adjust engine idle speed Check/adjust idle mixture Adjust choke mechanism Check air cleaner automatic temperature control Adjust ignition timing <u>Replace</u> spark plug Check ignition wires

EMISSIONS III

Replace fuel filter Check fuel lines, connections & hoses Replace air filter Replace AIR pump air cleaner Replace PCV filter and valve Check ventilation hoses Check vapor lines Check fuel tank vacuum valve Replace carbon canister filter

SAFETY I

Check steering box, linkage, suspension and drive shaft

SAFETY II

Check fluid levels, brake, clutch, steering Check disc brake pads Check foot brake, parking brake, and clutch free play Lube locks, hinges & hood latches 1979 DATSUN 310

SAFETY III

Replace brake fluid Check drum brake linings Check steering box, linkgage, suspension & drive shaft Check seat bolts

SAFETY IV

Check brake vacuum booster hoses and connectors Replace transmission oil

1978 DATSUN B-210 SCHEDULED MAINTENANCE PACKAGES

EMISSIONS I

Adjust valves Check/adjust drive belts Adjust curb idle and mixture Check fuel shut off

EMISSIONS II

Check cooling system Check fittings & hoses Adjust choke Check air cleaner temp. control <u>Replace</u> spark plugs Adjust timing Check ignition wires

EMISSIONS III

Check fuel lines Check vent hoses Check vapor lines Check relief valve

SAFETY I

Check steering and suspension

SAFETY II

Check fluids Check brake hose & clutch linkage Check fornt disc pads Check operation of foot brakes and parking brake

SAFETY III

Check rear brakes and components

1977 DATSUN B-210 SCHEDULED MAINTENANCE PACKAGES

EMISSIONS I

Adjust valves Check drive belts Adjust idle mixture & speed Adjust choke Adjust throttle opener Check fuel shut off valve

EMISSIONS II

Check fuel tank vacuum relief valve Check fuel lines

EMISSIONS III

Check cooling system Check vacuum fitting hoses Check air cleaner auto. temperature control Adjust timing <u>Replace</u> ignition points <u>Replace</u> spark plugs Check distributor cap, rotor, condenser Check vapor lines

EMISSIONS IV

Check ignition wiring Check vacuum switching valve Check ventilation hoses

SAFETY I

Check steering linkage

SAFETY II

Check front disc pads Check parking brake Check brake & clutch operation Check fuel & exhaust system

SAFETY III

Check drums & linings

1976 DATSUN B-210 SCHEDULED MAINTENANCE PACKAGES

EMISSIONS I

Adjust valves Check drive belts Adjust idle mixture & speed Adjust choke Check throttle opener

EMISSIONS II

Check fuel lines Check fuel tank vacuum relief valve

EMISSIONS III

Check cooling system Check vacuum fittings Check air cleaner auto. temp control Adjust timing <u>Replace</u> points <u>Replace</u> spark plugs Check distributor cap, rotor, and condenser Check EGR system Check vapor lines Check EGR warning system

EMISSIONS IV

Check ignition wiring Check vacuum switching valve Change spark delay valve Check ventilation hoses

SAFETY I

Check steering linkage

SAFETY II

Check disc brake pads Check parking brake Check brake and clutch operation Check fuel & exhaust system Check clutch free play

SAFETY III

Check drums & linings

FORD MOTOR COMPANY

1979 FORD FAIRMONT, GRANADA SCHEDULED MAINTENANCE PACKAGES

EMISSIONS I

Check idle speed

EMISSIONS II

Check drive belts <u>Replace</u> spark plugs <u>Check</u> thermactor valve Check choke system

EMISSIONS III

Replace PCV Check idle mixture

SAFETY I

1978 FORD FAIRMONT, PINTO, MUSTANG II SCHEDULED MAINTENANCE PACKAGES

EMISSIONS I

Check idle speeds

EMISSIONS II

Replace spark plugs Check drive belts Replace PCV valve Check idle mixture Check choke system Check thermactor delay valve

EMISSIONS III

Replace crankcase filter Replace air filter

SAFETY I

Check exhaust system heat shields Tube steering linkage Check brake lining, lines & hoses Check master cylinder fluid level

EMISSIONS I

Check drive belt Check curb & fast idle speed

EMISSIONS II

Check valve clearance Check drive belt <u>Replace</u> spark plugs Clean curb and fast idle speeds Check choke Check thermactor delay valve

EMISSIONS III

Replace carb. air cleaner Replace crankcase emissions filter

EMISSIONS I

Fast idle, adjust Check drive belt Check valve clearance Check curb idle

EMISSIONS II

Replace spark plugs Clean PCV valve Check carb bowl vent Check choke system

EMISSIONS III

Replace carb. air cleaner Replace crankcase emission filter

SAFETY I

Check brake linings Lube parking brake cables

SAFETY II

Check brake lines & hoses

EMISSIONS I

Check idle speed

EMISSIONS II

Replace spark plugs Check drive belts Replace PCV valve Check idle mixture Check choke system Check thermactor valve Check and lube heat valve

SAFETY I

Lube slip yoke Lube front axle pins Inspect & lube clutch linkage Lube steering linkage

SAFETY II

Inspect exhaust heat shield
Inspect brake linings
Inspect disc brake pads, rotors,
 calipers
Check master cylinder fluid level

EMISSIONS I

Check engine idle speed

EMISSIONS II

Replace spark plugs Check drive belts Replace PCV valve Check full idle misture Check choke system Check thermactor delay valve

EMISSIONS III

Replace carb. air cleaner Replace crankcase filter Check/Lube exhaust heat valve

SAFETY I

Lube u-joints & slip yoke Lube front axle spindles Inspect & lube clutch lingings Lube steering linkings

SAFETY II

Inspect exhaust system heat shields Inspect drum brake linings, lines & hoses Inspect disc brake pads, line & hoses Check master cylinder fluid level EMISSIONS I

Check/adjust fast idle Check/adjust TSP off-speed Check ignition timing

EMISSIONS II

Check idle speed

EMISSIONS III

Replace spark plugs Check drive belts Check idle mixture Check choke system Check thermactor delay valve

EMISSIONS IV

Check fuel vapor system Check air cleaner temp. control

SAFETY I

Inspect exhaust system Inspect clutch linkages

SAFETY II

Check master cylinder fluid level Inspect disc pads, rotors calipers Inspect drums, linings, lines & connections

EMISSIONS I

Check ignition timing Check TSP off-speed

EMISSIONS II

Check idle speed (curb) Check idle speed (fast)

EMISSIONS III

Replace spark plugs Check drive belts Replace PCV valve Check idle mixture Check choke system Replace air cleaner Replace crankcase emissions filter Check thermactor delay valve Check air cleaner temp. control Check fuel vapor system Lube exhaust control valve Check spark plug wires Check distributor cap Check spark control delay valve Check PCV system hoses & tubes Check evaporation Emission control

SAFETY I

Inspect exhaust system

SAFETY II

Check master cylinder fluid level

SAFETY III

Inspect disc, pads, rotors, & calipers Inspect drums, lining, lines, & connections

1979 FORD TRUCK E150, F150, F250 SCHEDULED MAINTENANCE PACKAGES

EMISSIONS I

Check/adjust fast idle Check/adjust curb idle

EMISSIONS II

Replace spark plugs Check fuel mixture Check drive belts Replace PCV valve Check choke system Check thermactor valve

SAFETY I

Lube u-joints & slip yoke Lube front axle pins Lube steering linkage

SAFETY II

Check master cylinder Inspect exhaust system Inspect disc brake pads, rotors piston boots and calipers Inspect brake linings, lines and hoses

EMISSIONS I

Check timing Check TSP off speed

EMISSIONS II

Adjust curb idle speed Check decelerator throttle control

EMISSIONS III

Adjust fast idle speed

EMISSIONS IV

Replace spark plugs Lube exhaust control valve Check drive belts Check choke system Check air cleaner temp control Check thermactor system Clean crankcase breather cap Check EGR system Clean & check PCV hoses & tubes

EMISSIONS V

Replace PCV valve Check fuel vapor system Replace crankcase filter Replace carb air cleaner

SAFETY I

Check exhaust system shields, fasteners Check master cylinder fluid level Check disc brake linings, rotor, calipers Check drums, brakes, lining, lines & hoses

EMISSIONS I

Check ignition timing Check TSP off-speed

EMISSIONS II

Adjust idle speed curb Check decelerator control

EMISSIONS III

Clean & check P.C.V. hoses & tubes <u>Replace</u> spark plugs Lube exhaust control valve Check drive belts Check choke system Check air cleaner temperature control Check thermactor system Clean crankcase breather cap Check EGR system

EMISSIONS IV

Replace PCV valve Replace crankcase filter Check fuel vapor system Replace carb air filter

SAFETY I

Check exhaust system heat shields

SAFETY II

Check master cylinder fluid level Check disc pads, rotors, calipters Check drums, linings, lines & hoses

EMISSIONS I

Check TSP off-speed

EMISSIONS II

Adjust curb idle speed Check vacuum throttle position Adjust fast idle speed

EMISSIONS III

Replace spark plugs Lube exhaust control valve Check drive belts Check choke system Check air cleaner temp. control Check thermactor system clean crankcase breather cap Check EGR system Lube distributor shaft bushing Check ignition system Check spark plug wires Check distributor cap and rotor Check idle mixture Check ignition timing

EMISSIONS IV

Check carb. air cleaner Check PCV system hoses & tubes

EMISSIONS V

Replace PCV valve Check fuel vapor system Replace crankcase filter Replace carb. air cleaner

SAFETY I

Check exhaust system heat shields Check disc pads, rotors & calipers

SAFETY II

Check drums, linings, lines & hoses

F150/F250 LIGHT DUTY TRUCK HEAVY DUTY SCHEDULE

EMISSIONS I

Check TSP off-speed Check ignition timing

EMISSIONS II

Check curb idle speed Check decelerator throttle control system

EMISSIONS III

Check fast idle speed

EMISSIONS IV

Replace spark plugs Lube exhaust control valve Check drive belts Check choke system Check air cleaner temperature control Check thermactor system Clean crankcase breather Clean EGR system Check PCV hoses & tubes

EMISSIONS V

Replace
ReplacePCV valveReplace
Replaceair cleanerTinspectcrankcase filterInspectfuel vapor systemCleanPCV hoses & tubes

SAFETY I

Check exhaust system shields & fasteners

SAFETY II

Check master cylinder fluid level Check disc brake lining, rotors, calipers Check drum linings, lines, hoses

1976 FORD SCHEDULED MAINTENANCE PACKAGES F150/F250 LIGHT DUTY TRUCK HEAVY DUTY SCHEDULE

EMISSIONS I

Check TSP off-speed

EMISSIONS II

Check vacuum throttle positioner Check curb idle speed Check fast idle speed

EMISSIONS III

Change spark plugs Lube exhaust control valve Check drive belts Check choke system Check air cleaner temp. control Check Thermactor system Check ignition timing Clean crankcase breather cap Clean EGR system Lube distributor shaft bushing Check spark plug wires Check distributor cap & rotor Check idle mixture

EMISSIONS IV

Clean carburetor air cleaner Check PCV system hoses & tubes

EMISSIONS V

Replace
ReplacePCV valveReplace
Replaceair cleanerTinspectcrankcase tubesInspectfuel vapor systemCleanPCV hoses & tubes

SAFETY I

Check exhaust system shields Check disc brake linings, rotors & calipers

EMISSIONS I

Check idle speed

EMISSIONS II

Replace spark plugs Check drive belts Check choke system Check thermactor delay valve

EMISSIONS III

Replace PCV valve Check idle fuel mixture Check idle speed

SAFETY I

F150/250 HEAVY DUTY SCHEDULE

EMISSIONS I - 6,000 Miles

Check TSP off-speed Check ignition timing

EMISSIONS II - 6,000/15,000 Miles

Check curb idle speed Check decelerator throttle control system

EMISSIONS III

Check fast idle speed

EMISSIONS IV - 15,000 Miles

Replace spark plugs Tube exhaust control valve Check drive belts Check choke system Check air cleaner temperature control Check thermactor system Clean crankcase breather cap Clean EGR system Check PCV valve & hoses

EMISSIONS V - 30,000 Miles

Replace PCV valve Replace carburetor air cleaner Replace crankcase filter Inspect vapor system Clean PCV system hoses & tubes

SAFETY I

Check exhaust system shields Check brake Master Cylinder fluid level Check disc brake lining, rotor, caliper Check drum brake linings lines, hoses

1979 FORD MUSTANG TURBO SCHEDULED MAINTENANCE PACKAGES

EMISSIONS I

Check/adjust curb idle

EMISSIONS II

Check drive belts Check thermactor delay valve Replace spark plugs Check choke system

SAFETY I

Inspect exhaust system & heat shields Inspect brake linings hoses and lines Lube front suspension & steering linkage Check master cylinder fluid level

1979 FORD PINTO & MUSTANG SCHEDULED MAINTENANCE PACKAGES

EMISSIONS I

Check idle speeds

EMISSIONS II

Replace spark plugs Check drive belt condition & tension Check choke system Check thermactor delay valve

SAFETY I

Inspect exhaust shields & systems
Inspect brake linings, lines & hoses
Lube front suspension & steering linkage
Check master cylinder fluid level

1976 FORD PINTO, MUSTANG II SCHEDULED MAINTENANCE PACKAGES

EMISSIONS I

Check timing Adjust TSP off speed

EMISSIONS II

Check fast idle speed Check curb idle speed Check/adjust fuel deceleration valve

EMISSIONS III

Replace fuel filter

EMISSIONS IV

Check spark delay valve Check distributor cap Check spark plug wires Check charcoal canister Check & celan PCV system hose & tubes Replace PCV valve Check/lube exhaust control valve Check fuel vapor system Check air cleaner temperature control Check thermactor delay valve Replace crankcase filter Replace carburetor air filter Check choke system Check idle fuel mixture Check drive belts Replace spark plugs

SAFETY I

Check exhaust system heat shields

SAFETY II

Tube steering linkage Check brake linings, lines & hoses Check Master Cylinder fluid level

1979 FORD THUNDERBIRD, LTD II SCHEDULED MAINTENANCE PACKAGES

EMISSIONS I

Check idle speed

EMISSIONS II

Replace spark plugs Check drive belts Check choke system Check thermactor delay valve

EMISSIONS III

Check idle speed Check idle fuel mixture Replace PCV valve

SAFETY I

Inspect exhaust system & heat shields
Inspect brake linings, hoses & lines
Lube front suspension & steering linkage
Check master cylinder fluid level

GRANADA, LINCOLN VERSAILLES, LINCOLN CONTINENTAL,

LTD, LTD II, THUNDERBIRD

EMISSIONS I

Check idle speed

EMISSIONS II

Replace spark plugs Check drive belts Adjust idle mixture (fast) Check choke system Check thermactor delay valve

SAFETY I

Check exhaust system heat shields Check brake linings, lines & hoses Check fluid in Master Cylinder Tube steering linkage

GRANADA, LTD, LTD II, THUNDERBIRD, VERSAILLES, LINCOLN CONTINENTAL, TORINO, MAVERICK

EMISSIONS I

Check initial timing Check TSP off-speed Check idle speed (fast)

EMISSIONS II

Check curb idle speed

EMISSIONS III

Check thermactor delay valve Check ckoke system Adjust fast idle mixture Check drive belts Replace spark plugs

EMISSIONS IV

Check fuel vapor system Check air cleaner temperature control

SAFETY I

Check exhaust system heat shield

SAFETY II

Check Master Cylinder fluid level Check brake linings, lines & hoses Lubricate steering linkage

GRANADA, LTD, LTD II, THUNDERBIRD, TORINO, LINCOLN CONTINENTAL, MAVERICK

EMISSIONS I

Check initial timing Check TSP off-speed

EMISSIONS II

Check curb idle speed Check idle speed (fast)

EMISSIONS III

Replace spark plugs Check drive belts Replace PCV valve Adjust idle mixture Check choke system Replace air cleaner Replace crankcase filter Check thermactor delay valve Check air cleaner temperature control Check fuel vapor system Tube exhaust manifold control valve Check PCV/system Clean PCV hoses & tubes Check charcoal canister Check spark plug wires Check distributor cap Check spark delay valve

SAFETY I

Check exhaust heat shields

SAFETY II

Tube steering linkage Check brake linings, lines & hoses Check fluid level in Master Cylinder

1979 LINCOLN CONTINENTAL SCHEDULED MAINTENANCE PACKAGES

EMISSIONS I

Check/adjust idle speed

EMISSIONS II

Check drive belts <u>Replace</u> spark plugs <u>Replace</u> PCV valve Check idle mixture & speed Check choke

SAFETY I

Inspect exhaust system & heat shields Inspect brake linings, lines and hoses Lube front suspension Lube steering linkage Check master cylinder

1979 LINCOLN VERSAILLES SCHEDULED MAINTENANCE PACKAGES

EMISSIONS I

Check idle speed

EMISSIONS II

Replace spark plugs Check drive belts Replace PCV valve Check idle mixture Check choke Check thermactor delay valve

SAFETY I

Inspect exhaust system and heat shields Inspect brake lining, lines and hoses Lube front suspension and steering linkage Check brake master cylinder

GENERAL MOTORS

SCHEDULED MAINTENANCE PACKAGES 1978 GENERAL MOTORS SCHEDULE I

1978 CHEVROLET, CHEVETTE, MONZA, OLDSMOBILE, PONTIAC, CHEVROLET LIGHT TRUCK

EMISSIONS I - 7,500/22,500 Miles

Check carburetor choke Check thermostatic controlled air cleaner Adjust idle speed Check fuel evaporation system Torque carburetor mounting Check vacuum advance

EMISSIONS II - 15,000 Miles

Replace fuel filter Check PCV system

EMISSIONS III - 22,500 Miles

Check spark plug wires Check idle stop solenoid/dashpot Check timing & distributor Adjust vacuum break <u>Replace</u> spark plugs (except 6 cylinder) Check differential vacuum delay & separator valve

EMISSIONS IV - 30,000 Miles

Replace PCV Replace air cleaner (except 4 cylinder) Replace charcoal canister filter Check fuel tank and lines

SAFETY I

Check tires & wheels Check disc brakes & power steering Check exhaust system Check suspension, steering

SAFETY II

Check drive belts Check drum brakes and parking brake Check/flush underbody Check bumper Check throttle linkage SCHEDULED MAINTENANCE PACKAGES 1977 GENERAL MOTORS SCHEDULE I

CHEVROLET, CHEVETTE, MONZA, CHEVROLET LIGHT TRUCK, OLDSMOBILE, BUICK, PONTIAC

EMISSIONS I - 7,500/22,500 Miles

Check carburetor choke Check thermostatic controlled air cleaner Adjust idle speed Check fuel evaporation system Torque carburetor mounting Check vacuum advance

EMISSIONS II - 15,000 Miles

Replace fuel filter Check PCV system

EMISSIONS III - 22,500 Miles

Check spark plug wires Check idle stop solenoid Check timing and distributor Adjust vacuum break Replace spark plugs (except L-6)

EMISSIONS IV

Replace PCV valve Replace air cleaner Replace charcoal canister filter

SAFETY I

Check disc brakes, tires and wheel Check exhaust system Check suspension, steering Check brake & power steering hoses & belts Check fluid levels

SAFETY II

Check drive belts Check drum & parking brake Check throttle linkage Check and flush underbody Check bumper

SCHEDULED MAINTENANCE PACKAGES 1976 GENERAL MOTORS SCHEDULE I

CHEVROLET, CHEVETTE, MONZA, CHEVROLET LIGHT TRUCK, OLDSMOBILE, BUICK, PONTIAC

EMISSIONS I - 7,500/22,500 Miles

Check carburetor choke Check thermostatic controlled air cleaner Adjust idle speed Check fuel evaporation system Torque carburetor mounting Check vacuum advance

EMISSIONS II - 15,000 Miles

Replace fuel filter Check PCV system

EMISSIONS III - 22,500 Miles

Check spark plug wires Check idle stop solenoid/dashpot Check timing and distributor <u>Replace</u> spark plugs Check differential vacuum delay and separator valve

EMISSIONS IV - 30,000 Miles

Replace PCV valve and filter Replace air cleaner (except 4 cylinder) Replace charcoal canister filter Check fuel cap, tank and lines

SAFETY I

Check tires, wheels and disc brakes Chekc exhaust system Check suspension and steering Check brake & power steering hoses Check fluid levels Check drive belts

SAFETY II

Check drum and parking brakes Check throttle linkage Flush underbody Check bumper SCHEDULED MAINTENANCE PACKAGES 1978 GENERAL MOTORS SCHEDULE II

EMISSIONS I -7,500/30,000 Miles

Check carburetor choke Check thermostatically controlled air cleaner Adjust idle speed Check fuel evaporation system Torque carburetor mounting

EMISSIONS II - 15, 000 Miles

Check vacuum advance <u>Replace</u> fuel filter Check PCV sysyem Check spark plug wires Replace PCV valve and filter

EMISSIONS III - 30,000 Miles

Check idle speed solenoid and dashpot Check distributor and timing Adjust vacuum break <u>Replace</u> spark plug <u>Replace</u> air cleaner <u>Replace</u> charcoal canister Check fuel cap, tank and lines Check differential delay and separator valve

SAFETY I

Check tires, wheels, disc brake Check exhaust system Check suspension, steering Check brake and power steering systems Check fluid levels

SAFETY II

Check drum and parking brakes Check drive belts Check throttle linkage Check/flush underbody Check bumper

SCHEDULED MAINTENANCE PACKAGES 1977 GENERAL MOTORS SCHEDULE II

EMISSIONS I - 7,500/30,000 Miles

Check carburetor choke Check thermostatically controlled air cleaner Adjust idle speed Check fuel evaporation system Torque carburetor mounting

EMISSIONS II - 15,000 Miles

Check vacuum advance <u>Replace</u> fuel filter Check PCV system Check spark plug wires

EMISSIONS III - 30,000 Miles

Replace PCV valve and filter Check idle stop solenoid/dashpot Check timing and distributor Adjust vacuum break Replace spark plugs Replace air cleaner Replace charcoal canister filter Check fuel cap, tank and lines Check differential delay and separator valve

SAFETY I

Check tires, wheels, disc brakes Check exhaust system Check suspension, steering Check brake and power steering system Check fluid levels

SAFETY II

Check drum and parking brakes Check drive belts Check throttle linkage Check/flush underbody Check bumper

SCHEDULED MAINTENANCE PACKAGES 1976 GENERAL MOTORS SCHEDULE II

EMISSIONS I - 7,500/30,000 Miles

Check carburetor choke Check thermostatically controlled air cleaner Check adjust idle speed Check fuel evaporative system Torque carburetor mounting

EMISSIONS II

Check vacuum advance Replace fuel filter Check PCV system

EMISSIONS III

Replace PCV valve Check PCV valve Check idle stop solenoid/dashpot Check timing & distributor Replace spark plugs Replace air cleaner Replace charcoal canister filter Check fuel cap, tank and lines

SAFETY I

Check tires, wheels, disc brakes Check exhaust system Check suspension, steering Check brake and power steering system Check fluid levels

SAFETY II

Check drum and parking brakes Check drive belts Check throttle linkage Check/flush underbody Check bumper

1979 BUICK ELECTRA 225 & REGAL TURBO SCHEDULED MAINTENANCE PACKAGES

EMISSIONS I

Check thermo. controlled air cleaner Adjust idle speed Check EFE system (evaporation) Torque carb. mounting

EMISSIONS II

Check choke & hoses

EMISSIONS III

Check vacuum advance system <u>Replace</u> fuel filter Check PCV system Check spark plug wires Oxygen sensors

EMISSIONS IV

Service & <u>Replace</u> PCV valve & filter Check idle solenoid dashpot <u>Replace</u> spark plug Check timing & vacuum break <u>Replace</u> ESC filter Check fuel cap tank & lines Replace air filter

SAFETY I

Check tires, wheels and disc brake system Check exhaust system Check suspension & steering Check brakes and power steering

SAFETY II

Check drive belts Check drum brakes Check throttle linkage Check bumper

1979 CADILLAC EXCEPT SEVILLE SCHEDULED MAINTENANCE PACKAGES

EMISSIONS I

Check thermo controlled air cleaner Check choke Check/adjust carb. idle speed Check EFE system Check carb. or EFI body and torque Check vacuum advance system and hoses

EMISSIONS II

Check fuel tank lines and cap

EMISSIONS III

Replace fuel filter Check PCV system Check fuel tank lines and cap

EMISSIONS IV

Check spark plug wires Replace spark plugs Check/adjust engine timing & dist.

EMISSIONS V

Replace PCV valve Replace PCV filter Check ECS system and replace filter

SAFETY I

Check tires, wheels and disc brakes Check exhaust system Check steering and suspension Check brake and power steering

SAFETY II

Check drive belts Check drum and parking brake Check throttle linkage Check bumper

SCHEDULED MAINTENANCE PACKAGES 1978-1976 GENERAL MOTORS SCHEDULE I

CADILLAC de VILLE

EMISSIONS I - 7,500 Miles

Check exhaust system

EMISSIONS II - 7,500/22,500 Miles

Check thermostatic controlled air cleaner Check carburetor choke system Check/adjust idle speed Check EFE system Torque carburetor mountings Check vacuum advance system

EMISSIONS III - 15,000 Miles

Replace fuel filter Check PCV system, service filter Check drive belts

EMISSIONS IV - 22,500 Miles

Check spark plug wires Replace spark plugs Adjust timing, check distributor

EMISSIONS V - 30,000 Miles

Replace PCV valve Replace air cleaner Check ECS system, replace filter Check fuel cap, tank, lines

SAFETY I - 7,500 Miles

Check tires, wheels and disc brakes Check suspension and steering Check brake and power steering

SAFETY II

Check throttle linkage Check/flush underbody Check bumpers Check drum brakes & parking brake

1979 CADILLAC SEVILLE SCHEDULED MAINTENANCE PACKAGES

EMISSIONS I

Check thermo controlled air cleaner Adjust engine idle speed Torque throttle body

EMISSIONS II

Check vacuum advance system and hoses <u>Replace</u> fuel filter <u>Check PCV valve sys</u>. Check spark plug wires Check fuel tank, lines and caps

EMISSIONS III

Replace PCV valve & filter Replace air cleaner Replace spark plugs Replace ECS filter and check system Check engine timing and check dist.

SAFETY I

Check tires, wheels and disc brakes Check exhaust system Check steering and suspension Check brake and power steering systems

SAFETY II

Check drive belts Check drum and parking brakes Check throttle linkage Check bumper

SCHEDULED MAINTENANCE PACKAGES GENERAL MOTORS SCHEDULE II

1978-77 CADILLAC SEVILLE

EMISSIONS I

Check exhuast system

EMISSIONS II

Check/adjust idle speed Torque throttle body mounting

EMISSIONS III

Check vacuum advance system <u>Replace</u> fuel filter Check PCV system, service filter Check drive belts

EMISSIONS IV

Replace PCV valve & filter Check spark plug wires Replace spark plug wires Adjust timing and check distributor Check ECS system & replace filter Check fuel cap, tank and lines Replace air cleaner

SAFETY I

Check tires, wheels and disc brakes Check steering and suspension Check brake and power steering

SAFETY II

Check drum brakes and parking brake Check throttle linkage Check/flush underbody Check bumper

1976 CADILLAC SEVILLE SCHEDULED MAINTENANCE PACKAGES

EMISSIONS I

Check exhaust system

EMISSIONS II

Check thermostatic vacuum switch Check air cleaner hoses and connections Check/adjust idle speed Torque throttle body mounting

EMISSIONS III

Check vacuum advance system Check PCV system, service filter Check drive belts Check thermostatic vacuum switch

EMISSIONS IV

Check air cleaner, hoses and connections Check adjust idle speed Torque throttle body mounting <u>Replace</u> fuel filter Check spark plug wires <u>Replace</u> spark plugs Adjust timing, check distributor

EMISSIONS V

Replace PCV valve and filter Check ECS system, replace filter Check fuel cap, tank and lines Replace air cleaner

SAFETY I

Check tires, wheels and disc brakes Check steering and suspension Check brake and power steering

SAFETY II

Check drum brake and parking brake Check throttle linkage Check/flush underbody Check bumper Check headlight

1979 CHEVROLET CHEVETTE SCHEDULED MAINTENANCE PACKAGES

EMISSIONS I

Check thermo-controlled air cleaner Check choke and hoses Adjust idle speed Torque carb. mounting Check vacuum advance system & hoses

EMISSIONS II

Replace fuel filter Check PCV system

EMISSIONS III

Check spark plug wires Check idle solenoid or dash pot Replace spark plugs Adjust timing and check dist. Check vacuum break

.

EMISSIONS IV

Replace air cleaner Check ECS system & replace filter Check fuel caps, tank and lines Replace PCV valve

SAFETY I

Check tires, wheels and disc brakes Check exhaust system Check steering and suspension Check brake system

SAFETY II

Check drive belts Check drum and parking brake Check throttle linkage Check bumpers

1980 CHEVROLET CITATION SCHEDULED MAINTENANCE PACKAGES

EMISSIONS I

Check thermo. controlled air cleaner Check engine idle speed Check EFE system Torque carb. mounting

EMISSIONS II

Replace fuel filter Check spark plug wires

EMISSIONS III

Check carburetor choke and hoses Check vacuum advance system and hoses

EMISSIONS IV

Check idle stop solenoid & dashpot Check engine timing & adjust dist. Check engine idle speed Torque carb. mounting <u>Replace</u> spark plugs <u>Replace</u> air cleaner Check thermo-controlled air cleaner <u>Replace</u> PCV valve Check ECS system <u>Replace</u> canister filter Check EFE system Change catalyst

SAFETY I

Check tires, wheels & disc. brakes Check exhaust system Check suspension & steering Check brakes & steering

SAFETY II

Check drive belts Check drum & parking brakes Check throttle linkage Check bumpers Check fuel tank, lines and cap

1979 CHEVROLET IMPALA, MALIBU, NOVA SCHEDULED MAINTENANCE PACKAGES

EMISSIONS I

Check thermo controlled air cleaner Check choke and hoses Adjust idle speed Check EFE system Torque carb. mounting Check vacuum advance system and hoses

EMISSIONS II

Replace fuel filter Check PCV valve and system

EMISSIONS III

Check spark plug wires Check idle stop solenoid or dash pot <u>Replace</u> spark plugs Adjust timing and check dist. Check vacuum break

EMISSIONS IV

Replace air cleaner Check ECS system and filter Check fuel tank, cap and lines Replace PCV valve

SAFETY I

Check tires, wheels and disc brakes Check exhaust system Check suspension and steering Check brake and power steering system systems

SAFETY II

Check drive belts Check drum and parking brake Check throttle linkage Check bumper

1979 CHEVROLET LIGHT DUTY TRUCKS C10, C20, G10 SCHEDULED MAINTENANCE PACKAGES

EMISSIONS I

Check thermo controlled air cleaner Torque carb mounting Check choke and hoses Check EFE system Check vacuum advance and hoses Adjust idle speed

EMISSIONS II

Replace fuel filter Check PCV valve

EMISSIONS III

Check curb idle solenoid Check spark plug wires Replace spark plugs Adjust timing & check dist. Check vacuum break

EMISSIONS IV

Replace PCV filter Replace PCV valve Replace air filter Check ECS system & replace filter Check fuel caps, tank and lines

SAFETY I

Check tires, wheels and disc brakes Check exhaust system Check suspension and steering Check power steering and brakes

SAFETY II

Check drive belts Check drum and parking brake Check throttle linkage Check bumpers

1979 CHEVROLET MONZA SCHEDULED MAINTENANCE PACKAGES

EMISSIONS I

Check thermo controlled air cleaner Check auto choke and hoses Adjust idle speed Check EFE system Torque carb. mounting

EMISSIONS II

Check vacuum advance system & hoses Replace fuel filter Check PCV system

EMISSIONS III

Check spark plug wires Check idle stop solenoid & dash pot Replace spark plugs Adjust timing and check dist. Check vacuum break

EMISSIONS IV

Replace PCV valve Replace air cleaner Check ECS system & replace filter Check fuel tank, cap and lines

SAFETY I

Check tires, wheels and disc brakes Check exhaust system Check suspension and steering Check brake and power steering systems

SAFETY II

Check drive belts Check drum and parking brakes Check throttle linkage Check bumper

SCHEDULED MAINTENANCE PACKAGES 1978-77 GENERAL MOTORS LDT HEAVY DUTY EMISSIONS SCHEDULE

CHEVROLET C20 LIGHT TRUCK

EMISSIONS I - 6,000/12,000 Miles

Check carburetor choke and hoses Check/adjust idle speed Torque carburetor mounting

EMISSIONS II - 12,000 Miles

Check thermostatically controlled air cleaner Check manifold heat valve <u>Replace</u> spark plug Check/adjust timing and check distributor Check EGR system <u>Replace</u> carburetor fuel filter Adjust idle mixture Check throttle return control Check idle stop solenoid Check PCV system <u>Replace</u> air cleaner Check spark plug wires

EMISSIONS III

Check ECS system Check fuel cap, lines & tank

SAFETY I

Check tires and wheels Check exhaust system Check drive belts Check steering and suspension Check power steering and brakes Check disc brakes

Safety II

Check drum brakes & parking brake Check throttle linkage Check underbody Check cooling system hoses

SCHEDULED MAINTENANCE PACKAGES GENERAL MOTORS LDT HEAVY DUTY SCHEDULE

1976 CHEVROLET C20 LIGHT TRUCK

EMISSIONS I - 6,000/12,000 Miles

Check carburetor choke Torque carburetor mounting Check/adjust idle speed Check thermostatically controlled air cleaner Check manifold heat valve Check/adjust timing and check distributor Adjust idle mixture

EMISSIONS II - 12,000 Miles

Check EGR system <u>Replace</u> fuel filter Check throttle return control Check idle stop solenoid Check PCV system <u>Replace</u> air cleaner Check thermal vacuum switch Check vacuum advance solenoid Check transmission control switch

EMISSIONS III - 24,000 Miles

Check ECS system Check fuel cap, lines, tank Check engine compression Check AIR system

SAFETY I - 6,000 Miles

Check tires and wheels Check exhaust system Check drive belts Check steering & suspension system Check power steering & brakes Check disc brakes

SAFETY II

Check drum brakes & parking brakes Check throttle linkage Check underbody Check cooling system hoses CHeck headlights

1979 OLDSMOBILE CUTLASS (Schedule 11) SCHEDULED MAINTENANCE PACKAGES

EMISSIONS I

Check thermostatically controlled air cleaner Check/adjust idle speed Check EFE system Torque carb. bolts

EMISSIONS II

Check carb. choke & hoses

EMISSIONS III

Check vacuum advance and hoses <u>Replace</u> fuel filter Clean PCV filter Check spark plug wires

EMISSION IV

Replace PCV valve Check idle stop and dash pot Replace spark plugs Check engine timing Check vacuum brake Check ECS system Check fuel tank caps and lines Replace air cleaner

SAFETY I

Check tires, wheels & disc brakes Check exhaust system Check steering and suspension system Check brakes and power steering

SAFETY II

Check drive belts Check drum & parking brakes Check throttle linkage Check bumpers

1979 OLDSMOBILE DELTA 88 DIESEL SCHEDULED MAINTENANCE PACKAGES

EMISSIONS I

Adjust engine idle speed

EMISSIONS II

Check crankcase ventilation system

SAFETY I

Owners safety check Check tires, wheels and disc brakes Check exhaust system Check suspension Check brakes & steering

SAFETY II

Check drive belts Check drum and parking brakes . Check throttle linkage Check bumpers

SCHEDULED MAINTENANCE PACKAGES 1978 GENERAL MOTORS SCHEDULE III

OLDSMOBILE DIESEL

EMISSIONS I

Adjust idle speed

EMISSIONS II

Check crankcase vent system

SAFETY I

Check tires, wheels, disc brakes Check exhaust system Check suspension system & steering Check brake and power steering system Check fluid levels

SAFETY II

Check drum and parking brakes Check drive belts [•] Check throttle linkage Flush underbody Check bumper

1979 PONTIAC GRAND PRIX SCHEDULED MAINTENANCE PACKAGES

EMISSIONS I

Check thermo-controlled air cleaner Check choke and hoses Adjust idle speed Check EFE system Torque carb. mounting Check vacuum advance system & hoses

EMISSIONS II

Replace fuel filter Check PCV valve

EMISSIONS III

Check spark plug wires Check idle solenoid and dash pot <u>Replace</u> spark plugs Adjust timing and check dist. Check vacuum break

EMISSIONS IV

Replace PCV valve and filter Check ECS system and replace filter Check fuel cap, tank and lines Replace air filter

SAFETY I

Check tires, wheels & disc brakes Check exhaust system Check steering and suspension Check power brakes and steering

SAFETY II

Check drive belts Check drum and parking brakes Check throttle linkage Check bumpers

HONDA

1979 HONDA CIVIC CVCC SCHEDULED MAINTENANCE PACKAGES

EMISSIONS I

Check charcoal canister

EMISSIONS II

Check crankcase emissions Check evaporation emission controls

TUNE-UP I

Check valve clearance Check ignition timing Check idle speed Check idle C.O. Adjust alternator belt

TUNE-UP II

Check valve clearance Check ignition timing Check idle speed Check idle C.O. <u>Replace</u> spark plugs <u>Replace</u> points Check ignition wiring Check choke operation <u>Replace</u> air cleaner Check dist. cap & roter Check inlet air temperature control Check throttle control unit Check timing ignition control

SAFETY I

Check clutch pedal Adjust rear brakes Check front pads Check brake hoses, lines and connections Check parking brake Check exhaust pipe and muffler condition Check master cylinder fluid level

SCHEDULED MAINTENANCE PACKAGES

1978 HONDA CIVIC CVCC

EMISSIONS I

Check charcoal canister

EMISSIONS II

Check evaporative emissions control devices Check crankcase emission control systems

TUNE-UP I

Check idle speed & mixture Check valve clearance Set ignition timing

TUNE-UP II

Adjust idle speed & mixture Adjust valve clearance Check drive belt <u>Replace</u> air filter Check intake air temperature control system Check throttle control unit Check choke mechanism Adjust ignition timing <u>Replace</u> ignition points <u>Replace</u> spark plugs Check distributor cap & rotor Check ignition wiring Check ignition timing control system

SAFETY I

Adjust parking brake Adjust rear brake Check brake hoses & lines Check master cylinder fluid Check front brake pads Check clutch pedal travel Check exhaust system

SAFETY II

Check steering

SAFETY III

Check rear brake lining

SAFETY IV

Check fuel tank lines & connections Clean vacuum booster air filter

SCHEDULED MAINTENANCE PACKAGES

1977 HONDA CIVIC CVCC

EMISSIONS I

Check charcoal canister

EMISSIONS II

Check idle cut off valve Check two way valve Check crankcase emission control system

TUNE-UP I

Check idle speed & mixture Check valve clearance Check ignition timing

TUNE-UP II

Check idle speed & mixture Check valve clearance Check drive belts <u>Replace</u> air filter Check intake air temperature control Check throttle control unit Check choke mechanism Adjust ignition timing <u>Replace</u> ignition points <u>Replace</u> spark plugs Check distributor cap & rotor Check ignition wiring Check ignition timing control system Check start control system

SAFETY I

Adjust parking brake Adjust rear brake Check brake hoses & lines Check master cylinder fluid Check front pads Check clutch pedal travel Check exhaust system

1977 HONDA CIVIC CVCC

SAFETY II

Check steering, tie rods, rack guides, steering box

SAFETY III

Check rear brake linings

SAFETY IV

Check fuel tank, lines, connections Clean vacuum booster air filter

SCHEDULED MAINTENANCE PACKAGES

1976 HONDA CIVIC CVCC

EMISSIONS I

Check throttle controller, speed sensor and control valve

EMISSIONS II

Check charcoal canister

EMISSIONS III

Check crankcase emissions system Check idle cut-off valve Check two way valve Check start controls Check air intake control Check ignition time control

TUNE-UP I

Check valve clearance Check ignition timing Check idle speed and CO Adjust alternator belt

TUNE-UP II

Check valve clearance Check timing Check idle speed & CO <u>Replace</u> spark plugs <u>Replace</u> points Check ignition wiring Check choke operation <u>Replace</u> air cleaner

TUNE-UP III

Check coolant Replace cap & rotor

SAFETY I

Check clutch pedal travel Adjust rear brakes Check front pads Check brake hoses, lines, etc. Check master cylinder fluid level Adjust parking brake Check exhaust system Check coolant fan operation

1976 HONDA CIVIC CVCC

SAFETY II

Check steering, tie rods, rack guides, steering gearbox grease

SAFETY III

Check rear brakes Clean vacuum booster air filter Check front wheel alignment

SAFETY IV

Check fuel tank, lines, connections

TOYOTA

1979 TOYOTA COROLLA SCHEDULED MAINTENANCE PACKAGES

EMISSIONS I

Check PCV system Check charcoal canister Check fuel evaporation control system

EMISSIONS II

Replace PCV valve Check AIR injection valve Check air suction system Replace charcoal canister

SAFETY I

Check brake, clutch & parking pedals Check brake pads Check brake lines & hoses Check brake fluid levels Check ball joint dust covers Check transmission and differential levels

SAFETY II

Check drum linings Check steering wheel linkage and oil level

SAFETY III

Replace fuel cap gasket Check fuel vapor lines and connections

TUNE-UP I

Adjust valve clearance Check drive belts Check vacuum lines, hoses and connections Check exhaust system Adjust idle speed and mixture Adjust choke Check air cleaner Check hot air intake Check throttle positioner system Check auxiliary acceleration pump Check mixture control system Check deceleration fuel cut system Replace spark plugs Check ignition wiring Inspect spark control system

1979 TOYOTA COROLLA

TUNE-UP II

Replace drive belts Replace air cleaner Check ignition timing Check dist.cap & rotor Check distributor advance mechanism

1978 TOYOTA SCHEDULED MAINTENANCE PACKAGES

EMISSIONS I

Check carbon canister Check fuel vapor system Check PCV valve & system Check air suction filter

EMISSIONS II

Replace PCV valve Check air injection system hoses Check air pump

SAFETY I

Check brake & clutch pedal Check parking brake Check front brake pads & discs Check brake hoses Check brake fluid Check ball joints & dust covers Check exhaust system

SAFETY II

Check rear brakes Check steering linkage Check emergency locking retractor system Check seat belt warning system

SAFETY III

Check fuel tank, cap & lines Replace fuel tank cap seal

TUNE-UP I

Check belts Adjust valve clearance <u>Replace</u> spark plugs Check ignition wiring Check spark control system Check air cleaner Check inlet air temperature control valve Adjust choke systems Adjust idle speed Adjust idle mixture

.

TUNE-UP I (cont.)

Check throttle positioner Check accelerator pump Check fuel mixture control Check deceleration fuel cut system Check vacuum fittings, hoses and connections

TUNE-UP II

Check distributor advance Check distributor cap & rotor Check timing

1977 TOYOTA SCHEDULED MAINTENANCE PACKAGES

EMISSIONS I

Check, clean PCV system Inspect air injection system Check carbon canister Check fuel vapor storage system

SAFETY I - 6,000/6,500 Miles

Check brake clutch and parking brake Check front brake pads Check brake lines & hoses Check brake fluid level Check ball joint covers Check transmission & differential fluid levels Check emergency locking retractors

SAFETY II

Check rear brake lining Check steering linkage & oil level Check seat belt warning system Check exhaust system Check electrical harness & connections CHeck nuts & bolts on chassis

TUNE-UP I

Check valve clearance Check drive belts Check vacuum hoses & connections Adjust idle speed Adjust idle mixture Check choke system Check air filter Check inlet air temperature control valve Check throttle positioner system Check auxiliary accelerator pump Check mixture control system Check deceleration fuel cut system Check dwell Check timing Replace ignition points Replace spark plugs Check ignition wiring Check distributor cap & rotor Check distributor advance Check spark control system

1976 TOYOTA SCHEDULED MAINTENANCE PACKAGES

EMISSIONS I - 12,500 Miles

Check crankcase vent hoses Check oil filler cap Check air injection system hoses Check carbon canister Check fuel vapor hoses

EMISSIONS II

Check PCV valve

EMISSIONS III

Change PCV valve Check air pump Change vacuum transmitting valve

SAFETY I

Check emergency locking retractor Check brake and clutch pedals Check parking brake Check front brake pads & discs Check brake lines & hoses

SAFETY II

Check ball joints & covers Check rear brake lining & drums Check steering linkage & oil Check seat belt warning system Check exhaust system Check wiring harness & connections Check body nuts & bolts

TUNE-UP I

Check valve clearance Check drive belts Check engine bolts Check vacuum fittings, hoses & connections Adjust idle speed Adjust idle mixture Check/adjust choke system Check air cleaner Check inlet air temperature control valve Check throttle delay system Check auxiliary accelerator pump Adjust dwell angle

1976 TOYOTA

TUNE-UP I (cont.)

Adjust ignition timing <u>Replace</u> ignition points <u>Replace</u> spark plugs Check ignition wirings Check distributor cap & rotor Check distributor advance Check vacuum delay system

TUNE-UP II

Check engine compression Check fuel tank cap, lines, connections Replace fuel tank cap gasket

VOLKSWAGEN

1979 VOLKSWAGEN RABBIT SCHEDULED MAINTENANCE PACKAGES

EMISSIONS I

Check/adjust belts Check cooling system Adjust valves Check fuel tank, lines, and connections Check exhaust system Check/adjust engine idle speed and CO Check valve cover for leaks

EMISSIONS II

Check belts Adjust valve clearance Check compression <u>Replace</u> spark plugs <u>Replace</u> ignition points Adjust dwell & timing Check vacuum lines, ignition wires, cap and rotor

EMISSION III

Clean air filter

SAFETY I

Check brake system Check brake lining & pads Check brake pressure regulator Check wheels and tires Check tie rod dust boots and seals Check steering play Check steering and drive shafts Adjust headlights Check fluid levels

SAFETY II

Check brake warning system

1979 VOLKSWAGEN RABBIT DIESEL SCHEDULED MAINTENANCE PACKAGES

EMISSIONS I

Check belts Adjust valve clearance Check fuel tank, lines, and connections Torque cylinder head bolts Check engine idle speed and CO Check cooling system hoses

EMISSIONS II

Drain fuel filter

EMISSIONS III

Check drive belts Adjust valve clearance <u>Replace</u> fuel filter Check crankcase vent hoses Check fuel tank, lines & connections Check engine for oil leaks Check engine speed & CO Check cylinder head for leaks

SAFETY I

Check brake system for damage and leaks Chekc brake lining and pads Check brake pressure regulator Check tires and wheels Check dust seals on ball joints Check tie rods & tie rod ends Check play in steering Check steering driveshaft boot Adjust headlights Check exhaust system Check clutch play and adjust Check fluid levels

SAFETY II

Check brake warning switch

SCHEDULED MAINTENANCE PACKAGES

1978 VOLKSWAGEN RABBIT & RABBIT DIESEL

EMISSIONS I

Check belts Check cooling system and hoses Torque head bolts (Diesel only) Check fuel lines, tank and connections Check/adjust valves Check exhaust system Check/adjust idle speed and mixture Check valve cover for leaks Change oil (Diesel only) Change oil filter (Diesel only)

EMISSIONS II

Check drive belts Check cooling system and hoses Check fuel lines, tank and connections Check/adjust valves Check exhaust system Check/adjust idle speed & mixture Clean air filter Check compression Replace fuel filter Check crankcase vent filter Check valve cover for leaks Replace spark plugs Replace points Check/adjust timing Check vacuum hoses Check ignition wires, distributor cap and rotor Check EGR system

SAFETY I

Check brake lining Check pedal travel Check/adjust parking brake Check brake fluid level Check wheels Check steering play Adjust headlights & check safety belt warning system

1977 VOLKSWAGEN RABBIT & RABBIT DIESEL SCHEDULED MAINTENANCE PACKAGES

EMISSIONS I

Check belts Check cooling system Torque cylinder head bolts Adjust valve Check fuel tank, lines & connections Check exhuast system Check/adjust idle speed & mixture Check valve cover for leaks Change oil (Diesel only) Change oil filter (Diesel only)

EMISSIONS II

Check belts Adjust valves Check fuel tank, lines & connections Check exhaust system Check/adjust idle speed and mixture Check/adjust idle speed and mixture Check valve cover for leaks Clean air filter Check engine compression <u>Replace fuel filter</u> Check crankcase vent hose <u>Replace spark plugs</u> <u>Replace points</u> Adjust timing Check ignition wire, distributor cap & rotor Check EGR system

SAFETY I

Check brake system Check brake lining Check brake fluid Check wheels Check steering play Adjust headlights Check seat belt warning system

1976 VOLKSWAGEN RABBIT SCHEDULED MAINTENANCE SCHEDULES

EMISSIONS I

Check drive belts Check cooling system & hoses Torque cylinder head bolts Adjust valves Check fuel tank, lines and connections Check exhaust system Check engine idle speed and mixture Check valve cover for leaks Change oil Change oil filter

EMISSIONS II

Check drive velts Adjust valves Check fuel lines, tank and connections Check exhaust system Check/adjust idle speed and mixture Check valve cover for leaks Check engine compression Check crankcase vent hose <u>Replace</u> spark plugs <u>Replace</u> points Adjust timing Check ignition wires, distributor cap and rotor Check EGR system Clean crankcase vent control valve

EMISSIONS III

Replace air cleaner Replace fuel filter Check air pump hoses & control valves Replace catalytic converter

SAFETY I

Check brake system, linings and fluid Check wheels Check steering play Adjust headlights and check safety belt warning system



\$